

# Tileasy

Tiling Essentials Cutters | Tools | Trims & Seals 2018/2019

Designed for better tiling.

# PROTOOLS


For the professional.

www.tileasy.com

nqa

ISO 9001

QUALITY MANAGEMEN



Tileasy Ltd, Unit 14, Dakota Business Park, Downley Road, Havant, PO92NJ Tel: 02392455050, Fax: 02392455070, sales@tileasy.com, www.tileasy.com





### Welcome to the Tileasy brochure 2018/2019 edition

Welcome to the new Tileasy catalogue that features an abundance of high quality tiling tool essentials, catering for both the professional tradesman and the DIY enthusiast

This year we are celebrating 20 years as one of the country's leading suppliers of tiling tools and accessories to the trade. The tiling market has seen many changes over the years and has become increasingly more intricate and sophisticated. Tiles are viewed as much a fashion statement today as they are a functional product and as a result, the volume of interior design and home improvements projects just continues to increase, year on year.

observed the introduction of some exciting new materials used in the production of tiles as well as the plethora of formats and sizes that we now see in stores. These exciting advances in tile production have also meant the development of the tools and products required for tile cutting, fixing and fitting has had to move with the times too.

the best possible selection of products for our customers we continuously review and update our portfolio of tools and accessories. We listen to our customers and are influenced by the needs of today's trade professionals, all of which aids us in the growth of our range and development of our high quality tiling tools.

Our latest range features the best selection of tiling tools and accessories that we have ever offered. It includes our relaunched ProTools range with a striking new vellow design to make selecting the right tool or accessory for the professional tradesman even easier. The diversity of our lines, many of which are either new, improved or products exclusive to Tileasy, ensure Over the past two decades we have also that we are able to offer today's tradesman a complete and robust range of tiling products to cater for every part of the job. At Tileasy we value our customers and place the utmost importance on customer care which is why we have a team of experienced sales managers operating throughout the UK. We also have experienced sales support staff available to answer questions, take orders and assist with general enquiries so if you need

In our quest to ensure we are providing any help please just get in touch.



We're open Monday - Friday, 8:30 a.m. - 5:00 p.m.



# PROTOOLS

# **Our PROTOOLS brand is** going from strength to strength.

# For the professional.

We had noticed for some time that our current tool portfolio contained many specialised products used regularly by trade professionals. It was clear that this was showing growth and the popularity warranted them to become more accessible for our consumers. From this the 'PROTOOLS' label was born.

Our promise is for PROTOOLS to continue to deliver a range of products directly influenced by our customers. We are constantly paying attention to the industry and to any feedback given from our clients, and we will strive to react with solutions to better aid the professional.









Tileasy Ltd - Unit 14, Dakota Business Park, Downley Road, Havant, PO92NJ Telephone: 02392 455050 - Fax: 02392 455070 - Email: sales@tileasv.com



# WHAT IS INSIDE THE 2018/2019 EDITION

Tile	Meas	uring	Too	s
	- Cub	~····∂		

Spirit Level 600mm	10
Spirit Level 900mm	10
Line Marker	10
Tape Measure	11
Profile Gauge	11
China Markers	11

#### **Tile Cutting Tools**

Flat Bed Cutters	14 - 15
Electric Tile Cutter 450	16
Cutting Blades	17 - 19
Ishii Tile Cutting Machines	20 - 24
Ishii Tile Nipper	
Tile Nippers	26 - 27
Scribes	27 - 28
Saws	
Blades	29 - 30
Diamond Blades	31
Mitre Block	31
Utility Knife	
Trim Cutters	

#### Tile Shaping Tools

Diamond Drill Bits

Glass/Tile Drill Bits

Files	36
Tile Trimmer	36
Rub Stone	36
Diamond Hand Pad	37
Diamond Tile File	37
Tile Drilling Tools	

11	Water Cooling Drill Guides
	Safety Equipment
11	Impact Drill
	Tile Fixing Tools
14 - 15	Adhesive Trowels
16	Left Handed Adhesive Trowels
17 - 19	Stainless Steel Adhesive Trowels
20 - 24	DIY Trowels
25	Plastic Trowel
26 - 27	Thin Bed/Solid Bed Trowel
27 - 28	
28	Small Hand Trowels
29 - 30	Adhesive Spreaders
31	Adhesive Mixers
31	Rubber Mallet
	Knee Pads
32	Spiked Roller
	Spiked Shoes
	Electric Mixers
36	Easyfix Mosaic Mesh
36	Tile Spacers
36	Loose Tile Spacers
37	
37	Spacer Pegs
	Tile Wedges
	Tile T-Spacers
40 - 42	Extra Long Legged Tile Spacers
43	Bucket Spacers
	Trade Easyseal Spacer Bags

Triangular Drill Bit

Dry Angle Drill Bits

Cooling/Drill Guides

Chuck Adapter

Dry Drill Bits

43

44 - 45

45 - 47

> 65 65

66 67

70 - 71

72 - 73 72 - 73

47

Levelling Spacers 74 - 75	Contra
Tile Grouting Tools	Overtil
Grout Floats	Meta
Grout Spreaders	Metal
Grout Finishers	Metal
Silicone Smoother 80	Metal
Caulking Gun 80	Metal
Tile Cleaning Tools/Tile Care	Metal
Washboys & Pads	Polishe
Sponges	Metal
Sealing Roller	Metal
Mixing Bucket	Carpet
Grout & Adhesive Scourers	Carpet
Rubber Gloves 91	Adjust
Shoe Protectors 91	Expans
Care Products 94 - 95	Stair E
	Overti
Tile Removal Tools	Transi
Grout Rake	Transit Transit
Grout Rake 96 Grout Remover 96 Sealant Remover 96	Transit Protec
Grout Rake 96 Grout Remover 96	Transit Protec Poin
Grout Rake 96 Grout Remover 96 Sealant Remover 96	Transit Protec <b>Poin</b> Single
Grout Rake96Grout Remover96Sealant Remover96Long Handled Floor Scraper96	Transii Protec <b>Poin</b> Single Double
Grout Rake96Grout Remover96Sealant Remover96Long Handled Floor Scraper96Tile Remover97	Transit Protec Poin Single Double Single
Grout Rake96Grout Remover96Sealant Remover96Long Handled Floor Scraper96Tile Remover97Floor Tile Remover97	Transit Protec <b>Poin</b> Single Double Single Double
Grout Rake96Grout Remover96Sealant Remover96Long Handled Floor Scraper96Tile Remover97Floor Tile Remover97Suction Cup97	Transit Protect Poin Single Double Single Double Pro To
Grout Rake96Grout Remover96Sealant Remover96Long Handled Floor Scraper96Tile Remover97Floor Tile Remover97Suction Cup97Rubble Sacks97	Transit Protect Poin Single Double Single Double Pro To Other
Grout Rake96Grout Remover96Sealant Remover96Long Handled Floor Scraper96Tile Remover97Floor Tile Remover97Suction Cup97Rubble Sacks97Plastic Tile Trims & Seals	Transit Protect Poin Single Double Single Double Pro To
Grout Rake96Grout Remover96Sealant Remover96Long Handled Floor Scraper96Tile Remover97Floor Tile Remover97Suction Cup97Rubble Sacks97Plastic Tile Trims & SealsPlastic Square Edge Tile Trim100 - 101	Transit Protect Poin Single Double Single Double Pro To Other
Grout Rake96Grout Remover96Sealant Remover96Long Handled Floor Scraper96Tile Remover97Floor Tile Remover97Suction Cup97Rubble Sacks97Plastic Tile Trims & SealsPlastic Square Edge Tile Trim100 - 101Plastic Contract Tile Trim102- 103	Transit Protect Poin Single Double Single Double Pro To Other Inde
Grout Rake96Grout Remover96Sealant Remover96Long Handled Floor Scraper96Tile Remover97Floor Tile Remover97Suction Cup97Rubble Sacks97Plastic Tile Trims & SealsPlastic Square Edge Tile Trim100 - 101Plastic Contract Tile Trim102 - 103Plastic Contract Tile Trim Corners104 - 105	Transit Protect Poin Single Double Single Pro To Other Inde Sales C
Grout Rake96Grout Remover96Sealant Remover96Long Handled Floor Scraper96Tile Remover97Floor Tile Remover97Suction Cup97Rubble Sacks97Plastic Tile Trims & SealsPlastic Square Edge Tile Trim100 - 101Plastic Contract Tile Trim102- 103Plastic Contract Tile Trim Corners104 - 105Plastic Pro Tile Trim106 - 107	Transit Protect Poin Single Double Single Double Pro To Other Inde Sales C

Contract Bath Seal	112
Overtile Bath Seal	113
Metal Tile Trims & Bars	
Metal Square Edge Tile Trim	116 - 117
Metal Contract Tile Trim	118 - 119
Metal Contract Tile Trim Corners	120 - 121
Metal Box Tile Trim	122 - 123
Metal Box Tile Trim Corners	124 - 125
Polished Stainless Steel Tile Trim	126 - 127
Metal Pencil & Listello Bars	128
Metal Square Pencil & Listello Bars	129
Carpet To Tile (2 pc screw down)	130
Carpet To Tile (1 pc knock down)	131
Adjustable Floor Transition (Carpet to tile)	132
Expansion Joints	133
Stair Edging	134
Overtile Stair Edging	135
Transition Ramp	136
Transition T Bar	137
Protective Edging	138
Point Of Sale & Display	

#### Jf Sale & Display


Single Tool Stand	142
Double Tool Stand	142
Single Trim Stand	143
Double Trim Stand	143
Pro Tool Stand	144
Other POS	145

Sales Coverage	147
Terms & Conditions	148 - 152
Index	153 - 156
Notes	156 - 159

*"Setting out is very important, always be sure to measure your area accurately before fixing."* 

#### **Tile Measuring Tools**

Spirit Level 600mm	10
Spirit Level 900mm	10
Line Marker	10
Tape Measure	11
Profile Gauge	11
China Markers	11



#### **TILE MEASURING TOOLS**

Please state product code when ordering T: 02392 455 050 E: sales@tileasy.com

#### **TILE MEASURING TOOLS**

Tape Measure

Please state product code when ordering T: 02392 455 050 E: sales@tileasy.com

#### Spirit Level 600mm

#### Spirit Level 900mm





When indicating whether your working surface is level, our spirit levels are an ideal solution.

PRODUCT CODE: SL600	РК QTY: 1	PRODUCT CODE: SL900	<b>ΡΚ Q</b> Τ
Extruded Aluminium	<ul> <li>Image: A second s</li></ul>	Extruded Aluminium	~
1 Vertical Vial	× .	1 Vertical Vial	~
1 Horizontal Vial	×	1 Horizontal Vial	-
1 Adjustable Vial	×	1 Adjustable Vial	~
Metric & Imperial Measurements	×	Metric & Imperial Measurements	~
Length	600mm	Length	900m

# Line Marker



#### Create quick and easy straight lines for wall measurements prior to tiling.

A handy little tool which leaves chalked lines when pulled taut and plucked against the desired area. Chalk refill sold separately.





Chalk Refill 225g

Vertical Line





# Profile Gauge





**Transferring Shape** 

#### Making template

#### China Marker

For marking out positions or measurements on to tiles. A two piece pack in two water resistant colours.

#### Perfect for all your general measuring requirements whilst tiling.

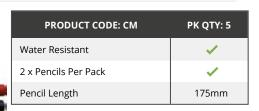
Our tape measure incorporates 3 handy stop and release locks for whatever position is required.

PRODUCT CODE: TAME	РК QTY: 1
3 Rivet Tip	<ul> <li>Image: A second s</li></ul>
Magnetic Hook	<ul> <li>Image: A second s</li></ul>
1 x Horizontal Blade Lock	<ul> <li>Image: A set of the set of the</li></ul>
1 x Adjustable Blade Lock	<ul> <li>Image: A second s</li></ul>
1 x Quick Hold Blade Button	<ul> <li>Image: A second s</li></ul>
Tape Length	5m

#### Marking out difficult shapes prior to cutting tiles can be a tricky process.

With our Profile Gauge you can easily transfer shapes to your tiles. Perfect for situations such as around pipe work.

PRODUCT CODE: PG	PK QTY: 1
Plastic Construction	~
Integral Measuring Rule	~
Guide Width	127mm



1(

*"From scoring to nibbling, making cuts into all materials has never been easier."* 

#### **Tile Cutting Tools**

Flat Bed Cutters	14 - 15
Electric Tile Cutter 450	16
Cutting Blades	17 - 19
Ishii Tile Cutting Machines	20 - 24
Ishii Tile Nipper	25
Tile Nippers	26 - 27
Scribes	27 - 28
Saws	28
Blades	29 - 30
Diamond Blades	31
Mitre Block	31
Utility Knife	32
Trim Cutters	32

# **BIG JAKE** 600 mm Cutter

Please state product code when ordering T: 02392 455 050 E: sales@tileasy.com

For cutting through small ceramic wall and floor tiles,

this is a must have for any DIY enthusiast. Carbide wheel

included.

#### **TILE CUTTING TOOLS**

Please state product code when ordering T: 02392 455 050 E: sales@tileasy.com

Similar features to the 300mm and 400mm cutters, with

PK QTY: 1

the addition of an adjustable measuring guide.

### Budget Tile Cutter 300mm





Cutting a ceramic tile Replaceable carbide wheel

PRODUCT CODE: BTC	PK QTY: 1
Ceramic Tiles	<ul> <li>Image: A set of the set of the</li></ul>
Measurement Guide	×
Metal Base	×
Tungsten Carbide Wheel	×
Max Cutting Thickness	10mm
Cutting Bed	300mm
REPLACEMENT WHEEL	BW

# Budget Tile Cutter 500mm





Adi	ustable	guide	

•	REPLACEMENT WHEEL	BW
Replaceable carbide wheel	Cutting Bed	500mm
V V	Max Cutting Thickness	10mm
NO.	Tungsten Carbide Wheel	<ul> <li>Image: A second s</li></ul>
	Metal Base	×
	Adjustable Measurement Guide	<ul> <li>Image: A second s</li></ul>
		· · · · ·

**PRODUCT CODE: BTC500** 

Ceramic Tiles

# Budget Tile Cutter 400mm





Cutting a ceramic tile

Replaceable carbide wheel

The same features as the BTC300 but suitable for cutting slightly larger tiles.

PRODUCT CODE: BTC400	PK QTY: 1
Ceramic Tiles	<ul> <li>Image: A set of the set of the</li></ul>
Measurement Guide	×
Metal Base	<ul> <li>Image: A second s</li></ul>
Tungsten Carbide Wheel	<ul> <li>Image: A second s</li></ul>
Max Cutting Thickness	10mm
Cutting Bed	400mm
REPLACEMENT WHEEL	BW

# Big Jake 600 & 1000mm



Designed to take on more rigorous work the JTC600 and JTC1000 will perform favourably on ceramic wall and floor tiles and some porcelain. Carbide wheel included.

PRODUCT CODE: JTC600/JTC1000	PK QTY: 1
Ceramic & Porcelain Tiles	~
Adjustable Measurement Guide	<ul> <li>Image: A second s</li></ul>
Bearing Handle Carriage	×
Metal Base	×
Tungsten Carbide Scoring Wheel	<ul> <li>Image: A second s</li></ul>
Max Cutting Thickness	14mm
Cutting Beds	600,1000mm
REPLACEMENT WHEEL	SW

Adjustable guide

Please state product code when ordering T: 02392 455 050 E: sales@tileasy.com

PK QTY: 1

 $\checkmark$ 

1

 $\checkmark$ 

1

 $\checkmark$ 

450

65mm

335 x 315mm

EC450W

PRODUCT CODE: EC450

Height Adjustable Splash Guard

Flip-up Guide Plate (45° Mitres)

**REPLACEMENT WHEEL** 

**Diamond Sintered Wheel** 

Lockable Cutting Guide

Integral Carry Handle

Wattage


Table Size

Table Extension

#### **TILE CUTTING TOOLS**

Please state product code when ordering T: 02392 455 050 E: sales@tileasy.com

### Electric Tile Cutter 450



Flip-up guide

**Cutting guide** 

# **Diamond Sintered Wheel**

For quick smooth cutting of hard tiles, such as porcelain, granite and marble.



PK QTY: 1
<ul> <li>Image: A set of the set of the</li></ul>
6mm
22.2 or 16mm
110mm

# Diamond Turbo Wheel

For quick smooth cutting of hard tiles, such as porcelain, granite and marble.



PRODUCT CODE: DTB	РК QTY: 1
Wet Cutting	~
Dry Cutting	~
Reinforced Steel Core	~
Diamond Cutting Rim	10mm
Bore Hole Size	22.2 or 16mm
Wheel Size	115mm
A <b>PROTOOLS</b> PRODUCT	PROTOOLS

# Diamond Glass Blade

For cutting glass tiles and mosaics (For wet cutting only).



PRODUCT CODE: DGB	PK QTY: 1
Wet Cutting	<ul> <li>Image: A second s</li></ul>
Diamond Cutting Rim	1.3mm
Bore Hole Size	22.2mm
Wheel Size	110mm
A <b>PROTOOLS</b> PRODUCT	PROTOOLS



**Diamond Glass Blade cutting glass tiles** 

Please state product code when ordering T: 02392 455 050 E: sales@tileasy.com

#### TILE CUTTING TOOLS

Please state product code when ordering T: 02392 455 050 E: sales@tileasy.com

# Professional Wet and Dry Turbo Blade 150mm

For quick smooth cutting of hard tiles, such as porcelain, granite and marble.



PRODUCT CODE: PWD150	PK QTY: 1
Wet Cutting	<ul> <li>✓</li> </ul>
Dry Cutting	✓
Reinforced Steel Core	<ul> <li>Image: A set of the set of the</li></ul>
Diamond Cutting Rim	10mm
Bore Hole Size	22.3 or 16mm
Wheel Size	150mm
A PROTOOLS PRODUCT	PROTOOLS

# Professional Wet and Dry Turbo Blade 180mm

For quick smooth cutting of hard tiles, such as porcelain, granite and marble.



PRODUCT CODE: PWD180	PK QTY: 1
Wet Cutting	~
Dry Cutting	<ul> <li>Image: A set of the set of the</li></ul>
Reinforced Steel Core	<ul> <li>Image: A set of the set of the</li></ul>
Diamond Cutting Rim	10mm
Bore Hole Size	22.2 or 16mm
Wheel Size	180mm
A PROTOOLS PRODUCT	PROTOOLS

# Professional Wet and Dry Turbo Blade 200mm

For quick smooth cutting of hard tiles, such as porcelain, granite and marble.



PRODUCT CODE: PWD200	<b>РК QTY: 1</b>
Wet Cutting	~
Dry Cutting	<ul> <li>Image: A set of the set of the</li></ul>
Reinforced Steel Core	<ul> <li>Image: A set of the set of the</li></ul>
Diamond Cutting Rim	10mm
Bore Hole Size	22.2 or 16mm
Wheel Size	200mm
A <b>PROTOOLS</b> PRODUCT	PROTOOLS

# Professional Wet Continuous Blade 150mm

For quick smooth cutting of hard tiles, such as porcelain, granite and marble.



PRODUCT CODE: PW150	PK QTY: 1
Wet Cutting	<b>~</b>
Diamond Cutting Rim	10mm
Bore Hole Size	22.2 or 16mm
Wheel Size	150mm
A <b>PROTOOLS</b> PRODUCT	PROTOOLS

# Professional Wet Continuous Blade 180mm

For quick smooth cutting of hard tiles, such as porcelain, granite and marble.



PRODUCT CODE: PW180	PK QTY: 1
Wet Cutting	<ul> <li>Image: A second s</li></ul>
Diamond Cutting Rim	10mm
Bore Hole Size	22.2 or 16mm
Wheel Size	180mm
A <b>PROTOOLS</b> PRODUCT	PROTOOLS

# Professional Wet Continuous Blade 200mm

For quick smooth cutting of hard tiles, such as porcelain, granite and marble.



PRODUCT CODE: PW200	PK QTY: 1
Wet Cutting	<ul> <li>Image: A second s</li></ul>
Diamond Cutting Rim	10mm
Bore Hole Size	22.2 or 16mm
Wheel Size	200mm
A PROTOOLS PRODUCT	PROTOOLS

#### TILE CUTTING TOOLS

Please state product code when ordering T: 02392 455 050 E: sales@tileasy.com

# Professionals can now tap into this proven superior range of cutters previously not available in the UK .

Tileasy offer an exclusive range of Ishii brand Japanese tile cutting machines, designed especially to cut porcelain and other hard materials.

Our offer consists of 5 different types of tile cutter

- Ishii 350 Professional (350mm bed)
- Ishii 525 Professional (525mm bed)
- ishii 625 Professional (625mm bed)
- Ishii 620 Professional (620mm bed)
- Ishii 1040 Premium (1040mm bed)
- Ishii 1240 Premium (1240mm bed)



The Ishii IPC620 is ideal for popular-sized tiles such as 600x300mm and 600x600mm. The top section of the base is spring loaded to ensure quality and precision.

The Ishii IPC1040 and IPC1240 are premium products, with cutting beds 1040 and 1240mm long and the base is split into six, individual spring loaded sections. The single bar provides exceptional precision and its sturdy case with wheels can be used as a table.

# Ishii 350 Tile Cutting Machine





Cutting guide

Replaceable titanium wheel

A robust cutter suitable for smaller tiling projects. Titanium wheel included.

PRODUCT CODE: IPC350	PK QTY: 1
Ceramic Tiles & Most Hard Tiles	<ul> <li>Image: A second s</li></ul>
Measurement Guide	<ul> <li>Image: A second s</li></ul>
Metal Base	<ul> <li>Image: A second s</li></ul>
Titanium Wheel	<ul> <li>Image: A second s</li></ul>
Max Cutting Thickness	14mm
Cutting Bed	350mm
REPLACEMENT WHEEL	IW2

# Ishii 525 Tile Cutting Machine





Cutting guide

Replaceable titanium wheel

A robust cutter suitable for smaller tiling projects. The IPC525 tile cutting machine increases the bed size of the IPC350. Titanium wheel included.

PRODUCT CODE: IPC525	PK QTY: 1
Ceramic Tiles & Most Hard Tiles	~
Measurement Guide	<ul> <li>Image: A second s</li></ul>
Metal Base	<ul> <li>Image: A second s</li></ul>
Titanium Wheel	<ul> <li>Image: A set of the set of the</li></ul>
Max Cutting Thickness	14mm
Cutting Bed	525mm
REPLACEMENT WHEEL	IW2

# Ishii 625 Tile Cutting Machine





Close up of features Replaceable titanium wheel

Similar to the IPC350 and IPC525. Suitable for larger tiles, with the added feature of a bearing carriage. Titanium wheel included

PRODUCT CODE: IPC625	PK QTY: 1
Ceramic Tiles & Most Hard Tiles	<ul> <li>Image: A second s</li></ul>
Adjustable Measurement Guide	<ul> <li>Image: A second s</li></ul>
Metal Base	×
Titanium Wheel	×
Max Cutting Thickness	14mm
Cutting Bed	625mm
REPLACEMENT WHEEL	IW2


Please state product code when ordering T: 02392 455 050 E: sales@tileasy.com

#### **TILE CUTTING TOOLS**

Please state product code when ordering T: 02392 455 050 E: sales@tileasy.com

# Ishii Professional 620





Ball bearing carriage

PRODUCT CODE: IPC620	PK QTY: 1
Ceramic, Porcelain & Quarry Tiles	×
22mm Titanium Coated Wheel	×
Twin Bar Rail	×
Aluminium Alloy Base	×
Ball Bearing Sliding	× .
Aluminium Soft Grip Handle	×
Aluminium Alloy Side Extension	<ul> <li>Image: A second s</li></ul>
Max Cutting Thickness	16mm
Cutting Bed	620mm
Measuring Gauge	300mm

IW

**REPLACEMENT WHEEL** 



22mm titanium coated wheel

A superior quality cutting machine. Suitable in particular for the professional tiler. This high quality Japanese designed cutter is precision made to give years of reliable service. Titanium wheel included.



Plastic wheel case with integral handles and wheels

# Ishii Premium 1040









Quick release

PRODUCT CODE: IPC1040	PK QTY: 1
Ceramic, Porcelain & Quarry Tiles	~
22mm Titanium Coated Wheel	<ul> <li>Image: A second s</li></ul>
H Shaped Rail	<ul> <li>Image: A second s</li></ul>
Aluminium Extruded Base	×
Bearing Sliding	<ul> <li>Image: A second s</li></ul>
Aluminium Soft Grip Handle	<ul> <li>Image: A second s</li></ul>
Spring Steel Side Extension	<ul> <li>Image: A second s</li></ul>
Max Cutting Thickness	16mm
Cutting Bed	1040mm
Measuring Gauge	500mm
REPLACEMENT WHEEL	IW

22mm titanium coated wheel

The IPC1040 is made to the same exacting high standards of the IPC620 but capable of cutting larger tiles.

1	-	Con Malanese	
100	Harry P.	1	1
	19 a//	111	
1		15	19

Plastic wheel case with integral handles and wheels


Please state product code when ordering T: 02392 455 050 E: sales@tileasy.com

#### **TILE CUTTING TOOLS**

Please state product code when ordering T: 02392 455 050 E: sales@tileasy.com

#### Ishii Premium 1240





Flip-up guide

PRODUCT CODE: IPC1240	PK QTY: 1
Ceramic, Porcelain & Quarry Tiles	~
22mm Titanium Coated Wheel	<ul> <li>Image: A second s</li></ul>
H Shaped Rail	<ul> <li>Image: A second s</li></ul>
Aluminium Extruded Base	<ul> <li>Image: A second s</li></ul>
Bearing Sliding	× -
Aluminium Soft Grip Handle	~
Spring Steel Side Extension	<ul> <li>Image: A second s</li></ul>
Max Cutting Thickness	16mm
Cutting Bed	1240mm
Measuring Gauge	500mm
REPLACEMENT WHEEL	IW



22mm titanium coated wheel

The IPC1240 is made to the same exacting high standards of the IPC1040 but capable of cutting larger tiles.



Fabric case

# Ishii Premium Tile Nipper









Adjustment settings

**PRODUCT CODE: ITN** PK QTY: 1  $\checkmark$ 2 x Tungsten Carbide Straight Blades 2 x Tungsten Carbide Curved Blades 1 2 x Tungsten Carbide Scoring Wheels 1 Cuts Ceramic & Glass Tiles 1 Tile Thickness Adjustment Setting  $\checkmark$ Adjustable Depth Stopper  $\checkmark$ Soft Grip Handles  $\checkmark$ 1 x Hex Wrench (changing blades) 1 **REPLACEMENT CARBIDE WHEELS** ITNW **REPLACEMENT CARBIDE BLADES** ITNB

#### Soft grip handle

#### The Ishii premium tile nippers are a must have for any professional.

Expertly crafted, you can immediately feel the quality from the first nibble. With both replaceable tungsten carbide scoring wheels and tungsten carbide cutting blades, with a little care, there is serious longevity in these nippers. They boast great flexibility with 3 position thickness settings and also an adjustable depth stopper which allows speedy repeat cutting for multiple cuts of the same size. All this is combined with a comfortable soft grip handle to minimize tension over prolonged use.

For nibbling narrow strips and shapes.

**PRODUCT CODE: QTN** 

Carbide Tipped

Dropped Forged

**PVC Handle Grips** 

Tool Size

Max Cutting Thickness

**Quarry Tile Nippers** 

PK QTY: 1

 $\checkmark$ 

1

1

12mm

255mm

Please state product code when ordering T: 02392 455 050 E: sales@tileasy.com

Heavy Duty Tile Nippers

For nibbling narrow strips and shapes.

#### **TILE CUTTING TOOLS**

# Mosaic Tile Nippers

For nibbling intricate shapes from mosaic tiles.

Max Cutting Thickness

Tile Scribe

to snap the tile in the scribed position.

Tool Size



PK QTY: 1

 $\checkmark$ 

/

 $\checkmark$ 

12mm

210mm



PRODUCT CODE: WMN	PK QTY: 1
Double Titanium Wheels	<ul> <li>Image: A set of the set of the</li></ul>
Dropped Forged	<ul> <li>Image: A second s</li></ul>
Soft Grip Handle	<ul> <li>Image: A second s</li></ul>
Max Cutting Thickness	12mm
Tool Size	195mm

# Metal Scribe

For scoring tiles prior to breaking. Use the opposite end to snap the tile in the scribed position.



For scoring tiles prior to breaking. Use the opposite end

PRODUCT CODE: HDS2	PK QTY: 10
Tungsten Carbide Tipped	<ul> <li>Image: A set of the set of the</li></ul>
Plastic Handle	×
Protective Cap	×
Tool Size	140mm

PRODUCT CODE: MS1	PK QTY: 10
Tungsten Carbide Tipped	<ul> <li>✓</li> </ul>
Metal Construction	<ul> <li>✓</li> </ul>
Protective Cap	×
Tool Size	120mm

# Wheel Mosaic Nippers

E: sales@tileasy.com

Please state product code when ordering

For cutting through the smallest of mosaic tiles.

T: 02392 455 050

**PRODUCT CODE: HDN2** PK QTY: 5 **PRODUCT CODE: MN1 Tungsten Carbide Tipped**  $\checkmark$ Tungsten Carbide Tipped Dropped Forged 1 Dropped Forged **PVC Handle Grips PVC Handle Grips**  $\checkmark$ 

12mm

195mm

8mm

195mm

Cut & Snap 

A dual purpose tool for cutting and breaking small wall tiles.



PRODUCT CODE: CS4	PK QTY: 5
Carbide Wheel	<ul> <li>Image: A second s</li></ul>
Metal Alloy Construction	<ul> <li>Image: A second s</li></ul>
Plastic Handle Grips	<ul> <li>Image: A second s</li></ul>
Max Cutting Thickness	12mm
Tool Size	210mm





Max Cutting Thickness

Max Cutting Thickness

Tool Size

Tool Size

# Parrot Beak Nippers

For nibbling intricate shapes and mosaic tiles.



26

Please state product code when ordering T: 02392 455 050 E: sales@tileasy.com

#### **TILE CUTTING TOOLS**

# ▶ Heavy Duty Metal Scribe ▶ 6" Tile Saw Budget

For scoring tiles prior to breaking. Use the opposite end to snap the tile in the scribed position.



curves into	ceramic tiles.		
		-	
19		1	

**PRODUCT CODE: SFS6** 

**REPLACEMENT BLADE** 

Tungsten Carbide Blade

Soft Grip Handle

Blade Size

A lighter weight tile saw for cutting slots, angles and



PK QTY: 5

 $\checkmark$ 

1

113mm

SB6

PRODUCT CODE: HMS	PK QTY: 10
Tungsten Carbide Tipped	<ul> <li>Image: A set of the set of the</li></ul>
Metal Construction	×
Protective Cap	×
Tool Size	135mm

### 6" Tile Saw Standard

For cutting slots, angles and curves into ceramic tiles, made more comfortable with a soft grip handle.



PRODUCT CODE: FS6	<b>РК QTY: 5</b>
Tungsten Carbide Blade	~
Soft Grip Handle	<ul> <li>Image: A set of the set of the</li></ul>
Blade Size	113mm
REPLACEMENT BLADE	SB6

12″	Tile	Saw	With	Drill

For cutting slots, angles and curves into ceramic tiles, with the added feature of a tile drill.



PRODUCT CODE: CS12	PK QTY: 5
Tungsten Carbide Blade	~
Integral Tile Drill	<ul> <li>Image: A second s</li></ul>
Plastic Handle	×
Blade Size	260mm
REPLACEMENT BLADE	SB12

# 6" Carbide Blade

Replacement blade for the 6 inch tile saw budget and standard.

#### 6" Carbide Blade With Pins

Replacement blade for 6 inch tile saws with unique pin attachment.



PRODUCT CODE: SB6	PK QTY: 10
Tungsten Carbide Blade	~
Blade Size	113mm
USED IN CONJUNCTION WITH	FS6/SFS6

PRODUCT CODE: SBP6	<b>РК QTY: 10</b>
Tungsten Carbide Blade	×
Pin attachment	<ul> <li>Image: A set of the set of the</li></ul>
Blade Size	113mm

# 10" Carbide Blade

Replacement blade for 10 inch tile saws.



Replacement blade for the 12 inch tile saw with drill.



PRODUCT CODE: SB10	PK QTY: 10
Tungsten Carbide Blade	<
Tool Size	213mm

PRODUCT CODE: SB12	РК QTY: 10
Tungsten Carbide Blade	<ul> <li>Image: A second s</li></ul>
Tool Size	260mm
USED IN CONJUNCTION WITH	CS12

Please state product code when ordering T: 02392 455 050 E: sales@tileasy.com

#### **TILE CUTTING TOOLS**

Please state product code when orderingT: 02392 455 050E: sales@tileasy.com

Replacement diamond jigsaw blade for Bosch power

jigsaws. Designed for cutting most ceramic and porcelain

tiles.

# 12" Hacksaw Blade

Replacement blade for 12 inch hacksaws.

#### Jigsaw Blade (Black & Decker)

Replacement jigsaw blade for Black & Decker power jigsaws. Designed for cutting most ceramic tiles.



PRODUCT CODE: 12HB	PK QTY: 5
Tungsten Carbide Blade	<ul> <li>✓</li> </ul>
Blade Size	300mm

PRODUCT CODE: JSB	PK QTY: 5
Tungsten Carbide Coated Blade	<ul> <li>Image: A set of the set of the</li></ul>
2 x Blades in Pack	<ul> <li>Image: A set of the set of the</li></ul>
Blade Size	55mm

▶ Jigsaw Blades (Mixed)

Replacement jigsaw blade for Bosch and Black & Decker

power jigsaws. Designed for cutting most ceramic tiles.

# PRODUCT CODE: DJBBDPK QTY: 1Diamond Electro Plated BladeImple:1 x Blade in PackImple:Blade Size60mm

PRODUCT CODE: DJBB	РК QTY: 1
Diamond Electro Plated Blade	~
1 x Blade in Pack	<ul> <li>Image: A set of the set of the</li></ul>
Blade Size	60mm

# Diamond Rod Saw Blade Mitre Block

Replacement diamond blade for the 6 inch tile saw budget and standard. Designed for cutting most ceramic and some porcelain tiles. WILLE DIOCK

To assist with the cutting of accurate mitres in most pvc and metal tile trims.





PRODUCT CODE: DSB6	PK QTY: 1
Diamond Electro Plated Blade	~
Blade Size	113mm
USED IN CONJUNCTION WITH	FS6/SFS6

PRODUCT CODE: MBL	PK QTY: 1
Metal Construction	<ul> <li>Image: A second s</li></ul>
3 x Mitre Angles	<ul> <li>Image: A second s</li></ul>
Tool Size	115mm x 105mm

# Jigsaw Blade (Bosch)

Replacement jigsaw blade for Bosch power jigsaw Designed for cutting most ceramic tiles.



			-
	and the second		
		-	and the second s

PRODUCT CODE: BJSB	PK QTY: 5
Tungsten Carbide Coated Blade	×
2 x Blades in Pack	<ul> <li>Image: A second s</li></ul>
Blade Size	50mm

PRODUCT CODE: JSBM	PK QTY: 5
Tungsten Carbide Coated Blade	~
2 x Blades in Pack	×
Blade Size Bosch	50mm
Blade Size Black & Decker	55mm

	•	-	
е	ч	٠	
-			

# Diamond Jigsaw Blade Diamond Jigsaw Blade

Replacement diamond jigsaw blade for Black & Decker power jigsaws. Designed for cutting most ceramic and porcelain tiles.



Please state product code when ordering T: 02392 455 050 E: sales@tileasy.com

Trim Cutter With Mitre Anvil

# Utility Knife

For general cutting requirements, such as slicing through mosaic mesh.



	Real Property	
- 0		
		1 Cart

For cutting precise mitres in plastic tile trims.

PRODUCT CODE: UKN	PK QTY: 5
Aluminium Body	~
Retractable Blade	~
REPLACEMENT BLADES AVAILABLE	RBUKN



# Budget Trim Cutter

For cutting precise mitres in plastic tile trims.



PRODUCT CODE: BTRC	PK QTY: 1
7 x Preset Mitre Angles	<b>~</b>
Replaceable Utility Blade	<b>~</b>
Soft Grip Handles	<b>v</b>
Blade Size	63mm
REPLACEMENT BLADES AVAILABLE	SBTC



Our trim cutters are designed to cut PVC trim

# PROTOOLS

# For the professional.



# Look out for the logo on selected products.

"Always neaten cut tile edges by smoothing them down with the appropriate tool."

#### **Tile Shaping Tools**

Files	36
Tile Trimmer	36
Rub Stone	36
Diamond Hand Pad	37
Diamond Tile File	37



Please state product code when ordering T: 02392 455 050 E: sales@tileasy.com

#### **TILE SHAPING TOOLS**

Please state product code when ordering T: 02392 455 050 E: sales@tileasy.com

# ▶ Heavy Duty Hand File ▶ Flat Rasp and File

For smoothing down rough tile edges.

Featuring coarse and fine grit on either side, for smoothing rough tile edges.





PRODUCT CODE: HDHF	PK QTY: 5
Carbide Coated	~
Flat Side	~
Round Side	~
Plastic Handle	~
Tool Size	230mm

PRODUCT CODE: FRF	<b>РК QTY: 5</b>
1 x Coarse Grit Side	<ul> <li>✓</li> </ul>
1 x Fine Grit Side	×
PVC Handle	<ul> <li>Image: A second s</li></ul>
Tool Size	330mm

# Diamond Hand Pad





For polishing and grinding cut tile edges made from tough materials such as glass and porcelain.

PRODUCT CODE: DHP	PK QTY: 1
1 x 200 Grade Diamond	~
1 x Grit Mesh Side	~
Soft Foam Pad	<ul> <li>Image: A set of the set of the</li></ul>
Pad Size	200 x 50 x 25mm
A <b>PROTOOLS</b> PRODUCT	PROTOOLS

**Diamond grit mesh** 

Smoothing a glass tile

# **Diamond Tile File**

# Rub Stone

A solid grit block designed to shape and smooth cut tiles.

#### Tile Trimmer Designed to shape and smooth cut tile edges.



PRODUCT CODE: RUS	PK QTY: 1
Coarse Grit All Sides	~
Size	200 x 50 x 25mm



PRODUCT CODE: TTR	<b>РК QTY: 5</b>
Tungsten Carbide Coated	~
2 x Mesh Per Pack	<ul> <li>Image: A set of the set of the</li></ul>
Mesh Size	180 x 60mm



For polishing and grinding cut tile edges made from tough materials such as glass and porcelain.

PRODUCT CODE: DTF	PK QTY: 1
Diamond Electro Plated Blade	~
Flat Side	~
Round Side	~
Wooden Handle	<ul> <li>Image: A set of the set of the</li></ul>
Blade Size	150mm
Tool Size	250mm
A PROTOOLS PRODUCT	PROTOOLS

Smoothing a glass tile

"The most common reasons for drilling into tiles is for either pipework or fixing bathroom and kitchen accessories"

#### **Tile Drilling Tools**

Diamond Drill Bits	40 - 42
Glass/Tile Drill Bits	43
Triangular Drill Bit	43
Dry Drill Bits	44 - 45
Dry Angle Drill Bits	45 - 47
Chuck Adapter	47
Cooling Guides/ Drill Guides	48 - 49
Water Cooling Drill Guides	50 - 51
Safety Equipment	
Impact Drill	

Diamond Drill Bit and Guide

Please state product code when ordering T: 02392 455 050 E: sales@tileasy.com

#### **TILE DRILLING TOOLS**

Diamond drill bits are available in a wide variety of sizes and offer an economical method of drilling a hole in the hardest of tiles. However, in order to produce a good result and ensure long life of the drill bit, it is important to observe the recommended drill speed and only use in conjunction with our relevant cooling system.

# ▶ 4mm Diamond Drill Bit ▶ 6mm Diamond Drill Bit



_	-
_	-
-	

PRODUCT CODE: DDB4	PK QTY: 1
Electro Plated	~
Diamond Rim	<ul> <li>Image: A second s</li></ul>
Discharge Hole	<ul> <li>Image: A set of the set of the</li></ul>
Drill Hole Size	4mm
Tool Size	55mm

PRODUCT CODE: DDB6	PK QTY: 1
Electro Plated	×
Diamond Rim	×
Discharge Hole	<ul> <li>Image: A second s</li></ul>
Drill Hole Size	6mm
Tool Size	55mm

# ▶ 8mm Diamond Drill Bit ▶ 10mm Diamond Drill Bit



PRODUCT CODE: DDB8	РК QTY: 1
Electro Plated	~
Diamond Rim	~
Discharge Hole	<ul> <li>Image: A second s</li></ul>
Drill Hole Size	8mm
Tool Size	55mm

	_		
A DESCRIPTION OF	Second Pro-		and the second second
	and the state	Conservation in	Manager and Street of Stre

PRODUCT CODE: DDB10	PK QTY: 1
Electro Plated	<ul> <li>✓</li> </ul>
Diamond Rim	×
Discharge Hole	×
Drill Hole Size	10mm
Tool Size	55mm

# 12mm Diamond Drill Bit 🕨 18mm Diamond Drill Bit





PRODUCT CODE: DDB12	<b>РК QTY: 1</b>
Electro Plated	~
Diamond Rim	<ul> <li>Image: A set of the set of the</li></ul>
Discharge Hole	<ul> <li>Image: A set of the set of the</li></ul>
Drill Hole Size	12mm
Tool Size	55mm

PRODUCT CODE: DDB18	PK QTY: 1
Electro Plated	<
Diamond Rim	<ul> <li>Image: A second s</li></ul>
Discharge Hole	<ul> <li>Image: A second s</li></ul>
Drill Hole Size	18mm
Tool Size	55mm

25mm Diamond Drill Bit > 35mm Diamond Drill Bit



PRODUCT CODE: DDB25	PK QTY: 1
Electro Plated	~
Diamond Rim	~
Discharge Hole	<ul> <li>Image: A second s</li></ul>
Drill Hole Size	25mm
Tool Size	55mm



PRODUCT CODE: DDB35	PK QTY: 1
Electro Plated	×
Diamond Rim	<ul> <li>Image: A set of the set of the</li></ul>
Discharge Hole	<ul> <li>Image: A second s</li></ul>
Drill Hole Size	35mm
Tool Size	55mm

Please state product code when ordering T: 02392 455 050 E: sales@tileasy.com

#### **TILE DRILLING TOOLS**

Please state product code when ordering T: 02392 455 050 E: sales@tileasy.com

# ▶ 44mm Diamond Drill Bit ▶ 50mm Diamond Drill Bit





PRODUCT CODE: DDB44	PK QTY: 1
Electro Plated	~
Diamond Rim	<ul> <li>Image: A set of the set of the</li></ul>
Discharge Hole	<ul> <li>Image: A set of the set of the</li></ul>
Drill Hole Size	44mm
Tool Size	55mm

: 1	PRODUCT CODE: DDB50	РК QTY: 1
	Electro Plated	~
	Diamond Rim	<ul> <li>Image: A set of the set of the</li></ul>
	Discharge Hole	<ul> <li>Image: A set of the set of the</li></ul>
٦	Drill Hole Size	50mm
٦	Tool Size	55mm

# ▶ 6mm Glass/Tile Drill Bit ▶ 8mm Glass/Tile Drill Bit

For drilling holes in ceramic and glass tiles



For drilling holes in ceramic and glass tiles

PRODUCT CODE: DB6MM	РК QTY: 5
Arrow Head	~
Tungsten Carbide Tipped	<ul> <li>Image: A second s</li></ul>
Drill Hole Size	6mm
Tool Size	65mm

PRODUCT CODE: DB8MM	PK QTY: 5
Arrow Head	×
Tungsten Carbide Tipped	<ul> <li>Image: A set of the set of the</li></ul>
Drill Hole Size	8mm
Tool Size	65mm

# ▶ 115mm Diamond Drill Bit ▶ Diamond Drill Bit Set





PRODUCT CODE: DDB115	РК QTY: 1
Electro Plated	~
Diamond Rim	<ul> <li>Image: A second s</li></ul>
Discharge Hole	<ul> <li>Image: A second s</li></ul>
Drill Hole Size	115mm
Tool Size	55mm

and the second s	
PRODUCT CODE: DDS	РК QTY: 1
Electro Plated	×
Diamond Rim	<ul> <li>Image: A second s</li></ul>
Discharge Holes	×
Includes x 5 Drill Bits	5,6,7,8,10mm
Tool Sizes	55mm

# ▶ 10mm Glass/Tile Drill Bit ▶ Triangular Drill Bit

For drilling holes in ceramic and glass tiles

Tool Size



PRODUCT CODE: DB10MM	PK QTY: 5
Arrow Head	<ul> <li>Image: A set of the set of the</li></ul>
Tungsten Carbide Tipped	<ul> <li>Image: A second s</li></ul>
Drill Hole Size	10mm

65mm

For drilling large holes in most hard tiles .



PRODUCT CODE: TDB	<b>РК QTY: 1</b>
Two Sided	~
Tungsten Carbide Edge 🗸	
Multi Size Drilling	×
Drill Hole Size	2-73mm
Tool Size	110mm

6mm Dry Drill Bit

Please state product code when ordering T: 02392 455 050 E: sales@tileasy.com

#### **TILE DRILLING TOOLS**

Please state product code when ordering T: 02392 455 050 E: sales@tileasy.com

# > 25mm Dry Drill Bit



PRODUCT CODE: DRY25	PK QTY: 1
Wax Filled Core	<ul> <li>Image: A set of the set of the</li></ul>
Brazed Diamond Rim	<ul> <li>Image: A second s</li></ul>
Drill Hole Size	25mm
Tool Size	80mm
A PROTOOLS PRODUCT	PROTOOLS

35mm	Dry	Drill	Bit
------	-----	-------	-----



PRODUCT CODE: DRY35	PK QTY: 1
Brazed Diamond Rim	<ul> <li>✓</li> </ul>
Discharge Hole	<ul> <li>Image: A second s</li></ul>
Drill Hole Size	35mm
Tool Size	80mm
A PROTOOLS PRODUCT	PROTOOLS

For use with an angle grinder. The M14 dry drill bits are a very convenient way of drilling even the hardest of tiles, such as porcelain, granite etc, as with this drill bit there is no need for water, just ensure that the correct drill speed is used (2000 - 3000 RPM).

PK QTY: 1

 $\checkmark$ 

8mm

80mm

**PRO**TOOLS

#### 8mm Dry Angle Drill Bit

STREET

Wax Filled Core

Drill Hole Size

Tool Size

Brazed Diamond Rim

A PROTOOLS PRODUCT

**PRODUCT CODE: DRY8A** 

#### 10mm Dry Angle Drill Bit



PRODUCT CODE: DRY10A	РК QTY: 1
Wax Filled Core	~
Brazed Diamond Rim	×
Drill Hole Size	10mm
Tool Size	80mm
A <b>PROTOOLS</b> PRODUCT	PROTOOLS

# ▶ 8mm Dry Drill Bit

A very convenient way of drilling even the hardest of tiles, such as porcelain, granite etc, as with this

drill bit there is no need for water, just ensure that the correct drill speed is used. (2000 - 3000 RPM



PRODUCT CODE: DRY6	PK QTY: 1
Wax Filled Core	~
Brazed Diamond Rim	<ul> <li>Image: A set of the set of the</li></ul>
Drill Hole Size	6mm
Tool Size	80mm
A PROTOOLS PRODUCT	PROTOOLS

PRODUCT CODE: DRY8	PK QTY: 1
Wax Filled Core	<ul> <li>Image: A set of the set of the</li></ul>
Brazed Diamond Rim	<ul> <li>Image: A set of the set of the</li></ul>
Drill Hole Size	8mm
Tool Size	80mm
A PROTOOLS PRODUCT	PROTOOLS

18mm Dry Drill Bit

# 10mm Dry Drill Bit



PRODUCT CODE: DRY10	PK QTY: 1
Wax Filled Core	~
Brazed Diamond Rim	<ul> <li>Image: A second s</li></ul>
Drill Hole Size	10mm
Tool Size	80mm
A PROTOOLS PRODUCT	PROTOOLS

PRODUCT CODE: DRY18	
PRODUCT CODE: DRY18	PK QTY: 1
Wax Filled Core	<ul> <li>Image: A second s</li></ul>
Brazed Diamond Rim	×
Drill Hole Size	18mm
Tool Size	80mm
A PROTOOLS PRODUCT	PROTOOLS

Please state product code when ordering T: 02392 455 050 E: sales@tileasy.com

#### **TILE DRILLING TOOLS**



PRODUCT CODE: DRY18A	PK QTY: 1
Brazed Diamond Rim	<ul> <li>Image: A second s</li></ul>
Drill Hole Size	18mm
Tool Size	80mm
A <b>PROTOOLS</b> PRODUCT	PROTOOLS

#### ▶ 18mm Dry Angle Drill Bit ▶ 25mm Dry Angle Drill Bit



	PRODUCT CODE: DRY25A	<b>РК QTY: 1</b>
	Brazed Diamond Rim	<ul> <li>Image: A second s</li></ul>
	Drill Hole Size	25mm
	Tool Size	80mm
s	A <b>PROTOOLS</b> PRODUCT	PROTOOLS

### ▶ 65mm Dry Angle Drill Bit



PRODUCT CODE: DRY65A	PK QTY: 1
Brazed Diamond Rim	<ul> <li>Image: A set of the set of the</li></ul>
Drill Hole Size	65mm
Tool Size	80mm
A <b>PROTOOLS</b> PRODUCT	PROTOOLS

#### > 75mm Dry Angle Drill Bit



PRODUCT CODE: DRY75A	PK QTY: 1
Brazed Diamond Rim	~
Drill Hole Size	75mm
Tool Size	80mm
A <b>PROTOOLS</b> PRODUCT	PROTOOLS



PRODUCT CODE: DRY35A	РК QTY: 1
Brazed Diamond Rim	~
Drill Hole Size	35mm
Tool Size	80mm
A PROTOOLS PRODUCT	PROTOOLS

# ▶ 35mm Dry Angle Drill Bit ▶ 45mm Dry Angle Drill Bit



# M14 Chuck Adapter



To be used in conjunction with M14 Tileasy dry drill bits, to allow drill bits to be used in most standard hand held power drills.

PRODUCT CODE: M14CA	PK QTY: 1
Tool Size	10 x 57mm
A <b>PROTOOLS</b> PRODUCT	<b>PRO</b> TOOLS



# Universal Guide & Cooling System

The universal guide and cooling system is capable of guiding the drill bit between 6mm to 50mm. The suction cup ensures that the guide is firmly held in position throughout drilling, whilst the water cooling system maintains the correct drill bit temperature.



PRODUCT CODE: UGCS	PK QTY: 1
Universal Guide	<ul> <li>Image: A second s</li></ul>
Suction Cup	×
1.1 Ltr Cooling System	×
Adjustable Guide	<ul> <li>Image: A second s</li></ul>
Bottle Size	1.1 Ltr
USED IN CONJUNCTION WITH	DIAMOND DRILL BITS

Suction cup & guide 1.1 ltr bottle

# Small Guide & Cooling System

Similar features to the UGCS, with limitation between 4 and 12mm drill size.



7 x drill hole guide

# Pro Drill Guide



0.5 ltr bottle

PRODUCT CODE: SGCS	PK QTY: 1
Drill Guide	~
Suction Cup	<ul> <li>Image: A second s</li></ul>
0.5 Ltr Cooling System	<ul> <li>Image: A second s</li></ul>
Drill Holes	4,5,6,7,8,10,12mm
Bottle Size	0.5 Ltr
USED IN CONJUNCTION WITH	DIAMOND DRILL BITS

PRODUCT CODE: PDG	PK QTY: 1
Wall and Floor Tiles	<ul> <li>✓</li> </ul>
Stainless Steel Guide Plate	×
Foam Pad	×
Universal Drill Guide	4 - 120mm
Individual Drill Holes	4,6,8,10,12mm
USED IN CONJUNCTION WITH	DRY DRILL BITS
A PROTOOLS PRODUCT	PROTOOLS

### 6mm Disposable Drill Guide 8mm Disposable Drill Guide

For locating drill position, with added water cooling feed.

For locating drill position, with added water cooling feed.




PRODUCT CODE: DDG6	PK QTY: 10
Self Adhesive Backing	~
Drill Hole Size	6mm
Tool Size	70 x 40mm
USED IN CONJUNCTION WITH	UGCS/SGCS



PRODUCT CODE: DDG8	PK QTY: 10
Self Adhesive Backing	~
Drill Hole Size	8mm
Tool Size	70 x 40mm
USED IN CONJUNCTION WITH	UGCS/SGCS

#### 10mm Disposable Drill Guide Circular Tile Cutter

For locating drill position, with added water cooling feed.



PRODUCT CODE: DDG10	PK QTY: 10
Self Adhesive Backing	~
Drill Hole Size	10mm
Tool Size	70 x 40mm
USED IN CONJUNCTION WITH	UGCS/SGCS

For drilling large holes in ceramic tiles.



PRODUCT CODE: TCC	PK QTY: 1
Any Variable Speed Drill	<ul> <li>Image: A second s</li></ul>
Tungsten Carbide Blade	<ul> <li>Image: A set of the set of the</li></ul>
Safety Guide	<ul> <li>Image: A second s</li></ul>
Drill Hole Size	20-94mm

Please state product code when ordering T: 02392 455 050 E: sales@tileasy.com

#### **TILE DRILLING TOOLS**


Please state product code when ordering T: 02392 455 050 E: sales@tileasy.com

# Water Cooling Drill Guide & 10mm Diamond Drill Bit



PRODUCT CODE: WCDG10	PK QTY: 1
Wall & Floor Tiles	<ul> <li>Image: A set of the set of the</li></ul>
Reservoir Cooling	<ul> <li>Image: A second s</li></ul>
1 x 10mm Diamond Drill Bit	<ul> <li>Image: A second s</li></ul>
Adhesive Pads	5pcs
Drilling Guide	6,8,10 & 12mm
DIAMOND DRILL BITS ONLY	SEE PAGE 40-42

# Water Cooling Drill Guide & Diamond Drill Bit Set (6,8,10,12mm)



PRODUCT CODE: WCDGS	РК QTY: 1
Wall & Floor Tiles	~
Reservoir Cooling	<ul> <li>Image: A set of the set of the</li></ul>
1 x 6,8,10 & 12mm Diamond Drill Bit	<ul> <li>Image: A second s</li></ul>
Adhesive Pads	10pcs
Drilling Guide	6,8,10 & 12mm
DIAMOND DRILL BITS ONLY	SEE PAGE 40-42



# Water Cooling Drill Guide





Drill guide


Radically improve the process of drilling into hard tiles with our innovative Water Cooling Drill Guide.

Designed in-house, this new product prevents the drill bit from overheating whilst allowing accurate drilling into floor and wall tiles of hard construction.

Ideal for both the DIY enthusiast and the professional. This system features a precise water cooling guide in four drill sizes with fixing pads and reservoir. The guide can be purchased individually with the choice of 6mm, 8mm, 10mm or 12mm drill sizes. The guide can also be purchased as a kit inclusive of all four drill bits.

This unique product ensures the water feed hole delivers the right flow and speed of water to keep the drill bit at a cool and safe temperature. The Drill Guide can also be purchased individually along with additional fixing pads.

#### Water Cooling Drill Guide



PRODUCT CODE: WCDG	PK QTY: 1
Wall & Floor Tiles	~
Reservoir Cooling	<ul> <li>Image: A second s</li></ul>
Adhesive Pads	5pcs
Drilling Guide	6,8,10 & 12mm
DIAMOND DRILL BITS ONLY	SEE PAGE 40-42



Water Cooling Drill Guide

Adhesive pads



PRODUCT CODE: WCDG6	РК QTY: 1
Wall & Floor Tiles	~
Reservoir Cooling	<ul> <li>Image: A second s</li></ul>
1 x 6mm Diamond Drill Bit	~
Adhesive Pads	5pcs
Drilling Guide	6,8,10 & 12mm
DIAMOND DRILL BITS ONLY	SEE PAGE 40-42



Water Cooling Drill Guide

PRODUCT CODE: WCDG8	<b>РК QTY: 1</b>
Wall & Floor Tiles	<ul> <li>Image: A set of the set of the</li></ul>
Reservoir Cooling	✓
1 x 8mm Diamond Drill Bit	✓
Adhesive Pads	5pcs
Drilling Guide	6,8,10 & 12mm
DIAMOND DRILL BITS ONLY	SEE PAGE 40-42

# Water Cooling Drill Guide & 12mm Diamond Drill Bit



PRODUCT CODE: WCDG12	РК QTY: 1
Wall & Floor Tiles	<ul> <li></li> </ul>
Reservoir Cooling	<ul> <li>Image: A set of the set of the</li></ul>
1 x 12mm Diamond Drill Bit	<ul> <li>Image: A set of the set of the</li></ul>
Adhesive Pads	5pcs
Drilling Guide	6,8,10 & 12mm
DIAMOND DRILL BITS ONLY	SEE PAGE 40-42



Please state product code when ordering T: 02392 455 050 E: sales@tileasy.com

#### Safety Spectacles

For protecting your eyes when cutting and breaking tiles.



PRODUCT CODE: SSPE	PK QTY: 5
Adjustable Arm Length	×
Comfortable & Light Weight	<b>~</b>
Size	150 x 55mm
A <b>PROTOOLS</b> PRODUCT	PROTOOLS

### Corded Impact Drill

For general tile drilling requirements such as, pipe work, cabinet fixing etc.



PRODUCT CODE: CID	PK QTY: 1
2 x Level Gear Speeds	~
Impact Functions	<ul> <li>Image: A second s</li></ul>
Variable Speed	
Aluminium Gear Box & Handle	
7 x Drill Bit Set	
Plastic Carry Case	
Power	230 - 710w

#### Safety Goggles

For protecting your eyes when cutting and breaking tiles.



PRODUCT CODE: SGO	PK QTY: 5
Soft Flexible PVC Frame	<ul> <li>Image: A set of the set of the</li></ul>
Size	185 x 75mm

# Dust Masks (10 Pack)

A light weight mask for protection against dust inhalation when cutting or fixing tiles.




QTY: 5
<
<ul> <li>Image: A second s</li></ul>

# We are continually adding to our vast range of tile finishing accessories.



Designed for better tiling.





Expansion joints

Stair edging

# Trims, Transitions, Listellos & much more.

#### Chrome Adjustable Floor Transtion

"A general rule of thumb is to use a small notched trowel for walls and a larger one for floors."

#### **Tile Fixing Tools**

Adhesive Trowels	56 - 58
Left Handed Adhesive Trowels	
Stainless Steel Adhesive Trowels	
DIY Trowels	60
Plastic Trowel	60
Thin Bed/Solid Bed Trowel	61
Small Hand Trowels	61 - 62
Adhesive Spreaders	62 - 63
Adhesive Mixers	63 - 64
Rubber Mallet	
Knee Pads	64 - 65
Spiked Roller	
Spiked Shoes	
Electric Mixers	
Easyfix Mosaic Mesh	67



For applying adhesive when fixing mosaic tiles.

Please state product code when ordering T: 02392 455 050 E: sales@tileasy.com

#### **TILE FIXING TOOLS**

For applying adhesive when fixing wall tiles.

**PRODUCT CODE: 6MMNT** 

6 Spot Weld Mounting Rivets

Carbon Steel Blade

Aluminium Handle

Wood Grip

Notch Size

Blade Size

6mm Notched Trowel

Please state product code when ordering T: 02392 455 050 E: sales@tileasy.com

# 8mm Notched Trowel

For applying adhesive when fixing wall/floor tiles.



PRODUCT CODE: 8MMNT	PK QTY: 1
Carbon Steel Blade	<ul> <li>Image: A set of the set of the</li></ul>
Aluminium Handle	<ul> <li>Image: A set of the set of the</li></ul>
Wood Grip	<ul> <li>Image: A set of the set of the</li></ul>
6 Spot Weld Mounting Rivets	<ul> <li>Image: A set of the set of the</li></ul>
Notch Size	8mm
Blade Size	280 x 115mm

# 10mm Notched Trowel 12mm Notched Trowel

PK QTY: 1

 $\checkmark$ 

 $\checkmark$ 

 $\checkmark$ 

1


6mm

280 x 115mm

For applying adhesive when fixing floor tiles.

PRODUCT CODE: 10MMNT	<b>РК QTY: 1</b>
Carbon Steel Blade	~
Aluminium Handle	~
Wood Grip	<ul> <li>Image: A set of the set of the</li></ul>
6 Spot Weld Mounting Rivets	✓
Notch Size	10mm
Blade Size	280 x 115mm

For applying adhesive when fixing floor tiles.



PRODUCT CODE: 12MMNT	PK QTY: 1
Carbon Steel Blade	1
Aluminium Handle	×
Wood Grip	<ul> <li>Image: A second s</li></ul>
6 Spot Weld Mounting Rivets	<ul> <li>Image: A second s</li></ul>
Notch Size	12mm
Blade Size	280 x 115mm



2mm Notched Trowel

PRODUCT CODE: 2MMNT	РК QTY: 1
Carbon Steel Blade	~
Aluminium Handle	<ul> <li>Image: A set of the set of the</li></ul>
Wood Grip	~
6 Spot Weld Mounting Rivets	<ul> <li>Image: A set of the set of the</li></ul>
Notch Size	2mm
Blade Size	280 x 115mm

# 4mm Notched Trowel

For applying adhesive when fixing small wall tiles.



PRODUCT CODE: 4MMNT	РК QTY: 1
Carbon Steel Blade	~
Aluminium Handle	<ul> <li>Image: A second s</li></ul>
Wood Grip	<ul> <li>Image: A set of the set of the</li></ul>
6 Spot Weld Mounting Rivets	<ul> <li>Image: A set of the set of the</li></ul>
Notch Size	4mm
Blade Size	280 x 115mm

# 3mm V Notched Trowel

For applying adhesive when fixing mosaic and small wall tiles.



PRODUCT CODE: 3MMNT	PK QTY: 1
Carbon Steel Blade	<ul> <li>Image: A second s</li></ul>
Aluminium Handle	<ul> <li>Image: A second s</li></ul>
Wood Grip	<ul> <li>Image: A second s</li></ul>
6 Spot Weld Mounting Rivets	<ul> <li>Image: A second s</li></ul>
V Notch Size	3mm
Blade Size	280 x 115mm

#### 5mm Round Notched Trowel

For applying adhesive when fixing wall tiles.



PRODUCT CODE: 5MMNT	PK QTY: 1
Carbon Steel Blade	×
Aluminium Handle	<ul> <li>Image: A set of the set of the</li></ul>
Wood Grip	×
6 Spot Weld Mounting Rivets	<ul> <li>Image: A set of the set of the</li></ul>
Round Notch Size	5mm
Blade Size	280 x 115mm

	2	7	
5	l	6	1

Please state product code when ordering T: 02392 455 050 E: sales@tileasy.com

#### TILE FIXING TOOLS

Please state product code when ordering T: 02392 455 050 E: sales@tileasy.com

#### 20mm Round Notched Trowel

For applying a thick bed of adhesive when fixing floor tiles.



PRODUCT CODE: RNT	РК QTY: 1
Carbon Steel Blade	~
Aluminium Handle	~
Wood Grip	~
6 Spot Weld Mounting Rivets	<ul> <li>Image: A second s</li></ul>
Notch Size	20mm
Blade Size	280 x 115mm

For applying adhesive when fixing wall/floor tiles.



PRODUCT CODE: LH8	PK QTY: 1
Carbon Steel Blade	~
Aluminium Handle	~
Wood Grip	<ul> <li>Image: A set of the set of the</li></ul>
6 Spot Weld Mounting Rivets	<ul> <li>Image: A second s</li></ul>
Notch Size	8mm
Blade Size	280 x 115mm

#### 6mm Left Handed Trowel

For applying adhesive when fixing wall tiles.



PRODUCT CODE: LH6	PK QTY: 1
Carbon Steel Blade	~
Aluminium Handle	<ul> <li>Image: A set of the set of the</li></ul>
Wood Grip	<ul> <li>Image: A second s</li></ul>
6 Spot Weld Mounting Rivets	<ul> <li>Image: A second s</li></ul>
Notch Size	6mm
Blade Size	280 x 115mm

#### 8mm Left Handed Trowel 10mm Left Handed Trowel

For applying adhesive when fixing floor tiles.



PRODUCT CODE: LH10	PK QTY: 1
Carbon Steel Blade	×
Aluminium Handle	×
Wood Grip	×
6 Spot Weld Mounting Rivets	<ul> <li>Image: A second s</li></ul>
Notch Size	10mm
Blade Size	280 x 115mm

#### 6mm Stainless Steel Trowel 8mm Stainless Steel Trowel

For applying adhesive when fixing wall tiles.



PRODUCT CODE: SS6	PK QTY: 1
Stainless Steel Blade	<ul> <li>Image: A set of the set of the</li></ul>
Aluminium Handle	✓
Soft Grip	<ul> <li>Image: A second s</li></ul>
6 Spot Weld Mounting Rivets	✓
Notch Size	6mm
Blade Size	280 x 115mm
A PROTOOLS PRODUCT	PROTOOLS

#### 10mm Stainless Steel Trowel

For applying adhesive when fixing floor tiles.



PRODUCT CODE: SS10	PK QTY: 1
Stainless Steel Blade	<ul> <li>Image: A set of the set of the</li></ul>
Aluminium Handle	<ul> <li>Image: A set of the set of the</li></ul>
Soft Grip	<ul> <li>Image: A second s</li></ul>
6 Spot Weld Mounting Rivets	<ul> <li>Image: A second s</li></ul>
Notch Size	10mm
Blade Size	280 x 115mm
A PROTOOLS PRODUCT	PROTOOLS

For applying adhesive when fixing wall/floor tiles.



PRODUCT CODE: SS8	PK QTY: 1
Stainless Steel Blade	×
Aluminium Handle	×
Soft Grip	×
6 Spot Weld Mounting Rivets	×
Notch Size	8mm
Blade Size	280 x 115mm
A <b>PROTOOLS</b> PRODUCT	PROTOOLS

#### Long Stainless Steel Trowel

For applying larger areas of adhesive when fixing wall tiles.



PRODUCT CODE: SSL6	PK QTY: 1
Stainless Steel Blade	<ul> <li>Image: A set of the set of the</li></ul>
Aluminium Handle	<ul> <li>Image: A second s</li></ul>
Soft Grip	<ul> <li>Image: A second s</li></ul>
Notch Size	6mm
Blade Size	400 x 115mm
A PROTOOLS PRODUCT	PROTOOLS

Please state product code when ordering T: 02392 455 050 E: sales@tileasy.com

#### **TILE FIXING TOOLS**

Please state product code when ordering T: 02392 455 050 E: sales@tileasy.com

Small Margin Trowel

# 6mm DIY Trowel

Economy trowel for applying adhesive when fixing wall tiles.



PRODUCT CODE: DNT6	PK QTY: 1
Steel Blade	~
Closed Plastic Handle	<ul> <li>Image: A set of the set of the</li></ul>
Notch Size	6mm
Blade Size	230 x 100mm

# ▶ 10mm DIY Trowel

Economy trowel for applying adhesive when fixing floor tiles.



PRODUCT CODE: DNT10	РК QTY: 1
Steel Blade	~
Closed Plastic Handle	~
Notch Size	10mm
Blade Size	230 x 100mm

# 8mm DIY Trowel

Economy trowel for applying adhesive when fixing wall/ floor tiles.



	PRODUCT CODE: DNT8	PK QTY: 1
	Steel Blade	~
	Closed Plastic Handle	<ul> <li>Image: A set of the set of the</li></ul>
	Notch Size	8mm
۱	Blade Size	230 x 100mm

Plastic Trowel

A multi notched trowel for applying adhesive when fixing wall/floor tiles. Particularly useful where underfloor heating has been used.



PRODUCT CODE: PT	PK QTY: 1	
All Plastic Construction	<	
Closed Handle	<ul> <li>Image: A second s</li></ul>	
Round Notch Size	18mm	
V Notch Size	5mm	
Blade Size	277 x 115mm	

#### Thin Bed/Solid Bed Trowel

For applying a solid coverage of adhesive when fixing wall tiles. Recommended for glass tiles.



PRODUCT CODE: SBT	PK QTY: 1
High Carbon Steel Blade	✓
Closed Wooden Handle	<ul> <li>Image: A set of the set of the</li></ul>
Notch Size	3mm
Blade Size	267 x 98mm
A <b>PROTOOLS</b> PRODUCT	PROTOOLS

# Notched Margin Trowel Gauging Trowel

For applying adhesive when fixing tiles in small and difficult areas.



PRODUCT CODE: NMT	PK QTY: 1
High Carbon Steel Blade	<ul> <li>Image: A second s</li></ul>
Soft Grip Handle	<ul> <li>Image: A second s</li></ul>
Notch Size	6mm
Blade Size	125 x 50mm
A <b>PROTOOLS</b> PRODUCT	PROTOOLS

# For applying adhesive when fixing tiles in small and difficult areas.



PRODUCT CODE: SMT	PK QTY: 1
High Carbon Steel Blade	<ul> <li>✓</li> </ul>
Soft Grip Handle	<ul> <li>Image: A second s</li></ul>
Blade Size	125 x 50mm
A <b>PROTOOLS</b> PRODUCT	PROTOOLS

For applying a solid coverage of adhesive when fixing wall tiles. Recommended for glass tiles.



PRODUCT CODE: GT	PK QTY: 1
High Carbon Steel Blade	<ul> <li>Image: A second s</li></ul>
Soft Grip Handle	<ul> <li>Image: A second s</li></ul>
Blade Size	267 x 98mm
A <b>PROTOOLS</b> PRODUCT	PROTOOLS

Please state product code when ordering T: 02392 455 050 E: sales@tileasy.com

6mm Notched Adhesive Spreader

#### **TILE FIXING TOOLS**

Please state product code when ordering T: 02392 455 050 E: sales@tileasy.com

# Bucket Trowel

Suitable for mixing/removing adhesive and grout from bucket.



PRODUCT CODE: BTR	PK QTY: 1
Carbon Steel Blade	~
Soft Grip Handle	<ul> <li>Image: A second s</li></ul>
Blade Size	180mm
A PROTOOLS PRODUCT	PROTOOLS

Economy spreader for applying adhesive.	



PRODUCT CODE: DIY6	PK QTY: 10
Steel Blade	<ul> <li>Image: A second s</li></ul>
Wooden Handle	<ul> <li>Image: A set of the set of the</li></ul>
Notch Size	6mm
Blade Size	170mm

#### 10mm Notched Adhesive Spreader

#### Economy spreader for applying adhesive.



8mm Notched Adhesive Spreader

PRODUCT CODE: DIY8	PK QTY: 10
Steel Blade	<ul> <li>Image: A set of the set of the</li></ul>
Wooden Handle	<ul> <li>Image: A second s</li></ul>
Notch Size	8mm
Blade Size	170mm



#### Economy spreader for applying adhesive.



PRODUCT CODE: DIY10	PK QTY: 10
Steel Blade	<ul> <li>✓</li> </ul>
Wooden Handle	×
Notch Size	10mm
Blade Size	170mm

# Combination Spreader

A DIY spreader for applying adhesive and grout.



PRODUCT CODE: CS7	PK QTY: 10
Notched Plastic Spreader	~
Rubber Blade	<ul> <li>Image: A second s</li></ul>
Notch Size	6.5mm
Notch Blade Size	155mm
Rubber Blade Size	180mm

# Small Adhesive Spreader Plastic Mixer


For applying adhesive when fixing wall tiles.



PRODUCT CODE: ASP3	РК QTY: 50
All Plastic Construction	~
Notched	~
Display Box (50 pcs)	<ul> <li>Image: A second s</li></ul>
Notch Size	6mm
Blade Size	125mm

#### All Purpose Adhesive Spreader

A DIY spreader with multiple notch sizes for the application of adhesive.



PRODUCT CODE: ASP4	PK QTY: 10
Square Notched	×
V Notched	<ul> <li>Image: A second s</li></ul>
Interchangeable Guard	1
Square Notch Size	7mm
V Notch Size	5mm
Tool Size	190 x 75mm

For mixing light materials such as paint.



PRODUCT CODE: PM	РК QTY: 1
Hexagonal Steel Handle	~
Plastic Hanger	<ul> <li>Image: A second s</li></ul>
Tool Size	350 x 60mm
USED IN CONJUNCTION WITH	CID (PAGE 52)

Please state product code when ordering T: 02392 455 050 E: sales@tileasy.com

For mixing materials such as tile adhesive and grout.

#### **TILE FIXING TOOLS**

Knee Pads

For protection when kneeling during floor and wall tiling.



PRODUCT CODE: KPG	PK QTY: 1
Light Weight Foam Pads	~
Adjustable Plastic Straps	<ul> <li>Image: A set of the set of the</li></ul>
Size	One Size

Please state product	code when ordering
T: 02392 455 050	E: sales@tileasy.com

# Knee Pads

For protection when kneeling during floor and wall tiling.



PRODUCT CODE: KPB	PK QTY: 1
Light Weight Foam Pads	<ul> <li>Image: A second s</li></ul>
Adjustable Plastic Straps	×
Moulded Knee Profile	<ul> <li>Image: A second s</li></ul>
Size	One Size

# Spiked Shoes

For attaching to footwear to enable the user to walk over newly laid levelling compound, removing air bubbles.



PRODUCT CODE: SPSH	PK QTY: 1
Adjustable Straps	<ul> <li>Image: A set of the set of the</li></ul>
13 x Metal Spikes (per shoe)	<ul> <li>Image: A second s</li></ul>
Shoe Size	302 x 135mm
A PROTOOLS PRODUCT	PROTOOLS

#### Grout & Adhesive Mixer 400mm Grout & Adhesive Mixer 600mm

For mixing materials such as tile adhesive and grout.

# €----



PRODUCT CODE: PM400	PK QTY: 1
Hexagonal Steel Handle	~
Plastic Hanger	<ul> <li>Image: A set of the set of the</li></ul>
Tool Size	400 x 80mm
USED IN CONJUNCTION WITH	CID (PAGE 52)

PRODUCT CODE: PM600	PK QTY: 1
Hexagonal Steel Handle	<ul> <li>Image: A second s</li></ul>
Plastic Hanger	<ul> <li>Image: A set of the set of the</li></ul>
Tool Size	600 x 100mm
USED IN CONJUNCTION WITH	CID (PAGE 52)

# Rubber Mallet

For tapping wall and floor tiles level during fixing.



PRODUCT CODE: MAL	PK QTY: 1
Wooden Handle	~
Rubber Head Size	12 oz
Tool Size	315mm

# Gel Knee Pads

For protection when kneeling during floor and wall tiling, with the addition of gel for comfort.



PRODUCT CODE: KNG	PK QTY: 1
Gel Pad Inserts	~
Elasticated Velcro Straps	<ul> <li>Image: A set of the set of the</li></ul>
Adjustable Clip Strap	<ul> <li>Image: A second s</li></ul>
Textured Anti Slip Kneeling Surface	<ul> <li>Image: A second s</li></ul>
Size	One Size
A <b>PROTOOLS</b> PRODUCT	PROTOOLS

# Spiked Roller

For the removal of air bubbles when laying levelling compound.



PRODUCT CODE: SPR	PK QTY: 1
Aluminium Handle Holder	<ul> <li>Image: A second s</li></ul>
Plastic Spikes	✓
Suitable With Underfloor Heating	<ul> <li>Image: A second s</li></ul>
Plastic Splash Guard	<ul> <li>Image: A set of the set of the</li></ul>
Size	500 x 31mm
SPIKED ROLLER HANDLE (1190MM)	SPRH
A PROTOOLS PRODUCT	PROTOOLS

Please state product code when ordering T: 02392 455 050 E: sales@tileasy.com

> PK QTY: 1 1

> > 1

1 110/1200w

EMP **PRO**TOOLS

**PRODUCT CODE: EM110** 

2 x Level Gear Speeds

Speed Control

Safety Lock Soft Grip Handle

Power

#### **TILE FIXING TOOLS**

Please state product code when ordering T: 02392 455 050 E: sales@tileasy.com

#### Electric Mixer 110v





110v Plug


B

Electric mixer in use

10	REPLACEMENT PADDLE AVAILABLE
	A PROTOOLS PRODUCT

OLS PRODUCT

# Easyfix Mosaic Mesh



Easyfix before and after installation

# Electric Mixer 240v





240v plug

Electric mixer in use

All the features of the EM110, the 240v is suitable for domestic work.

PRODUCT CODE: EM240	PK QTY: 1
2 x Level Gear Speeds	<ul> <li>Image: A second s</li></ul>
Speed Control	×
Safety Lock	<ul> <li>Image: A second s</li></ul>
Soft Grip Handle	<ul> <li>Image: A second s</li></ul>
Power	240/1200w
REPLACEMENT PADDLE AVAILABLE	EMP
A <b>PROTOOLS</b> PRODUCT	PROTOOLS

#### Struggling with your mosaic sheets?

The nature of mosaic sheets is that they are floppy and difficult to tile evenly. When applying our Easyfix mosaic mesh to the back of any mosaic sheet, it will instantly make your mosaics rigid and easy to handle, both saving time and resulting in an even finish.

"Easyfix mosaic mesh makes tiling mosaics so simple that it's like fixing one solid tile."

"Easyfix mosaic mesh can also be used to pack out your mosaics to match a thicker field tile."

How to use

- Place mosaic sheet face down on a flat surface. Peel off backing paper from mosaic Easyfix.
- As mosaic sheets vary slightly in size, match the Easyfix mesh carefully to two sides of your mosaic sheet and press firmly into position, ensuring a perfect match.
- If necessary trim off any excess mesh on the remaining two sides using Tileasy utility knife (Code: UKN).




Available in a single sheet or box quantity

PRODUCT CODE: MESH1 (1PC)	PK QTY: 1
Plastic Construction	<
Makes Mosaic Sheets Rigid	~
Packs Out Mosaic Sheet	~
Strong Adhesive Backing	✓
Hexagonal Design	<ul> <li>Image: A second s</li></ul>
Sheet Size	300 x 300mm
PRODUCT CODE: MESH50 (1BOX)	<b>PK QTY: 60</b>

"Grout over your spacers by pushing them flat into the adhesive bed, leaving them in position."

#### **Tile Spacers**

Loose Tile Spacers	70 - 71
Spacer Pegs	70 - 71
Tile Wedges	70 - 71
Tile T-Spacers	70 - 71
Extra Long Legged Tile Spacers	70 - 71
Bucket Spacers	72 - 73
Trade Easyseal Spacer Bags	72 - 73
Levelling Spacers	74 - 75



#### **TILE SPACERS**

Please state product code when ordering T: 02392 455 050 E: sales@tileasy.com

#### **TILE SPACERS**

Please state product code when ordering T: 02392 455 050 E: sales@tileasy.com

# Tile Spacer Bags

Our loose spacers are available in a variety of sizes and package quantities from 1mm through to 8mm. They are easy to use and provide consistent tile spacing. Made from high-grade polystyrene allowing for easy breaking of the legs when tiling up to an edge. Also available from Tileasy are spacer pegs and tile wedges.





Extra long legged tile spacer T-Spacers

Spacer pegs

PRODUCT CODE	Spacer Size	Pack Quantity	Outer Pack
Tile Spacers 1mm			
LS500/1mm	1 mm	500	10
LSB500/1mm	1 mm	500	100
Tile Spacers 2mm		500	100
LS100/2mm	2 mm	100	10
LSB100/2mm	2 mm	100	100
LS250/2mm	2 mm	250	10
LSB250/2mm	2 mm	250	100
LS500/2mm	2 mm	500	10
LSB500/2mm	2 mm	500	100
L\$1000/2mm	2 mm	1000	10
Tile Spacers 3mm	2 11111	1000	10
LS100/3mm	3 mm	100	10
LSB100/3mm	3 mm	100	100
LS250/3mm	3 mm	250	10
LSB250/3mm	3 mm	250	100
LS500/3mm	3 mm	500	10
LSB500/3mm	3 mm	500	100
Tile Spacers 4mm	511111	500	100
LS100/4mm	4 mm	100	10
LSB100/4mm	4 mm	100	50
LS250/4mm	4 mm	250	10
LSB250/4mm	4 mm	250	50
Tile Spacers 5mm	411111	250	50
LS100/5mm	5 mm	100	10
LSB100/5mm	5 mm	100	50
LS250/5mm	5 mm	250	10
LSB250/5mm	5 mm	250	50
Tile Spacers 8mm	511111	250	50
LS100/8mm	8 mm	100	5
Extra Long Legged Tile Spacers	011111	100	5
LSLL500/2mm	2mm	500	10
LSLL500/3mm	3mm	500	10
Tile Spacers Pegs			
PEG500	2 mm	500	10
PEG1000	2 mm	1000	10
Tile Wedges			
TW	0.5 - 5 mm	250	10
Tile T-Spacers			-
TS250/2mm	2mm	250	10
TSB250/2mm	2mm	250	100
LSB denotes bulk rate/quantity purchase			

**TILE SPACERS** 

Please state product code when ordering T: 02392 455 050 E: sales@tileasy.com

# Trade Spacer Bags & Buckets

Tile spacer buckets are available in sizes of small, medium and large and spacer sizes of 2,3,4 and 5mm. These are particularly useful when working on large areas.

Our Tileasy trade spacer bags feature a handy resealable design.







Easy seal zip & lock

PRODUCT CODE	Spacer Size	Bucket Quantity	Bucket Size
Tile Spacer Buckets 2mm			
BS2mm	2 mm	1000	1.0 Litre
BM2mm	2 mm	2000	2.0 Litre
BL2mm	2 mm	6000	5.0 Litre
Tile Spacer Buckets 3mm			
BS3mm	3 mm	900	1.0 Litre
BM3mm	3 mm	1800	2.0 Litre
BL3mm	3 mm	4000	5.0 Litre
Tile Spacer Buckets 4mm			
BS4mm	4 mm	650	1.0 Litre
BM4mm	4 mm	1200	2.0 Litre
BL4mm	4 mm	3500	5.0 Litre
Tile Spacer Buckets 5mm			
BS5mm	5 mm	350	1.0 Litre
BM5mm	5 mm	700	2.0 Litre
BL5mm	5 mm	1800	5.0 Litre
Tile Spacer Buckets 8mm			
BS8mm	8 mm	200	1.0 Litre
BM8mm	8 mm	600	2.0 Litre
Trade Tile Spacer Bags			
ТВ2	2 mm	3000	3.0 Litre
ТВЗ	3 mm	2500	3.0 Litre
S,M,L denotes Small/Medium/Large			



Small

Large

#### **TILE SPACERS**

Please state product code when ordering T: 02392 455 050 E: sales@tileasy.com

#### **TILE SPACERS**

Please state product code when ordering T: 02392 455 050 E: sales@tileasy.com

### Levelling Spacers & Caps





Reusable Tile Levelling Caps. This ingenious tiling tool is available in 50 and 100 piece buckets .The Reusable Tile Levelling Caps can be used with specialised linear and X spacers which are available in 2mm and 3mm size option, sold separately.

# Levelling Bases & Wedges





To be used for both floor and wall, our levelling bases and wedges will help you achieve a level tiled surface. The levelling bases are available in both 1 and 2mm grout joints, for use with tile thickness from 3 - 12mm. The tile levelling wedges and levelling pliers are sold seperately.

# Tile Levelling Pliers



For assisting with tile alignment (used in conjunction with tile levelling wedges/bases).

PRODUCT CODE: TWLP	PK QTY: 1
Steel Construction	~
Plastic Handle	~
Adjustable Tension	<ul> <li>Image: A second s</li></ul>
Size	240 x 180mm
A <b>PROTOOLS</b> PRODUCT	PROTOOLS

PRODUCT CODE	Spacer Size	Quantity	Outer Pack
Tile Levelling Spacer Cross Joint			
TLC100/2mm	2 mm	100	1
TLC100/3mm	3 mm	100	1
Tile Levelling Spacer Linear Joint			
TLL100/2mm	2 mm	100	1
TLL100/3mm	3 mm	100	1
Tile Levelling Spacer Caps			
TLCA50	-	50	1
TLCA100	-	100	1
Tile Levelling Bases			
TWLB100/1mm	1 mm	100	1
TWLB100/2mm	2 mm	100	1
Tile Levelling Wedges			
TWL	-	100	1

"Check the drying times of your grout and always be sure to wipe off any excess with a damp sponge."

#### **Tile Grouting Tools**

Grout Floats 78	- 79
Grout Spreaders	79
Grout Finishers	80
Silicone Smoother	80
Caulking Gun	80



#### **TILE GROUTING TOOLS**

Please state product code when ordering T: 02392 455 050 E: sales@tileasy.com

#### **TILE GROUTING TOOLS**

Please state product code when ordering T: 02392 455 050 E: sales@tileasy.com

### Wooden Grouter

For grout application.



PRODUCT CODE: TG8	PK QTY: 5
Flexible Rubber Blade	×
Wooden Handle	<ul> <li>Image: A second s</li></ul>
Blade Size	200mm

### Large Grouter

For grout application in larger areas.



PRODUCT CODE: TG12	PK QTY: 5
Flexible Rubber Blade	<ul> <li>Image: A set of the set of the</li></ul>
Plastic Handle	×
Blade Size	300mm
A <b>PROTOOLS</b> PRODUCT	PROTOOLS

# American Grout Float Angle Grout Float

Traditional wooden handled grout float, suitable for grout application.



PRODUCT CODE: AGF1	PK QTY: 1
Aluminium Base Plate	<ul> <li>Image: A second s</li></ul>
Closed Wooden Handle	<ul> <li>Image: A second s</li></ul>
High Quality Sponge	<ul> <li>Image: A second s</li></ul>
Minimised Water Retention	×
Tool Size	245 x 102mm
A <b>PROTOOLS</b> PRODUCT	PROTOOLS

# Large Grout Float

For the application of grout in larger areas.



PRODUCT CODE: LGF	PK QTY: 1
Aluminium Base Plate	×
Closed Wooden Handle	<ul> <li>Image: A second s</li></ul>
High Quality Sponge	×
Minimised Water Retention	<ul> <li>Image: A second s</li></ul>
Tool Size	300 x 102mm
A <b>PROTOOLS</b> PRODUCT	<b>PRO</b> TOOLS



Wooden handled pointing float, ideal for awkward areas.

PRODUCT CODE: AGF2	PK QTY: 1
Aluminium Base Plate	<ul> <li>✓</li> </ul>
Closed Wooden Handle	<ul> <li>Image: A set of the set of the</li></ul>
High Quality Sponge	<ul> <li>Image: A second s</li></ul>
Minimised Water Retention	<ul> <li>Image: A second s</li></ul>
Angled End For Corner Access	<ul> <li>Image: A set of the set of the</li></ul>
Tool Size	245 x 102mm
A <b>PROTOOLS</b> PRODUCT	PROTOOLS

## DIY Grout Float

For the application of grout when tiling.



PRODUCT CODE: DF	PK QTY: 1
Aluminium Base Plate	~
Plastic Handle	~
High Quality Sponge	✓
Minimised Water Retention	~
Tool Size	230 x 100mm

# Corner Grout Float

Suitable for grouting small and awkward areas.



PRODUCT CODE: CF	РК QTY: 1
Carbon Steel Blade	~
Wooden Handle	<ul> <li>Image: A second s</li></ul>
High Quality Sponge	✓
Minimised Water Retention	<ul> <li>✓</li> </ul>
Pad Size	135 x 165mm

# DIY Grouter

For grout application.



PRODUCT CODE: TG7	РК QTY: 10
Flexible Rubber Blade	~
Plastic Handle	~
Blade Size	180mm



Please state product code when ordering T: 02392 455 050 E: sales@tileasy.com

### Grout Finisher With Flat Blade Scout Finisher

For a smooth grout finish following tile installation.





A multi tipped grout smoothing tool.

PRODUCT CODE: GF	РК QTY: 10
Plastic Blade	~
Round Handle Tip	<ul> <li>Image: A set of the set of the</li></ul>
Blade Size	38mm

)	PRODUCT CODE: GF7	PK QTY: 10
	12 x Cut-off Finishing Sections	<ul> <li>Image: A set of the set of the</li></ul>
	Contoured Tip	× .
	Tool Size	120mm

# Silicone Smoother

For smoothing out sealants after application.



Cau	lking	Gun

For dispensing silicone sealant or adhesive cartridges.



PRODUCT CODE: SSS	<b>РК QTY: 10</b>
Flexible Rubber Construction	~
Blade Size	136mm

PRODUCT CODE: GUN	PK QTY: 1
Metal Construction	<ul> <li>✓</li> </ul>
Cartridge Size	310ml

# **TILE CARE PRODUCTS**





# Protectors, Sealers & Removers

Residual Grout Remover - Crackle Glaze Protector - Heavy Duty Grime Remover Natural Finisher Sealer - Crackle Glaze Protector - Tile & Grout Cleaner "Cleaning down tiled surfaces after fixing is important and makes life easier before grout sets."

#### **Tile Cleaning Tools/ Tile Care**

Washboys & Pads		
Sponges	88 - 89	
Sealing Roller		
Mixing Bucket		
Grout & Adhesive Scourers	90 - 91	(/
Rubber Gloves		
Shoe Protectors		
Tile Care Products		



Please state product code when ordering T: 02392 455 050 E: sales@tileasy.com

#### **TILE CLEANING TOOLS**

Please state product code when ordering T: 02392 455 050 E: sales@tileasy.com

### > 23 Litre Washboy Set







Wheel castors

Plastic grid

PRODUCT CODE: WB23	РК QTY: 1	
1 x 23 Ltr Washboy Bucket	<ul> <li>Image: A second s</li></ul>	
1 x Segmented Sponge	<ul> <li>Image: A second s</li></ul>	
1 x Pointing Float	<ul> <li>Image: A second s</li></ul>	
1 x Plastic Grid	<ul> <li>Image: A second s</li></ul>	
4 x Detachable Wheel Castors	<ul> <li>Image: A second s</li></ul>	
Twin Rollers	<ul> <li>Image: A second s</li></ul>	
A <b>PROTOOLS</b> PRODUCT	PROTOOLS	

Make light work of cleaning large tiled areas.

Rollers

For the professional tiler, washboys are the speedy way to remove excess wall and floor grout from tile installations.



Segmented sponge & pointing float included

# Hydro Float

Plastic handle with hydro sponge, for use with WB23.

For cleaning grout residue from wall and floor tiles. The segmented sponge allows for collection of residue over uneven tile surfaces.



PRODUCT CODE: WB5	PK QTY: 1
Segmented Sponge	<ul> <li>Image: A set of the set of the</li></ul>
Pad Size	290 x 150 x 35mm
USED IN CONJUNCTION WITH	WB23
A <b>PROTOOLS</b> PRODUCT	PROTOOLS

# Pointing Float

Plastic handle with soft foam rubber pad, for use with WB23.

To prepare plastered surfaces for fixing tiles.



PRODUCT CODE: WB7	РК QTY: 1
Soft Foam Rubber Pad	<ul> <li></li> </ul>
Pad Size	280 x 140mm
USED IN CONJUNCTION WITH	WB23
A <b>PROTOOLS</b> PRODUCT	PROTOOLS

# Grouting Sponge

Plastic handle with firm segmented sponge, for use with WB23.

For cleaning epoxy grout residue from floor and wall tiles.



PRODUCT CODE: WB8	PK QTY: 1
Firm Segmented Sponge	~
Pad Size	280 x 140 x 30mm
USED IN CONJUNCTION WITH	WB23
A PROTOOLS PRODUCT	PROTOOLS

# Washboy Handle

Multi purpose handle for use with interchangeable pads. To accompany the WB23 for various cleaning situations.



PRODUCT CODE: WB11	PK QTY: 1
Plastic Construction	~
Velcro Back	<ul> <li>Image: A second s</li></ul>
Tool Size	300 x 150 x 35mm
USED IN CONJUNCTION WITH	WB23
A <b>PROTOOLS</b> PRODUCT	<b>PRO</b> TOOLS

Please state product code when ordering T: 02392 455 050 E: sales@tileasy.com

#### **TILE CLEANING TOOLS**

# Grinding Mesh

Attaches simply to the WB11 via its velcro backing.

For smoothing edges of cut tiles.



PRODUCT CODE: WB21/22	PK QTY: 1
Velcro Back	~
WB21 Mesh Grain	100
WB22 Mesh Grain	180
Pad Size	280 x 93mm
USED IN CONJUNCTION WITH	WB11
A <b>PROTOOLS</b> PRODUCT	PROTOOLS

## Latex Pad

Attaches simply to the WB11 via its velcro backing.

To produce a fine surface with mineral and synthetic plasters.

Please state product code when orderingT: 02392 455 050E: sales@tileasy.com

# Foam Rubber Pad

Attaches simply to the WB11 via its velcro backing.

For obtaining a smooth finishing surface.



PRODUCT CODE: WB14	PK QTY: 1
Velcro Back	~
Pad Size	280 x 140 x 18mm
USED IN CONJUNCTION WITH	WB11
A <b>PROTOOLS</b> PRODUCT	PROTOOLS

# Washboy Spare Rollers

Replacement twin rollers for Washboy 23ltr.



PRODUCT CODE: WB24	PK QTY: 1
Plastic Construction	<ul> <li>Image: A set of the set of the</li></ul>
2 x Rollers (per pack)	<ul> <li>Image: A second s</li></ul>
Roller Size	240mm
USED IN CONJUNCTION WITH	WB23
A <b>PROTOOLS</b> PRODUCT	PROTOOLS

# Epoxy Pointing Float

Plastic handle with firm rubber pad, for applying epoxy grout to walls and floors.



PRODUCT CODE: WB9	PK QTY: 1
Firm Rubber Pad	~
45° Bevel On All Sides	~
Pad Size	250 x 130mm
A PROTOOLS PRODUCT	PROTOOLS

# Cleaning Sponge

Attaches simply to the WB11 via its velcro backing. For scouring stubborn grout residue from tiled surfaces.



PRODUCT CODE: WB18	PK QTY: 1
Reversible Scouring Surface	~
Pad Size	280 x 140 x 30mm
USED IN CONJUNCTION WITH	WB11
A <b>PROTOOLS</b> PRODUCT	PROTOOLS



PRODUCT CODE: WB20	PK QTY: 1
Velcro Back	~
Pad Size	280 x 140 x 8mm
USED IN CONJUNCTION WITH	WB11
A PROTOOLS PRODUCT	PROTOOLS

### Rubber Pad Coarse Foam

Attaches simply to the WB11 via its velcro backing.

For obtaining a rough surface, necessary for achieving an optimal connection to the next layer of plaster.



PRODUCT CODE: WB17	<b>РК QTY: 1</b>
Velcro Back	<ul> <li>✓</li> </ul>
Pad Size	280 x 140 x 18mm
USED IN CONJUNCTION WITH	WB11
A <b>PROTOOLS</b> PRODUCT	PROTOOLS

Rubber Pad

Attaches simply to the WB11 via its velcro backing. To neatly float grout into tile joints.



PRODUCT CODE: WB15	PK QTY: 1
Velcro Back	<
Pad Size	280 x 140 x 20mm
USED IN CONJUNCTION WITH	WB11
A PROTOOLS PRODUCT	PROTOOLS

Please state product code when ordering T: 02392 455 050 E: sales@tileasy.com

Hydro Sponge Pad

Attaches simply to the WB11 via its velcro backing.

for collection of residue over uneven tile surfaces.

**PRODUCT CODE: WB26** 

USED IN CONJUNCTION WITH

adhesive residue from tiled surfaces

Pro Hydro Sponge

Professional high quality hydro sponge, with amazing

water retention, for cleaning off excess grout and

A PROTOOLS PRODUCT

Segmented Velcro Back

Pad Size

A high quality hydro sponge for cleaning grout residue

from wall and floor tiles. The segmented sponge allows

PK QTY: 1

1

300 x 150 x 35mm

**WB11** 

**PRO**TOOLS

#### **TILE CLEANING TOOLS**

Quality sponge, with great water retention, for cleaning

off excess grout and adhesive residue from tiled surfaces.

PK QTY: 1

165 x 65 x 110m

100mm

Pro Sponge

Please state product code when ordering T: 02392 455 050 E: sales@tileasy.com

# DIY Sponge

Economy DIY sponge, ideal for small tiling jobs, for cleaning off excess grout and adhesive residue from tiled surfaces.



	PRODUCT CODE: DSP	PK QTY: 1
	Absorbent Economy Sponge	~
nm	Sponge Size	145 x 45 x 95mm

### ▶ 4" Roller & Tray

For the application of sealing and protection products to natural stone tiles and mosaics.

# Flexible Mixing Bucket

A flexible multi purpose mixing bucket.

Bucket Size

Ideal for mixing tile grout or adhesive and useful for



# Sponge Pad

Attaches simply to the WB11 via its velcro backing.

For cleaning grout residue from wall and floor tiles. The segmented sponge allows for collection of residue over uneven tile surfaces.



PRODUCT CODE: WB12	PK QTY: 1
Segmented	~
Velcro Back	~
Pad Size	300 x 150 x 35mm
USED IN CONJUNCTION WITH	WB11
A <b>PROTOOLS</b> PRODUCT	PROTOOLS

# Sponge Pad (5 Pack)

Designed for cleaning off excess grout and adhesive residue from tiled surfaces.



PRODUCT CODE: WB25	PK QTY: 1
Segmented	<ul> <li>Image: A set of the set of the</li></ul>
Pad Size	300 x 150 x 35mm
USED IN CONJUNCTION WITH	WB11
A PROTOOLS PRODUCT	PROTOOLS



**PRODUCT CODE: PSP** 

**High Quality Tilers Sponge** 

Sponge Size

Roller Sleeve Size

# many other tiling requirements.



35 Ltr

Please state product code when ordering T: 02392 455 050 E: sales@tileasy.com

#### **TILE CLEANING TOOLS**

Scouring Pads (fine)

For the removal of grout and adhesive residue from tiled

Replacement fine pads for the Tileasy scouring set.

surfaces.

Please state product code when ordering T: 02392 455 050 E: sales@tileasy.com

#### Shoe Protectors

Disposable overshoe protector,

Preventing floor coverings from dirt.



PRODUCT CODE: SPRO	PK QTY: 5 (5 PAIRS PER PACK)
Elasticated Ankle Strip	<ul> <li>✓</li> </ul>
Textured Grip	~
Size	ONE SIZE
A <b>PROTOOLS</b> PRODUCT	PROTOOLS

### Heavy Duty Tiling Gloves Disposable Tiling Gloves

PK QTY: 1

1

200 x 50 x 125mm

SCO

**PRO**TOOLS

Large durable latex tiling gloves.

**PRODUCT CODE: SCOPF** 

USED IN CONJUNCTION WITH

2 x Fine Emulsifying Pads

PROTOOLS PRODUCT

Pad Size

For protection against skin irritation when grouting and mixing tile adhesive.

Easy to use, throw away PVC tiling gloves.

For protection against skin irritation when grouting and mixing tile adhesive.



PRODUCT CODE: GLOHD	PK QTY: 5 (1 PAIR PER PACK)
Heavy Duty Latex	~
Grip Texture On Fingers & Palms	~
Size	XL
A <b>PROTOOLS</b> PRODUCT	<b>PRO</b> TOOLS



PRODUCT CODE: GLOD	PK QTY: 10 (5 PAIRS PER PACK)
Lightly Powdered	<ul> <li>Image: A set of the set of the</li></ul>
Disposable	<ul> <li>Image: A second s</li></ul>
Size	L
A PROTOOLS PRODUCT	PROTOOLS

### Small Grout Scourer (coarse) Small Grout Scourer (fine)

A small coarse scouring pad, for the removal of stubborn grout and adhesive residue from tiled surfaces.



PRODUCT CODE: SGSC	PK QTY: 1
Plastic Handle	~
Fixed Coarse Pad	~
Tool Size	150 x 90mm

# Scouring Set

Multi purpose tile cleaning set, containing three levels of emulsifying pads.

For the removal of stubborn grout and adhesive residue from tiled surfaces.



PRODUCT CODE: SCO	РК QTY: 1
Plastic Handle	~
Velcro Back	~
1 x Coarse Pad	~
1 x Medium Pad	~
1 x Fine Pad	~
Pad Size	250 x 125 x 50mm
A <b>PROTOOLS</b> PRODUCT	PROTOOLS

A small fine scouring pad, for the removal of grout and adhesive residue from tiled surfaces.



PRODUCT CODE: SGSF	PK QTY: 1
Plastic Handle	<ul> <li>✓</li> </ul>
Fixed Fine Pad	×
Tool Size	150 x 90mm

# Scouring Pads (coarse)

Replacement coarse pads for the Tileasy scouring set.

Designed for the removal of stubborn grout and adhesive residue from tiled surfaces.



A PROTOOLS PRODUCT	PROTOOLS
USED IN CONJUNCTION WITH	SCO
Pad Size	200 x 50 x 125mm
2 x Coarse Emulsifying Pads	~

*"Old silicone can look tired and discoloured. Bring life back to an old tile installation by removing and replacing it. "* 

#### **Tile Removal Tools**

Grout Rake	96
Grout Remover	96
Sealant Remover	96
Long Handled Floor Scraper	96
Tile Remover	97
Floor Tile Remover	97
Suction Cup	97
Rubble Sacks	97



#### **TILE CARE PRODUCTS**

Please state product code when ordering T: 02392 455 050 E: sales@tileasy.com

#### **TILE CARE PRODUCTS**

Please state product code when ordering T: 02392 455 050 E: sales@tileasy.com

### Tileasy Protectors, Sealers & Removers



### Crackle Glaze Protector Natural Finish Sealer

Impregnating sealer for ceramic tiles that have a porous crackle glaze. Protects surfaces from staining and grout ingress during installation.



PRODUCT CODE: XCGP	PK QTY: 1
Crackle Glaze Protection	~
Seals Ceramic	×
Protects against Water	<ul> <li>Image: A second s</li></ul>
Protects against Dirt	~
Protects against Oil	~
Protects against Grease	~
Protects against Limescale	×
Bottle Quantity	500ml

Impregnating sealer for all types of natural and artificial stone, terracotta, brick and concrete pavers. Offers delicate colour enhancement with minimal change to surface character.



PRODUCT CODE: XNFS	PK QTY: 1
Colour Enhancement	<ul> <li>✓</li> </ul>
Seals Natural Stone	~
Seals Quarry	×
Seals Terracotta	✓
Seals Concrete	<ul> <li>✓</li> </ul>
Bottle Quantity	1ltr

### Residual Grout Remover Tile & Grout Cleaner

Cement, limescale and grout residue remover. Suitable for glazed and un-glazed ceramics, slate, quarry tiles, brick, terracotta and acid resistant natural stones.



PRODUCT CODE: XGRR	PK QTY: 1
Removes Grout	~
Removes Cement	~
Bottle Quantity	1ltr

Removes mould spores, fungus and algae from grouting, including silicone seals and other damp places. Antibacterial action helps prevent re-growth.



PRODUCT CODE: XTGC	PK QTY: 1
Removes Mould	×
Removes Fungus	<b>~</b>
Removes Algae	<b>v</b>
Brightens Grout	<ul> <li>Image: A second s</li></ul>
Bottle Quantity	500ml

#### Heavy Duty Grime Remover

Intensive grease and grime cleaner. Breaks down old layers of wax and acrylic seals. Suitable for travertine, limestone, sandstone, slate, marble, porcelain, granite, terracotta, guarry tiles, brick and external paving.

### Wall & Floor Grout Protector

Forms a colourless barrier and helps to protect porous wall and floor grout joints from penetration by water, dirt, oil, grease and limescale, making treated surfaces easier to keep clean. Ideal for use in wet rooms and shower enclosures

DUCT CODE: XGRHD	PK QTY: 1

PRODUCT CODE: XGRHD	PK QTY: 1
Removes Grease & Grime	<
Breaks Down Old Seals	✓
Bottle Quantity	1ltr



PRODUCT CODE: XWFGP	PK QTY: 1
Invisible Protection	~
Seals All Grouts	×
Bottle Quantity	600ml

Please state product code when ordering T: 02392 455 050 E: sales@tileasy.com

#### **TILE REMOVAL TOOLS**

## Tile Remover

For the easy removal of tile installations.

PRODUCT CODE: TRE

**USED IN CONJUNCTION WITH** 

Soft Grip Handle

Tool Size

PK QTY: 1

1

280 x 140 x 28mm

MAL

T: 02392 455 050 E: sales@tileasy.com

Please state product code when ordering

### Floor Tile Remover

Heavy duty floor tile remover, suitable for the professional.



PRODUCT CODE: FTRS	РК QTY: 1
Heavy Duty Forged Steel Construction	~
Angled Pry Bar	<ul> <li>Image: A set of the set of the</li></ul>
Weight	2.85kg
Tool Size	1190mm
A PROTOOLS PRODUCT	PROTOOLS

# Rubble Sacks

For collection of most tiling/building waste.



PRODUCT CODE: RSAC	PK QTY: 1 (3 PER PACK)
Woven Polypropylene	<ul> <li>Image: A second s</li></ul>
Tear Resistant	<ul> <li>Image: A second s</li></ul>
Reusable	115mm
Size	70L - 56 x 97cm
A PROTOOLS PRODUCT	<b>PRO</b> TOOLS

# For the removal of grout.



PRODUCT CODE: GR2	PK QTY: 5
Plastic Handle	<ul> <li>Image: A second s</li></ul>
1 x Serrated Steel Blade	<ul> <li>Image: A second s</li></ul>
1 x Tungsten Carbide Grit Blade	<ul> <li>Image: A second s</li></ul>
Blade Size	50mm
REPLACEMENT BLADES AVAILABLE	SBGR

# Sealant Remover

For easy removal of sealant and silicone.



PRODUCT CODE: SERE	PK QTY: 5
Soft Grip Handle	<ul> <li>Image: A second s</li></ul>
Stainless Steel Blade	×
Tool Size	167mm



Grout Remover

For the removal of grout.

PRODUCT CODE: GR3	PK QTY: 5
Plastic Handle	<ul> <li>Image: A second s</li></ul>
1 x Tungsten Carbide Grit Blade	<ul> <li>Image: A second s</li></ul>
Blade Size	50mm
REPLACEMENT BLADES AVAILABLE	GRRB

### Long Handled Floor Scraper

For the removal of hard adhesive and grout, or even tough tiles.



PRODUCT CODE: LHFS PK QTY: 1				
Steel Handle	~			
Rubber Grip	<ul> <li>Image: A set of the set of the</li></ul>			
1 x Hardened Steel Blade	<ul> <li>Image: A set of the set of the</li></ul>			
Blade Size	100mm			
REPLACEMENT BLADES AVAILABLE	RBLHS			
A <b>PROTOOLS</b> PRODUCT	PROTOOLS			

Suction	Cup
00.00.0	

For easy repositioning of floor and wall tiles.



PRODUCT CODE: SCU	PK QTY: 1
Plastic Handle	~
Rubber Suction Cup	~
Cup Diameter	115mm
Max Lifting	25kg
A <b>PROTOOLS</b> PRODUCT	<b>PRO</b> TOOLS

*"With our versatile plastic tile trims, add the final touch to your installation."* 

#### **Plastic Tile Trims & Seals**

Plastic Square Edge Tile Trim	100 - 101
Plastic Contract Tile Trim	102 - 103
Plastic Contract Tile Trim Corners	104 - 105
Plastic Pro Tile Trim	106 - 107
Plastic Pro Tile Trim Corners	108 - 109
Worktop Tile Trim	110
Plastic Tile To Vinyl Trim	111
Contract Bath Seal	112
Overtile Bath Seal	113



# White Plastic Square Edge Tile Trim

Please state product code when ordering T: 02392 455 050 E: sales@tileasy.com

TIL TIL


Black

#### PLASTIC TILE TRIMS & SEALS

Please state product code when ordering T: 02392 455 050 E: sales@tileasy.com

# Square Edge Tile Trim

Square edge tile trim features a straight profile which has been designed to give a contemporary finish to any modern tile installation. This is achieved by allowing tiles to sit under the lip of the trim and neatly abut the trim edge.







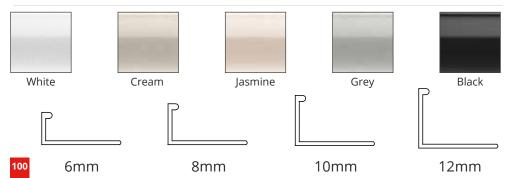


Cream

Grey

Available Colours & Profiles

Jasmine



# Available Sizes

PRODUCT CODE	Depth	Length	Pk Qty	Colour	
Square Edge Tile Trim 6mm					
SE6MMW	6 mm	2.44 m	10	White	
SE6MMC	6 mm	2.44 m	10	Cream	
SE6MMJ	6 mm	2.44 m	10	Jasmine	
SE6MMG	6 mm	2.44 m	10	Grey	
SE6MMB	6 mm	2.44 m	10	Black	
Premium Gloss Square Edge	Tile Trim 6mm				
PGS6W	6 mm	2.44 m	10	White Gloss	
Square Edge Tile Trim 8mm					
SE8MMW	8 mm	2.44 m	10	White	
SE8MMC	8 mm	2.44 m	10	Cream	
SE8MMJ	8 mm	2.44 m	10	Jasmine	
SE8MMG	8 mm	2.44 m	10	Grey	
SE8MMB	8 mm	2.44 m	10	Black	
Premium Gloss Square Edge	Tile Trim 8mm				
PGS8W	8 mm	2.44 m	10	White Gloss	
Square Edge Trim 10mm					
SE10MMW	10 mm	2.44 m	10	White	
SE10MMC	10 mm	2.44 m	10	Cream	
SE10MMJ	10 mm	2.44 m	10	Jasmine	
SE10MMG	10 mm	2.44 m	10	Grey	
SE10MMB	10 mm	2.44 m	10	Black	
Premium Gloss Square Edge	Tile Trim 10mm				
PGS10W	10 mm	2.44 m	10	White Gloss	
Square Edge Trim 12mm					
SE12MMW	12 mm	2.44 m	10	White	
SE12MMC	12 mm	2.44 m	10	Cream	
SE12MMJ	12 mm	2.44 m	10	Jasmine	
SE12MMG	12 mm	2.44 m	10	Grey	
SE12MMB	12 mm	2.44 m	10	Black	
Premium Gloss Square Edge Tile Trim 12mm					
PGS12W	12 mm	2.44 m	10	White Gloss	

Please state product code when ordering T: 02392 455 050 E: sales@tileasy.com

### PLASTIC TILE TRIMS & SEALS

Please state product code when ordering T: 02392 455 050 E: sales@tileasy.com

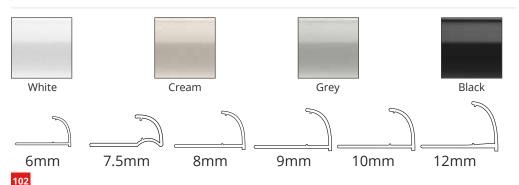
# Contract Tile Trim

Contract tile trim is a standard edging which has been designed to accommodate small variations in tile depth. This is achieved by allowing tiles to sit under the lip of the trim or depending on the tile thickness, to neatly abut the trim edge.



#### White

# Available Colours & Profiles



# Available Sizes

PRODUCT CODE	Depth	Length	Pk Qty	Colour	
Premium Gloss Contract Tile Trim 6mm					
PGC6W	6 mm	2.44 m	10	White Gloss	
Contract Tile Trim 7.5mm					
CTT1	7.5 mm	2.44 m	10	White	
CTT6	7.5 mm	2.44 m	10	Grey	
CTT7	7.5 mm	2.44 m	10	Black	
CTT13	7.5 mm	2.44 m	10	Cream	
Contract Tile Trim 8mm					
8PT1	8mm	2.44 m	10	White	
8PT13	8mm	2.44 m	10	Cream	
Premium Gloss Contract Tile	Trim 8mm				
PGC8W	8 mm	2.44 m	10	White Gloss	
Contract Tile Trim 9mm					
9PT1	9 mm	2.44 m	10	White	
9PT13	9 mm	2.44 m	10	Cream	
Contract Tile Trim 10mm					
DTT1	10 mm	2.44 m	10	White	
DTT6	10 mm	2.44 m	10	Grey	
DTT7	10 mm	2.44 m	10	Black	
DTT13	10 mm	2.44 m	10	Cream	
Premium Gloss Contract Tile	Trim 10mm				
PGC10W	10 mm	2.44 m	10	White Gloss	
Contract Tile Trim 12mm					
DWT	12 mm	2.44 m	10	White	
DGT	12 mm	2.44 m	10	Grey	
DBLT	12 mm	2.44 m	10	Black	
DCT	12 mm	2.44 m	10	Cream	
Premium Gloss Contract Tile	Trim 12mm				
PGC12W	12 mm	2.44 m	10	White Gloss	

Please state product code when ordering T: 02392 455 050 E: sales@tileasy.com

### **PLASTIC TILE TRIMS & SEALS**

Please state product code when ordering T: 02392 455 050 E: sales@tileasy.com

# Contract Tile Trim Corners & End Stops

Contract tile trim corners and end stops are available in two colours: White and Cream. The corners have been designed to connect areas where a joint occurs, and the end stops will neatly finish off exposed areas, such as an end of a run.



White





Cream

# Available Sizes & Colours

PRODUCT CODE	Туре	Depth	Pk Qty	Colour		
Contract Tile Trim Corners & End Stops 7.5 mm						
CC1	Corners/End Stops (2 pcs of each)	7.5 mm	10	White		
CC13	Corners/End Stops (2 pcs of each)	7.5 mm	10	Cream		
Contract Tile Trim Cor	ners & End Stops 7.5 mm (BULK)					
CCWB	Corners	7.5 mm	50	White		
СССВ	Corners	7.5 mm	50	Cream		
CESB	End Stops	7.5 mm	50	White		
CES13	End Stops	7.5 mm	50	Cream		
Contract Tile Trim Cor	ners & End Stops 10 mm					
DC1	Corners/End Stops (2 pcs of each)	10 mm	10	White		
DC13	Corners/End Stops (2 pcs of each)	10 mm	10	Cream		
Contract Tile Trim Cor	ners & End Stops 10 mm (BULK)					
DCWB	Corners	12 mm	50	White		
DCCB	Corners	12 mm	50	Cream		
DESB	End Stops	12 mm	50	White		
DES13	End Stops	12 mm	50	Cream		

# Available Colours



White

Please state product code when ordering T: 02392 455 050 E: sales@tileasy.com

### PLASTIC TILE TRIMS & SEALS

Please state product code when ordering T: 02392 455 050 E: sales@tileasy.com

### Pro Tile Trim

Pro tile trim is an alternative to our contract trim, popular with professional tilers




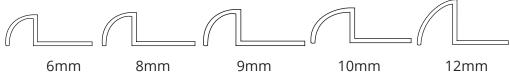
White





Cream





PRODUCT CODE	Depth	Length	Pk Qty	Colour
Pro Tile Trim 6mm				
PT6MMW	6 mm	2.44 m	10	White
PT6MMC	6 mm	2.44 m	10	Cream
PT6MMB	6 mm	2.44 m	10	Black
Pro Tile Trim 8mm				
PT8MMW	8 mm	2.44 m	10	White
PT8MMC	8 mm	2.44 m	10	Cream
PT8MMB	8 mm	2.44 m	10	Black
Pro Tile Trim 9mm				
PT9MMW	9mm	2.44 m	10	White
Pro Tile Trim 10mm				
PT10MMW	10 mm	2.44 m	10	White
PT10MMC	10 mm	2.44 m	10	Cream
PT10MMB	10 mm	2.44 m	10	Black
Pro Tile Trim 12mm				
PT12MMW	12 mm	2.44 m	10	White
PT12MMC	12 mm	2.44 m	10	Cream
PT12MMB	12 mm	2.44 m	10	Black

# Available Colours







Cream

Please state product code when ordering T: 02392 455 050 E: sales@tileasy.com

Cream

### **PLASTIC TILE TRIMS & SEALS**

Please state product code when ordering T: 02392 455 050 E: sales@tileasy.com

## Pro Tile Trim Corners & End Stops

Our Pro tile trim corners are available in two options, the larger standard corner with end stops and the smaller quadrant design. Our corners have been designed to connect areas where a joint occurs, and the end stops will neatly finish off exposed areas, such as an end of a run.



White Corner with End Stop



Quadrant Corner

White

PRODUCT CODE	Туре	Depth	Pk Qty	Colour
Pro Tile Trim Quadrant	Corners			
PQC6WB	Quadrant Corners	6 mm	50	White
PQC6CB	Quadrant Corners	6 mm	50	Cream
PQC8WB	Quadrant Corners	8 mm	50	White
PQC8CB	Quadrant Corners	8 mm	50	Cream
PQC9WB	Quadrant Corners	9 mm	50	White
PQC9CB	Quadrant Corners	9 mm	50	Cream
PQC10WB	Quadrant Corners	10 mm	50	White
PQC10CB	Quadrant Corners	10 mm	50	Cream
PQC12WB	Quadrant Corners	12 mm	50	White
PQC12CB	Quadrant Corners	12 mm	50	Cream

# Available Sizes & Colours



PRODUCT CODE	Туре	Depth	Pk Qty	Colour
Pro Tile Trim Corners 8	End Stops			
C6W	Corners/End Stops (2 pcs of each)	6 mm	10	White
C6C	Corners/End Stops (2 pcs of each)	6 mm	10	Cream
C8W	Corners/End Stops (2 pcs of each)	8 mm	10	White
C8C	Corners/End Stops (2 pcs of each)	8 mm	10	Cream
C9W	Corners/End Stops (2 pcs of each)	9 mm	10	White
C10W	Corners/End Stops (2 pcs of each)	10 mm	10	White
C10C	Corners/End Stops (2 pcs of each)	10 mm	10	Cream
C12W	Corners/End Stops (2 pcs of each)	12 mm	10	White
C12C	Corners/End Stops (2 pcs of each)	12 mm	10	Cream
Pro Tile Trim Corners 8	e End Stops (BULK)			
C6WB	Corners	6 mm	50	White
C6CB	Corners	6 mm	50	Cream
E6WB	End Stops	6 mm	50	White
E6CB	End Stops	6 mm	50	Cream
C8WB	Corners	8 mm	50	White
C8CB	Corners	8 mm	50	Cream
E8WB	End Stops	8 mm	50	White
E8CB	End Stops	8 mm	50	Cream
C9WB	Corners	9 mm	50	White
E9WB	End Stops	9 mm	50	White
C10WB	Corners	10 mm	50	White
C10CB	Corners	10 mm	50	Cream
E10WB	End Stops	10 mm	50	White
E10CB	End Stops	10 mm	50	Cream
C12WB	Corners	12 mm	50	White
C12CB	Corners	12 mm	50	Cream
E12WB	End Stops	12 mm	50	White
E12CB	End Stops	12 mm	50	Cream

Please state product code when ordering T: 02392 455 050 E: sales@tileasy.com

#### PLASTIC TILE TRIMS & SEALS

Please state product code when ordering T: 02392 455 050 E: sales@tileasy.com

### Worktop Tile Trim

Worktop tile trim creates a neat transition from worktop to tiled wall. This is achieved by allowing tiles to sit under the lip of the trim, whilst finishing flush to the worktop.



White

Colour

**Available Profiles** 

Available Sizes & ColoursPRODUCT CODEDepthLengthPk QtyPlastic Worktop Tile TrimVIII9 mm2.44 m10

Plastic

Metal

Plastic Wo	rktop lile l	rım			
WTW		9 mm	2.44 m	10	White
Metal Wor	ktop Tile Tr	im			
WTS		7 mm	2.44 m	5	Chrome
WTBS		7 mm	2.44 m	5	Brushed Steel
Character	Duvels a d (				
Chrome	Brushed S	steer	White		

# Tile To Vinyl Trim

Tile to vinyl trim offers a neat transition between a tiled wall and a vinyl floor covering, which has been returned up the wall to form a skirting. This is achieved by allowing tiles to sit on top of the trim and neatly abut the trim edge, allowing the vinyl to return under the trim.



Available Profile

#### Available Sizes & Colours



PRODUCT CODEDepthLengthPk QtyColourPlastic Worktop Tile TrimTV19 mm2.44 m5

White

Please state product code when ordering T: 02392 455 050 E: sales@tileasy.com

#### **PLASTIC TILE TRIMS & SEALS**

Please state product code when ordering T: 02392 455 050 E: sales@tileasy.com

### Contract Bath Seal

Contract bath seal creates a neat transition from tiled surface to bath edge. This is achieved by allowing tiles to sit on top of the trim, with the rubber edge of the trim creating a neat seal on the bath surface.



#### Available Profile









White

Cream

## • Overtile Bath Seal



Overtile bath seal is a decorative finish between a tiled wall and a bath surface.



Available Profile

Available Sizes & Colours

PRODUCT CODE

**Overtile Bath Seal** 

OTBSW

OTBSI

OTBSP

OTBSC



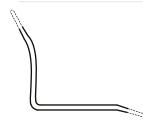
Colour

White


lvory

Peach

Cream







Depth

18 mm

18 mm

18 mm

18 mm

Length

1.8 m

1.8 m

1.8 m

1.8 m

Pk Qty

10

10

10

10

lvory

White

lvory

"Neat and professional, our metal tile trims and bars will accentuate and protect your tiled edges."

#### Metal Tile Trims & Bars

Metal Square Edge Tile Trim	116 - 117
Metal Contract Tile Trim	
Metal Contract Tile Trim Corners	120 - 121
Metal Box Tile Trim	122 - 123
Metal Box Tile Trim Corners	124 - 125
Polished Stainless Steel Tile Trim	126 - 127
Metal Pencil & Listello Bars	128
Metal Square Pencil & Listello Bars	129
Carpet to Tile (2 pc screw down)	130
Carpet to Tile (1 pc knock down)	131
Adjustable Floor Transition (Carpet to tile)	132
Expansion Joints	133
Adjustable Floor Transition	133
Stair Edging	134
Over Tile Stair Edging	135
Transition Ramp	136



### **METAL TILE TRIMS & BARS**

Please state product code when ordering T: 02392 455 050 E: sales@tileasy.com

#### **METAL TILE TRIMS & BARS**

Please state product code when ordering T: 02392 455 050 E: sales@tileasy.com

PRODUCT CODE	Depth	Length	Pk Qty	Finish
		Lengen		
Square Edge Metal Tile Trim 6mm	C	2.4		Character
CAT6	6mm	2.4 m	5	Chrome
Square Edge Metal Tile Trim 8mm	0	2.44.00	5	Christian
CAT8	8 mm	2.44 m		Chrome
BCAT8	8 mm	2.44 m	5	Brushed Chrome
SCAT8	8 mm	2.44 m	5	Satin Chrome
AT8	8 mm	2.44 m	5	Unpolished
SAT8	8 mm	2.44 m	5	Stainless Steel Effect
CGAT8	8 mm	2.44 m	5	Cobalt Grey
RGAT8	8 mm	2.44 m	5	Rose Gold
BAT8	8 mm	2.44 m	5	Black
WAT8	8 mm	2.44 m	5	White
Square Edge Metal Tile Trim 10mm				
CAT10	10 mm	2.44 m	5	Chrome
BCAT10	10 mm	2.44 m	5	Brushed Chrome
SCAT10	10 mm	2.44 m	5	Satin Chrome
AT10	10 mm	2.44 m	5	Unpolished
SAT10	10 mm	2.44 m	5	Stainless Steel Effect
CGAT10	10 mm	2.44 m	5	Cobalt Grey
RGAT10	10 mm	2.44 m	5	Rose Gold
BAT10	10 mm	2.44 m	5	Black
WAT10	10 mm	2.44 m	5	White
Square Edge Metal Tile Trim 12mm				
CAT12	12 mm	2.44 m	5	Chrome
BCAT12	12 mm	2.44 m	5	Brushed Chrome
SCAT12	12 mm	2.44 m	5	Satin Chrome
AT12	12 mm	2.44 m	5	Unpolished
SAT12	12 mm	2.44 m	5	Stainless Steel Effect
CGAT12	12 mm	2.44 m	5	Cobalt Grey
RGAT12	12 mm	2.44 m	5	Rose Gold
BAT12	12 mm	2.44 m	5	Black
WAT12	12 mm	2.44 m	5	White
Square Edge Metal Tile Trim 15mm	·		·	
CAT15	15 mm	2.44 m	5	Chrome
BCAT15	15 mm	2.44 m	5	Brushed Chrome
SAT15	15 mm	2.44 m	5	Stainless Steel Effect
	·			117

### Square Edge Tile Trim

Square edge metal tile trim features a straight profile which has been designed to give a contemporary finish to any modern tile installation. This is achieved by allowing tiles to sit under the lip of the trim and neatly abut the trim edge.

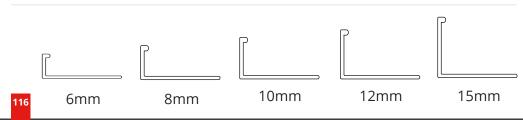


#### Chrome

### Available Finishes



### Available Profiles & Sizes (Check available size/colour on pg117)



#### **METAL TILE TRIMS & BARS**

Please state product code when ordering T: 02392 455 050 E: sales@tileasy.com

#### **METAL TILE TRIMS & BARS**

Please state product code when ordering T: 02392 455 050 E: sales@tileasy.com

#### Contract Metal Tile Trim

Contract metal tile trim is a standard edging which has been designed to accommodate small tile variations in tile depth. This is achieved by allowing tiles to sit under the lip of the trim or depending on the tile thickness, to neatly abut the trim edge.



Chrome



**Brushed Steel** 

Stainless Steel Effect

# Available Profiles & Sizes







7.5mm

10mm

12mm

PRODUCT CODE	Depth	Length	Pk Qty	Finish
Contract Metal Tile Trim 7.5mm				
СТ8	7.5 mm	2.44 m	5	Chrome
7MMBS	7.5 mm	2.44 m	5	Brushed Steel
GT8	7.5 mm	2.44 m	5	Gold
SSE8	7.5 mm	2.44 m	5	Stainless Steel Effect
Contract Metal Tile Trim 10mm				
DCT8	10 mm	2.44 m	5	Chrome
10MMBS	10 mm	2.44 m	5	Brushed Steel
DGT8	10 mm	2.44 m	5	Gold
SSE10	10 mm	2.44 m	5	Stainless Steel Effect
Contract Metal Tile Trim 12mm				
BC12	12 mm	2.44 m	5	Chrome
SSE12	12 mm	2.44 m	5	Stainless Steel Effect
	1	1		

# Available Finishes









Gold

**Brushed Steel** 

Stainless Steel Effect

119

Please state product code when ordering T: 02392 455 050 E: sales@tileasy.com

#### METAL TILE TRIMS & BARS

Please state product code when ordering T: 02392 455 050 E: sales@tileasy.com

### Contract Tile Trim Metal Corners

Contract tile trim metal corners are available in four finishes: Chrome, Gold, Brushed Chrome and Stainless Steel Effect. The corners have been designed to connect areas where a joint occurs, and neatly finish off exposed areas, such as an end of a run.




Chrome



Gold





Stainless Steel Effect

# Available Sizes & Colours

PRODUCT CODE	Туре	Depth	Pk Qty	Finish
Contract Tile Trim Met	al Corners 7.5 mm			
MC7	Corners (2pk)	7.5 mm	1	Chrome
MCC7	Corners (2pk)	7.5 mm	10	Chrome
MGC7	Corners (2pk)	7.5 mm	1	Gold
MCG7	Corners (2pk)	7.5 mm	10	Gold
MBRC7	Corners (2pk)	7.5 mm	1	Brushed Chrome
MCBR7	Corners (2pk)	7.5 mm	10	Brushed Chrome
Contract Tile Trim Met	al Corners 10 mm			
MC10	Corners (2pk)	10 mm	1	Chrome
MCC10	Corners (2pk)	10 mm	10	Chrome
MGC10	Corners (2pk)	10 mm	1	Gold
MCG10	Corners (2pk)	10 mm	10	Gold
MBRC10	Corners (2pk)	10 mm	1	Brushed Chrome
MCBR10	Corners (2pk)	10 mm	10	Brushed Chrome
MCSS10/1	Corners (2pk)	10 mm	1	Stainless Steel Effect
MCSS10	Corners (2pk)	10 mm	10	Stainless Steel Effect
Contract Tile Trim Met	al Corners 12 mm			
MC12	Corners (2pk)	12 mm	1	Chrome
MCC12	Corners (2pk)	12 mm	10	Chrome
MCSS12/1	Corners (2pk)	12 mm	1	Stainless Steel Effect
MCSS12	Corners (2pk)	12 mm	10	Stainless Steel Effect

# Available Finishes









Brushed Chrome

Stainless Steel Effect

Chrome

### **METAL TILE TRIMS & BARS**

Please state product code when ordering T: 02392 455 050 E: sales@tileasy.com

#### METAL TILE TRIMS & BARS

Please state product code when ordering T: 02392 455 050 E: sales@tileasy.com

### Box Tile Trim

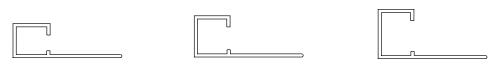
Box tile trim features a straight profile which has been designed to give a contemporary finish to any modern tile installation.



#### Chrome



# Available Profiles & Sizes



8mm

10mm

12mm

PRODUCT CODE	Depth	Length	Pk Qty	Finish
Box Metal Tile Trim 8mm				
CBT8	8 mm	2.44 m	5	Chrome
SBT8	8 mm	2.44 m	5	Stainless Steel Effect
Box Metal Tile Trim 10mm				
CBT10	10 mm	2.44 m	5	Chrome
SBT10	10 mm	2.44 m	5	Stainless Steel Effect
Box Metal Tile Trim 12mm				
CBT12	12 mm	2.44 m	5	Chrome
SBT12	12 mm	2.44 m	5	Stainless Steel Effect

## Available Finishes



#### Chrome Stainless Steel Effect

Stainless Steel Effect

Please state product code when ordering T: 02392 455 050 E: sales@tileasy.com

#### METAL TILE TRIMS & BARS

Please state product code when ordering T: 02392 455 050 E: sales@tileasy.com

### Box Tile Trim Corners

Box tile trim corners are available in two finishes: Chrome and stainless steel effect. The corners have been designed to connect areas where a joint occurs, and neatly finish off exposed areas, such as an end of a run.



Chrome



Chrome



Stainless steel effect

# Available Sizes & Colours

PRODUCT CODE	Туре	Depth	Pk Qty	Finish
Box Tile Trim Corners 8 m	m			
CBC8	Corners (2pk)	8 mm	10	Chrome
CBC8/1	Corners (2pk)	8 mm	1	Chrome
SBC8	Corners (2pk)	8 mm	10	Stainless Steel Effect
SBC8/1	Corners (2pk)	8 mm	1	Stainless Steel Effect
Box Tile Trim Corners 10 n	nm			
CBC10	Corners (2pk)	10 mm	10	Chrome
CBC10/1	Corners (2pk)	10 mm	1	Chrome
SBC10	Corners (2pk)	10 mm	10	Stainless Steel Effect
SBC10/1	Corners (2pk)	10 mm	1	Stainless Steel Effect
Box Tile Trim Corners 12 n	nm			
CBC12	Corners (2pk)	12 mm	10	Chrome
CBC12/1	Corners (2pk)	12 mm	1	Chrome
SBC12	Corners (2pk)	12 mm	10	Stainless Steel Effect
SBC12/1	Corners (2pk)	12 mm	1	Stainless Steel Effect

# Available Finishes



Chrome Stainless Steel Effect

Please state product code when ordering T: 02392 455 050 E: sales@tileasy.com

#### METAL TILE TRIMS & BARS

Please state product code when ordering T: 02392 455 050 E: sales@tileasy.com

# Polished Stainless Steel Tile Trim

This highly polished stainless steel trim features a bright mirrored finish, available in a variety of profiles.



Square Edge



Available Profiles & Sizes



PRODUCT CODE	Depth	Length	Pk Qty	Finish		
Polished Stainless Steel Round Me	tal Tile Trim					
PSS8	8 mm	2.44 m	5	Polished Stainless Steel		
PSS10	10 mm	2.44 m	5	Polished Stainless Steel		
PSS12	12 mm	2.44 m	5	Polished Stainless Steel		
Polished Stainless Steel Square Me	Polished Stainless Steel Square Metal Tile Trim					
PSAT8	8 mm	2.44 m	5	Polished Stainless Steel		
PSAT10	10 mm	2.44 m	5	Polished Stainless Steel		
PSAT12	12 mm	2.44 m	5	Polished Stainless Steel		
Polished Stainless Steel Square Pencil & Listello						
PSPB	10 mm	2.44 m	5	Polished Stainless Steel		
PSLB	25 mm	2.44 m	5	Polished Stainless Steel		

# Available Finishes



Polished Stainless Steel

#### **METAL TILE TRIMS & BARS**

Please state product code when orderingT: 02392 455 050E: sales@tileasy.com

#### **METAL TILE TRIMS & BARS**

Please state product code when ordering T: 02392 455 050 E: sales@tileasy.com

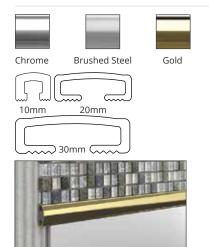
### Pencil & Listello Bars



Pencil and listello bars will add style and decoration to plain tiled areas. Perfect for making a feature with mosaic tiles.



# Available Colours, Profiles & Sizes



128

PRODUCT CODE	Depth	Length	Pk Qty	Colour
Metal Pencil Bar				
РВС	10 mm	2.44 m	5	Chrome
PBG	10 mm	2.44 m	5	Gold
PBS	10 mm	2.44 m	5	Brushed Steel
Metal Listello Ba	r			
LC	20 mm	2.44 m	5	Chrome
LBR	20 mm	2.44 m	5	Brushed Steel
LBC	30 mm	2.44 m	5	Chrome
LBG	30 mm	2.44 m	5	Gold

# Square Edge Pencil & Listello



Square edge pencil and listello bars will add a contemporary and stylish finish to plain tiled areas. Perfect for making a feature with mosaic tiles.



Chrome

Stainless Steel Effect





Depth	Length	Pk Qty	Colour
ncil Bar			
10 mm	2.44 m	5	Chrome
10 mm	2.44 m	5	Stainless Steel Effect
tello Bar			
30 mm	2.44 m	5	Chrome
30 mm	2.44 m	5	Stainless Steel Effect
	ncil Bar 10 mm 10 mm tello Bar 30 mm	Image: Note of the second se	Incil Bar         Second S

Stainless Steel Effect

#### **METAL TILE TRIMS & BARS**

Please state product code when ordering T: 02392 455 050 E: sales@tileasy.com

#### **METAL TILE TRIMS & BARS**


Please state product code when ordering T: 02392 455 050 E: sales@tileasy.com

### Carpet To Tile Trim (2 piece screw down)

Screw down carpet to tile trim has been designed to give a neat transition between most hard flooring and carpets. Once the base is fitted the top can be simply screwed into place.



## Available Colours, Profiles & Sizes



Chrome






PRODUCT CODE	Length	Pk Qty	Colour				
Carpet To Tile Trim (2 piece screw down) 0.8 m							
CSCB	0.8 m	1	Chrome				
CSC	0.8 m	10	Chrome				
GSCB	0.8 m	1	Gold				
GSC	0.8 m	10	Gold				
Carpet To Tile Trim	2 piece scre	w down) 1 n	n				
CTC1	1 m	1	Chrome				
стс	1 m	5	Chrome				
CTG1	1 m	1	Gold				
СТБ	1 m	5	Gold				
Carpet To Tile Trim	(2 piece scre	w down) 2.4	m				
СТС8	2.4 m	1	Chrome				
CCB8	2.4 m	5	Chrome				
CTG8	2.4 m	1	Gold				
GCB8	2.4 m	5	Gold				


Chrome

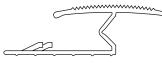
# Carpet To Tile Trim (1 piece knock-down)


Knock-down carpet to tile trim has been designed to give a neat transition between most hard flooring and carpets. An easy solution, with a knock-down feature to accommodate small height variations.



## Available Colours, Profiles & Sizes







PRODUCT CODE	Length	Pk Qty	Colour				
Carpet To Tile Trim (1 piece knockdown) 1 m							
CT1	1 m	1	Chrome				
СТ	1 m	5	Chrome				
GT1	1 m	1	Gold				
1GT	1 m	5	Gold				
Carpet To Tile Trim (1 piece knockdown) 2.4 m							
CT2	2.4 m	1	Chrome				
2CT	2.4 m	5	Chrome				
GT2	2.4 m	1	Gold				

5

2.4 m

2GT

Gold

#### **FLOORING SYSTEMS**


Please state product code when ordering T: 02392 455 050 E: sales@tileasy.com

#### **FLOORING SYSTEMS**

Please state product code when ordering T: 02392 455 050 E: sales@tileasy.com

### Adjustable Floor Transition (Carpet to tile trim)

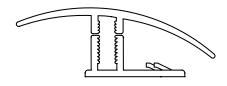
Our adjustable floor transition incorporates an innovative pivoting sytem, which is also height adjustable. This profile is used to accommodate the difference in floor heights between carpet & tiles of up to 20mm.



# Available Colours, Profiles & Sizes




		PRODUCT CODE	Depth	Length	Pk Qty	Colour
		Adjustable Floor T	ransition			
		AFTC	8-20mm	0.9 m	1	Chrome
		AFTG	8-20mm	0.9 m	1	Gold
		AFTS	8-20mm	0.9 m	1	Stainless Steel
Gold	Stainless Steel Effect					





### **Expansion** Joints

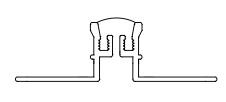
Expansion joints provide relief to tiled floor areas, by absorbing expansion and contraction induced by natural changes in room temperature. Available int two depths (10 and 12mm) and in a chrome finish with a choice of beige and grey rubber insert.



# Available Colours, Profiles & Sizes



PRODUCT CODE	Depth	Length	Pk Qty	Colour
<b>Expansion Joints</b>				
EJ10CB	10mm	2.44 m	1	Chrome/Beige
EJ10CG	10mm	2.44 m	1	Chrome/Grey
EJ12CB	12mm	2.44 m	1	Chrome/Beige
EJ12CG	12mm	2.44 m	1	Chrome/Grey





Chrome/Beige

Chrome

#### STAIR SYSTEMS

Please state product code when ordering T: 02392 455 050 E: sales@tileasy.com

#### **STAIR SYSTEMS**

Please state product code when ordering T: 02392 455 050 E: sales@tileasy.com

## Stair Edging

Our stair edging provides a safe and secure edge to tiled steps. Installed underneath the tile, once in place it will provide extra grip and traction with its grooved profile.

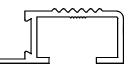


# Available Colours, Profiles & Sizes



PRODUCT CODE	Depth	Length	PKQLY	Colour
Stair Edging				
SE10C	10mm	2.44m	1	Chrome Matt
SE10G	10mm	2.44m	1	Gold Matt
SE12C	12mm	2.44m	1	Chrome Matt
SE12G	12mm	2.44m	1	Gold Matt

Chrome Matt Gold Matt



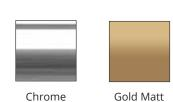


# • Over Tile Stair Edging

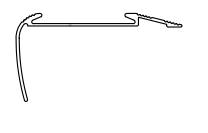
Over tile stair edging is a retro fit product, designed to provide a safe and simple solution for stair edges. It incorporates a black rubber tread for increased grip and traction.



# Available Colours, Profiles & Sizes



PRODUCT CODE	Length	Pk Qty	Colour				
Over Tile Stair Edging							
OTSECB	2.44 m	1	Chrome/Black				
OTSEGB	2.44 m	1	Gold/Black				





Gold/Black

Please state product code when ordering T: 02392 455 050 E: sales@tileasy.com

#### **TRANSITION SYSTEMS**

Please state product code when ordering T: 02392 455 050 E: sales@tileasy.com

### Transition Ramp

Our transition ramp is a neat profile designed to act as a stepless transition between floor coverings. It also helps protect the edges of adjacent coverings.



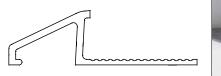
# Available Colours, Profiles & Sizes





PRODUCT CODE	Depth	Length	PKQLY	Colour
Transition Ramp				
TR10C	10mm	2.44 m	1	Chrome Matt
TR10S	10mm	2.44 m	1	Stainless Steel
TR12C	12mm	2.44 m	1	Chrome Matt
TR12S	12mm	2.44 m	1	Stainless Steel

Chrome Matt Stainless Steel Effect





Chrome Matt

### Transition T Bar

The transition T bar is a quick and easy solution, connecting floor coverings of equal heights. It also acts as an expansion joint, helping coverings maintain a minimum distance.

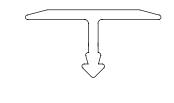



# Available Colours, Profiles & Sizes



Chrome Matt	Gold Matt Stainless Steel Effect

PRODUCT CODE	Length	Pk Qty	Colour
Transition T Bar			
TTBCM	0.9 m	5	Chrome Matt
TTBGM	0.9 m	5	Gold Matt
TTBSS	0.9 m	5	Stainless Steel





Chrome Matt



Please state product code when ordering T: 02392 455 050 E: sales@tileasy.com

### Protective Edging

Protective edging is a retro fit product designed to protect and absorb impact that may occur to external corners and walls. Available in contemporary finishes chrome and stainless steel.



# Available Colours, Profiles & Sizes



PRODUCT CODE	Length	Pk Qty	Colour
Protective Edging			
PEC	2.44 m	5	Chrome
PES	2.44 m	5	Stainless Steel

Chrome Stainless Steel



Chrome

# easyfix MOSAIC MESH



Designed for better tiling.



**FROM THIS** 

# **TO THIS**

*easy*fix

Easyfix mosaic mesh makes tiling mosaics so simple that it's like fixing one solid tile.


Easyfix mosaic mesh can also be used to pack out your mosaics to match a thicker field tile.



# *"With our extensive range of products,"*

### Point Of Sale & Display

Single Tool Stand	142
Double Tool Stand	142
Single Trim Stand	143
Double Trim Stand	143
Pro Tool Stand	144
Other POS	145



Please state product code when ordering T: 02392 455 050 E: sales@tileasy.com Please state product code when ordering T: 02392 455 050 E: sales@tileasy.com

# Single Tool Stand & Double Tool Stand

We offer two sizes of stand to suit your store and the space you have available. Whether you want to display just the core products or a more comprehensive selection of our tool ranges, the single and double tool stands offer that flexibility.

I.	PRODUCT CODE	Height	Width	Depth
he th-	Single Tool Stand			
ore	BTS	2000 mm	600 mm	480 mm
ve	Double Tool Stand			
fer	BTSD	2000 mm	1280 mm	540 mm



## Single Trim Stand & Double Trim Stands

Mirroring our tool stands offer, our trim stands are also available in options of single and double. The single comes with prongs to neatly hook your tile trim on to, whilst the double also includes a free standing section to store pencils and listellos bars.

lileas

PRODUCT CODE	Height	Width	Depth
Single Trim Stand			
BTTS	1980 mm	520 mm	480 mm
Double Trim Stand			
BTTSD	1980 mm	1080 mm	480 mm



Please state product code when ordering T: 02392 455 050 E: sales@tileasy.com

#### POINT OF SALE & DISPLAY

Please state product code when ordering T: 02392 455 050 E: sales@tileasy.com

# ProTool Stand

Our ProTools range now comes with it's own dedicated point of sale. Designed to stand out from the crowd but built with the same configuration as the standard double tool stand, you will be able to display an eyecatching offer of our professional tools.


Height	Width	Depth
2000 mm	1280 mm	540 mm



# Tile Trim Showcard & Dump Bin

For any of your display requirements, please contact your area manager and they will be happy to assist you.





"Our sales team covers the length and breadth of the UK. With years of experience between them, their professional assistance will always be available to you"

Index	
Sales Coverage	
Terms & Conditions	
Index	153 - 156
Notes	156 - 159

Tileasy ltd Sales Coverage

### Areas & Representatives

#### Scotland

Western Isles - Shetland Islands - Orkney Islands - Highland -Moray - Aberdeenshire - Angus - Perth Kinross - Argyll & Bute - Stirling - Fife - Clackmannan - Falkirk - North Aryshire - East Aryshire - South Aryshire - North Lanarkshire - West Lothian - Mid Lothian - East Lothian - Dumfries & Galloway - Scottish Borders

Area Manager Ged Ainsworth Tel: 07738544761 Fax: 02392455070 ged.ainsworth@tileasy.com

#### Northern England -North Wales - Northern Ireland - Republic Of Ireland

Cumbria - Lancashire -Derbyshire - Staffordshire - Shropshire - Flintshire -Merseyside - Cheshire - Greater Manchester - Denbighshire -Conwy - Gwynedd - North Powys - Isle Of Man - Ireland

#### Sales Director Paul Murphy

Tel: 07802403099 Fax: 02392455070 paul.murphy@tileasy.com

North East - Lincolnshire Northumberland - Nottingham Durham - Yorkshire - Tyneside -Tyne & Wear - Lincolnshire

#### Area Manager

Ged Ainsworth Tel: 07738544761 Fax: 02392455070 ged.ainsworth@tileasy.com

#### East Anglia - North London

Middlesex - Norfolk -Northamptonshire - Suffolk - East & North London -Cambridgeshire - Bedfordshire - Hertfordshire - Essex -Leicestershire - Buckinghamshire

#### Area Manager

Garry Smith Tel: 07736957940 Fax: 02392455070 garry.smith@tileasy.com

#### South Wales - South West England

Cornwall - Devon - Somerset - West Dorset - Wiltshire -Gloucestershire - Warwickshire - Worcestershire - West Midlands - Herefordshire -Avon - Monmouthshire - Gwent - Glamorgan - South Powys -Carmarthenshire

#### Area Manager

Tony Wilson Tel: 07714782859 Fax: 02392455070 tony.wilson@tileasy.com

#### South East England South London -Channel Islands

East Dorset - Hampshire - West Sussex - East Sussex - Kent -Surrey - Oxfordshire - South London - Berkshire - South Middlesex - Isle Of Wight -Channel Islands

Area Manager

Lyndon Slack Tel.: 07703535769 Fax: 02392455070 lyndon.slack@tileasy.com

#### Tileasy Ltd Unit 14 Dakota Business Park Downley Road Havant PO92NJ Tel: 02392455050 Fax: 02392455070 sales@tileasy.com www.tileasy.com

### Terms & Conditions

The Customer's attention is drawn in particular to the provisions of clause 14.

Tileasy shall sell and the Customer shall purchase the Goods in accordance with any quotation or offer of Tileasy which is accepted by the Customer, or any order of the Customer which is accepted by Tileasy.

These Terms and Conditions shall govern the Contract to the exclusion of any other terms and conditions subject to which any such quotation is accepted or purported to be accepted by Tileasy, or any such order is made or purported to be made, by the Customer.

#### Interpretation

In these Terms and Conditions, unless the context otherwise requires, the following expressions have the following meanings:

#### "Business Day"

means any day other than a Saturday, Sunday or bank holiday;

#### "Contract"

means the contract for the purchase and sale of the Goods under these Terms and Conditions;

#### "Contract Price"

means the price stated in the Contract payable for the Goods;

#### "Customer'

means the person who accepts a quotation or offer of Tileasy for the sale of the Goods or whose order for the Goods is accepted by Tileasy;

#### "Delivery Date"

means the date on which the Goods are to be delivered as stipulated in the Customer's order and accepted by Tileasy;

#### "Goods"

means the goods (including any instalment of the goods or any parts for them) which Tileasy is to supply in accordance with these Terms and Conditions;

#### "Month"

means a calendar month; and

#### "Tileasy"

means Tileasy Limited, a company registered in England with company number 3568302 whose registered office is at Wellesley House, 204 London Road, Waterlooville, Hampshire PO7 7AN.

Unless the context otherwise requires, each reference in these Terms and Conditions to: "writing", and any cognate expression, includes a reference to any communication effected by electronic or facsimile transmission or similar means;

a statute or a provision of a statute is a reference to that statute or provision as amended or re-enacted at the relevant time;

"these Terms and Conditions" is a reference to these Terms and Conditions and any Schedules as amended or supplemented at the relevant time;

a Schedule is a schedule to these Terms and Conditions; and

a Clause or paragraph is a reference to a Clause of these Terms and Conditions (other than the Schedules) or a paragraph of the relevant Schedule.

a "Party" or the "Parties" refer to the parties to these Terms and Conditions.

The headings used in these Terms and Conditions are for convenience only and shall have no effect upon the interpretation of these Terms and Conditions.

Words imparting the singular number shall include the plural and vice versa.

References to any gender shall include the other gender.

#### **Basis of Sale**

Tileasy's employees or agents are not authorised to make any representations concerning the Goods unless confirmed by Tileasy in writing. In entering into the Contract the Customer acknowledges that it does not rely on, and waives any claim for breach of, any such representations which are not so confirmed.

No variation to these Terms and Conditions shall be binding unless agreed in writing between the authorised representatives of the Customer and Tileasy.

Sales literature, price lists and other documents issued by Tileasy in relation to the Goods are subject to alteration without notice and do not constitute offers to sell the Goods which are capable of acceptance. No contract for the sale of the Goods shall be binding on Tileasy unless Tileasy accepted an order placed by the Customer by whichever is the earlier of:

Tileasy's written acceptance;

delivery of the Goods; or

Tileasy's invoice.

The Contract constitutes the entire agreement between the Parties. The Customer acknowledges that it has not relied on any statement, promise or representation made or given by or on behalf of Tileasy which is not set out in the Contract.

Unless and until Tileasy provides a new version of these Terms and Conditions or otherwise agrees in writing, these Terms and Conditions shall apply to all future agreements for the provision of goods by Tileasy to the Customer.

Any typographical, clerical or other accidental errors or omissions in any sales literature, quotation, price list, acceptance of offer, invoice or other document or information issued by Tileasy shall be subject to correction without any liability on the part of Tileasy.

Tileasy shall not acknowledge orders submitted by the Customer unless requested to do so. Tileasy reserves the right to decline to accept any order submitted by the Customer.

The specification for the Goods shall be that set out in Tileasy's sales documentation unless varied expressly in the Customer's order (if such variation(s) is/ are accepted by Tileasy). The Goods will only be supplied in the minimum units thereof stated in Tileasy's price list or in multiples of those units. Orders received for quantities other than these will be adjusted accordingly.

Illustrations, photographs or descriptions whether in catalogues, brochures, price lists or other documents issued by Tileasy are intended as a guide only and shall not be binding on Tileasy.

Tileasy reserves the right to make any changes in the specification of the Goods which are required to conform with any applicable safety or other statutory or regulatory requirements.

No order which has been accepted by Tileasy may be cancelled by the Customer except with the agreement in writing of Tileasy on the terms that the Customer shall indemnify Tileasy in full against all loss (including loss of profit), costs (including the cost of all labour and materials used), damages, charges and expenses incurred by Tileasy as a result of such cancellation.

#### Price

The price of the Goods shall be the price listed in the Supplier's price list current at the date of acceptance of the Customer's order or such other price as may be agreed by Tileasy and the Customer.

Where Tileasy has quoted a price for the Goods other than in accordance with Tile-

## Terms & Conditions

asy's published price list the price quoted shall be valid for 30 days only or such lesser time as Tileasy may specify.

Tileasy reserves the right, by giving written notice to the Customer at any time before delivery, to increase the price of the Goods to reflect any increase in the cost to Tileasy which is due to any factor beyond the control of Tileasy (including, without limitation, any foreign exchange fluctuation, currency regulation, alteration of duties, significant increase in the costs of labour, materials or other costs of manufacture), any change in delivery dates, quantities or specifications for the Goods which are requested by the Customer, or any delay caused by any instructions of the Customer or failure of the Customer to give Tileasy adequate information or instructions.

For delivery to an address within the United Kingdom:

On orders with a value of less than £100 (exclusive of VAT) Tileasy will make an additional charge to the Customer for transport of the Goods. Such charge will be based upon the weight and size of the Goods and the appropriate method of transport (as determined by Tileasy) and will be advised to the Customer prior to delivery.

On orders with a value of  $\pm 100$  or more (exclusive of VAT) Tileasy will make no additional charge to the Customer for transport of the Goods.

For delivery to an address outside the United Kingdom, Tileasy reserve the right to make an additional charge to the Customer for transport of the Goods.

The price is exclusive of any applicable value added tax, excise, sales taxes or levies of a similar nature which are imposed or charged by any competent fiscal authority in respect of the Goods, which the Customer shall be additionally liable to pay to Tileasy.

#### Payment

Subject to any special terms agreed in writing between the Customer and Tileasy, Tileasy shall invoice the Customer for the price of the Goods and delivery charges (if any) on or at any time after delivery of the Goods, unless the Goods are to be collected by the Customer or the Customer wrongfully fails to take delivery of the Goods, in which event Tileasy shall be entitled to invoice the Customer for the price and delivery charges (if any) at any time after Tileasy has notified the Customer that the Goods are ready for collection or (as the case may be) Tileasy has tendered delivery of the Goods.

The Customer shall pay the price of the

Goods and delivery charges (if any) (without deduction credit or set off) within 30 calendar days of the date of Tileasy's invoice or otherwise in accordance with such credit terms as may have been agreed in writing between the Customer and Tileasy in respect of the Contract. Payment shall be made on the due date notwithstanding that delivery may not have taken place and/or that the property in the Goods has not passed to the Customer. The time for the payment of the price shall be of the essence of the Contract. Receipts for payment will be issued only upon request.

All payments shall be made to Tileasy as indicated on the invoice issued by Tileasy.

Tileasy is not obliged to accept orders from any Customer who has not supplied Tileasy with references satisfactory to Tileasy. If at any time Tileasy is not satisfied as to the creditworthiness of the Customer it may give notice in writing to the Customer that no further credit will be allowed to the Customer in which event no further goods will be delivered to the Customer other than against cash payment and notwithstanding sub-Clause 6.2 of these conditions, all amounts owing by the Customer to Tileasy shall be immediately payable in cash.

Delivery of the Goods shall be made:

by Tileasy posting the Goods or passing the Goods to a third party carrier for onward delivery to the place specified in the Customer's order and/or Tileasy's acceptance as the location to which the Goods are to be delivered; or

if no place of delivery is so specified, by the Customer collecting the Goods at Tileasy's premises at any time after Tileasy has notified the Customer that the Goods are ready for collection.

The Delivery Date is approximate only and time for delivery shall not be of the essence unless previously agreed by Tileasy in writing. The Goods may be delivered by Tileasy in advance of the Delivery Date upon giving reasonable notice to the Customer

Where the Goods are to be delivered in instalments, each delivery shall constitute a separate contract and failure by Tileasy to deliver any one or more of the instalments in accordance with these Terms and Conditions or any claim by the Customer in respect of any one or more instalments shall not entitle the Customer to treat the Contract as a whole as repudiated.

If the Customer:

requests postponement of delivery of the Goods or any part of them and Tileasy accepts such request; and/or

fails to take delivery of the Goods or any part of them on the Delivery Date; and/or

fails to provide any instructions, documents, licences, consents or authorisations required to enable the Goods to be delivered on that date,

Tileasy shall be entitled upon giving written notice to the Customer to store or arrange for the storage of the Goods and then notwithstanding the provisions of sub-Clause 10.1 risk in the Goods shall pass to the Customer, delivery shall be deemed to have taken place and the Customer shall pay to Tileasy all costs and expenses including storage and insurance charges arising from such failure.

#### Non-Delivery

If Tileasy fails to deliver the Goods or any part thereof on the Delivery Date other than for reasons outside Tileasy's reasonable control or the Customer's or its carrier's fault:

if Tileasy delivers the Goods at any time thereafter Tileasy shall have no liability in respect of such late delivery; or

if the Customer gives written notice to Tileasy within 5 Business Days after the Delivery Date and Tileasy fails to deliver the Goods within 15 Business Days after receiving such notice the Customer may cancel the order and Tileasys liability shall be limited to the excess (if any) of the cost to the Customer (in the cheapest available market) of similar goods to those not delivered over the price of the Goods not delivered.

The Customer is under a duty whenever possible to inspect the Goods on delivery or on collection as the case may be.

Where the Goods cannot be examined the carrier's note or such other note as appropriate shall be marked "not examined".

Tileasy shall be under no liability for any damage or shortages that would be apparent on reasonable careful inspection if the provisions of this Clause 9 are not complied with and, in any event, will be under no liability if a complaint is not made to Tileasy within 24 hours of delivery detailing the alleged damage or shortage.

In all cases where damage or shortages are complained of Tileasy shall be under no liability in respect thereof unless an opportunity to inspect the Goods is supplied to Tileasy before any use is made thereof or any alteration or modification is made thereto by the Customer.

### Terms & Conditions

Subject to sub-Clauses 9.3 and 9.4, Tileasy shall make good any shortage in the Goods and where appropriate replace any Goods damaged in transit as soon as it is reasonable to do so, but otherwise shall be under no liability whatsoever arising from such shortage or damage.

Tileasy may, at its complete discretion, accept the return of Goods where the Customer has over-ordered or ordered in error. In respect of returned Goods:

Tileasy reserves the right to charge a handling fee;

the Customer must contact Tileasy to arrange a return within 10 Business Days of the Delivery Date;

the returned Goods must be received by Tileasy in their original condition;

the risk of damage to or loss of the Goods remains with the Customer until receipt and inspection by Tileasy.

#### **Risk and Retention of Title**

Risk of damage to or loss of the Goods shall pass to the Customer at:

in the case of Goods to be delivered at Tileasy's premises, the time when Tileasy notifies the Customer that the Goods are available for collection; or

in the case of Goods to be delivered under sub-Clause 7.1.1, the time that the Goods leave Tileasy's premises.

Notwithstanding delivery and the passing of risk in the Goods, or any other provision of these Terms and Conditions, legal and beneficial title of the Goods shall not pass to the Customer until Tileasy has received in cash or cleared funds payment in full of the price of the Goods.

Sub-Clause 10.2 notwithstanding, legal and beneficial title of the Goods shall not pass to the Customer until Tileasy has received in cash or cleared funds payment in full of the price of the Goods and any other goods supplied by Tileasy and the Customer has repaid all moneys owed to Tileasy, regardless of how such indebtedness arose.

Until payment has been made to Tileasy in accordance with these Terms and Conditions and title in the Goods has passed to the Customer, the Customer shall be in possession of the Goods as bailee for Tileasy and the Customer shall store the Goods separately and in an appropriate environment, shall ensure that they are identifiable as being supplied by Tileasy and shall insure the Goods against all reasonable risks.

In the event that the Customer sells or

transfers the Goods to a third party before legal and beneficial title has passed to him under these Terms and Conditions, the proceeds of the sub-sale or transfer (or such proportion as is due to Tileasy) shall be held by the Customer on behalf of Tileasy. The Customer shall ensure that such moneys are held separately from, and are in no way mixed with, any other moneys or funds, and that all moneys held on Tileasy's behalf are identified as such.

The Customer shall not be entitled to pledge or in any way charge by way of security for any indebtedness any of the Goods which remain the property of Tileasy, but if the Customer does so all money owing by the Customer to Tileasy shall (without prejudice to any other right or remedy of Tileasy) forthwith become due and payable.

Tileasy reserves the right to repossess any Goods in which Tileasy retains title without notice. The Customer irrevocably authorises Tileasy to enter the Customer's premises during normal business hours for the purpose of repossessing the Goods in which Tileasy retains title or inspecting the Goods to ensure compliance with the storage and identification requirements of sub-Clause 10.4.

The Customer's right to possession of the Goods in which Tileasy maintains legal and beneficial title shall terminate if:

the Customer commits or permits any material breach of his obligations under these Terms and Conditions:

the Customer enters into a voluntary arrangement under Parts I or VIII of the Insolvency Act 1986, the Insolvent Partnerships Order 1994 (as amended), or any other scheme or arrangement is made with his creditors;

the Customer is or becomes the subject of a bankruptcy order or takes advantage of any other statutory provision for the relief of insolvent debtors;

the Customer convenes any meeting of its creditors, enters into voluntary or compulsory liquidation, has a receiver, manager, administrator or administrative receiver appointed in respect of its assets or undertaking or any part thereof, any documents are filed with the court for the appointment of an administrator in respect of the Customer, notice of intention to appoint an administrator is given by the Customer or any of its directors or by a qualifying floating charge-holder (as defined in paragraph 14 of Schedule B1 of the Insolvency Act 1986), a resolution is passed or petition presented to any court for the winding up of the Customer or for the granting of an administration order in respect of the Customer, or any

proceedings are commenced relating to the insolvency or possible insolvency of the Customer.

#### Assignment

Tileasy may assign the Contract or any part of it to any person, firm or company without the prior written consent of the Customer.

The Customer shall not be entitled to assign the Contract or any part of it without the prior written consent of Tileasy.

#### Defective Goods

If on delivery any of the Goods are defective in any material respect and either the Customer lawfully refuses delivery of the defective Goods or, if they are signed for on delivery as "condition and contents unknown" the Customer informs Tileasy of such defect within 24 hours of such delivery, Tileasy shall at its option: 8≠≠-

replace the defective Goods within 15 Business Days of receiving the Customer's notice; or refund to the Customer the price for those Goods (or parts thereof, as appropriate) which are defective. but Tileasy shall have no further liability to the Customer in respect thereof and the Customer may not reject the Goods if delivery is not refused or notice is not given by the Customer as set out above. No Goods may be returned to Tileasy without the prior agreement in writing of Tileasy. Subject thereto any Goods returned which Tileasy is satisfied were supplied subject to defects of quality or condition which would not be apparent on inspection shall either be replaced free of charge or, at Tileasy's sole discretion Tileasy shall refund or credit to the Customer the price of such defective Goods but Tileasy shall have no further liability to the Customer.

Tileasy shall be under no liability in respect of any defect arising from fair wear and tear, or any wilful damage, negligence, subjection to normal conditions. failure to follow Tileasy's instructions (whether given orally or in writing), misuse or alteration of the Goods without Tileasy's prior approval, or any other act or omission on the part of the Customer, its employees or agents or any third party. Subject as expressly provided in these Terms and Conditions, and except where the Goods are sold under a consumer sale, all warranties, conditions or other terms implied by statute or common law are excluded to the fullest extent permitted by law.

Except in respect of death or personal injury caused by Tileasy's negligence, or as expressly provided in these Terms and Conditions, Tileasy shall not be liable to the Customer by reason of any representation, or any implied warranty,

### Terms & Conditions

condition or other term, or any duty at common law or under statute, or under the express terms of the Contract, for any direct or consequential loss or damage sustained by the Customer (including without limitation loss of profit or indirect or special loss), costs, expenses or other claims for consequential compensation whatsoever (and whether caused by the negligence of Tileasy, its servants or agents or otherwise) which arise out of or in connection with the supply of the Goods or their use or resale by the Customer

The Customer shall be responsible for ensuring that, except to the extent that instructions as to the use or sale of the Goods are contained in the packaging or labelling of the Goods, any use or sale of the Goods by the Customer is in compliance with all applicable statutory requirements and that handling and sale of the Goods by the Customer is carried out in accordance with directions given by Tileasy or any competent governmental or regulatory authority and the Customer will indemnify Tileasy against any liability loss or damage which Tileasy might suffer as a result of the Customer's failure to comply with this condition.

#### **Customer's Default**

If the Customer fails to make any payment on the due date then, without prejudice to any other right or remedy available to Tileasy, Tileasy shall be entitled to:

cancel the order or suspend any further deliveries to the Customer;

appropriate any payment made by the Customer to such of the Goods (or the goods supplied under any other contract between the Customer and Tileasy) as Tileasy may think fit (notwithstanding any purported appropriation by the Customer); and

charge the Customer interest (both before and after any judgement) on the amount unpaid, at the rate of 3% per annum above Barclays Bank plc base rate from time to time, until payment in full is made (a part of a month being treated as a full month for the purpose of calculating interest).

#### This condition applies if:

the Customer fails to perform or observe any of its obligations hereunder or is otherwise in breach of the Contract;

the Customer becomes subject to an administration order enters into a voluntary arrangement under Parts I or VIII of the Insolvency Act 1986 or the Insolvent Partnerships Order 1994 or (being an individual or firm) becomes bankrupt or (being a company) goes into liquidation;

an encumbrancer takes possession, or a receiver is appointed, of any of the property or assets of the Customer;

the Customer ceases, or threatens to cease, to carry on business; or

Tileasy reasonably apprehends that any of the events mentioned above is about to occur in relation to the Customer and notifies the Customer accordingly.

If sub-Clause 13.2 applies then, without prejudice to any other right or remedy available to Tileasy, Tileasy shall be entitled to cancel the Contract or suspend any further deliveries under the Contract without any liability to the Customer, and if the Goods have been delivered but not paid for the Contract Price shall become immediately due and payable notwithstanding any previous agreement or arrangement to the contrary.

#### Limitation of Liability

Subject to condition 7, condition 8 and condition 13, the following provisions set out the entire financial liability of Tileasy (including any liability for the acts or omissions of its employees, agents and sub-contractors) to the Customer in respect of:

any breach of these conditions;

any use made (including but not limited to modifications) or resale by the Customer of any of the Goods, or of any product incorporating any of the Goods; and

any representation, statement or tortious act or omission including negligence arising under or in connection with the Contract.

All warranties, conditions and other terms implied by statute or common law (save for the conditions implied by section 12 of the Sale of Goods Act 1979) are, to the fullest extent permitted by law, excluded from the Contract.

Nothing in these Terms and Conditions excludes or limits the liability of Tileasy:

for death or personal injury caused by Tileasy's negligence;

for any matter which it would be illegal for r Tileasy to exclude or attempt to exclude t its liability; or

for fraud or fraudulent misrepresentation.

#### Subject to sub-Clauses 14.2 and 14.3:

Tileasy's total liability in contract, tort (including negligence or breach of statutory duty), misrepresentation, restitution or otherwise, arising in connection with the performance or contemplated perfor mance of the Contract shall be limited to the Contract Price; and

Tileasy shall not be liable to the Customer for any pure economic loss, loss of profit, loss of business, depletion of goodwill or otherwise, in each case whether direct, indirect or consequential, or any claims for consequential compensation whatsoever (howsoever caused) which arise out of or in connection with the Contract.

#### Confidentiality, Publications and Endorsements

The Customer will regard as confidential the contract and all information obtained by the Customer relating to the business and/or products of Tileasy and will not use or disclose to any third party such information without Tileasy's prior written consent provided that this undertaking shall not apply to information which is in the public domain other than by reason of the Customer's default;

The Customer will not use, authorise or permit any other person to use any name, trademark, house mark, emblem or symbol which Tileasy is licensed to use or which is owned by Tileasy upon any premises, note paper, visiting cards, advertisement or other printed matter or in any other manner whatsoever unless such use shall have been previously authorised in writing by Tileasy and (where appropriate) its licensor;

The Customer will use all reasonable endeavours to ensure compliance with this Clause 15 by its employees, servants and agents.

The provisions of this Clause 15 shall survive the termination of the Contract.

#### s Communications

All notices under these Terms and Conditions and under the Contract shall be in writing and be deemed duly given if signed by, or on behalf of, a duly authorised officer of the Party giving the notice.

Notices shall be deemed to have been duly given:

when delivered, if delivered by courier or other messenger (including registered mail) during the normal business hours of the recipient; or

when sent, if transmitted by facsimile or e-mail and a successful transmission report or return receipt is generated; or

on the fifth business day following mailing, if mailed by national ordinary mail, postage prepaid; or

on the tenth business day following mailing, if mailed by airmail, postage prepaid.

## Terms & Conditions

All notices under this Contract shall be addressed to the most recent address, e-mail address, or facsimile number notified to the other Party.

#### Force Majeure

Neither Party shall be liable for any failure or delay in performing their obligations where such failure or delay results from any cause that is beyond the reasonable control of that Party. Such causes include, but are not limited to: power failure, Internet Service Provider failure, industrial action, civil unrest, fire, flood, storms, earthquakes, acts of terrorism, acts of war, governmental action, default of suppliers or manufacturers, or any other event that is beyond the control of the party in question.

#### Waiver

The Parties agree that no failure by either Party to enforce the performance of any provision in these Terms and Conditions or under the Contract shall constitute a waiver of the right to subsequently enforce that provision or any other provision. Such failure shall not be deemed to be a waiver of any preceding or subsequent breach and shall not constitute a continuing waiver.

#### Severance

The Parties agree that, in the event that one or more of the provisions of these Terms and Conditions or the Contract are found to be unlawful, invalid or otherwise unenforceable, that / those provisions shall be deemed severed from the remainder of these Terms and Conditions (and, by extension, the Contract). The remainder of these and the Contract shall be valid and enforceable.

#### **Third Party Rights**

A person who is not a party to the Contract shall have no rights under the Contract pursuant to the Contracts (Rights of Third Parties) Act 1999.

#### Law and Jurisdiction

These Terms and Conditions and the Contract (including any non-contractual matters and obligations arising therefrom or associated therewith) shall be governed by, and construed in accordance with, the laws of England and Wales.

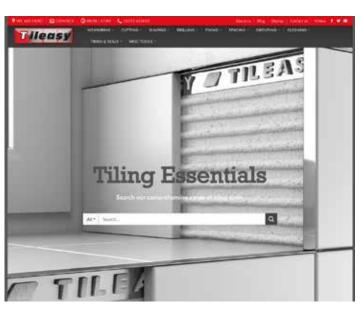
Any dispute, controversy, proceedings or claim between the Parties relating to these Terms and Conditions or to the Contract (including any non-contractual matters and obligations arising therefrom or associated therewith) shall fall within the jurisdiction of the courts of England and Wales.

#### © 2015 Tileasy Ltd

This document has been carefully checked. However, Company does not assume any liability for errors or inaccuracies. Published specifications are subject to change without notice. Product suitability for an area of application must ultimately be determined by the customer. In all cases, products must never be operated outside their published specifications. Company does not guarantee the availability of all published products. Latest publications and a complete disclaimer can be downloaded from the Tileasy website. All trademarks recognized.

Keep up to date with our terms and conditions, available from our website.

#### www.tileasy.com



### Index

Α

Adhesive Spreader	
Adhesive Spreader (small)	
Adjustable Floor Transition	
American Grout Float	
Angled Grout Float 78	

В

Big Jake 600mm Tile Cutter	. 15
Big Jake XL 1000mm Tile Cutter	. 15
Big Jake Spare Wheel	. 15
Bucket Trowel 180mm	62
Budget Tile Cutter 300mm	. 14
Budget Tile Cutter 400mm	. 14
Budget Tile Cutter 500mm	. 15
Budget Tile Cutter Spare Wheel 14	- 15
Budget Trim Cutter	32

#### С

Caulking Gun	80
Carbide Blades	29
Chalk Line Refill	10
China Marker Black/Red	11
Circular Tile Cutter	49
Cleaning Sponge	89
Combination Spreader	63
Corded Impact Drill (710 watts)	52
Corner Float	79
Crackle Glaze Protector	94
Cut & Snap	26

#### D

Diamond Sintered Blade	16
Diamond Glass Blade	17
Diamond Drill Bit 4mm	40

Diamond Turbo Wheel	17
Diamond B&D Jigsaw Blade	31
Diamond Bosch Jigsaw Blade	31
Diamond Drill Bit 6mm	40
Diamond Drill Bit 8mm	40
Diamond Drill Bit 10mm	40
Diamond Drill Bit 12mm	41
Diamond Drill Bit 18mm	41
Diamond Drill Bit 25mm	41
Diamond Drill Bit 35mm	41
Diamond Drill Bit 44mm	42
Diamond Drill Bit 50mm	42
Diamond Drill Bit 115mm	42
Diamond Drill Bit Set	42
Diamond Hand Pad	37
Diamond Tile File	37
Diamond Rod Saw Blade	31
Disposable Drill Guides	49
Disposable PVC Gloves (10pk)	91
DIY Adhesive Spreader 6mm	62
DIY Adhesive Spreader 8mm	62
DIY Adhesive Spreader 10mm	62
DIY Float	78
DIY Grouter	79
DIY Notched Trowel 6mm	60
DIY Notched Trowel 8mm	60
DIY Notched Trowel 10mm	60
DIY Sponge	89
Dry Angle Diamond Drill Bit 8mm	45
Dry Angle Diamond Drill Bit 10mm	45
Dry Angle Diamond Drill Bit 18mm	46
Dry Angle Diamond Drill Bit 25mm	46
Dry Angle Diamond Drill Bit 35mm	46
Dry Angle Diamond Drill Bit 45mm	46

# Index

Dry Angle Diamond Drill Bit 65mm	47
Dry Angle Diamond Drill Bit 75mm	47
Dry Diamond Drill Bit 6mm	44
Dry Diamond Drill Bit 8mm	44
Dry Diamond Drill Bit 10mm	44
Dry Diamond Drill Bit 18mm	44
Dry Diamond Drill Bit 25mm	45
Dry Diamond Drill Bit 35mm	45
Dust Masks (10pk)	52

#### Ε

Easyfix Mesh	
Electric Mixer 110v	
Electric Mixer 240v	
Electric Mixer Paddle	
Electric Wet Wheel Cutter	16
Expansion Joints	132
Epoxy Pointing Float	

#### F

Flexi Bucket 35ltr	89
Floor Tile Remover	97
Foam Rubber Pad	87

#### G

Gauging Trowel	61
Glass Tile Drill Bit 6mm	43
Glass Tile Drill Bit 8mm	43
Glass Tile Drill Bit 10mm	43
Grinding Mesh	87
Grout & Adhesive Mixer 400mm	64
Grout & Adhesive Mixer 600mm	64
Grout Finisher (Multi Tip)	80
Grout Finisher With Flat Blade	80

Grout Rake	96
Grout Rake Replacement Blades	96
Grout Remover	96
Grout Remover Replacement Blades	96
Grouting Sponge	89
н	
Hacksaw Blade	30
Heavy Duty Grime Remover	95
Heavy Duty Metal Scribe	28
Heavy Duty Hand File	36
Heavy Duty Latex Gloves	91
Heavy Duty Tile Nipper	26
Hydro Float	85
Hydro Sponge Pad	88
I	
Ishii Professional Cutter 350	20
Ishii Professional Cutter 525	21
Ishii Professional Cutter 625	21
Ishii Professional Cutter 620	22
Ishii Professional Cutter 1040	23
Ishii Professional Cutter 1240	24
Ishii Replacement Cutting Wheels 20 -	25
Ishii Tile Nipper	25
J	
Jigsaw Blades	30
К	
Knee Pads Blue	65
Knee Pads Gel	64
Knee Pads Green	65
L	
Large Grouter	79
Large Grout Float	78

# Index

Latex Pad	87
Left Handed Trowel 6mm	58
Left Handed Trowel 8mm	58
Left Handed Trowel 10mm	58
Levelling Spacers 74 -	75
Line Marker	10
Long Handled Floor Scraper	96

#### Μ

M14 Chuck Adapter	7
Mallet	4
Metal Scribe	7
Metal Tile Trim/Carpet To Tile	2
Metal Tile Trim Corners	5
Mitre Block	1
Mosaic Nipper	7
Mosaic Wheel Nipper	7

#### Ν

Natural Finish Sealer	94
Notched Trowel 2mm	56
Notched Trowel 3mm (v notch)	56
Notched Trowel 4mm	56
Notched Trowel 5mm (round)	56
Notched Trowel 6mm	57
Notched Trowel 8mm	57
Notched Trowel 10mm	57
Notched Trowel 12mm	57
Notched Trowel 20mm (round)	58
Notched Margin Trowel	61
0	

# Over Tile Stair Edging

Parrot Beak Nipper

Plastic Paint Mixer	63
Plastic Trowel	60
Plastic Tile Trim/Bath Seals	100 - 113
Plastic Tile Trim Corners	104 - 109
Pointing Float	
Professional Wet & Dry Turbo Blades	18
Professional Wet Continuos Blades	19
Pro Drill Guide	
Pro Sponge	
Pro Hydro Sponge	
Profile Gauge	11
Protective Edging	
Q	
Quarry Tile Nipper	
R	
Rasp & File	
Replacement Blade Floor Scraper	
Replacement Blade Utility Knife	
Residual Grout Remover	
4" Roller & Tray	
Rub Stone	
Rubber Pad	
Rubber Pad Coarse Foam	
Rubble Sacks	

#### S

135

Safety Goggles	52
Safety Spectacles	52
Scouring Pad Coarse (2pk)	90
Scouring Pad Fine (2pk)	91
Scouring Set (triple pk)	90
Sealant Remover	96
Shoe Protectors	91

# Index

Silicone Smoother	
Small Grout Scourer Coarse	
Small Grout Scourer Fine	
Small Guide & Cooling System	
Small Margin Trowel	
Solid Bed Trowel	
Spare Blade For Trim Cutters	
Spare Pads (WCDG)	51
Spiked Roller	
Spiked Shoes	
Spirit Level 600mm	10
Spirit Level 900mm	10
Sponge Pad	
Sponge Pad (5 pack)	
Stainless Steel Trowel 6mm	
Stainless Steel Trowel 8mm	
Stainless Steel Trowel 10mm	
Stainless Steel Trowel 6mm x 400mm	
Stair Edging	
Suction Cup	
т	

11

95

74/75

74/75

74/75

Tile Levelling Pliers	75
Tile Remover	97
Tile Scribe	27
Tile Spacers Loose	70 - 71
Tile Spacers Trade Bags	72 - 73
Tile Spacers Buckets	72 - 73
Tile Saw With Drill	28
Tile Saw Budget	28
Tile Saw 6"	28
Transition Ramp	136
Transition T Bar	137
Tile Trimmers (2pk)	36
Triangular Drill Bit	43
Trim Cutter With Mitre Anvil	32
U	
Universal Guide & Cooling System	48
Utility Knife	32
W	
W Wall & Floor Grout Protector	95
Wall & Floor Grout Protector	50 - 51
Wall & Floor Grout Protector	50 - 51 85
Wall & Floor Grout Protector Water Cooling Drill Guides Washboy Handle	50 - 51 85 87

# Notes


# Notes

Tape Measure

Tile & Grout Cleaner

Tile Levelling Bases

Tile Levelling Wedges

Tile Levelling Spacers & Caps

Notes	Notes

We are constantly improving our range by introducing new product. Stay up to date and don't

miss out.



# www.tileasy.com

Cutters | Tools | Trims & Seals

ĭllea s



# Designed for better tiling.

PROTOOLS

Tileasy Ltd - Unit 14 - Dakota Business Park - Downley Road - Havant - PO92NJ Tel: 02392455050 - Fax: 02392455070 - sales@tileasy.com - www.tileasy.com