

# **Linear potentiometers**











# CLS1300 slim bodied range

These high performance, high temperature linear potentiometers are designed for the most demanding control and measurement applications. They are constructed from aluminum alloy and stainless steel for high strength and durability, yet are lightweight in design, making them ideal for industrial, automotive and motor racing measurment applications. The sensors are sealed to IP66 as standard and feature fire and chemical resistant high temperature Raychem FDR-type 55-24 signal cabling ensuring total system reliability. The physical design of these slim body linear potentiometers enables their survival in the severest of environmental conditions.

- Measurement range: 10mm (0.4") to 350mm (14")
- Ultra compact 13mm (1/2") body Ø
- Low noise output signal
- Sealed as standard
- Raychem cabling
- Choice of mounting
- Very long operational life
- Models available from stock

# CLS1313 ultra compact series

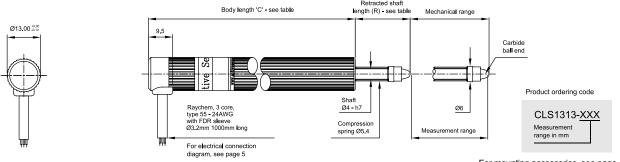
#### **Model features**

- Measurement range: 10mm (0.4") to 50mm (2")
- Ultra compact 13mm (1/2") body Ø
- Low noise output signal
- Sealed as standard
- Raychem cabling
- Sprung loaded shaft



Doc. Ref: WS-CLS1300-5 Page 1/5

### CLS1313 - sprung loaded shaft



Not to Scale. Dims: mm

For mounting accessories, see page 4

### Electrical & mechanical information for CLS1313 range

Measurement range (±0.5mm)	10	25	30	50	mm
Retracted shaft length (R)	16.4	21.5	22.5	38.5	mm
Body length (C)	53	68	73	93	mm
Resistance (Typical)	0.4	1	1.2	2	kohms
Non-linearity		%			
Applied voltage	<18	<22	<27	<45	Volts
Wiper load		kohms			
Mechanical range		mm			
Shaft velocity		m/sec			
Insulation resistance (at 500V dc.)		Mohms			
Operating temp. range		°C			
Sealing					
Shaft operating force		grams			
Shaft operating force (CLS1313)		grams			
Weight (approx.)	52	60	61	66	grams
Materials					

Note: 10mm measurement range only available with CLS1313

Doc. Ref: WS-CLS1300-5 Page 2/5

# CLS1320 compact series

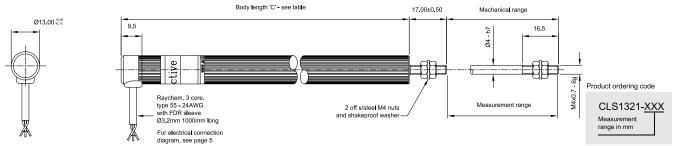
### **Model features**

- Measurement range: 25mm (1") to 350mm (14")
- Slim 13mm (1/2") body Ø
- Compact design
- Sealed as standard
- Raychem cabling
- Choice of mounting



### Model dimensions and mounting

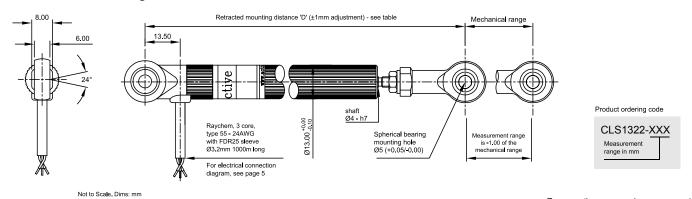
### CLS1321 - body clamp mounting



Not to Scale. Dims: mm

For mounting accessories, see page 4

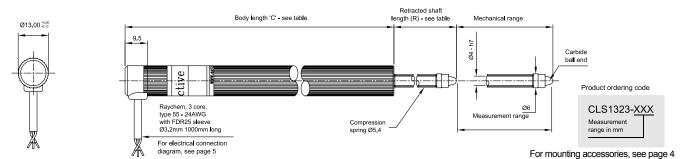
### CLS1322 - rod-end mounting



For mounting accessories, see page 4

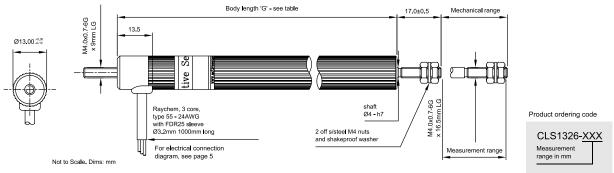
### CLS1323 - sprung loaded shaft

Available in measurement ranges 50, 75, 100 & 150mm only



Doc. Ref: WS-CLS1300-5 Page 3/5

### CLS1326 - threaded mounting



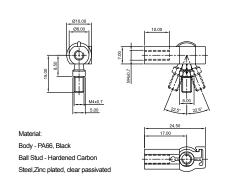
Model designed for mounting with accessories of customer choice

### Electrical & mechanical information for CLS1320 range

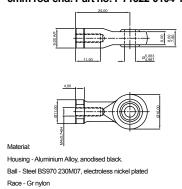
Measurement range (±0.5mm)	25	50	75	100	125	150	175	200	225	250	300	350	mm
Retracted mounting distance (D)	123	148	173	198	223	248	273	298	323	348	398	448	mm
Retracted shaft length (R)	-	38.5	53.5	58.5	-	88.5	-	-	-	-	-	-	mm
Body length (C)	81	106	131	156	181	206	231	256	281	306	356	406	mm
Body length (G)	85	110	135	160	185	210	235	260	285	310	360	410	mm
Resistance (Typical)	1	2	3	4	5	6	7	8	9	10	12	14	kohms
Non-linearity	<±0	<±0.25 <±0.15								%			
Applied voltage	<22	<45	<65	<90	<110	<130	<130	<130	<130	<130	<130	<130	Volts
Wiper load	>500	>500	>500	>500	>500	>600	>700	>800	>900	>1000	>1100	>1200	kohms
Mechanical range	Measurement range +1										mm		
Shaft velocity	<10									m/sec			
Insulation resistance (at 500V dc.)	>100									Mohms			
Operating temp. range	-30° to +125°									°C			
Sealing		CLS1321, 22, 24, 25, 26 - IP66. CLS1323 - IP50											
Shaft operating force	200 (typical)									grams			
Shaft operating force (CLS1323)	150 - 350 (typical)									grams			
Weight (approx.)	60	66	73	78	85	90	96	102	108	114	120	126	grams
Materials	Case - Aluminium 6063 - Sulphuric acid anodised												
	Shaft - Stainless steel - 303 series Rod end bearing - Aluminium 6262 housing & BS970 230M07, electroless nickel plate												
1 Note that bearing - Administrative 202 Housing & BO970 200MO7, electroless Hicker plate													

# **Mounting accessories**

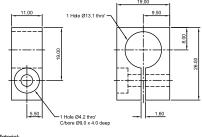
### Quick release ball joints. Part no: JN029-003



### 5mm rod-end. Part no: PT1322-0104-19

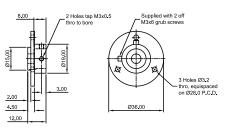


## Body mounting clamps. Part no: PT1300-0109



Aluminium Alloy, anodised black.

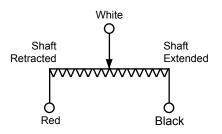
### Mounting flange. Part no: PT1300-0110



Material: Aluminium Alloy, anodised black.

Doc. Ref: WS-CLS1300-5 Page 4/5

## **Electrical connections (all models)**



#### Note 1

Incorrect wiring may cause internal damage to the sensor.

#### Note 2

Circuit recommendation: Due to the presence of a high contact resistance, these potentiometers should be used as voltage dividers only. Operation with wiper circuits of low impedance will degrade the output signal.

### Other CLS linear position sensor models available





### **Contact details**

### **Europe**

Active Sensors Ltd Unit 12, Wilverley Road Christchurch, Dorset BH23 3RU UK

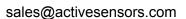
Tel +44 (0)1202 480620 Fax +44 (0)1202 480664



### North America

Active Sensors Inc. 8520 Allison Pointe Blvd Suite 220 Indianapolis IN 46250 USA

Tel + 317 713 2973 Fax + 317 713 2950



#### Additional product information

sales@activesensors.com

The information contained in this data sheet on product applications should be used by customers for guidance only. Active Sensors makes no warranty or representation in respect of product fitness or suitability for any particular design application, environment or otherwise except as may subsequently be agreed in the contract for the sale and purchase of products. Additionally, Active Sensors gives no guarantee or warranty for it products in critical control applications, typically in life support systems and the aviation and nuclear industries, where product failure may result in injury, loss of life or catastrophic property damage. Customers should therefore satisfy themselves of the actual performance requirements and subsequently the products suitability for any particular design application and the environment in which the product is to be used. Continual research and development may require change to products and specification without prior notification. © Active Sensors

Doc. Ref: WS-CLS1300-5 Page 5/5