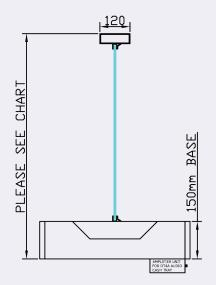
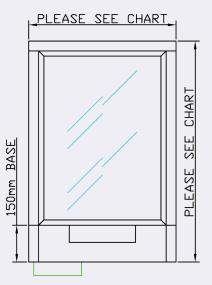
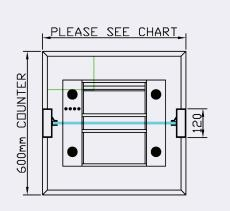
TECHNICAL SPECIFICATION:











PRODUCT CODE	UNIT SIZE		OPENING RQD	
DWP TYPE3 (A/B)	(mm)		(mm)	
ORDER	WIDTH	HEIGHT	WIDTH	HEIGHT
OPTION A	600	950	610	960
OPTION B	600	1050	610	1060
OPTION C	800	950	810	960
OPTION D	800	1050	810	1060
OPTION E	1000	950	1010	960
OPTION F	1000	1050	1010	1060

DESCRIPTION:

STANDARD CASHIER UNIT WITH 150mm DEEP BASE AND DT4A 65mm AUDIO CASH TRAY WITH INTEGRATED INDUCTION LOOP FACILITY

SPEECH:

THROUGH AUDIBILITY BUILT INTO THE TRAY

RESISTANCE:

ANTI-BANDIT WITH 11.5mm LAMINATED SECURITY **GLASS**

FRAMEWORK:

POLYESTER POWDER COATED TO ANY STANDARD RAL COLOUR

BASE:

CHOICE OF LAMINATE, LINOLEUM OR VENEER WITH A RANGE OF HARD WOOD LIPPINGS TO ALL SIDES

SIZES:

6 STANDARD UNIT SIZES

NOTES:

13 AMP PLUG SOCKET REQUIRED

OPTIONS:

NON STANDARD SIZES

PRIVACY BLIND

STAINLESS STEEL CLAD BASE

STEEL ARCHITRAVE FLANGES POWDER COATED TO MATCH FRAMEWORK

HARDWOOD ARCHITRAVE'S TO MATCH LIPPINGS

NOT SUITABLE FOR EXTERNAL APPLICATIONS