# **Samworth Summer 2017 Leavers**

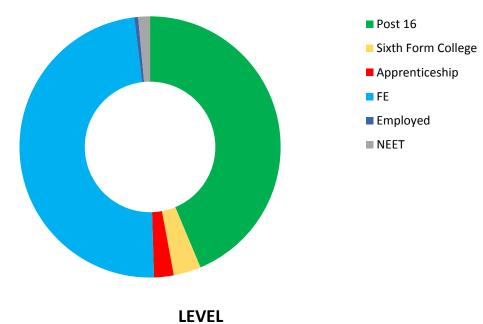
#### **DESTINATION**

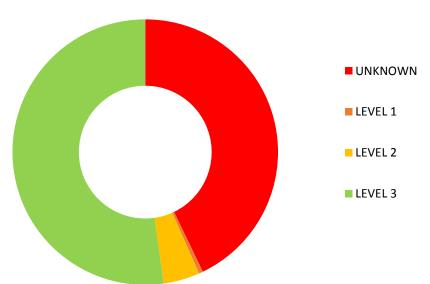
DESTINATION	NUMBER	%
Post 16	90	43
Sixth Form College	7	4
Apprenticeship	5	3
FE	100	47
Employed	1	1
NEET	3	2

# **COURSE LEVEL**

LEVEL	NUMBER	%	
UNKNOWN	87	43	
LEVEL 1	1	1	
LEVEL 2	9	4	
LEVEL 3	106	52	

## **DESTINATION**



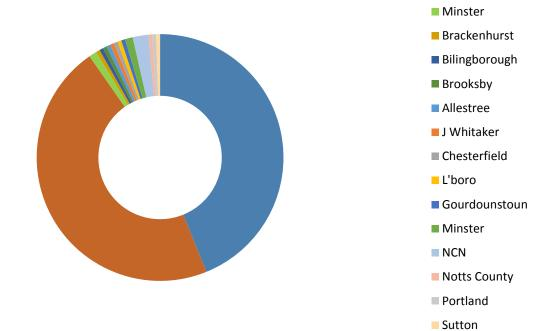




## **PROVIDER**

## **PROVIDER**

PROVIDER	NUMBER	%
TSCA	86	42
WNC	91	43
Minster	2	1
Brackenhurst	1	1
Bilingborough	1	1
Brooksby	1	1
Allestree	1	1
J Whitaker	1	1
Chesterfield	1	1
L'boro	1	1
Gourdounstoun	1	1
Minster	2	1
NCN	4	2
Notts County	1	1
Portland	1	1
Sutton	1	1

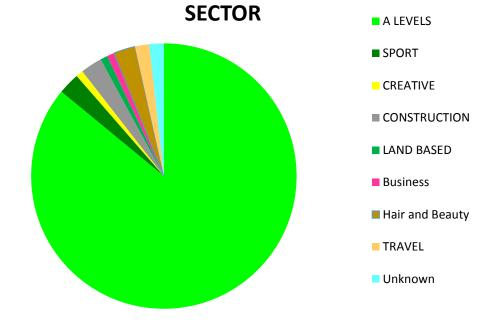


■ TSCA ■ WNC

#### **SECTOR**

Sector Data was not collected for all students – this is a development poin

SECTOR	NUMBER	%
A LEVELS	98	86
SPORT	3	3
CREATIVE	1	1
CONSTRUCTION	3	3
LAND BASED	1	1
Business	1	1
Hair and Beauty	3	3
TRAVEL	2	1
Unknown	2	1



## **SECTOR BY LEVEL**

Level Data was not collected for all students – this is a development point for the future.

SECTOR	LEVEL 1		LEVEL 2		LEVEL 3	
	NUMBER	%	NUMBER	%	NUMBER	%
SPORT					3	
CREATIVE	1					
LAND BASED					1	
CONSTRUCTION			3			
BUSINESS					1	
A LEVEL						
HAIR			3			
TRAVEL			2			
OTHER			1		1	



- 62% (177) of students in Y11 achieved a strong pass 4+ (A\* C) inc English & Maths. At least 106 students went on to a Level 3 course. Not all level and sector was collected for each student./ This is a development point for the future. (<a href="https://www.compare-school-performance.service.gov.uk">https://www.compare-school-performance.service.gov.uk</a>)
- There is a very wide "spread" of different post 16 providers being chosen at Samworth Academy. This demonstrates a commitment to relationships with a range of post 16 providers.
- A levels are the most popular choice post-16 with 86% (99) of students continuing to study this mode. This is much higher than in other schools that CareersInc works with (typically 40-60%)

# Staying in education or entering employment



