# *iConverter*<sup>®</sup>

# iConverter GX/TM

#### 10/100/1000BASE-T UTP to 1000BASE-X Media Converter and Network Interface Device

The *iConverter* GX/TM conforms to the Ethernet in the First Mile (EFM) standards to support Fiber-to-the-X Metropolitan and Enterprise LAN networks. The GX/TM provides intelligent, securely managed service demarcation at the customer premises, offering Quality of Service capabilities. The GX/TM features built-in Operations, Administration and Maintenance (OAM) management with comprehensive monitoring, fault detection and provisioning.

The GX/TM is available as a compact standalone unit or as a chassis plug-in module. The hot-swappable GX/TM plug-in module can be mounted in a 19 or 5-Module chassis with any combination of redundant AC and DC power supplies. It can also be mounted in a 2-Module AC or DC powered chassis, or in a 1-Module chassis with AC or DC power input.

The plug-in module can manage other modules in the same chassis and operate as a managed 10/100/1000 media converter. It features two Ethernet backplane ports for connectivity to adjacent modules in a chassis for multi-port and multi-service configurations.

The standalone GX/TM is available as a tabletop or wall-mount unit. The tabletop model can be DIN-rail mounted using an optional DIN-rail mounting kit. Both the tabletop and the wall-mount models are DC powered and are available with an external AC/DC power adapter or a terminal connector for DC power. The GX/TM standalone unit combines management capability with a compact chassis for deployment at the demarcation point.



The *iConverter* Multi-Service Platform consists of Network Interface Devices, T1/E1 multiplexers, CWDM multiplexers and managed media converters that combine to deliver Carrier Ethernet and TDM services over fiber or CWDM wavelengths. This flexible architecture supports a wide variety of configurations for scalable and reliable fiber connectivity in Service Provider and Enterprise networks.

*iConverter* GX/TM modules are not supported in future software releases and are not recommended for new designs or deployments.



## **KEY FEATURES**

- Carrier-Grade optical Ethernet Network Interface Device
- Integrated SNMPv1, SNMPv2c, SNMPv3 and IP-less 802.3ah management
- 802.3ah Link OAM for performance monitoring, early fault detection and dying-gasp
- 802.1Q VLAN for E-Line and E-LAN services
- Quality of Service for Voice/Data/Video over Ethernet
- Port MIB statistics and optical performance statistics to support Service Level Agreements
- Port Access Control for enhanced security
- Configurable Link Fault Propagation modes
- Small Form Pluggable (SFP) transceivers with Optical Statistics for standard or CWDM applications
- Fixed-fiber connectors available for multimode and single-mode dual fiber and single-mode single-fiber
- UTP auto-crossover and auto-negotiation of data rate, duplex modes and pause capabilities
- Commercial (0 to 50°C), wide (-40°C) and extended (-40° to 75°C) temperature ranges
- NEBS Compliant
- Lifetime Warranty and free 24/7 Technical Support



## ADVANCED FEATURES

#### **Fiber Port Options**

GX/TM models with fixed-fiber connectors are available with multimode dual fiber, single-mode dual fiber and single-mode single-fiber options. They support ST, SC, LC and MT-RJ connectors with distances up to 550m over MM fiber, 140km over SM fiber and 40km over SF. The GX/TM Small Form Pluggable (SFP) model supports a wide variety of SFP transceivers available in 20nm increments from 1270nm to 1610nm to support FTTX and CWDM applications.

#### **Link Modes**

The GX/TM features multiple, user-selectable link fault detection modes, including Link Fault Propagation, Remote Fault Detection and Symmetrical Fault Detection. These Link Modes provide rapid fault detection and isolation by monitoring the state of the cabling hardware, and operate independently of the network management.

#### Tag VLAN, Port VLAN and QoS

The *iConverter* GX/TM supports the IEEE 802.1Q Virtual Local Area Network (VLAN) packet tagging and untagging and the 802.1p Quality of Service priority standards.

GX/TM VLAN tunneling technology enables service providers to offer their customers E-Line and E-LAN services via Ethernet Virtual Channel (EVC), which connect business locations across town and make their networks appear to be on the same local network. VLAN technology transparently transports customer network traffic across the service provider network, and isolates it from other customer traffic and the service provider management traffic.

GX/TM Port VLAN enables the ability to specify and restrict traffic flow between the fiber, UTP, backplane and management ports.

The 802.1p prioritization standard enables delivery of Quality of Service (QoS) to high-priority, real-time applications such as voice and video over Ethernet.

#### **Port Access Control**

The GX/TM features Port Access Control which blocks user service while maintaining the network link. Port Access Control enables the service provider to control user access while maintaining port configuration for easy disabling or enabling of customer service. Port Access Control provides enterprise administrators the capability to improve network security by controlling port access when the port is not in use.

#### **Port Statistics and Optical Performance Statistics**

The GX/TM supports reporting of utilization, port and optical performance statistics. Port statistics are available for 38 different variables for the UTP and fiber ports. Additionally, full optical performance statistics are available on SFP fiber transceivers with a digital diagnostic bus.

Port and optical performance statistics reporting provides the ability to monitor customer bandwidth utilization, network performance and the link signal quality for each individual port.

#### IEEE 802.3ah Operations, Administration, and Maintenance

The GX/TM supports the IEEE 802.3ah OAM standard, including Fault Detection, Performance Monitoring and Remote Loopback.

#### **Fault Detection**

The GX/TM detects and indicates link failures, dying gasp and other critical events.

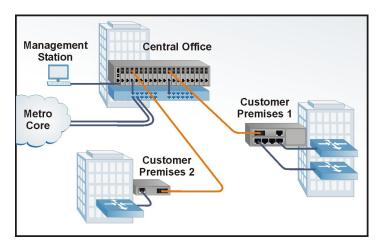
#### **Performance Monitoring**

802.3ah Performance Monitoring tools are used for the detection and notification of link performance (quality) faults. Ethernet data performance can deteriorate slowly before disrupting service, and the GX/TM allows the setting of error-per-second thresholds. Once the pre-set error threshold is exceeded, an event notification is generated that provides early indication of a problem that may be resolved prior to loss of service.

#### Remote Loopback

Remote Loopback is used for fault localization and link performance testing. When a GX/TM port is in loopback mode, all received service traffic is looped back and transmitted back unaltered. The statistics from the GX/TM port and the remote link partner can be compared for consistency.

# **METRO ETHERNET ACCESS**



At the Central Office, the GX/TM plug-in module is installed in a managed *iConverter* 19-Module chassis for high-density fiber distribution from UTP switch equipment. At Customer Premises 1, the GX/TM plug-in module is installed in a 2-Module chassis with an *iConverter* 4TxVT four-port switch module. The two modules share data via the Ethernet Backplane. This configuration functions as a remotely managed demarcation switch with a fiber uplink port to the network core and five copper ports that drop off Ethernet service. At Customer Premises 2, the GX/TM standalone NID provides a fiber uplink to a single copper port for intelligent demarcation of Ethernet services.

## MANAGEMENT SYSTEM

The GX/TM has integrated management, eliminating the cost and space required for external management hardware. The *iConverter* management system provides comprehensive remote configuration and performance monitoring. *iConverter* management reduces operational expenditures by keeping truck rolls to a minimum through remote provisioning, trap notification and loopback capabilities.

*iConverter* management is available out-of-band via IP-Less protocol using the 802.3ah OAM channel or Omnitron's Secure OAM channel, or in-band using SNMP or Telnet.

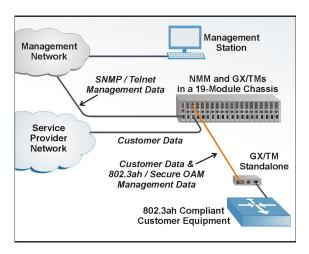
Management is accessed via Omnitron's *NetOutlook*® SNMP Network Management Software with an intuitive Graphical User Interface, or third party SNMP software. Telnet and CLI management interfaces are also supported, and utilize an easy to use, menu-driven interface. The CLI interface is accessed via a Serial Console Port, that provides local configuration and allows for firmware updates. Additionally, the port can be connected to a serial modem to provide an alternative remote management path.

#### **IP-Based Management**

The GX/TM can be managed through IP protocols, SNMPv1, SNMPv2c, SNMPv3 and Telnet. The IP address of the GX/TM can be user-defined or resolved through the DHCP host on the network. The IP protocols for management access can be enabled or disabled individually or as a group. Access to the management is protected by password authentication. SMNPv3 strengthens secure access to devices by a combination of authenticating and encrypting packets over the network. Management VLAN can also be defined to separate management traffic from customer traffic.

#### 802.3ah and Secure OAM Management Channels

When utilizing a Remote OAM management channel (Secure IP-less or 802.3ah), the NID at the Customer Premises is securely managed by its fiber link partner located at the Central Office or Point of Presence. The management network IP address is not available to the customer network and is isolated by the *iConverter* Network Management Module (NMM) in the 19- Module Chassis at the Central Office.

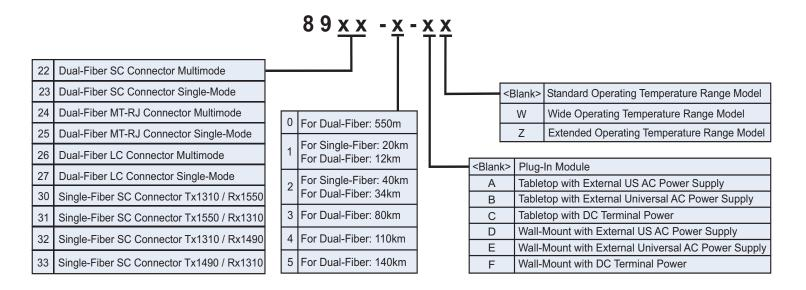


A management processor on the GX/TM in the 19-Module Chassis isolates the encrypted management data from the customer data and communicates with the NMM via a separate management backplane bus. Management traffic on the user data lines is IP-less and carried on a securely encrypted data channel to protect the management from unauthorized access. The chassis at the Central Office requires only a single IP address to manage itself and all of the connected remote chassis managed by the Remote OAM channel. This is the ideal configuration for networks that separate secure management traffic from the service (customer) traffic on different networks, or when management IP addresses are at a premium.

## **SPECIFICATIONS**

Description	10/100BASE-T UTP to 100BASE-FX Fiber Media Converter and Network Interface Device								
Protocols	10BASE-T, 100BASE-TX, 100BASE-FX with 1536 bytes max. frame size								
UTP Cable	EIA/TIA 568A/B, Category 5 and higher								
Fiber Cables	Multimode: 50/125, 62.5/125, 100/140μm Single-mode: 9/125μm								
Serial Cable	RS-232, 22 to 24 AWG, 12 to 50 pF/ft.								
UTP Connector	RJ-45								
Fiber Connectors SFP: Dual Fiber: Single-Fiber:	LC SC, ST, LC, MT-RJ SC								
Serial Connector	Mini DIN-6 female, mini DIN-6 male to DB-9 female adapter included								
Controls	DIP-Switches and LEDs								
DC Power	Plug-In Module: 1.0A @ 3.3VDC Standalone: 8-15VDC, 0.6A @ 9VDC								
DC Power Connector	Plug-In: Power supplied by backplane Standalone: 2.5mm Barrel Connector or Field-wireable Terminal Connector								
AC Power Adapter [US]	Plug-In Module: N/A Standalone: 100-120VAC/60Hz 0.07A @ 120VAC								
AC Power Adapter [Universal]	Plug-In Module: N/A Standalone: 100-240VAC/50-60Hz 0.07A @ 120VAC								
Dimensions	Plug-in Module: W:0.85" x D:4.5" x H:2.8" Standalone: W:3.1" x D:4.8" x H:1.0" Wallmount: W:3.8" x D:4.8" x H:1.0"								
Weight without power adapter	Plug-In Module: 8oz. Standalone: 1 lb.								
Weight with power adapter	Plug-In Module: N/A Standalone: 1.5 lb.								
Compliance	UL, CE, FCC Class A, MEF 9								
IP-Based Management	Telnet; SNMPv1, SNMPv2c, SNMPv3								
Temperature	Standard Operating: 0 to 50° C Wide Operating: -40 to 60° C Storage: -40 to 80° C								
Humidity	5% to 95% (non-condensing)								
Altitude	-100m to 4000m (Operational)								
MTBF (Hours)	Plug-In Module: 600,000 Standalone without Power Adapter: 600,000 Standalone With Power Adapter: 250,000								

## ORDERING INFORMATION



Fiber Type / Dual Fiber or Single-Fiber	Distance .	Connector Types			Tx Lambda	Rx Lambda	Min. Tx Power	Max. Tx Power	Min. Rx Sense	Max. Rx Power	Link	
		sc	MT-RJ	LC	SFP	[nm]	[nm]	[dBm]	[dBm]	[dBm]	[dBm]	Budget
SFP	=	-	1	•	8939-0	-	ı	=	-	-	-	-
MM/DF	220/550m	8922-0	8924-0	8926-0	-	850	850	-10	-4	-17	-3	7
SM/DF	12km	8923-1	8925-1	8927-1	-	1310	1310	-9.5	-3	-19.5	-3	10
SM/DF	34km	8923-2		8927-2	-	1310	1310	-5	0	-23	-3*	18
SM/DF	80km	8923-3		8927-3	-	1550	1550	-5	0	-23	-3*	18
SM/DF	110km	8923-4		8927-4		1550	1550	0	5	-24	-3**	24
SM/DF	140km	8923-5	-	8927-5		1550	1550	2	5	-28	-8***	30
SM/SF	20km	8930-1	-	-	-	1310	1550	-9.5	-3	-20	-3	10.5
SM/SF	40km	8930-2		•	-	1310	1550	-3	0	-20	-3*	17
SM/SF	20km	8931-1		-	-	1550	1310	-9.5	-3	-20	-3	10.5
SM/SF	40km	8931-2	-	-	-	1550	1310	-3	0	-20	-3*	17
SM/SF	20km	8932-1	-			1310	1490	-9.5	-3	-20	-3	10.5
SM/SF	20km	8933-1	-			1490	1310	-9.5	-3	-20	-3	10.5

When using single-fiber (SF) media converter models, the Tx wavelength on one end has to match the Rx wavelength on the other. \*A minimum of 3dB of attenuation is required for these models.

When ordering a Wide Temperature model, add a "W" to the end of the part number, and when ordering an Extended Temperature model, add a "Z" to the end of the part number (see chart above).

© 2010 Omnitron Systems Technology, Inc. All rights reserved. iConverter and NetOutlook are Registered Trademarks of Omnitron Systems Technology, Inc. Trademarks are owned by their respective companies. Specifications are subject to change without notice.

091-18920-001J 9/10



<sup>\*\*</sup>A minimum of 8dB of attenuation is required for this model.

<sup>\*\*\*</sup>A minimum of 13dB of attenuation is required for this model.