Welcome to



An Introduction and Guide

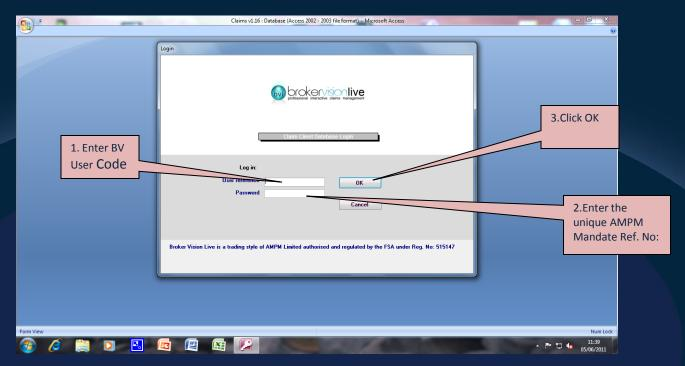




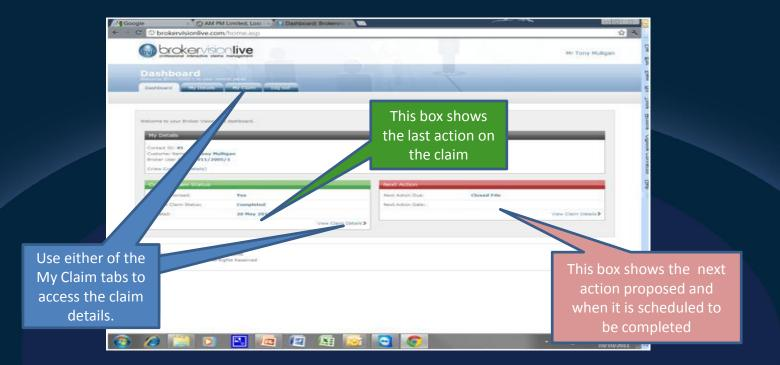
The FREE simple to use database system developed by Public Loss Adjusters to administer domestic and commercial claims.

This allows YOU the opportunity to answer all YOUR client's queries, in real time with accurate information updated every 24 hours

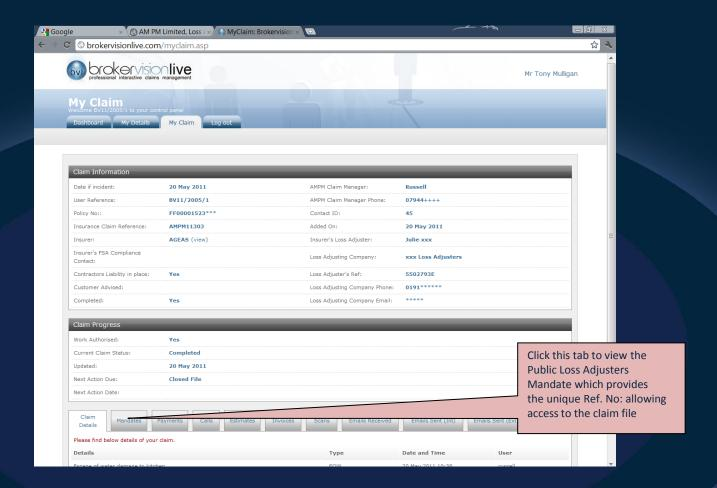




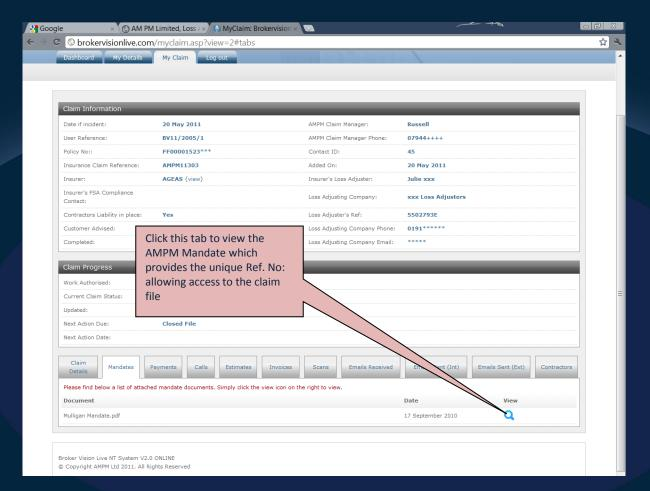
- This is the log on screen which is accessed via the direct Broker Vision Live link on the Public Loss Adjusters website (www.publiclossadjusters.com) and allows you secure access to the 24 hour updated copy of the Public Loss Adjusters Claims database.
- You must enter the unique BV User reference allocated to you followed by the password for the specific claim you wish to view.
- This password is always the Public Loss Adjusters mandate number printed on the top right of the client authorisation mandate signed by the policyholder at the time of a claim event.
- This provides you and/or your client with a unique security access point. Immediately following the appointment by your client and the signing of the mandate, Public Loss Adjusters will advise the insurer of their appointment and will copy you with the confirmation providing you with the mandate number (Password).
- Having entered the above information Click OK to open Broker Vision Live.



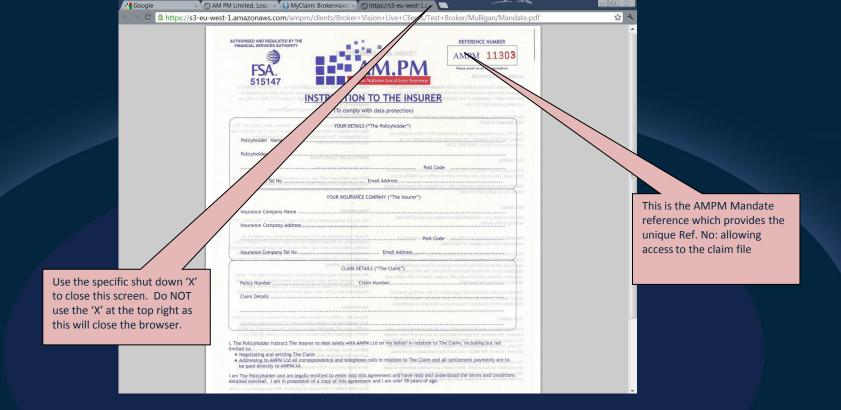
- The first thing you will see is the 'Progress/Outstanding Actions' screen which allows you to instantly answer the two most common queries from YOUR Customer the Policyholder.
- This gives you an opportunity to provide accurate and up to date information on the progress of the claim without the need to telephone or email the insurers or their representatives, saving you valuable time.
- To view any aspect of the claim in detail Click the My Claim Tab either at the top or the link in the lower right corner of the green section.



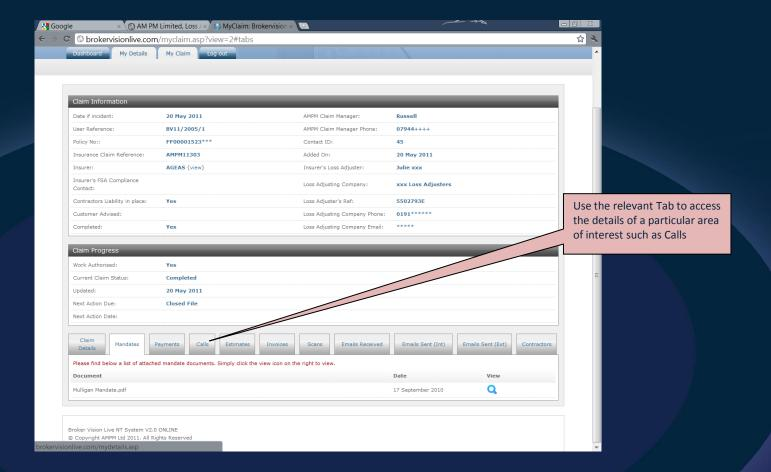
- As you can see the Policyholders information is shown with a number of information tabs below.
- Each one shows the details and/or copies of the relevant information with the date the action was updated if applicable.
- For example if you or the insurer needs to see the mandated authority for Public Loss Adjusters to act on the Policyholders behalf click the tab Mandates and the relevant screen opens instantly.



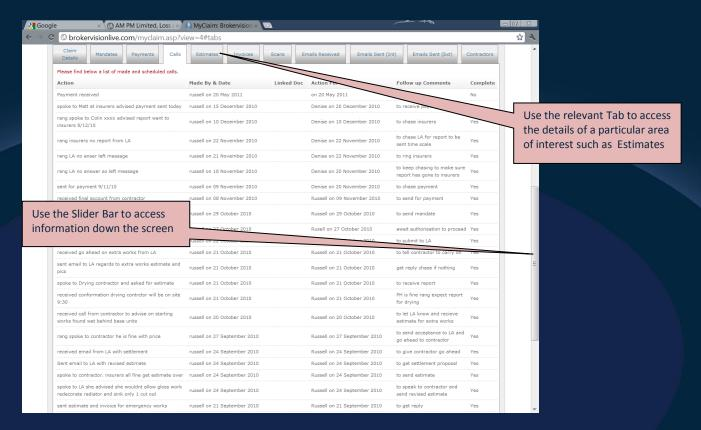
 When the relevant screen opens if you now click on the small 'View Icon' at the right hand side of the entry it will open the actual copy of the Mandate.



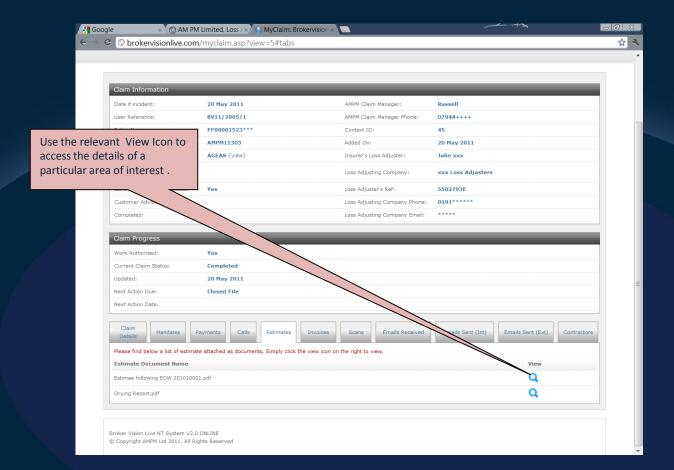
- You can scroll through the document to read it and if you look at the reference number at the top
 right the number shown is and will always be the password for you to see the particular claim
 details.
- Click the shut down X on the specific tap at the top of the file and the file closes.
- This will return you to the main claim screen. You can now view any other items simply by clicking on the Tab which corresponds with the area you wish to view.



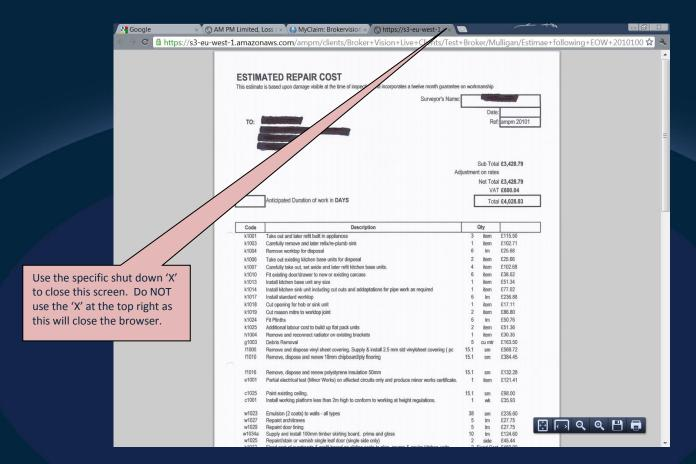
- For example, if you want to monitor the calls made click the Calls Tab and the screen shows the call logs with the latest call at the top.
- This will take you instantly to the call log screen showing ALL calls made on this specific claim with details of each call.



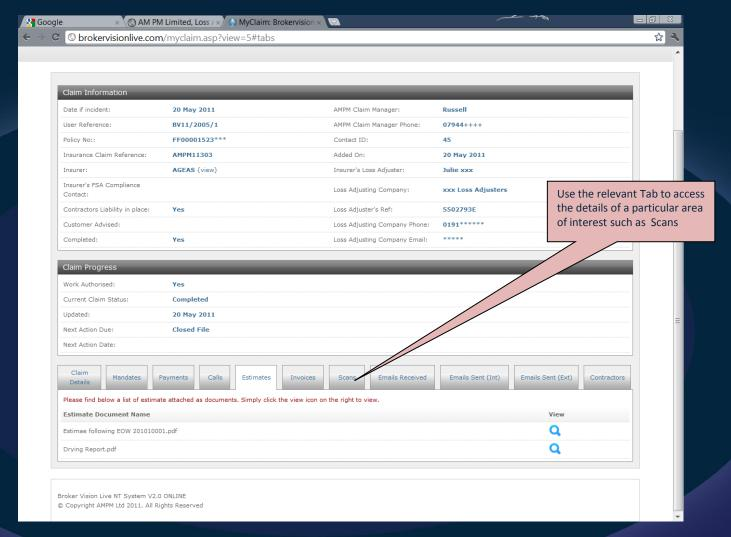
- In this specimen claim you can see the actual calls made in the order they were made, with an easy to follow sequence of events providing you with a reasonable insight into the progress allowing you to follow the claim from cradle to grave.
- Use the slider bar at the right hand side to scroll down the page for older call details.
- By using any of the other 'Tabs' the detailed information is available relevant to that section.
- In the Estimate section of this particular case there were 2 items, again by clicking on the view icon at the right of a particular event you can see the actual document.



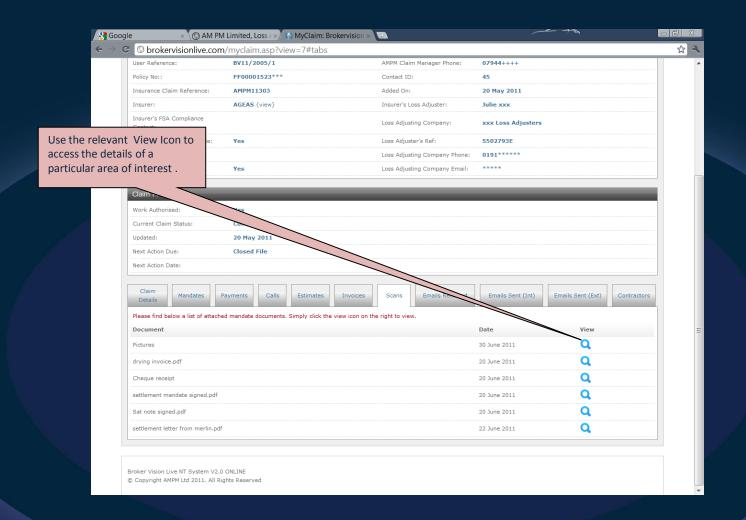
- Again by using the View Icon the actual document is shown allowing you to see all of the details and be fully up to date with the current situation allowing YOU to be able to answer any queries YOUR customer asks with authority and accuracy.
- This maintains the professional relationship between you and your customer and leads to retention of business and greatly reduced complaints.



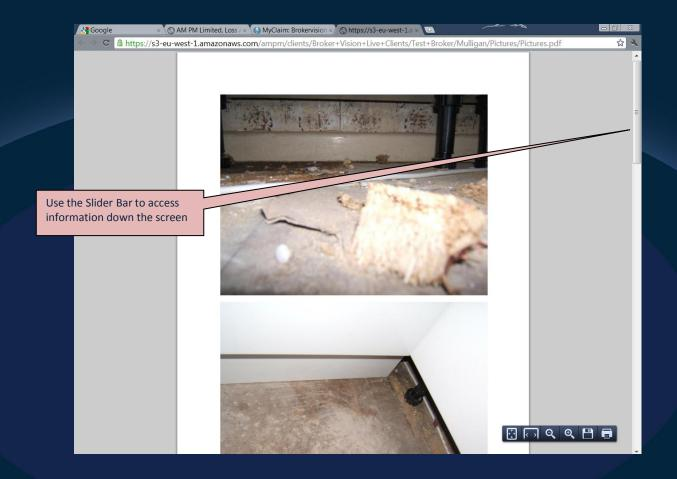
- By scrolling down the actual document you can see any/all information and answer any queries with full authority.
- Total transparency is available as there is full disclosure and Public Loss Adjusters are of the opinion that the Policyholder has a right to see any/all aspects of their claim.
- Again to close this screen use the specific 'X' on the relevant tab at the top of the screen.



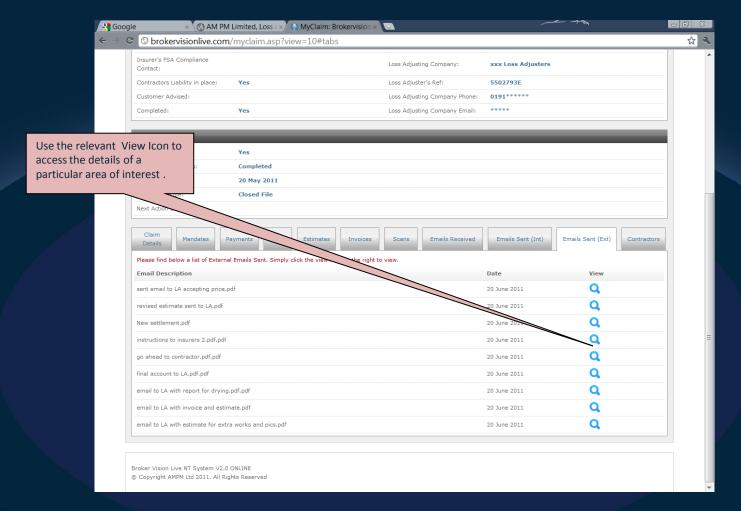
 If you wish you can even see the pictures of the damage by clicking on to the Scans Tab and then the relevant document as shown below opens and the actual photos can be viewed.



 You are able to see any of the documents or pictures simply by clicking the relevant View Icon at the right of the particular item you wish to view



 You are able to see all of the pictures simply by using the scroll bar at the right hand side of the particular item you wish to view



- If you need to review any communication between Public Loss Adjusters and any of the various parties simply click on the relevant Tab.
- All emails and related communications are also fully recorded providing in depth information on how the claim is progressing and the various details regarding the claim are all shown
- Again by using the view icon at the side any email can be viewed



- Remember everything is visible with full transparency, something which is exclusive to Broker Vision Live.
- That concludes the brief tour of what information Broker Vision Live can provide YOU, the broker, enabling you to answer YOUR clients queries with accurate and up to date information when they need it.
- Thank you for looking at Broker Vision Live if you would like to arrange a personal demonstration and be able to use the FREE service please call

08000 434 999

and Public Loss Adjusters will make an appointment for one of their Broker Vision Live co-ordinators to make a presentation to you and initiate your access to the FREE service.