2330 Presidential Drive, Durham, NC 27703

COMING SOON 55,590 SF Flex Space



## **NOW PRE-LEASING FLEX SPACE**FIRST QUARTER 2020 ANTICIPATED DELIVERY

- From 3,400 55,590 Square Feet
- Numerous restaurants within walking distance
- Close proximity to RDU airport & Research Triangle Park

- Convenient to Durham Freeway, I-40 and I-540
- Sprinklered
- Docks & Drive-Ins
- Possible uses include: service, distribution, & life sciences

# BPG Management Company - NC, LLC

#### For more information, please contact:

Mike Green 919-601-3548 MGreen@BPGManagementNC.com **Ken Pennington, SIOR, CCIM** 919-601-3578 KPennington@BPGManagementNC.com

Colton Clifton
919-534-6805
CClifton@BPGManagementNC.com

2330 Presidential Drive, Durham, NC 27703

# PRE-LEASING Flex Space



#### **BUILDING FEATURES**

**Building Size:** 55,590 sf **Column Spacing:** 31'5"x36'

Ceiling Height to joist to deck: 22' to joist & 24' to deck

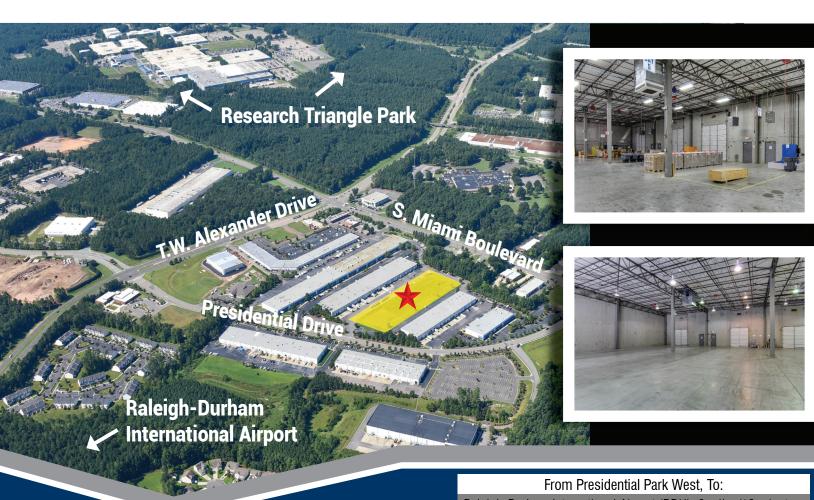
**Parking:** 2.3 per 1,000 sf

Fire Protection: Wet system

Electrical Service: 3 phase 120/20 volt - Duke Energy

supplies 300/500 KVA

Floor Thickness: 5"



BPG Management Company - NC, LLC

Raleigh-Durham International Airport (RDU): 8 miles/12 minutes

Research Triangle Park (RTP): 1 mile/2 minutes

Brier Creek Shopping Center: 4.5 miles/9 minutes

Durham Freeway (Highway 147): 1.5 miles/4 minutes

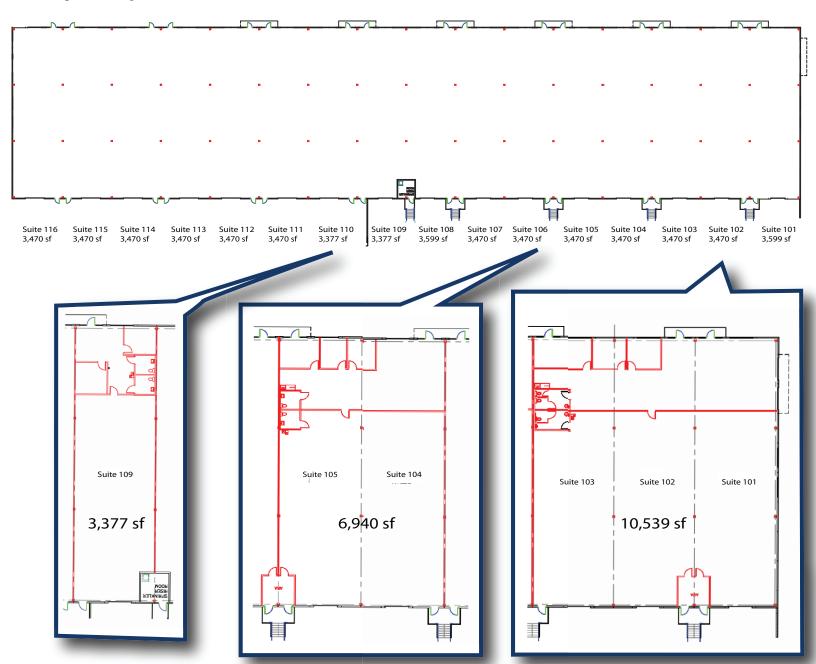
Interstate 40: 4.5 miles/8 minutes

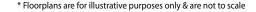
Interstate 540: 4.5 miles/8 minutes

2330 Presidential Drive, Durham, NC 27703

## COMING SOON 55,590 SF Flex Space

#### Floorplan layout







2330 Presidential Drive, Durham, NC 27703

## COMING SOON 55,590 SF Flex Space

Demographics	1 Mile	3 Miles	5 Miles
2019 Population	1,555	30,659	115,918
Households	579	12,993	49,043
Average Age	34.90	35.80	36.20



BPG Management Company - NC, LLC