Global Palm Resources Holdings Limited Interim Performance Presentation for Half Year Ended 30 June 2021



Disclaimer

This presentation has been prepared by Global Palm Resources Holdings Limited ("Company") for informational purposes, and may contain projections and forward-looking statements that reflect the Company's current views with respect to future events and financial performance. These views are based on current assumptions which are subject to various risks and which may change over time. No assurance can be given that future events will occur, that projections will be achieved, or that the Company's assumptions are correct.

The information is current only as of its date and shall not, under any circumstances, create any implication that the information contained therein is correct as of any time subsequent to the date thereof or that there has been no change in the financial condition or affairs of the Company since such date. Opinions expressed herein reflect the judgement of the Company as of the date of this presentation and may be subject to change. This presentation may be updated from time to time and there is no undertaking by the Company to post any such amendments or supplements on this presentation.

The Company will not be responsible for any consequences resulting from the use of this presentation as well as the reliance upon any opinion or statement contained herein or for any omission.

Corporate Profile



Plantation (Cultivation)

In West Kalimantan, East Kalimantan and Central Sulawesi, Indonesia

Total land bank:

- 38,406 ha (Nucleus)
- 4,943 (Plasma)

Total cultivated land:

- 10,666 ha (Nucleus)
- 5,331 ha (Plasma)

Mature and immature area (Nucleus and Plasma)

- 13,976 ha (Mature) (1)
- 2,021 ha (Immature)

Avg FFB yield: 7.4 tonnes/ha (Nucleus

only)

Licenses held by Nucleus:

HGU: 17,010 ha

IUP license: 17,936 ha Location license: 3,460 ha

(1) Mature: Oil palms > 3 years old

Corporate Profile

Mill (FFB Processing)	Products	Expansion
Process Fresh Fruit Bunches (FFB) harvested from Nucleus; purchased from Plasma farmers and from other nearby plantations FFB processing capability:	Crude Palm Oil (CPO) Customers: Indonesian palm oil refineries and palm oil bulking facilities; commodity traders 1H2021: - 19,650 tonnes processed	The Group has successfully completed the acquisition of PT Bumi Raya Agro in 2019, which holds IUP to approximately 10,221 ha of oil palm plantation. The location is in North Morowali, Central Sulawesi.
-60 tonnes/hr -360,000 tonnes/yr -1H2021: 88,307 tonnes processed	 - 20,010 tonnes sold Palm Kernel (PK) Customers: Indonesian palm kernel processing plants 1H2021: - 3,262 tonnes processed - 3,013 tonnes sold Fresh Fruit Bunches (FFB) Customers: Indonesian palm oil mills 1H2021: 	The Company has also successfully completed the acquisition of PT Cemaru in 2H2020, an Indonesian-incorporated company which holds Hak Guna Usaha to approximately 5,618 ha of oil palm plantation land in the Landak Regency in West Kalimantan.

Corporate Milestones

2010

Successfully listed on the Main Board of the Singapore Exchange in April; and became a member of the Roundtable of Sustainable Palm Oil in May

2012

Obtained a land location permit for 7,170 ha of land in Muara Lesan Village and Lesan Dayak Village, both located in Berau Regency, East Kalimantan, Indonesia

2013

Obtained
Environmental
Impact Assessment
(AMBAL) approval
for 7,170 ha of land in
Muara Lesan Village
and Lesan Dayak
Village, both located
in Berau Regency,
East Kalimantan,
Indonesia

2014

Obtained a land location permit for land in sub-districts of Ngabang and Jelimpo, both located in Landak Regency, West Kalimantan, Indonesia

Corporate Milestones

2016

- Successfully cleared approximately 1,009 ha of our matured plantation of over 24 years for replanting
- Replanted 821 ha

2017

- Successfully cleared approximately 619 ha of our matured plantation of over 23 years for replanting
- Replanted 674 ha

2018

- Successfully cleared approximately 840 ha of our matured plantation of over 22 years for replanting
- Replanted 751 ha
- Entered into conditional sale and purchase agreements with the shareholders of PT Bumi Raya Agro, to acquire 95% of its issued and paid-up capital. PT Bumi Raya Agro is principally engaged in the business of oil palm plantation and holds a location permit of 10,100 ha of oil palm plantation, located in North Morowali, Central Sulawesi
- Obtained plantation permit ('Ijin Usaha Perkebunan'; IUP) for 7,170 ha of land in Muara Lesan Village and Lesan Dayak Village, both located in Berau Regency, East Kalimantan, Indonesia. The IUP grants the holder the right to establish an oil palm plantation within a defined area

Corporate Milestones

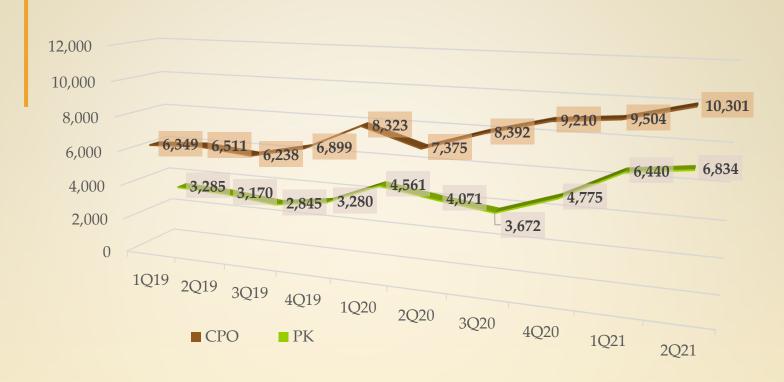
2019

- Successfully completed the acquisition of PT Bumi Raya Agro. Total land bank at 35,157 ha as at 31 December 2019

2020

- Successfully completed the acquisition of PT Cemaru Lestari. Total land bank at 38,661 ha as at 31 December 2020

Average Selling Prices (Rp/Kg)



• We expect CPO prices to be volatile given the uncertainty of the global economy due to the COVID-19 virus and abnormal weather's impact on market dynamics

Executive Summary – 1H2021

Financial performance

- Revenue increased 79% from Rp138.3 billion in 1H2020 to Rp248.0 billion in 1H2021
- Gross profit increased 349% from Rp16.3 billion in 1H2020 to Rp73.2 billion in 1H2021
- Gross profit margin increased 17.7% point from 11.8% in 1H2020 to 29.5% in 1H2021

Production statistics

- FFB processed increased 27% from 69,595 tonnes in 1H2020 to 88,307 tonnes in 1H2021
- FFB yield improved from 6.0 tonnes/ha in 1H2020 to 7.4 tonnes/ha in 1H2021
- CPO production increased 27% from 15,488 tonnes in 1H2020 to 19,650 tonnes in 1H2021
- PK production increased 31% from 2,495 tonnes in 1H2020 to 3,262 tonnes in 1H2021
- CPO extraction rate remained stable at 22.25% in both 1H2020 and 1H2021
- PK extraction rate improved 0.1% point from 3.59% in 1H2020 to 3.69% in 1H2021

Plantation

- 87.4% of our palm (nucleus and plasma) in mature production stage
- 27,352 ha available for future cultivation (nucleus and plasma)

To expand our operations via organic growth and acquisitions

Income Statement Highlights

Indonesian Rupiah (Billions)	1H2021	1H2020	Var %
Revenue	248.0	138.3	+79
Gross profit	73.2	16.3	+349
Profit/(loss) before tax	45.4	(4.6)	n.m.
Net profit/(loss) for the period	44.3	(4.8)	n.m.
Profit/(loss) attributable to shareholders	41.9	(4.5)	n.m.
EBITDA	63.2	2.4	+2559
Gross profit margin (%)	29.5	11.8	+17.7% pts
Net profit/(loss) margin (%)	18.0	(3.4)	n.m.
EBITDA margin (%)	25.5	1.7	+23.8% pts

n.m.: not meaningful

Segment Review

	1H2021	1H2020	Var %
Sales volume (tonnes)			
СРО	20,010	16,006	+25
Palm kernels	3,013	2,894	+4
Fresh fruit bunches	14,389	-	+100
Ave. Selling Price (Rp/kg)			
СРО	9,903	7,849	+26
Palm kernels	6,624	4,391	+51
Fresh fruit bunches	2,079	Not applicable	Not applicable
Revenue (Rp' billion)			
СРО	198.1	125.6	+58
Palm kernels	20.0	12.7	+57
Fresh fruit bunches	29.9	-	+100

Financial Position Highlights

Indonesian Rupiah (Billions)	30 Jun 21	31 Dec 20	Var (%)
Total assets	925.8	879.8	+5
Total liabilities	(133.7)	(134.5)	(1)
Current ratio (times)	6.2	5.1	+22
Net Gearing (%)	0.00%	0.01%	(0.01% pts)

Cash Flow Statement Highlights

_		
Indonesian Rupiah (Billions)	1H2021	1H2020
Net cash generated from operating activities	49.7	(21.9)
Net cash used in investing activities	(19.2)	(16.8)
Net cash used in financing activities	(2.1)	(0.9)
Cash on hand and in banks at the beginning of the period	173.9	263.1
Effects of currency translation on cash and cash equivalents	2.6	1.5
Cash on hand and in banks at the end of the period	204.8	225.0
Net change in cash on hand and in banks	28.4	(39.6)

Production Highlights



Production Output

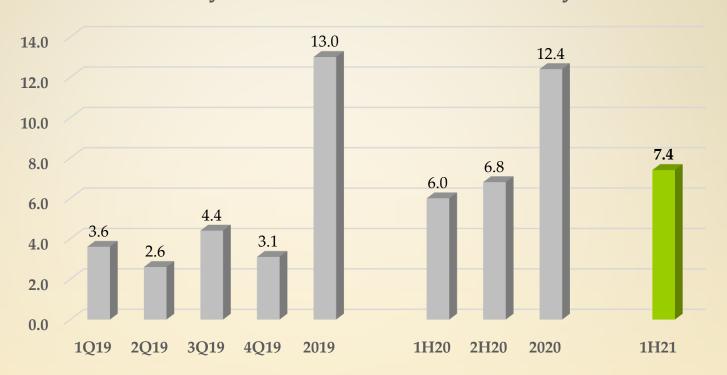
FFB produced ('000 tonnes) – Nucleus only



^{*}FFB produced from 2019 to 1H2020 exclude production from PT Cemaru, which was only acquired by the Group in 2H2020

Production Output

FFB yield (tonnes/ha) - Nucleus only

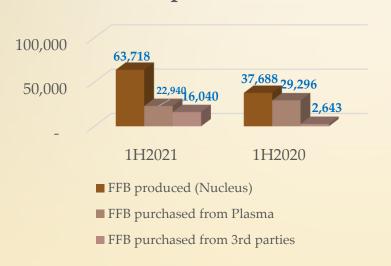


^{*}FFB yield from 2019 to 1H2020 exclude yield from PT Cemaru, which was only acquired by the Group in 2H2020

Production Statistics

Production Output (Tonnes)	1H2021	1H2020	Var %
СРО	19,650	15,488	+27
Palm kernels	3,262	2,495	+31

FFB Output (Tonnes)



Extraction rates



^{*}FFB output in 1H2020 excludes output from PT Cemaru, which was only acquired by the Group in 2H2020

Plantation Statistics



Plantation Statistics

	1H2021	% of total	1H2020	% of total
Total Planted Area (ha) – Nucleus and Plasma	15,997	100%	13,415	100%
Mature	13,976	87.4%	10,759	80.2%
Immature	2,021	12.6%	2,656	19.8%

• Total land bank 43,349 ha (nucleus and plasma)

• HGU: 21,697 ha

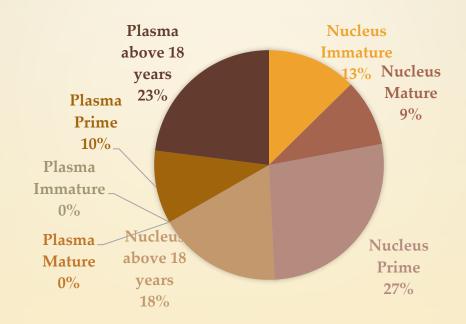
• IUP license: 18,192 ha

• Location license: 3,460 ha

• 27,352 ha available for future cultivation (nucleus and plasma)

Age Profile @ 30 June 2021

Area cultivated	First 3 years (Immature)	4 - 6 years (Mature)	7 - 18 years (Prime)	Above 18 years	Total
Nucleus (ha)	2,021	1,495	4,348	2,802	10,666
Plasma (ha)	0	0	1,651	3,680	5,331
Total (ha)	2,021	1,495	5,999	6,482	15,997
% of cultivated area	12.6%	9.4%	37.5%	40.5%	100.0%



Industry Outlook and Business Strategies



Strategies And Future Plans

Expansion

Develop uncultivated land bank

- Land location permit obtained for 3,460 ha of land in sub-districts of Ngabang and Jelimpo, both located in Landak Regency, West Kalimantan
- IUP obtained for 10,221 ha of land in North Morowali, Central Sulawesi
- Projected to replant 1,000 ha per year

Optimisation

Co-Composting plant

 Yielding cost savings from use of organic compost fertilisers from our plantation's EFB and POME

Increase yield

- From plantation
- From clearing of matured oil palm trees which are not optimized in producing fruit and replanting with newer seedlings
- From mill

Continue to exercise prudence in expenditures

Thank you