



ENHANCE THE VALUE & BEAUTY OF YOUR home

Timber Windows has developed the country's finest network of specialist, local showrooms dedicated to the supply and installation of beautiful timber windows and doors.

WE ARE PASSIONATE ABOUT WOOD AND SINCE OUR LAUNCH OVER FIFTEEN YEARS AGO, OUR SUITE OF PRODUCTS HAS LED THE MARKET IN THE BREADTH OF APPLICATION, UNIQUENESS OF DESIGN, QUALITY OF CONSTRUCTION AND PERFORMANCE IN USE.

Attention to detail is a hallmark we are proud of. Our collection has been carefully and sensitively tailored to complement the English home whether you live in a period villa, a barn conversion or a more modern property in need of contemporary flair. Unlike timber windows of old, our products will not twist, will not rot and require very little maintenance. High levels of insulation and security ensure there is no need to sacrifice beauty for comfort.

The Timber Windows service is delivered with care by knowledgeable local specialists whose reputation is built on providing an attentive service from initial enquiry to the completion of your project. Our local showrooms provide the perfect environment to browse the many options available, with expert guidance on hand to help you make an informed decision.

Installing well-made, well-specified timber windows and doors can really enhance the value and beauty of your home. We look forward to working with you on your exciting project!





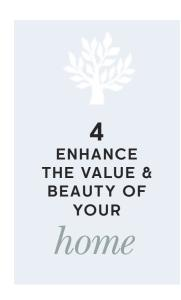






AWARD WINNING HAND-MADE TIMBER WINDOWS & DOORS

CONTENTS




THE REASSURANCE OF A local specialist



12
THE TIMBER
WINDOWS STORY





17
10 REASONS TO CHOOSE
TIMBER WINDOWS



18/49
Effortless
CASEMENT WINDOWS




50

Maximising

KERB APPEAL





84SIGHTLINES
Providing balance & visual impact



86A QUESTION of COLOUR
Decisions, decisions...!





116
TRADITIONAL
& CONTEMPORARY
Styles



118/145
Elegant
FRENCH DOORS





172/179

**
TIMBER WINDOWS

listed

180
HELPING
YOU TAKE
THE
Next steps...



Showrooms 1.Amersham

5.Cardiff

14.Esher

30.Lincoln

33.Olney 34.Oxford 35.Ripley

39.Tavistock 40.Tunbridge Wells 41.Wimbledon 42.Winchester 43.Woodbridge

THE REASSURANCE OF A local specialist







43 STUNNING SHOWROOMS NATIONWIDE

The Timber Windows service is delivered with care by knowledgeable local specialists whose reputation is built on providing an attentive service from initial enquiry to the completion of your project.

WHAT TO EXPECT

Our local showrooms provide the perfect environment to browse the many options available, with expert guidance on hand to help you make an informed decision.

2.Bournemouth 3.Blandford 4.Caterham 6.Carmarthen 7.Channel Islands 8.Cheltenham 9.Cirencester 10.Clifton (Bristol) 11.Colchester 12.Denbigh 13.Dulwich 15.Fornham (Bury St Edmunds) 16.Guildford 17.Harborne, Birmingham 18.Harrogate 19. Hartley Wintney 20.Heathfield 21.Henley on Thames 22.Hereford 23.Highgate 24.Honiton 25.Horndean 26.Horsham 27.Ingatestone 28.Knutsford 29.Leamington Spa 31.Moreton-in-Marsh 32.Nottingham 36.Salisbury 37.Sheffield 38.St. Albans

London

THE perfect environment to browse...









...with expert guidance on hand!

















THE TIMBER WINDOWS STORY

The original engineered timber windows \mathcal{E} doors – incredible innovation

At the start of the new century the founders of Timber Windows were confronted by a problem. They knew that discerning homeowners preferred timber windows & doors to cheaper plastic or aluminium alternatives, yet there were no timber products capable of delivering lasting performance.

Finding the answer took Timber Windows on a journey that turned the timber window & door industry on its head. Combining Scandinavian techniques with German engineering, the company introduced high quality products manufactured in engineered timber, a material never seen before in the UK.

This revolutionary approach enabled the development of an incredibly innovative range of timber windows & doors - and shaped the ongoing success of Timber Windows as a business. With beginnings in just a single high street shop, the network now spans more than forty beautiful showrooms, dedicated to transforming the homes of discerning owners across the country.









THE TIMBER WINDOWS

· PHILOSOPHY·

e feel there's a good chance, that if you're reading our brochure, you're already some way into your thought process about timber being the material of choice for your home's new windows and doors; however not all timber is equal, and we invite you to discover what makes Timber Windows stand out from the crowd.

From our founding moment to the present day and beyond, Timber Windows strives to make the best quality products possible. To do this, they must have a high degree of excellence, in terms of design, technical functionality, responsibility, durability and performance.

One of the strongest feelings that owners of characterful homes have, is the desire to do the right thing by their properties; we too recognise the importance of doing what's right and of historical consideration with an equal level of passion. As part of the architecture of a structure the significance of correct aesthetics and the appropriate design of windows and doors, cannot be overstated.

We take a dual-angled approach to our product range, letting both design and functionality carry equal weighting; with each influencing the other to achieve a superior finished range. Our core products have been perfected over time, all with improved engineering and security in mind. Simply put, our range now provides the basis for products that can be easily tailored to any type of home or style, are historically correct as well as being technically advanced.



Responsibility is the over-arching principle by which we operate, both in terms of the environment, the people we work with and the people we serve.

Through the creation of a high-quality product, with both longevity and durability, we are playing our part in ensuring that less resources are required to carry out the same purpose over time, and in turn pay respect to both the environment and our customers.



While it may not appear to be sound business sense, we want to make it as easy as possible for a customer to keep our products in their home for as long as possible.

At its very core, as a natural product, timber has repairability as a major benefit; accidents will always happen so it's reassuring to know that a timber product can be patched up and look as good as new, with no need for replacement, this is in contrast to the disposable nature of many man-made materials.

Extending the life of a product, reduces the need to buy more – buy better, buy less.

As further proof of this, our guarantees are industry leading – we stand by what we make now and, in the future, during their life

The way we view our customers, and the way we think they view themselves, is not as consumers of our products, rather as owners. There's a distinct difference – a consumer takes, uses, disposes and repeats, while an owner is empowered to take responsibility for our windows and doors, with a sense of pride.

Turning our attention to the sourcing of timber, our favoured option, and the one chosen by 80% of our customers is Redwood, derived from sustainably managed plantations in Northern Europe, backed by Forest Stewardship Council® (FSC®) certification (FSC - C124392). European Redwood is the timber used by British joiners of yesteryear, it has proven longevity, is knot-free and stable, and with our engineered processes, even stronger than ever.

continued overleaf...





 $continued \dots$

By the nature of a sustainable plantation, when trees are felled, new ones are always planted to replace those harvested. The cold climates in which they are nurtured, results in a slow growth that in turn means stronger, knot free timber with low moisture content. In fact, European forests are now growing by around 5,000 sq. km each year – these forests are crucial for the environment, removing Co2 from the atmosphere and locking it away.

We are also able to offer options of Meranti Hardwood and European Oak from sustainable sources.

The sourcing of our raw material and the processes through which it passes are of



great importance to another of our measures of high quality; low maintenance. We all know that maintenance is a chore no matter the nature of it, therefore routine cleaning and lubrication of certain

elements will stand you in good stead, and again our guarantees attest to the fact that we stand by our products.

As we've set out, our focus is on quality, while other factors that are important to us and our customers, include delivery in a timely manner and provision at a reasonable cost. Our price point and production lead time are reflective of our bespoke products, as well as the attention to detail that goes into everything we do. The materials used, the research, development and sourcing that happens in the background all contribute to delivering high quality products, with guaranteed longevity, which we ensure will exceed your expectations in every area.

ENGINEERED TIMBER TRADITIONAL WOOD

raditional wood is both beautiful and tactile. For many centuries it has been the material of choice for windows and doors throughout Britain and Europe. But traditional wood has innate problems - a natural tendency to expand and contract, and when wet, to warp in the direction of the grain resulting in windows and doors that twist and stick, causing frustration for homeowners.

Engineered, or multilayer timber, is an innovative solution that counteracts these issues. It is created by layering wood sections, with the grain of one section of wood layered in the opposing direction to the grain of its neighbour.

As wet wood has a tendency to warp in the direction of the grain, layering the wood in this way ensures that any movement caused by the absorption of moisture is evened out.

So engineered timber is stronger, longer lasting and resistant to the issues that affect traditional wood. Windows and doors made with engineered timber retain their strength and structure, ensuring that they remain a perfect fit, just as they did on the day they were installed.



Using engineered timber ensures that there is no warping or twisting, sticking or

rubbing, no matter how damp the prevailing atmospheric conditions. This makes it the perfect choice for every area of the UK - no matter how exposed the location.

Engineered timber is also far easier to work with. It can be used to meet the design specifications of complex windows and doors much more efficiently than solid wood, yet retaining all of its natural appeal. And whilst state of the art computer controlled machinery inevitably plays its part, all of our engineered timber windows and doors are hand finished before being subjected to rigorous quality control, with every aspect of the construction and glazing fully checked and re-checked.

So put us to the test - visit one of our Timber Windows showrooms and see for yourself how timber has changed.

10 REASONS TO CHOOSE TIMBER WINDOWS

Factory applied micro-porous coatings providing maximum protection but minimal maintenance

All of our windows and doors are factory painted prior to assembly, providing complete protection from moisture absorption and maximising longevity. Every product receives a base coat of timber preservative, then a primer coat, followed by two coats of microporous paint. You should expect our coatings to last from five to eight years without the need for retreatment. Should you wish to change the colour of your windows then redecoration is a very simple task as there is no sanding down required. An average window should take about thirty minutes to redecorate.

6 Glazing units almost twice as effective as ordinary double glazing

All of our windows and doors incorporate double-glazed units with enhanced thermally insulating glass, providing an extremely low U-value. We further improve the efficiency of the unit by filling the cavity with argon gas and using low conductivity spacer bars to minimise edge losses. The result is a 1.1 W/m2K centre pane U-value. This means an 80% increase in energy savings compared to single glazing, and a 45% increase in energy savings compared to ordinary double-glazing.

2 Internal beads for security

Glass is fitted from room side to prohibit would-be intruders from gaining entry by removing the glass.

Neat, coloured silicone seals

Purpose-made grooves on the inside and outside of the window receive the silicone necessary to protect against water ingress. Appropriate coloured or clear silicone is factory applied, guaranteeing a perfect, unothrusive seal

4 Ventilation channels help prevent double-glazing from misting

Ventilation channels protect against the failure of double glazed units. In standard systems misting can occur when glazing units are allowed to sit in water trapped within the frame.

Multi-layer timber sections with opposing grains, balances warping and combats twisting

The use of multi-layer timber for windows and doors is long established in Scandinavia and Northern Europe, but very rare in Britain. The multi-layer structure used as standard throughout our range is particularly effective in resisting warping and twisting, as the opposing grains even out natural moisture movement. It is the twisting of timber during wet weather, more than the swelling itself, which causes standard wooden windows and doors to stick.

Exceptional optical clarity

Advanced glass technology not only provides enhanced thermal performance but also much improved clarity, particularly compared to traditional hard coated low e glasses. High light transmittance (77%) maximises the entry of natural light into the home

8 Warm edge spacer bars

Low conductivity spacer bars help to minimise heat loss and combat condensation levels on the inner pane.

Rebated glazing beads eliminate unsightly gaps between the frame and bead

In standard timber systems, paint is prone to cracking at the point where the bead meets the window frame. By rebating the glazing bead over the sash we conceal the joint, which eliminates the problem.

10 Securit

All Timber Windows are fitted with advanced security locks that wrap around the openers on our Flush Casements and engage bolts in multiple points on our Lipped Casements. Doors are fitted with multi-point locking mechanisms, featuring hookbolts and deadlock.





Effortless

CASEMENT WINDOWS

Smooth to open and beautiful to the touch, the Timber Windows range of Casement Windows provide an appearance that can only be achieved with genuine timber.

With a wide range of designs available, we are confident that you will find the perfect Casement Windows for your home - whether you are after a traditional look or something sharper and more contemporary.

Warm, quiet and secure, with timber guaranteed for decades, our Casement Windows incorporate a host of technical innovations for absolute peace of mind.

The following pages feature a wide variety of home styles to inspire you, all featuring our Casement Windows - with everything from country cottages to more grand residences.













White and Black Deco flush casements.

Porcelain flush casements with 18mm astragal bars.











THE VERY LATEST WINDOW TECHNOLOGIES COMBINED WITH time-honoured simplicity

UPPER LEFT Blue Grey flush casements. UPPER RIGHT Off-White cottage flush casement. LOWER LEFT Off-White flush casement. LOWER RIGHT Light Ivory cottage flush casement. BOTTOM RIGHT Porcelain flush casements

The images before you show a diverse range of Casement Windows installed by local Timber Windows showrooms around the country, including homes in Devon, Warwickshire, Yorkshire and Birmingham.

By working closely with the homeowners we have ensured that these designs suit the character, age and construction of their homes - tailoring proportions, sightlines and paint colour to suit.
























Flush casements and Chadlington door in a colour complementary to Farrow & Ball "Fawn".











Dark Lead. French Grey lipped casement.















French Grey Cottage casements.







































Tent Grey cottage flush casements with 27mm astragal bars.







CHOOSE YOUR

CASEMENT STYLE

LIPPED

With a casement that slightly overlaps the face of the frame when closed, this design may offer additional protection against the elements in areas of extreme exposure and are the most widely used window design in England.

DECO

Specially designed sections are added to the front face of the window, which allow the opening sashes to appear recessed within the frame. An important detail common to the inter-war period of the 1930's, the stepping back of the sashes provides a degree of modelling to the façade of urban homes.

FLUSH

Closing into the frame and giving a flush finish across the face of the window, this simple yet elegant design can be found in most mediaeval buildings, cottages and houses of all periods.


Cottage

Through the use of slimmer sections and designing out the need for vertical mullions, the Cottage flush casement allows approximately ten percent more light into the building, ideally suited to traditional cottages and the replacement of their smaller, finely constructed original windows.



























Straw cottage flush casements with 18mm astragal bars.

CHOOSE YOUR FINISHING TOUCHES...

VENTILATION GROOVES & GLAZING UNITS WHICH LOSE APPROXIMATELY HALF THE HEAT OF ORDINARY DOUBLE GLAZING are just some of the innovations that are built in discreetly & unobtrusively



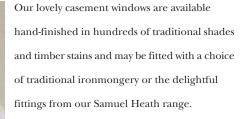


































Maximising

KERB APPEAL

Some say that looks are everything.

Certainly when it comes to property, it is outward appearance - or kerb appeal - that helps seal the deal.

When buying a home it apparently takes no more than eight seconds for potential buyers to decide whether or not they like a particular house - that's about the time quick readers have spent on this page!

But if there is one thing that we have learned over the years about Timber Windows customers it is that whilst they really care about how their homes look, they are just as concerned about how they are made.



It is not difficult to find properties, even in your own street, where the replacement windows and doors really do not suit the original look of the house. This is often exacerbated by the choice of man-made materials, as much as their design.



Choosing well should be at the heart of any decision to replace windows and doors. Many of our customers ask us to faithfully copy the design of the original timber windows and doors, even providing archive photographs as source material. Other customers sense the opportunity to use our portfolio of products to create something

stunning of their own - perhaps by pairing beautiful sash windows with a contemporary front door, or by opening up a living room to garden with bi-fold or french doors.

Whichever route you choose, Timber Windows will provide designs and layouts that enhance the facade of your home, give you a host of colour and finishes to choose from, all combined with exceptional levels of timber performance.







FOR MANY HOMEOWNERS

restoring the integrity of the original structure is paramount

Glorious

SASH WINDOWS

Sash windows grace some of the most beautiful homes in the countryand replacing these originals, when the time comes, is a Timber Windows speciality.

Our unique collection of sash windows faithfully replicate these timeless designs down to the finest details and includes the slimmest traditional box sash available in the UK, as well as more specialised solutions for listed buildings and conservation areas.

Glorious to behold, easy to slide and constructed to deliver the highest standards of insulation, security and longevity, our Sash Windows are available with traditional chains, cords or a hidden spring mechanism.


Browse the following pages to see how sensitively replaced Sash Windows can add real character to a property.





Off-White with 27mm astragal bars.











French Grey with 18mm astragal bars.



GLORIOUS SASH WINDOWS







high insulation glazing units minimise heat loss!

strips stop rattles, &

extremely

Triple draught



around the country, the Sash Windows shown here include our hidden spring, traditional and slim box sashes.

Working together with homeowners we have ensured that the history of their properties is respected and the overall appearance enhanced.



UPPER RIGHT
White with 18mm astragal bars.
LOWER LEFT
White with 18mm astragal bars.
LOWER RIGHT
Off-White with 27mm astragal bars.

Tent Grey with 18mm astragal bar.





Colour complementary to Farrow & Ball "White Tie" with 18mm astragal bars.




GLORIOUS SASH WINDOWS 61



 $\textit{Off-White with 27mm astragal bars, along with a Chalfont door in a colour complementary to Farrow \ \mathfrak{S}' \ Ball \ "Dix Blue". }$





Colour complementary to Farrow & Ball "White Tie" with 18mm astragal bars.








 $White\ with\ 18mm\ astragal\ bars.$


















GLORIOUS SASH WINDOWS 69

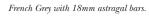
















Straw with 18mm astragal bars.



GLORIOUS SASH WINDOWS 73























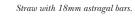














GLORIOUS SASH WINDOWS 79





 $O\!f\!f\! ext{-}W\!hite.$










Smoke Cream with 18mm astragal bar.





GLORIOUS SASH WINDOWS 83



A RANGE OF **TRADITIONAL** HARDWARE, options & finishes can be selected.




Chains and weights sash mechanism. MIDDLE RIGHT Off-White with 18mm astragal bars. MIDDLE LEFT Mottled Antique Brass sash Hook Fastener.











The Timber Windows range of sash windows is amongst the most comprehensive available in the UK. We are a specialist in the sensitive replacement of sash windows, with experience in restoring properties from all of the key historical periods











Traditional weights and chains mechanism

BOTTOM RIGHT

Traditional cords and weights sash mechanism.

ALONG WITH

TRADITIONAL

PRE-TENSIONED

CHAINS &


CORDS...

system.

...We offer an







A QUESTION of COLOUR

Decisions, decisions...!

ooking through this brochure you cannot help but notice the sheer number of different colours that our customers have chosen for their new timber windows and doors, including a differentiation between them. Colour choices for windows tend to stick to a fairly safe neutral palette, whereas with doors you have free rein and much wider scope for creativity. Reassuringly, whites of all shades remain ever popular and continue to be one of our most ordered colours.

So how do you decide on the colours for the timber windows and doors of your home? As they will be a lasting feature of your property it is often recommended not to be too "on-trend". Inevitably tastes change over the years - and whilst our



windows and doors can be repainted in a different colour, it makes sense to choose a colour scheme you are confident will stand the test of time.

Location, geography and the surrounding property styles all have an influence on the colours our customers choose. The materials used in the construction of your home is generally a good starting point. all offer visual clues as to which colours might work. To this end we offer a standard colour palette that includes many popular traditional shades across a wide spectrum whilst we can also match to any standard RAL colour.

Being able to offer a range of colours that complement those from well-known paint brands such as the Farrow & Ball and Fired Earth ranges has broadened the options available - but to shades that our customers trust to add the visual impact they are looking for.

As you can see in these pages, the colours chosen are not especially strong or bright. Bright colours can look even brighter in









Make an

ENTRANCE

By looking at front door designs around the country we built a collection suitable for every kind of home. On the following pages you will see Entrance Doors with glazed panels, those suitable for conservation areas, smart panelled doors, practical stable doors and sharper, more contemporary styles.

Whichever style you choose, every door is hung on robust, fully adjustable hinges, colour co-ordinated to the door threshold. Security is assured with robust multi-point locking mechanisms, featuring hook bolts and deadlock.

Your local Timber Windows showroom will also advise you on the layout of your Entrance Door, including the positioning of ironmongery - we have an extensive range which includes elegant period handles, traditional letter plates and knockers, including our beautiful Samuel Heath collection.

A selection of decorative glass options, based on authentic Victorian stained glass motifs, has been uniquely commissioned for the range. These may be selected from a variety of colour palettes to complement the door colour or finish.



Our Entrance Doors are also available as a Town House door with no external handle, an escutcheon plate at eye level which replicates the look of a traditional mortice lock and a centre pull knob.


Our architect designed Contemporary
Entrance Doors are available in fifteen
styles to complement modern properties,
or add individuality to a period home. The
doors feature clean, understated lines,
finished with crisp modern ironmongery.
An etched glass effect may be chosen to
provide privacy, including an option to have
your house number reversed out.

Every style of Entrance Door is available hand-finished in hundreds of traditional shades and timber stains, including RAL colours and those complementary to those from the Farrow & Ball and Fired Earth paint ranges. We also offer the option to vary the colour on the inside of the door, so that it can match your internal decor.

All of our doors use multi-layered, warp and twist resistant timber throughout their construction, with high specification glazing fitted as standard. Factory applied paint finishes ensure a long life with very low maintenance.



Kingston door in Straw.



















































































































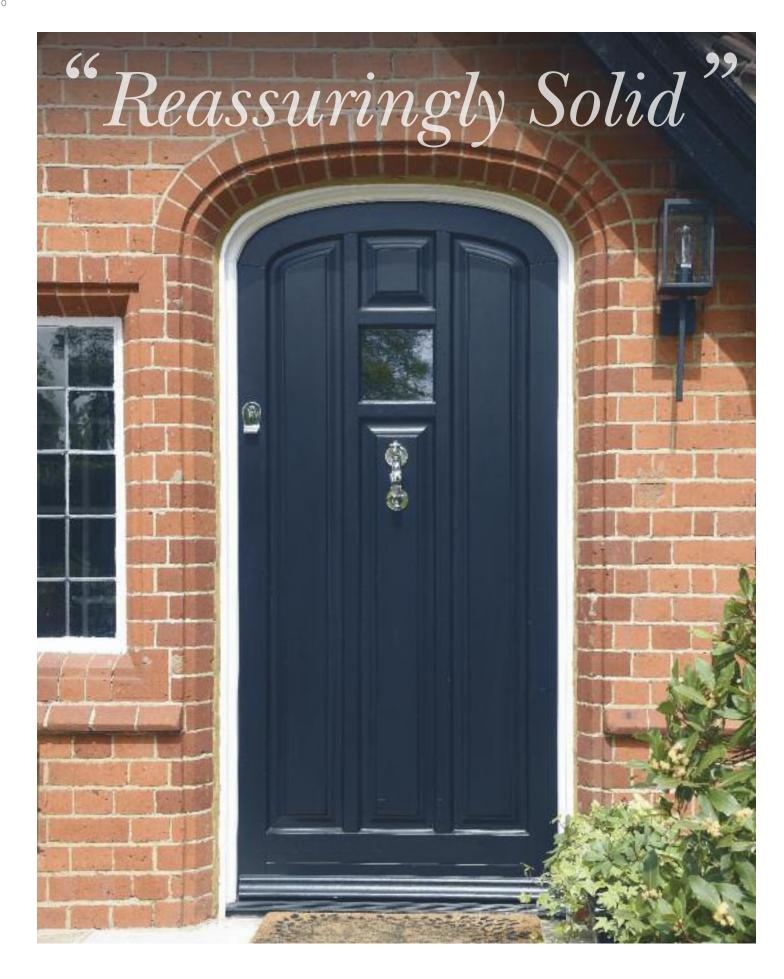


















MAKE AN ENTRANCE 115



Every door is hung on

ROBUST SMOOTH OPERATING HINGES



Pewter Shakespeare knocker and Etched Star glass.

Sandblasted glass with etched house number and Polished Chrome $Samuel\ Heath\ Ring\ knocker.$

 $Antique\ Brass\ Unlacquered\ Medium\ sized\ Samuel\ Heath\ letter\ plate.$

LOWER MIDDLE

Polished Chrome Reeded handle.

LOWER RIGHT

 $Sandblasted\ glass\ with\ etched\ house\ number,\ with\ 316\ Coastal\ Grade$









REASSURINGLY

solid and secure



Etched Star glass and black doctor's knocker.

Astragal diamond toplight design in 36mm bar size.

Samuel Heath Extended Contour door lever in Polished Nickel.

 $Queen\ Anne\ leaded\ design\ featuring\ clear\ and\ sandblasted\ glass.$

BOTTOM LEFT

Frenchay door in Black with White frame.





An extensive range of ironmongery may be added, including elegant period handles, traditional letter plates and knockers from our Samuel Heath collection.



















TRADITIONAL











The Timber Windows range includes a host of window & door options to improve your home. For most of our customers, the style of their property will inform the design choices they make, so whether you live in a period home or something more contemporary we can help enhance both

appearance and performance. When it comes to conservation areas we have proven experience in helping to restore the original character of a property through carefully selected windows & doors, always with an eye to any planning considerations. We can also provide advice on the fine

details of glazing, hardware and colour, helping you to make your property authentic to the area. In locations with more design freedom then we can help bring your ideas to life, balancing design and practicality to enhance your home, whilst still maintaining traditional looks.

CONTEMORARY

STYLES









Timber has proven to be the perfect material for contemporary style windows and doors, characterised by clean profiles and lines. Stylish stainless steel hardware choices and an extensive colour palette echoing today's preferences enable you to achieve the looks you want combined with

exceptional timber performance. Etched and patterned glass for front door panels, even incorporating your house number or name, can help add personality. And in locations where there is more latitude for creativity Timber Windows can help to combine elements of both our traditional

and contemporary ranges in a single unique look - perhaps by pairing beautiful sash windows with a contemporary front door. Whatever your inspiration or aspiration your local Timber Windows showroom will work with you, guiding and advising you through the options.





Elegant

FRENCH DOORS

Practical yet beautiful, the Timber Windows range of French Doors can enhance both your home and lifestyle, providing easy access to outdoor spaces.


Authentically styled, with both conventional and contemporary designs, these doors offer the flexibility of opening inwards or outwards, with either door designed to open first. Leaded lights or glazing bars may be added whilst you can also choose a different colour internally to suit your decor.

Constructed to the same exacting standards as our windows, with timber guaranteed for decades, our French Doors incorporate a host of technical innovations for absolute peace of mind.

The following pages show how our French Doors have added flexibility and elegance to a variety of homes.



Cream with 18mm astragal bars.





ELEGANT FRENCH DOORS 123



The master door is fitted with high security multi-point locking mechanisms, featuring hook bolts & deadlock

Performance is thoroughly modern with warp and twist resistant timber, locks which engage in multiple points around the perimeter of every opener, ventilation grooves and glazing units which lose approximately half the heat of ordinary double glazing.

Glazing is fitted as standard, whilst factory applied paint finishes ensure a long life and very low maintenance.



French Grey with 18mm astragal bars.



French Grey.





 ${\it Calm~Grey~with~18mm~astragal~bars}.$



124 ELEGANT FRENCH DOORS 125



















128 ELEGANT FRENCH DOORS 129





















Porcelain with 27mm arched astragal bars.







 ${\it Off-White with 18 mm a stragal bars.}$





elegant french doors 139















Colour complementary to Farrow & Ball "Farrow's Cream" with 18mm astragal bars.











Versatile

BI FOLD & PATIO DOORS

Opening up your living spaces and bringing the outdoors closer, the Timber Windows range of Bi-Folding Doors are a joy to use.

Folding, sliding and stacking away with ease, they are perfect for enjoying warmer weather or when entertaining. The option of a flush floor track can also help create unobstructed walkways.

With energy-saving glass, robust mechanisms and high security our Bi-Folding Doors are all produced in genuine timber and finished in a wide range of colours and stains.

The following pages show our Bi-Folding doors in a variety of settings, all adding flexibility and usability.



Cream.









Break down the barriers between home and garden WITH DOORS THAT FOLD, SLIDE & STACK TO THE SIDE OF THE APERTURE, COMPLETELY OPENING YOUR LIVING SPACE UP INTO THE GARDEN




Our Bi-Folding doors are equally at home in new home extensions and can provide an elegant addition to timber orangeries.

All are constructed using rigid and long-lasting engineered timber, coupled with top performing double-glazing.















Calm Grey with 18mm astragal bars.

















Available hand-finished in hundreds of traditional shades

& TIMBER STAINS, OUR PATIO DOORS WILL MATCH YOUR HOME & GARDEN

PERFECTLY.



Light Oak stain.



Sleek, effortless and contemporary, the Timber Windows range of Patio Doors provide a feeling of space and enable easy access to the outdoors.

With pane options of two, three, four or six it is possible to achieve spans of up to 18 metres, all exceptionally smooth in their operation.

High performance double glazed units save energy and keep temperatures regulated whilst security is assured with anti-lift out devices and multi-point locking mechanisms.


































Timber Windows Listed - a collection of specially designed windows and doors that have gained positive feedback and approval from planning authorities across the UK.

We have assisted homeowners with buildings from a host of historical periods to meet the planning, conservation and preservation rules for their particular area with authentically designed timber windows and doors.

Knowing and understanding these rules should always be your first step. The authorities assess on a case by case basis, considering the significance and circumstances of the changes that you wish to make. So for this reason it is always best to make an initial approach to your local planning authority.



Historical preservation with

MODERN STANDARDS

Choosing the most appropriate windows and doors is one of the most important decisions you will make for your home. This is never more poignant than when dealing with properties of conservation and listed status.

Windows and doors are among the most obvious components contributing to a building's style and appearance, so ensuring that these are correct, both from the perspective of aesthetics and regulatory compliance, is vital.

Timber Windows Listed marries preservation of style with exacting methods of construction to produce levels of comfort and convenience that our forebears would envy. The use of engineered timber eliminates twisting, warping and draughts, whilst modern glazing, even in single glazed units, is both warmer and quieter than original glass.

With traditional hand processes and rigorous quality checking, every window and door passes through the hands of experienced, time-served craftsmen. Comprehensive guarantees on every window and door provide lasting peace of mind.











Time honoured skills

OLD MEETS NEW

A meeting of minds – our factory combines state-of-the-art computer controlled machinery with good, old fashioned craft skills – each as important as the other to the overall finish.

With many decades of experience to draw on, the creation of historically authentic windows and doors is the speciality of our highly skilled team.











All of our windows and doors incorporate the very best glazing, timber and coating technologies to enhance the enjoyment of your period home all year round.

The use of engineered timber ensures that all of our windows and doors will not warp or twist, stick or rub.

With many decades of experience to draw on, the creation of historically authentic windows and doors is the speciality of our highly skilled team.













RS 10 YEARS 10 YEARS 10 YEARS 12 YEARS
THE GUARANTEE GUARANTEE GUARANTEE GUARANTEE

 * 5 years for 14mm double glazed units. $^{+}$ Not applicable to putty finished products.



Glazing options





4mm single glazed.





24mm with argon gas/18mm with krypton gas high

(Diagram shows 24mm unit)

GLAZING MATTERS







Referencing existing buildings and local style of

fenestration is the key to closely replicating window

The range carries a number of glazing options to suit everyone's requirements from a conservation and a

lifestyle stand point in terms of specification, giving the

required aesthetics while regulating heat effectively

and vastly improving sound insulation.

specification of glazing.

and door design.

that set our Listed range apart.



Of crucial importance to the acceptability of newly The 4mm single glazed pane and the ultra slim crafted windows and doors in historic settings, is the double glazed 14mm unit filled with krypton gas are hand finished with a traditional style putty and are available with a 22mm wide glazing bar, all features

designed for the most stringent planning areas.

Our high performance 24mm or 18mm double glazed units, filled with argon gas and krypton gas respectively Through bars and putty glazing are bespoke elements have the option of either an 18mm or 27mm wide glazing bar, ideal where regulatory restrictions are

Of crucial importance to the acceptability of newly crafted windows and doors in historic settings, is the specification of glazing



. . . .

TIMBER WINDOWS LISTED 179

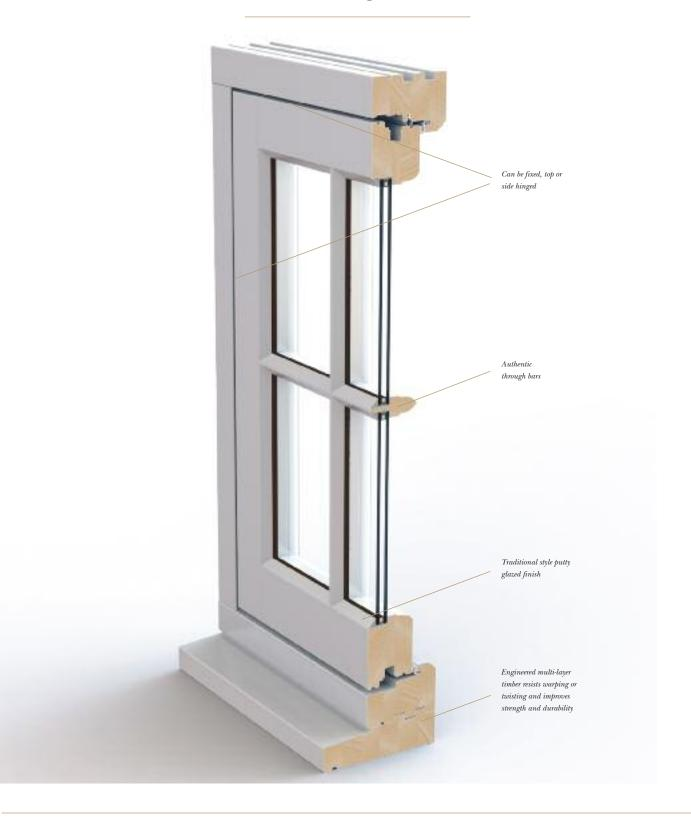


Traditional sash window with 4mm single glazing





14mm ultra slim double glazed casement window







HELPING YOU TAKE THE next steps

Visit one of our beautiful showrooms & talk to the experts...









Timber Windows CHOICES provides you with insight into the options available to help you achieve the perfect windows and doors for your home, including:

A colour chart with printed samples of our most popular shades & timber stain options.

Decorative glazing options, including authentic Victorian stained glass motifs. Patterned & etched glass, privacy glass and reversed out house number options.

Arched and shaped windows, including gabled and triangular frames.

Ironmongery and fittings for sash windows, casement windows and front doors,

including our exclusive Samuel Heath range.

All of our most popular Entrance Door styles, including conservation and contemporary.



www.timberwindows.com/showrooms





