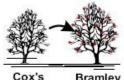
HOW TO . . .

succeed with FRUIT TREES





Garden

NORTH WALES

APPLES Pollination Groups

A few apples are self-fertile, capable of setting some fruit with their own pollen - examples include James Grieve and Arthur Turner. In practi-

cally all cases, however, it is necessary to have a pollination partner nearby - another variety which flowers at approximately the same time, enabling cross-pollination to take place.

Apples are classified into 4 flowering groups. A pollination partner is a variety which is ideally in the same group or else in the one immediately above or just below the group which includes the Apple in question.

The so-called Triploid varieties pose a special problem. Here the variety is an extremely poor pollinator, so 2 non-Triploid varieties need to be grown nearby to act as pollination partners - these pollinate both the Triploid variety and each other.

Family Trees

The need for a pollination partner can create a difficulty in a small garden where there is room for only one tree. Growing a family tree can be the answer. Here 2-4 different but compatible varieties are grafted on to one tree - ensuring crosspollination plus a prolonged cropping period. A choice of rootstocks and an extensive range of varieties are available in this form.

- Typical offerings include
- * Charles Ross/Grenadier/Worcester Pearmain
- * Discovery/Fortune/Sunset
- * Cox's Orange Pippin/James Grieve/Spartan

Avoid combinations which include Bramley's Seedling or Golden Delicious as these varieties tend to take over.

Pruning

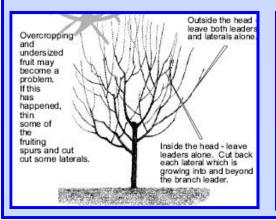
The purpose of pruning during the first 4 years of the tree's life is **training** - the creation of the basic framework which will ensure satisfactory cropping in later years. With bushes and standards this calls for fairly severe cutting back of the branches in order to produce an open-centred and freely-branched tree. In addition you must remove poor quality wood - weak twigs, dead or badly diseased shoots etc.

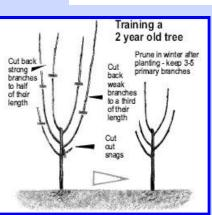
After 4 years the purpose of cutting out wood is **maintenance pruning** - the creation of a regular supply of new fruiting wood balanced with the need to retain as much existing fruiting wood as possible. This pruning is generally much less severe than training, but you must continue to remove all dead wood, crossing branches and so on.

BUSHES & STANDARDS

Pruning an established tree The simplest way to look after your mature tree is to follow the Regulation System in winter:

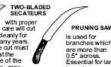
Tip-bearing variety Remove dead, diseased and overcrowded wood. Then: Cut back come leaders - leave alone all laterals with fruit buds at their tips.





5	Bramley	Discovery	Co	x's Bramley		
	A Early flowering	BEAUTY OF BATH EGREMONT RUSSET GEORGE CAVE		edmund's Pippin Sta Bella		
		IDARED IRISH PEACE LORD LAMBOURNE REV W WILKS		AT Triploid—needs two partners RIBSTON PIPPIN		
	B Mid-season flowering	ARTHUR TURNER BOUNTIFUL CHARLES ROSS COX'S ORANGE PIPPIN DISCOVERY EARLY VICTORIA ELSTAR EPICURE FIESTA FORTUNE	KIDD'S ORANGE RED LANE'S PRINCE ALBERT MERTON KNAVE REDSLEEVES SPARTAN STURMER PIPPIN SUNSET WORCESTER PEARMAIN			
		GRANNY SMITH GREENSLEEVES GRENADIER JAMES GRIEVE JESTER KATY		BT Triploid—needs two partners BLENHEIM ORANGE BRAMLEY'S SEEDLING CRISPIN		
	C Mid-season/late flowering	ANNIE ELIZABETH ASHMEAD'S KERNEL ELLISON'S ORANGE GALA GOLDEN DELICIOUS GOLDEN NOBLE HOWGATE WONDER LAXTON'S SUPERB LORD DERBY		ORLEANS REINETTE PIXIE TYDEMAN'S LATE ORANGE WINSTON		
				CT Triploid—needs two partners JONAGOLD		
	D Late flowering	AMERICAN MOTHER EDWARD VII NEWTON WONDER		DT Triploid - needs two partners SUNTAN		
	FRUITING SEASON	Picking time		Storage period		
	Early	July—Early Septemb		Nil—eat within 7 days		
	Mid season	September—Octob	ber	Limited—2-3 weeks		
	Late	October—Novemb	er	Prolonged—1-6 months depending on variety		





PRUNING KNIFE is useful for ceaning up magged pruning cuts. Excellent for pluning fin branches but only if you are experienced

Training a

Cutback

new growth to 4 buds

fyou dan't

want to keep t for the

mework

3 year old tree

LONG HANDLED PRUNER for stems 0.5 - 1.5' across Many gardeners prefer them to a pruning saw for dealing with thicker stems.

Prune in winter

Cuthac

new grow to half of

its length if

you want to keep it

for the

frame

Cut out new growth which closes the

heart of the tree