

## HOW DOES EMPLOYEE ENGAGEMENT COMPARE BY INDUSTRY?

SATISFACTION

#### **ONE MILLION+ EMPLOYEES** 120+ ORGANISATIONS

We've put together a snapshot view of how major industries compare to the overall benchmark on a variety of key drivers of engagement and common employee survey questions.

All percentages given indicate 'percentage agree' scores.

## **FEEL THEIR IDEAS & VIEWS COUNT**







**Transport** 

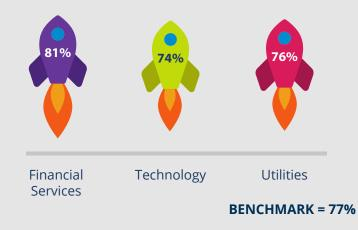
**BENCHMARK = 74%** 

## INTEND TO BE WORKING FOR **EMPLOYER IN A YEAR**

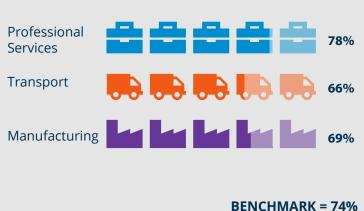


BENCHMARK = 83%

## **COMPANY ENCOURAGES** FINDING NEW WAYS OF WORKING

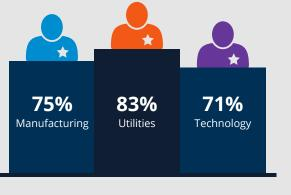


# **HAVE THE RESOURCES TO DO** THE JOB WELL



MANAGEMENT

# **SENIOR MANAGEMENT LEAD BY EXAMPLE**



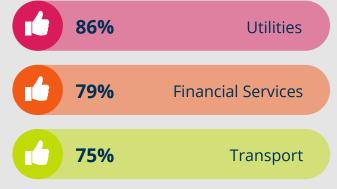
**BENCHMARK = 75%** 

#### **MY BASIC PAY IS FAIR**



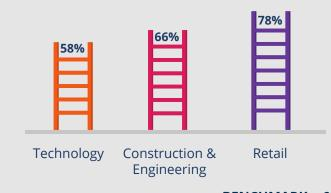
**BENCHMARK = 60%** 

# **WOULD RECOMMEND AS A GREAT PLACE TO WORK**



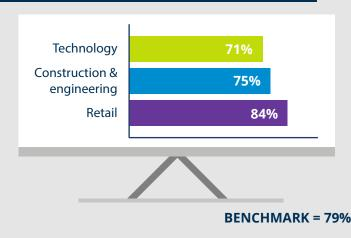
**BENCHMARK = 77%** 

#### **HAPPY WITH CAREER DEVELOPMENT OPPORTUNITIES**



BENCHMARK = 69%

## **RECEIVING SUFFICIENT** TRAINING TO DO THE JOB WELL



# **MANAGER GIVES ENOUGH FEEDBACK**



**BENCHMARK = 79%** 

# FEEL FREE TO COMMUNICATE **UPWARDS**



**BENCHMARK = 73%**