

CERTIFICATE OF APPROVAL No CF 628

This is to certify that, in accordance with TS00 General Requirements for Certification of Fire Protection Products The undermentioned products of

ESSEX SAFETY GLASS

Units 1-3, Moss Road, Witham, Essex, CM8 3UQ Tel: 01376 520061 Fax: 01376 521176

Have been assessed against the requirements of the Technical Schedule(s) denoted below and are approved for use subject to the conditions appended hereto:

CERTIFIED PRODUCT

TECHNICAL SCHEDULE

ESG PYROTECH[™] 630, 660, and 860 Glass Panes TS 25 Fire Resistant Glass, Glazing Systems and Materials

Signed and sealed for and on behalf of CERTIFIRE

Sir Ken Knight Chairman - Management Council Page 1 of 28







ESG PYROTECH[™] 630, 660 and 860 single panes and IGUs (including ESG Laminated glass variants)

This Certificate of Approval relates to the fire resistance of ESG PYROTECH[™] 630,660 and 860 safety glass when used in the following applications, as defined in BS 476: Part 22: 1987 (ESG PYROTECH[™] 630) or BS EN 1364-1: 1999 (ESG PYROTECH[™] 660) or BS EN 1634-1: 2008 (ESG PYROTECH[™] 630) subject to the undermentioned conditions. Further evidence for ESG PYROTECH[™] 630 and 660 in accordance with EN 1364-1: 1999 is available from Essex Safety Glass.

| Application | Fire Resistance Performance Integrity - (mins) | Page No. |
|--|---|-------------|
| ESG PYROTECH™ 630 in Timber Screens | 30 | 4-5 |
| ESG PYROTECH™ 630 IGUs in Timber Screens | 30 | 6 |
| ESG PYROTECH™ 630 in a Timber Framed Plasterboard Screen | 30 | 7 |
| ESG PYROTECH™ 630 (single IGUs) in a Timber Framed Plasterboard Screen | 30 | 8 |
| ESG PYROTECH™ 630 in single beaded Timber Screens | 30 | 9 |
| ESG PYROTECH™ 630 in Timber Doors | 30 | 10-12 |
| ESG PYROTECH™ 630 in Timber Stile & Rail Doors | 30 | 13 |
| ESG PYROTECH™ 630 IGUs in Timber Doorsets | 30 | 14 |
| ESG PYROTECH™ 630 in Steel Screens | 30 | 15 |
| ESG PYROTECH™ 630 IGUs in Steel Screens | 30 | 16 |
| ESG PYROTECH™ 630, 860 in Single Steel Doorsets | 30 | 17 |
| ESG PYROTECH™ 630 IGUs in Single Steel Doorsets | 30 | 18 |
| ESG PYROTECH™ 630, 860 in Double Steel Doorsets | 30 | 19 |
| ESG PYROTECH™ 630 IGUs in Double Steel Doorsets | 30 | 20 |
| ESG PYROTECH™ 660 IGUs in Steel Doorsets | 60 | 21 |
| ESG PYROTECH™ 860 in Single and Double Leaf Steel Doorsets | 60 | 22 |
| ESG PYROTECH™ 660 in Steel Screens | 60 | 23 |
| ESG PYROTECH™ 660 IGUs in Steel Screens | 60 | 24 |
| Supplementary Tables 1 and 2 ESG Fire Resistant Laminated Security glazing products satisfying Standard LPS1270, EN356, EN1063 ballistic attack. Product also approved for use in privacy and acoustics applications. | 30 & 60 | 25-28 |

Page 2 of 28 Signed



ESG PYROTECH[™] 630, 660 and 860 single panes and IGUs (including ESG Laminated glass variants) (continued)

This product is approved on the basis of:

- i) Initial type testing.
- ii) A design appraisal against TS25.
- iii) Certification of quality management system to ISO 9001: 2008.
- iv) Inspection and surveillance of factory production control.
- v) Audit testing.

This Certificate of Approval must be read in conjunction with CERTIFIRE Technical Schedule TS25, Fire Resistant Glass, Glazing Systems and materials.

General Requirements

Where the glass is installed in a steel framed screen, the orientation of the screen shall be no more than $\pm 10^{\circ}$ from the vertical.

There is no restriction to the direction of exposure for the glass i.e. the glass is symmetrical. Orientation may, however, be restricted by the requirements of a non-symmetrical framing system.

The expansion allowance shall be a minimum of 1 mm per 150 mm glass length (both vertical and horizontal) or if in doubt, minimum 5 mm to all edges (10 mm to head if expansion is not possible at the bottom edge).

The edge cover to each pane shall be 10 mm.

Where hardwood is specified, Ash is specifically excluded.

Note: Test evidence for ESG PYROTECH[™] 860 is currently only available in steel door applications.

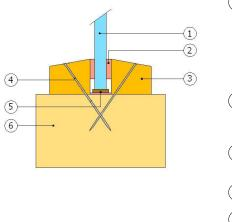
Page 3 of 28 Signed



ESG PYROTECH[™] 630, single panes (including ESG Laminated glass variants) in Timber framed screens for periods of 30 minutes integrity

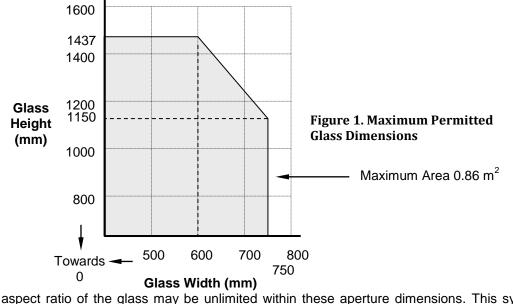
For this application the following conditions shall apply:

The glass shall be glazed utilising the following basic specification:



- ESG PYROTECH™ 630 glass (edge of glass wrapped with Aluminium foil) or laminate construction s utilising combinations of approved ESG PYROTECH™ Fire Resistant Glass, bonded together with interlayer(s). See Table 1 for approved Fire Resistant ESG Laminated Security glazing products satisfying security Standards LPS1270 sustained physical attack, EN356 manual attack, EN1063 ballistic attack and for use in privacy and acoustics applications. Note: (performance levels determined by Essex Safety Glass).
- (2) Hodgson Sealants Firestrip/Lorient System 36 range/Lorient Flexible Figure 1/ISL Therm-A-Strip/ Pyroplex 8193 U Channel/Sealmaster FireGlaze/Mann McGowan Pyroglaze 30/Mann McGowan Pyrostrip 30/Mann McGowan Pyroglaze Channel/Pyroplex 30049/Pyroplex 30054.
- (3) 15mm high, X 22mm long (chamfered by 15°) softwood, MDF or hardwood glazing beads, minimum density 510 kg/m³. The beads shown in the drawing can be extended in width to form a bolection bead.
- (4) 40 mm long Ø1.5 mm steel pins at 150 mm centres and 50 mm from corners (35° to glass).
- (5) Optional non-combustible setting blocks (not required).
- 6 90 mm by 40 mm (minimum) hardwood framing sections, minimum density 640 kg/m³.

This Certificate of Approval relates to the sizes of ESG PYROTECH[™] 630 glass shown in Figure 1 below, when used in conjunction with the above system. The maximum permitted overall screen height is 4000 mm.



The aspect ratio of the glass may be unlimited within these aperture dimensions. This system may also be included in previously tested doorset fan and side-lights.

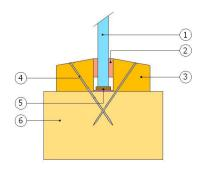
Page 4 of 28 Signed



ESG PYROTECH[™] 630, single panes (including ESG Laminated glass variants) in Timber framed screens for periods of 30 minutes integrity (continued)

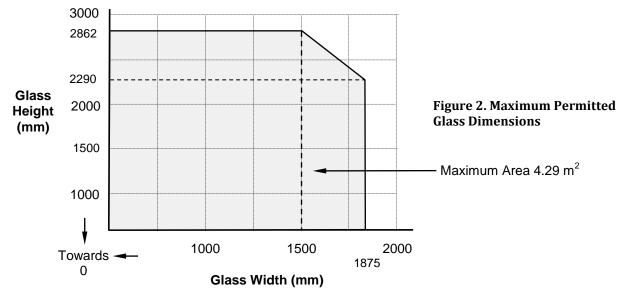
For this application the following conditions shall apply:

The glass shall be glazed utilising the following basic specification:



- ESG PYROTECH[™] 630 glass (edge of glass wrapped with Aluminium foil) or laminate construction s utilising combinations of approved ESG PYROTECH[™] Fire Resistant Glass, bonded together with interlayer(s). See Table 1 for approved Fire Resistant ESG Laminated Security glazing products satisfying security Standards LPS1270 sustained physical attack, EN356 manual attack, EN1063 ballistic attack and for use in privacy and acoustics applications. Note: (performance levels determined by Essex Safety Glass).
- 2 15 mm by 3 mm ceramic fibre based glazing tape.
- 3 21 mm high by 22 mm wide (chamfered by 18°) hardwood glazing beads, minimum density 640 kg/m³. The beads shown in the drawing can be extended in width to form a bolection bead.
- 4 50 mm long Ø2 mm steel pins at 150 mm centres and 50 mm from corners (35° to glass).
- 5 Non-combustible setting blocks and 10 x 1 mm Interdens liner (liner to all edges).
- 6 90 mm by 40 mm (minimum) hardwood framing sections, minimum density 640 kg/m³.

This Certificate of Approval relates to the sizes of PYROTECH[™] 630 glass shown in Figure 2 below, when used in conjunction with the above system. The maximum permitted overall screen height is 4000 mm.



The aspect ratio of the glass may be unlimited within these aperture dimensions. This system may also be included in previously tested doorset fan and side-lights.

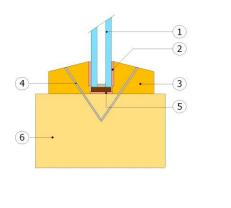
Radiation performance of 21 minutes to 15 kW/m² up to a maximum screen area of 9 m²

Page 5 of 28 Signed



ESG PYROTECH[™] 630 IGUs^{*}, (including ESG Laminated glass variants) in Timber framed screens for periods of 30 minutes integrity

The glass shall be glazed utilising the following basic specification:



- IGU* comprising ESG PYROTECH™ 630 glass, 12 mm to 16 mm steel spacer with 4 mm or greater float, toughened or laminated glass (edge of glass wrapped with Aluminium foil)*. See Table 1 For Fire Resistant ESG Laminated Security glazing products (determined by Essex Safety Glass) as satisfying LPS1270 sustained physical attack, EN356 manual attack, EN1063 ballistic attack and for use in privacy and acoustics applications. Note: (performance levels determined by Essex Safety Glass).
 - 15 mm by 3 mm ceramic fibre based glazing tape.
 - 19 mm high by 19 mm wide (chamfered by 16°) hardwood glazing beads, minimum density 640 kg/m³. The beads shown in the drawing can be extended in width to form a bolection bead.
- 4 50 mm long Ø2 mm steel pins at 150 mm centres and 50 mm from corners (35° to glass).
- 5 Non-combustible setting blocks and 10 x 1 mm Interdens liner (liner to all edges).
- 6 90 mm by 40 mm (minimum) hardwood framing sections, minimum density 640 kg/m³.

This Certificate of Approval relates to the sizes of PYROTECH[™] 630 IGUs* shown in Figure 3 below, when used in conjunction with the above system. The maximum permitted overall screen height is 4000 mm.



* The IGU must be oriented such that the float, toughened or laminated glass is on the fire risk side. If the fire risk side cannot be identified or may be from either direction, then this system shall not be used.

The aspect ratio of the glass may be unlimited within these aperture dimensions.

Radiation performance was not measured on this size. On a previous test for an IGU of size 632 mm wide by 789 mm high, maximum area 0.5 m^2 , a performance of 15 kW/m^2 was measured after 21 minutes.

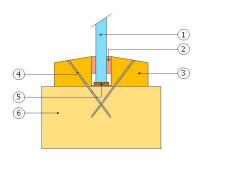
Page 6 of 28 Signed



ESG PYROTECH[™] 630, single panes (including ESG Laminated glass variants) in single paned Timber framed plasterboard screen for periods of 30 minutes integrity

For this application the following conditions shall apply:

The glass shall be glazed utilising the following basic specification:

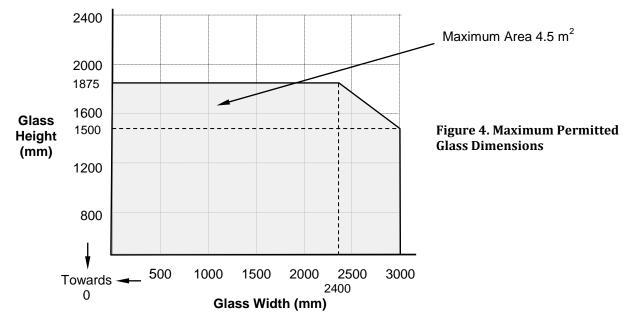


- ESG PYROTECH[™] 630 glass (edge of glass wrapped with Aluminium foil) or laminate construction s utilising combinations of approved ESG PYROTECH[™] Fire Resistant Glass, bonded together with interlayer(s). See Table 1 for approved Fire Resistant ESG Laminated Security glazing products satisfying security Standards LPS1270 sustained physical attack, EN356 manual attack, EN1063 ballistic attack and for use in privacy and acoustics applications. Note: (performance levels determined by Essex Safety Glass).
- (2) 15 mm by 3 mm ceramic fibre based glazing tape.
- 3 20 mm high by 35 mm wide (chamfered by 15°) softwood glazing beads minimum density 530 kg/m³. The beads shown in the drawing can be extended in width to form a bolection bead.
- (4) 50 mm long pins at maximum 150 mm centres.

(5) Two non-combustible setting blocks, 6 mm x 10 mm by 80 mm.

(6) 80 mm by 40 mm softwood framing sections minimum, density 530 kg/m³.

This Certificate of Approval relates to the sizes of PYROTECH[™] 630 glass shown in Figure 4 below, when used in conjunction with the above system. The maximum permitted overall screen height is 4000 mm.



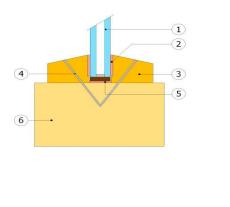
The aspect ratio of the glass may be unlimited within these aperture dimensions. This system may also be included in previously tested doorset fan and side-lights.

Page 7 of 28 Signed



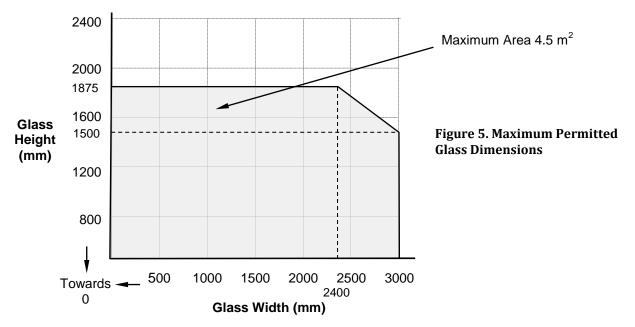
ESG PYROTECH[™] 630 as Single Glazed IGUs*, (including ESG Laminated glass variants) in Timber framed plasterboard screen for periods of 30 minutes integrity

The glass shall be glazed utilising the following basic specification:



- IGU* comprising ESG PYROTECH™ 630 glass, 12 mm to 16 mm steel spacer with 4 mm or greater float, toughened or laminated glass (edge of glass wrapped with Aluminium foil)*. See Table 1 For Fire Resistant ESG Laminated Security glazing products (determined by Essex Safety Glass) as satisfying LPS1270 sustained physical attack, EN356 manual attack, EN1063 ballistic attack and for use in privacy and acoustics applications. Note: (performance levels determined by Essex Safety Glass).
- 15 mm by 3 mm ceramic fibre based glazing tape.
- (3) 20 mm high by 35 mm wide (chamfered by 15°) softwood glazing beads minimum density 530 kg/m³. The beads shown in the drawing can be extended in width to form a bolection bead.
- 4) 50 mm long pins at maximum 150 mm centres.
- (5) Two non-combustible setting blocks, 6 mm x 10 mm by 80 mm.
- 6 80 mm by 40 mm softwood framing sections minimum, density 530 kg/m³.

This Certificate of Approval relates to the sizes of ESG PYROTECH[™] 630 IGUs^{*} shown in Figure 5 below, when used in conjunction with the above system. The maximum permitted overall screen height is 4000 mm.



* The IGU must be oriented such that the float, toughened or laminated glass is on the fire risk side. If the fire risk side cannot be identified or may be from either direction, then this system shall not be used.

The aspect ratio of the glass may be unlimited within these aperture dimensions.

Page 8 of 28 Signed

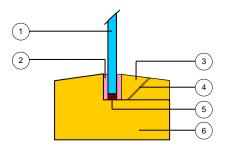


ESG PYROTECH[™] 630 (including ESG Laminated glass variants) glazed in Single bead Timber framed screens for periods of 30 minutes integrity

For this application the following conditions shall apply:

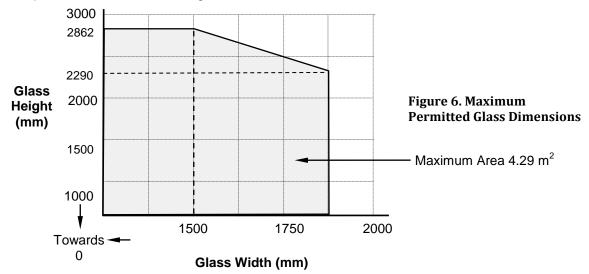
The glass shall be glazed utilising the following basic specification:

1



- ESG PYROTECH[™] 630 glass (edge of glass wrapped with Aluminium foil) or laminate construction s utilising combinations of approved ESG PYROTECH[™] Fire Resistant Glass, bonded together with interlayer(s). See Table 1 for approved Fire Resistant ESG Laminated Security glazing products satisfying security Standards LPS1270 sustained physical attack, EN356 manual attack, EN1063 ballistic attack and for use in privacy and acoustics applications. **Note:** (performance levels determined by Essex Safety Glass).
- 2 20 mm by 3 mm ceramic fibre based glazing tape.
- 3 20 mm high by 34.5 wide including a 5x5 mm bolection return (chamfered by 15^o) hardwood glazing beads, minimum density 680 kg/m³. The beads shown in the drawing can be extended in width to form a bolection bead.
- 4 50 mm pins at maximum 150 mm centres.
- 5 Two non-combustible setting blocks, 6 mm x 10 mm by 80 mm.
- 6~ 60 mm by 80 mm hardwood framing sections minimum density 680 $\mbox{kg/m}^3.$

This Certificate of Approval relates to the sizes of ESG PYROTECH[™] 630 glass shown in Figure 6 below, when used in conjunction with the above system with beads fitted on the non-fire side. The maximum permitted overall screen height is 4000 mm.



The aspect ratio of the glass may be unlimited within these aperture dimensions. This system may also be included in previously tested doorset fan and side-lights.

Radiation performance of 15 minutes at 15 kW/m²

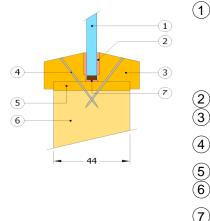
Page 9 of 28 Signed



ESG PYROTECH[™] 630 (including ESG Laminated glass variants) when glazed in Timber doors for periods of 30 minutes integrity

For this application the following conditions shall apply:

The glass shall be glazed utilising the following basic specification:

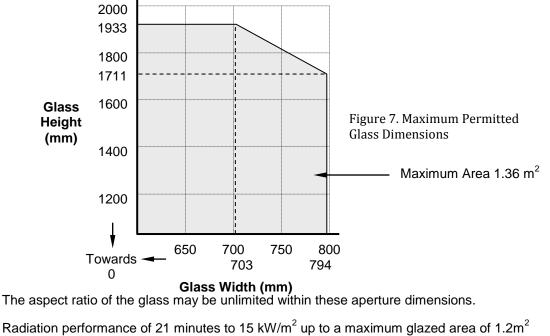


ESG PYROTECH[™] 630 glass (edge of glass wrapped with Aluminium foil) or laminate constructions utilising combinations of approved ESG PYROTECH[™] Fire Resistant Glass, bonded together with interlayer(s). See Table 1 for approved Fire Resistant ESG Laminated Security glazing products satisfying security Standards LPS1270 sustained physical attack, EN356 manual attack, EN1063 ballistic attack and for use in privacy and acoustics applications. **Note:** (performance levels determined by Essex Safety Glass). 15 mm by 3 mm ceramic fibre based glazing tape.

- 26 mm high by 22 mm wide including a 5x5 mm bolection return (chamfered by 18°) hardwood glazing beads, minimum density 640 kg/m³.
-) 50 mm long Ø2 mm steel pins at 150 mm centres and 50 mm from corners (35° to glass).
-) Hardwood liner minimum 6 mm thick and 640 kg/m³ density.
- Nominally 44 mm thick FD30 timber based door leaf (thicker leaf may be required to accommodate laminated glass with required bead dimensions).
- Non-combustible setting blocks and 10 x 1 mm Interdens liner (liner to all edges).

The doorset shall be CERTIFIRE approved or have test evidence for the inclusion of apertures of the proposed dimensions.

This Certificate of Approval relates to the sizes of ESG PYROTECH[™] 630 glass shown in Figure 7 below, when used in conjunction with the above system.



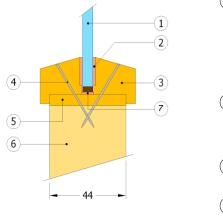
Page 10 of 28 Signed



ESG PYROTECH[™] 630 (including ESG Laminated glass variants) when glazed in Timber doors for periods of 30 minutes integrity (continued)

For this application the following conditions shall apply:

The glass shall be glazed utilising the following basic specification:



- ESG PYROTECH™ 630 glass (edge of glass wrapped with Aluminium foil) or laminate construction s utilising combinations of approved ESG PYROTECH™ Fire Resistant Glass, bonded together with interlayer(s). See Table 1 for approved Fire Resistant ESG Laminated Security glazing products satisfying security Standards LPS1270 sustained physical attack, EN356 manual attack, EN1063 ballistic attack and for use in privacy and acoustics applications. Note: (performance levels determined by Essex Safety Glass).
- (2) Hodgson Sealants Firestrip/Lorient System 36 range/Lorient Flexible Figure 1/ISL Therm-A-Strip/ Pyroplex 8193 U Channel/Sealmaster FireGlaze/Mann McGowan Pyroglaze 30/Mann McGowan Pyrostrip 30/Mann McGowan Pyroglaze Channel/Pyroplex 30049/Pyroplex 30054.
- (3) 20 mm high by 22 mm wide including a 5x5 mm bolection return (chamfered by 15°) softwood, MDF or hardwood glazing beads, minimum density 510 kg/m³.
- 40 mm long Ø1.5 mm steel pins at 150 mm centres and 50 mm from corners (35° to glass).
- 5 No liner required (except where specifically required in the door certificate).
- 6 Nominally 44 mm thick FD30 timber based door leaf (thicker leaf may be required to accommodate laminated glass with required bead dimensions).
- (7) Optional non-combustible setting blocks (not required).

The doorset shall be CERTIFIRE approved or have test evidence for the inclusion of apertures of the proposed dimensions.

Specifically, the following door types may incorporate this glazing system (aperture dimensions subject to CERTIFIRE approval or test evidence):

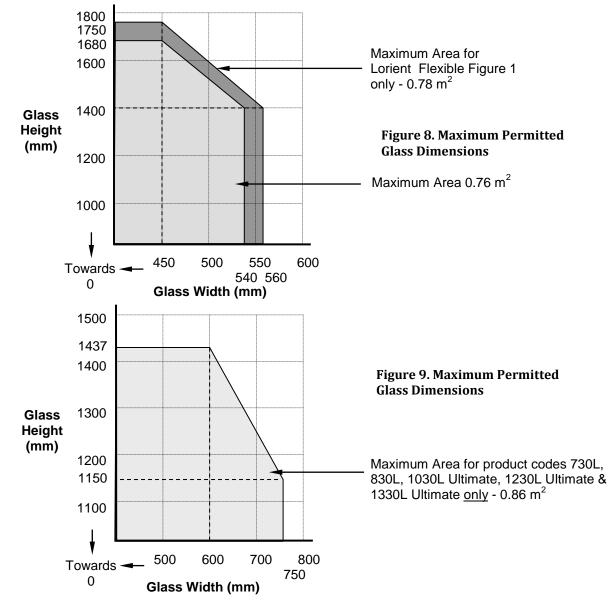
| Halspan | Prima 30 | |
|------------------------------|---------------|--|
| Pacific Rim | Flamebreak 30 | |
| Falcon Panel Products | Strebord 44 | |
| Baillargeon Blankfort 30 | | |
| All CERTIFIRE approved doors | | |

Page 11 of 28 Signed



ESG PYROTECH[™] 630 (including ESG Laminated glass variants) when glazed in Timber doors for periods of 30 minutes integrity (continued)

This Certificate of Approval relates to the sizes of ESG PYROTECH[™] 630 glass shown in Figures 8 & 9 below, when used in conjunction with the above system.



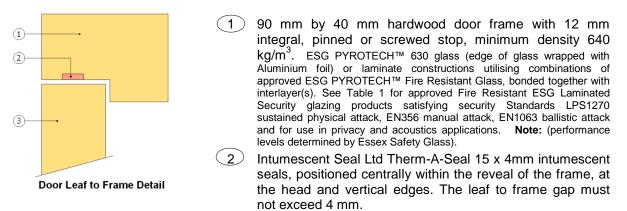
The aspect ratio of the glass may be unlimited within these aperture dimensions.

Page 12 of 28 Signed



ESG PYROTECH[™] 630 (including ESG Laminated glass variants) when glazed in Single-acting, single leaf only, latched or unlatched Timber doors for periods of 30 minutes integrity

The doorsets to be as detailed within the figure below:



3 Minimum 100 mm by 44 mm hardwood stiles and rails (bottom rail 205 mm minimum) minimum density 640 kg/m³. Stiles and rails must be mortice & tenon jointed.

The door leaves may be provided with a mid-rail (or a number of intermediate rails) of minimum dimensions 100 mm by 44 mm and of minimum density 640 kg/m³.

All doorset hardware must be CERTIFIRE approved for use with ITT doors and the leaf must be hung upon 1½ pair of hinges and incorporate an automatic closing device.

Glazing specification must be as shown earlier on Page 13 (with the exception of the hardwood liner).

The maximum permitted door dimensions are as follows:

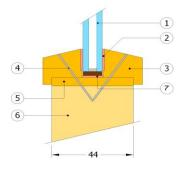
| Maximum Door Leaf | Maximum Door Leaf | Maximum Door Leaf |
|-----------------------------|-----------------------------|---------------------|
| Height | Width | Area |
| 2233 mm (at 926 mm wide) | 994 mm (at 2040 mm high) | 2.07 m ² |

Page 13 of 28 Signed



ESG PYROTECH[™] 630 IGUs^{*}, (including ESG Laminated glass variants) when glazed in timber doors for periods of 30 minutes integrity^{*}

The glass shall be glazed utilising the following basic specification:

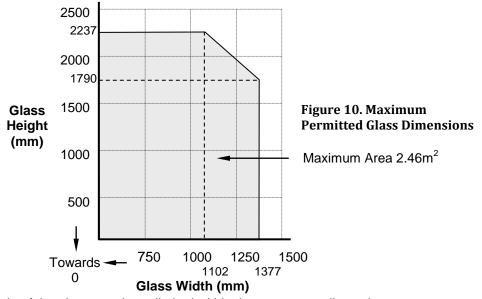


- IGUs* comprising ESG PYROTECH™ 630 glass, 12 mm to 16 mm steel spacer with 4 mm or greater float, toughened or laminated glass (edge of glass wrapped with Aluminium foil)*. See Table 1 for approved Fire Resistant ESG Laminated Security glazing products satisfying security Standards LPS1270 sustained physical attack, EN356 manual attack, EN1063 ballistic attack and for use in privacy and acoustics applications. Note: (performance levels determined by Essex Safety Glass).
- 2) 15 mm by 3 mm ceramic fibre based glazing tape.
- 3 19 mm high by 14 mm wide with a 5x5 mm bolection return (chamfered by 16°) hardwood glazing beads, minimum density 640 kg/m³.
- (4) 50 mm long Ø2 mm steel pins at 150 mm centres and 50 mm from corners (35° to glass).
- (5) Hardwood liner min. 6mm thick & 640 kg/m³ density.
- (6) Nominally 44 mm thick FD30 timber door leaf.
- (7) Non-combustible setting blocks and 10 x 1 mm Interdens liner (liner to all edges).

The doorset shall be CERTIFIRE approved or have test evidence for the inclusion of apertures of the proposed dimensions.

* The IGU must be oriented such that the float, toughened or laminated glass is on the fire risk side. If the fire risk side cannot be identified or may be from either direction, then this system shall not be used.

This Certificate of Approval relates to the sizes of ESG PYROTECH[™] 630 IGUs shown in Figure 10 below, when used in conjunction with the above system.



The aspect ratio of the glass may be unlimited within these aperture dimensions.

Radiation performance was not measured on this size. On a previous test for an IGU of size 632 mm wide by 789 mm high, maximum area 0.5 m², a performance of 15 kW/m² was measured after 21 minutes.

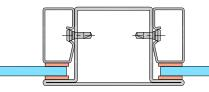
Page 14 of 28 Signed

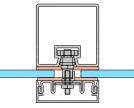


ESG PYROTECH[™] 630 (including ESG Laminated glass variants) when glazed in steel framed screens for periods of 30 minutes integrity

The screens shall be no greater than 4000 mm high unless suitable tie backs and/or fire protected structural supports are provided. The glass shall be ESG PYROTECH[™] 630 glass (edge of glass wrapped with Aluminium foil) or laminate constructions utilising combinations of approved ESG PYROTECH[™] Fire Resistant Glass, bonded together with interlayer(s) installed into a previously tested framing system (which is covered appropriately by test or assessment evidence) e.g. Wrightstyle, Schuco, Forster, Jansen, including Jansen Economy 50 and 60 systems, using pressure plate glazing, screw-fixed or clip-on retaining beads, see examples below. The glass shall be glazed into the screen with ceramic fibre gasket on both faces and set on setting blocks, which comprise calcium silicate material to determine the correct edge cover. For 60 minute ratings, the top edges of the panes shall be bonded to the gasket on both faces, with Autostic adhesive.

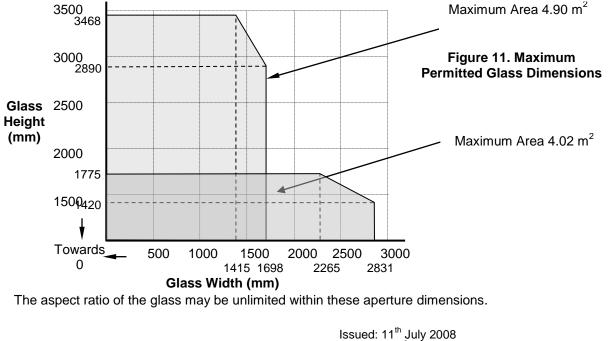
See Table 1 for approved Fire Resistant ESG Laminated Security glazing products satisfying security Standards LPS1270 sustained physical attack, EN356 manual attack, EN1063 ballistic attack and for use in privacy and acoustics applications. **Note:** (performance levels determined by Essex Safety Glass).





Maximum Permitted Pane Dimensions

This Certificate of Approval relates to the sizes of ESG PYROTECH[™] 630 glass & ESG Laminated Fire Resistant Glass variants shown in Figure 11 below, when used in conjunction with the above systems:



Page 15 of 28 Signed



ESG PYROTECH[™] 630 IGUs^{*} (including ESG Laminated glass variants) when glazed in steel screens for periods of 30 minutes integrity

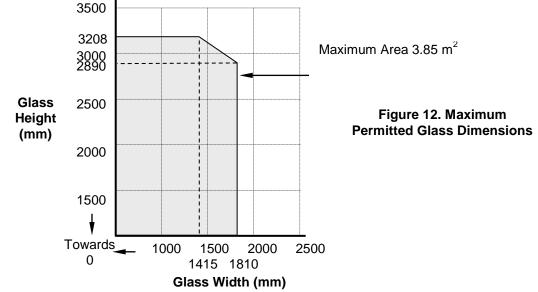
The screens shall be no greater than 4000 mm high unless suitable tie backs and/or fire protected structural supports are provided.

The glass shall be installed into a previously tested framing system (which is covered appropriately by test or assessment evidence) e.g. Wrightstyle, Schuco, Forster, Jansen, including Jansen Economy 50 and 60 systems, using pressure plate glazing, screw-fixed or clip-on retaining beads, see examples below. The IGU* shall comprise 6 mm ESG PYROTECH[™] 630 glass, a 12 mm to 16 mm spacer bar and 4 mm or greater float, toughened or laminated glass. The glass shall be glazed into the screen with ceramic fibre gasket on both faces and set on setting blocks, which comprise calcium silicate material to determine the correct edge cover. For 60 minute ratings, the top edges of the panes shall be bonded to the gasket on both faces, with Autostic adhesive.

See Table 1 for approved Fire Resistant ESG Laminated Security glazing products satisfying security Standards LPS1270 sustained physical attack, EN356 manual attack, EN1063 ballistic attack and for use in privacy and acoustics applications. **Note:** (performance levels determined by Essex Safety Glass).

Maximum Permitted Pane Dimensions

This Certificate of Approval relates to the sizes of ESG PYROTECH[™] 630 IGUs & ESG Laminated Fire Resistant Glass variants shown in Figure 12 below, when used in conjunction with above systems



* The IGU must be oriented such that the float, toughened or laminated glass is on the fire risk side. If the fire risk side cannot be identified or may be from either direction, then this system shall not be used.

The aspect ratio of the glass may be unlimited within these aperture dimensions.

Page 16 of 28 Signed



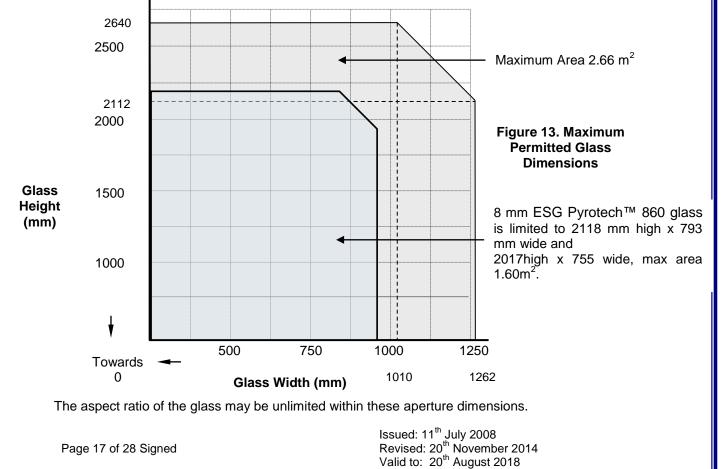
ESG PYROTECH[™] 630 and 860 (including ESG Laminated glass variants) in single steel framed doors for periods of 30 minutes integrity

The glass shall be installed into a previously tested steel doorset (which is covered appropriately by test, assessment evidence or CERTIFIRE approval) e.g. Wrightstyle, Schuco, Forster, Jansen, including Jansen Economy 50 and 60 systems. The glass pane shall comprise single 6 mm ESG PYROTECH[™] 630 glass, and approved ESG Laminated glass, glazed into the door with ceramic fibre gasket on both faces and set on PU setting blocks to determine the correct edge cover and expansion allowance. 6 mm ESG PYROTECH[™] 630 glass can be replaced with 8 mm **ESG PYROTECH[™] 860 glass** glazed into the door with Intumescent Seals 60 Plus glazing strips capped off with Arbosil 1070 a one part fire resisting silicone sealant applied to cover the intumescent sealant.

See Table 1 for approved Fire Resistant ESG Laminated Security glazing products satisfying security Standards LPS1270 sustained physical attack, EN356 manual attack, EN1063 ballistic attack and for use in privacy and acoustics applications. **Note:** (performance levels determined by Essex Safety Glass).

Maximum Permitted Pane Dimensions

This Certificate of Approval relates to the sizes of ESG PYROTECH[™] 630 and 860 glass & ESG Laminated Fire Resistant Glass variants shown in Figure 13 below, when used in conjunction with previously tested steel doorsets:





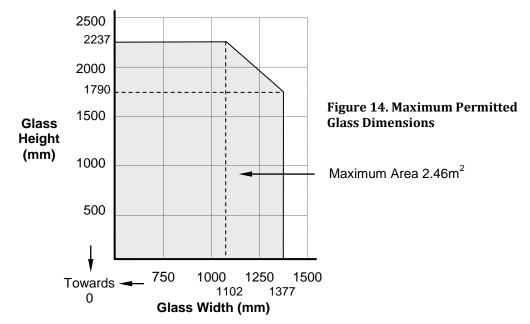
ESG PYROTECH[™] 630 IGUs^{*} (including ESG Laminated glass variants) in single steel framed doors for periods of 30 minutes integrity

The glass shall be installed into a previously tested steel doorset (which is covered appropriately by test, assessment evidence or CERTIFIRE approval) e.g. Wrightstyle, Schuco, Forster, Jansen, including Jansen Economy 50 and 60 systems. The IGU* shall comprise 6 mm ESG PYROTECH[™] 630 glass, a 12 mm to 16 mm spacer bar and 4 mm or greater float, toughened or laminated glass. The ESG PYROTECH[™] 630 and approved ESG Laminated glass IGUs* are glazed into the door with ceramic fibre gasket on both faces and set on setting blocks, which comprise calcium silicate material to determine the correct edge cover and expansion allowance.

See Table 1 for approved Fire Resistant ESG Laminated Security glazing products satisfying security Standards LPS1270 sustained physical attack, EN356 manual attack, EN1063 ballistic attack and for use in privacy and acoustics applications. **Note:** (performance levels determined by Essex Safety Glass).

Maximum Permitted Pane Dimensions

This Certificate of Approval relates to the sizes of ESG PYROTECH[™] 630 IGUs^{*} & ESG Laminated Fire Resistant Glass variants shown in Figure 14 below, when used in conjunction with previously tested steel doorsets:



* The IGU must be oriented such that the float, toughened or laminated glass is on the fire risk side. If the fire risk side cannot be identified or may be from either direction, then this system shall not be used.

The aspect ratio of the glass may be unlimited within these aperture dimensions.

Page 18 of 28 Signed



ESG PYROTECH[™] 630 and 860 IGUs^{*} (including ESG Laminated glass variants) in double steel framed doors for periods of 30 minutes integrity

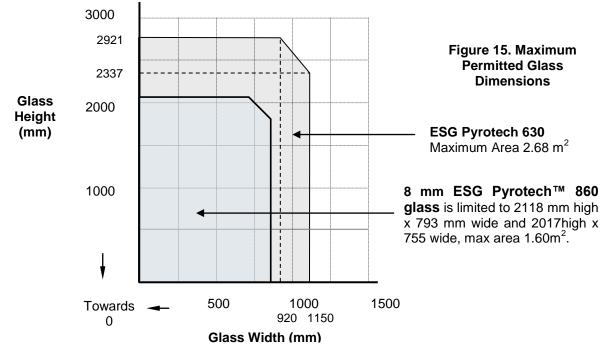
The glass shall be installed into a previously tested steel doorset (which is covered appropriately by test, assessment evidence or CERTIFIRE approval) e.g. Wrightstyle, Schuco, Forster, Jansen, including Jansen Economy 50 and 60 systems. The IGU* shall comprise 6 mm ESG PYROTECH[™] 630 glass, a 12 mm to 16 mm spacer bar and 4 mm or greater float, toughened or laminated glass. glazed into the door with ceramic fibre gasket on both faces and set on PU setting blocks to determine the correct edge cover and expansion allowance.

6 mm ESG PYROTECH[™] 630 glass can be replaced with 8 mm **ESG PYROTECH[™] 860 glass** glazed into the door with Intumescent Seals 60 Plus glazing strips capped off with Arbosil 1070 a one part fire resisting silicone sealant applied to cover the intumescent sealant.

See Table 1 for approved Fire Resistant ESG Laminated Security glazing products satisfying security Standards LPS1270 sustained physical attack, EN356 manual attack, EN1063 ballistic attack and for use in privacy and acoustics applications. **Note:** (performance levels determined by Essex Safety Glass).

Maximum Permitted Pane Dimensions

This Certificate of Approval relates to the sizes of ESG PYROTECH[™] 630 and 860 IGUs & ESG Laminated Fire Resistant Glass variants shown in Figure 15 below, when used in conjunction with previously tested steel doorsets:



* The IGU must be oriented such that the float, toughened or laminated glass is on the fire risk side. If the fire risk side cannot be identified or may be from either direction, then this system shall not be used.

The aspect ratio of the glass may be unlimited within these aperture dimensions.

Page 19 of 28 Signed



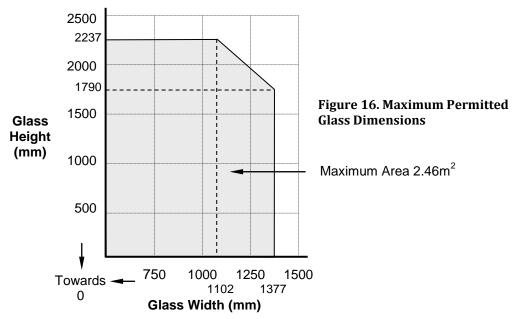
ESG PYROTECH[™] 630 IGUs* (including ESG Laminated glass variants) in double steel framed doors for periods of 30 minutes integrity

The glass shall be installed into a previously tested steel doorset (which is covered appropriately by test, assessment evidence or CERTIFIRE approval) e.g. Wrightstyle, Schuco, Forster, Jansen, including Jansen Economy 50 and 60 systems. The IGU* shall comprise 6 mm ESG PYROTECH[™] 630 glass, a 12 mm to 16 mm spacer bar and 4 mm or greater float, toughened or laminated glass*. The ESG PYROTECH[™] 630 and approved ESG Laminated glass IGUs* are glazed into the door with ceramic fibre gasket on both faces and set on setting blocks, which comprise calcium silicate material to determine the correct edge cover and expansion allowance.

See Table 1 for approved Fire Resistant ESG Laminated Security glazing products satisfying security Standards LPS1270 sustained physical attack, EN356 manual attack, EN1063 ballistic attack and for use in privacy and acoustics applications. **Note:** (performance levels determined by Essex Safety Glass).

Maximum Permitted Pane Dimensions

This Certificate of Approval relates to the sizes of ESG PYROTECH[™] 630 IGUs* & ESG Laminated Fire Resistant Glass variants shown in Figure 16 below, when used in conjunction with previously tested steel doorsets:



* The IGU must be oriented such that the float, toughened or laminated glass is on the fire risk side. If the fire risk side cannot be identified or may be from either direction, then this system shall not be used.

The aspect ratio of the glass may be unlimited within these aperture dimensions.

Page 20 of 28 Signed



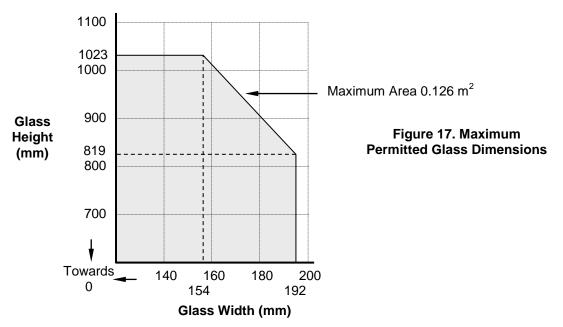
ESG PYROTECH[™] 660 IGUs* (including ESG Laminated glass variants) in steel framed doors for periods of 60 minutes integrity

The glass shall be installed into a previously tested steel doorset (which is covered appropriately by test, assessment evidence or CERTIFIRE approval) e.g. Wrightstyle, Schuco, Forster, Jansen, including Jansen Economy 50 and 60 systems. The IGU* shall comprise 6 mm ESG PYROTECH[™] 660 glass, a 12 mm to 16 mm spacer bar and 4 mm or greater float, toughened or laminated glass. The ESG PYROTECH[™] 660 and approved ESG Laminated glass IGUs* are glazed into the door with ceramic fibre gasket on both faces and set on setting blocks, which comprise calcium silicate material to determine the correct edge cover and expansion allowance.

See Table 2 for approved Fire Resistant ESG Laminated Security glazing products satisfying security Standards LPS1270 sustained physical attack, EN356 manual attack, EN1063 ballistic attack and for use in privacy and acoustics applications. **Note:** (performance levels determined by Essex Safety Glass).

Maximum Permitted Pane Dimensions

This Certificate of Approval relates to the sizes of IGUs of ESG PYROTECH[™] 660 IGUs^{*} & ESG Laminated Fire Resistant Glass variants shown in Figure 17 below, when used in conjunction with previously tested steel doorsets:



* The IGU must be oriented such that the float, toughened or laminated glass is on the fire risk side. If the fire risk side cannot be identified or may be from either direction, then this system shall not be used.

The aspect ratio of the glass may be unlimited within these aperture dimensions.

Page 21 of 28 Signed



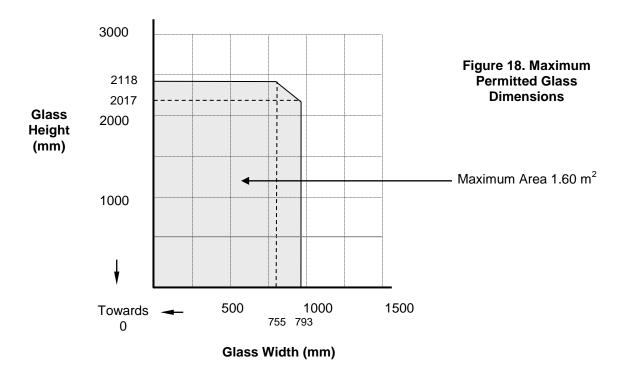
ESG PYROTECH[™] 860 (including ESG Laminated glass variants) in single and double leaf steel framed doors for periods of 60 minutes integrity

The glass shall be installed into a previously tested steel doorset (which is covered appropriately by test, assessment evidence or CERTIFIRE approval) e.g. Wrightstyle, Schuco, Forster, Jansen, including Jansen Economy 50 and 60 systems. The glass pane shall comprise single 8 mm **ESG PYROTECH™ 860 glass** glazed into the door with Intumescent Seals 60 Plus glazing strips capped off with Arbosil 1070 a one part fire resisting silicone sealant applied to cover the intumescent sealant.

See Table 2 for approved Fire Resistant ESG Laminated Security glazing products satisfying security Standards LPS1270 sustained physical attack, EN356 manual attack, EN1063 ballistic attack and for use in privacy and acoustics applications. **Note:** (performance levels determined by Essex Safety Glass).

Maximum Permitted Pane Dimensions

This Certificate of Approval relates to the sizes of ESG PYROTECH[™] 860 glass & ESG Laminated Fire Resistant Glass variants shown in Figure 18 below, when used in conjunction with previously tested steel doorsets:



The aspect ratio of the glass may be unlimited within these aperture dimensions.

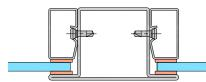
Page 22 of 28 Signed

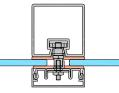


ESG PYROTECH[™] 660 (including ESG Laminated glass variants) when glazed in steel framed screens for periods of 60 minutes integrity

The screens shall be no greater than 4000 mm high unless suitable tie backs and/or fire protected structural supports are provided. The glass shall be ESG PYROTECH[™] 660 glass (edge of glass wrapped with Aluminium foil) or laminate constructions utilising combinations of approved ESG PYROTECH[™] Fire Resistant Glass, bonded together with interlayer(s) installed into a previously tested framing system (which is covered appropriately by test or assessment evidence) e.g. Wrightstyle, Schuco, Forster, Jansen, including Jansen Economy 50 and 60 systems, using pressure plate glazing, screw-fixed or clip-on retaining beads, see examples below. The glass shall be glazed into the screen with ceramic fibre gasket on both faces and set on setting blocks, which comprise calcium silicate material to determine the correct edge cover. For 60 minute ratings, the top edges of the panes shall be bonded to the gasket on both faces, with Autostic adhesive.

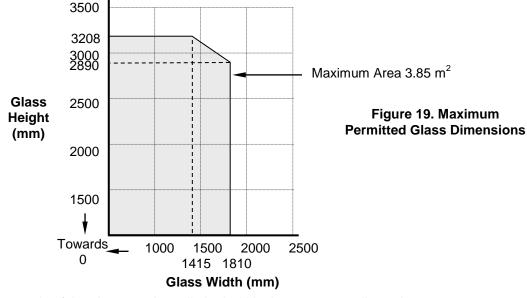
See Table 2 for approved Fire Resistant ESG Laminated Security glazing products satisfying security Standards LPS1270 sustained physical attack, EN356 manual attack, EN1063 ballistic attack and for use in privacy and acoustics applications. **Note:** (performance levels determined by Essex Safety Glass).





Maximum Permitted Pane Dimensions

This Certificate of Approval relates to the sizes of ESG PYROTECH[™] 660 glass & ESG laminated fire resistant glass shown in Figure 19 below, when used in conjunction with above systems:



The aspect ratio of the glass may be unlimited within these aperture dimensions. Radiation performance of 17 minutes to 15 kW/m^2 up to a maximum screen area of 9 m^2

Page 23 of 28 Signed



ESG PYROTECH[™] 660 IGUs^{*} (including ESG Laminated glass variants) when glazed in steel framed screens for periods of 60 minutes integrity

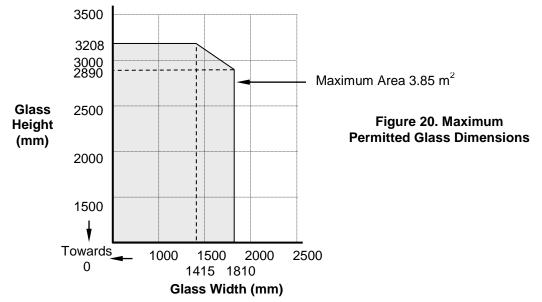
The screens shall be no greater than 4000 mm high unless suitable tie backs and/or fire protected structural supports are provided.

The glass shall be installed into a previously tested framing system (which is covered appropriately by test, assessment evidence or CERTIFIRE approval) e.g. Wrightstyle, Schuco, Forster, Jansen, including Jansen Economy 50 and 60 systems using pressure plate glazing, screw-fixed or clip-on retaining beads. The IGU* shall comprise 6 mm ESG PYROTECH[™] 660 glass, a 12 mm to 16 mm spacer bar and 4 mm or greater float, toughened or laminated glass*. The ESG PYROTECH[™] 660 and approved ESG Laminated glass IGUs* are glazed into the screen with ceramic fibre gasket on both faces and set on setting blocks, which comprise calcium silicate material to determine the correct edge cover and expansion allowance. The top edges of the panes shall be bonded to the gasket on both faces, with Autostic adhesive.

See Table 2 for approved Fire Resistant ESG Laminated Security glazing products satisfying security Standards LPS1270 sustained physical attack, EN356 manual attack, EN1063 ballistic attack and for use in privacy and acoustics applications. **Note:** (performance levels determined by Essex Safety Glass).

Maximum Permitted Pane Dimensions

This Certificate of Approval relates to the sizes of ESG PYROTECH[™] 660 IGUs & ESG laminated fire resistant glass shown in Figure 20 below, when used in conjunction with above systems



* The IGU must be oriented such that the float, toughened or laminated glass is on the fire risk side. If the fire risk side cannot be identified or may be from either direction, then this system shall not be used.

The aspect ratio of the glass may be unlimited within these aperture dimensions.

Page 24 of 28 Signed



ESG PYROTECH[™] 630, 660 and 860 single panes, (including ESG Laminated glass variants) for periods of 30 minutes integrity - Table 1 supplementary

ESG PYROTECH[™] Fire Resistant Laminated Security glazing products have been fire assessed for use in timber doors, timber screens, steel doors and steel screen systems as pertained in the current scope of CF628. It should be noted that when using these products, all systems and doors must be of a suitable construction and thickness to adequately incorporate these glazing products and required beads.

The direction of glazing for all product variants is to be advised by Essex Safety Glass as it depends on the construction of the glazed panels and the position of the PyrotechTM Fire resistant glass pane(s) in the construction and the direction of fire attack.

Note: The performance levels of the products detailed in table 1 have been determined and supplied by Essex Safety Glass

| Product | Level | Thickness (mm) | Weight (Kg/m²) |
|---|------------------------|----------------|----------------|
| ESG Pyrotech 630 | Single Pane | 6 | 15 |
| ESG Pyrotech 860 | Single Pane | 8 | 20 |
| ESG Pyrotech 1330L Safe | Standard Laminate | 13.5 | 31 |
| ESG Pyrotech 1130L Acoustic | Acoustic Laminate | 11.5 | 26 |
| ESG Pyrotech 1330L Acoustic | Acoustic Laminate | 13.5 | 31 |
| ESG Switchable LCD Privacy Pyrotech 1230L | Switchable LCD Privacy | 11.9 | 26 |
| ESG Switchable LCD Privacy Pyrotech 1430L | Switchable LCD Privacy | 13.9 | 31 |
| ESG Pyrotech 1230L Secure P4A | EN356 P4A | 12.3 | 26 |
| ESG Pyrotech 1430L Secure P5A | EN356 P5A | 14.3 | 31 |
| ESG Pyrotech Secure P6B/E30 | EN356 P6B | 16.5 | 34 |
| ESG Pyrotech Secure P7B/E30 | EN356 P7B | 15.5 | 33 |
| ESG Pyrotech Secure P7B/E30 | EN356 P7B | 16.5 | 34 |
| ESG Pyrotech Secure P8B/E30 | EN356 P8B | 17.5 | 35 |
| ESG Pyrotech Secure P8B/E30 | EN356 P8B | 18.5 | 37 |
| ESG Pyrotech Secure LPS 1270/001/17/E30 | LPS 1270 001 | 17 | 37 |
| ESG Pyrotech Secure LPS 1270/012/21/E30 | LPS 1270 012 | 21 | 39 |
| ESG Pyrotech Secure LPS 1270/013/23/E30 | LPS 1270 013 | 23 | 42 |
| ESG Pyrotech Secure LPS 1270/123/27/E30 | LPS 1270 123 | 27 | 46 |
| ESG Pyrotech Secure LPS 1270/113/34/E30 | LPS 1270 113 | 34 | 60 |
| ESG Pyrotech Secure LPS 1270/224/42/E30 | LPS 1270 224 | 42 | 72 |
| ESG Pyrotech Secure LPS 1270/234/46/E30 | LPS 1270 234 | 46 | 69 |
| ESG Pyrotech Secure LPS 1270/235/60/E30 | LPS 1270 235 | 60 | 100 |

Page 25 of 28 Signed





ESG PYROTECH[™] 630, 660 and 860 single panes, (including ESG Laminated glass variants) for periods of 30 minutes integrity - Table 1 supplementary (continued)

ESG PYROTECH[™] Fire Resistant Laminated Security glazing products have been fire assessed for use in timber doors, timber screens, steel doors and steel screen systems as pertained in the current scope of CF628. It should be noted that when using these products, all systems and doors must be of a suitable construction and thickness to adequately incorporate these glazing products and required beads.

The direction of glazing for all product variants is to be advised by Essex Safety Glass as it depends on the construction of the glazed panels and the position of the PyrotechTM Fire resistant glass pane(s) in the construction and the direction of fire attack.

Note: The performance levels of the products detailed in table 1 have been determined and supplied by Essex Safety Glass

| Product | Level | Thickness (mm) | Weight (Kg/m²) |
|--|-------------|----------------|----------------|
| ESG Pyrotech Secure Ballistic/BR1/NS/E30 | EN1063 BR1 | 27 | 53 |
| ESG Pyrotech Secure Ballistic/BR2/NS/E30 | EN1063 BR2 | 27 | 53 |
| ESG Pyrotech Secure Ballistic/BR3/NS/E30 | EN1063 BR3 | 27 | 53 |
| ESG Pyrotech Secure Ballistic/BR4/NS/E30 | EN1063 BR4 | 33 | 62 |
| ESG Pyrotech Secure Ballistic/BR5/NS/E30 | EN1063 BR5 | 42 | 88 |
| ESG Pyrotech Secure Ballistic/BR6/NS/E30 | EN1063 BR6 | 50 | 107 |
| ESG Pyrotech Secure Ballistic/BR7/NS/E30 | EN1063 BR7 | 75 | 172 |
| ESG Pyrotech Secure Ballistic/SG1/NS/E30 | EN1063 SG1 | 33 | 67 |
| ESG Pyrotech Secure Ballistic/SG2/NS/E30 | EN1063 SG2 | 42 | 87 |
| ESG Pyrotech Secure Ballistic/BR1/SA/E30 | EN1063 BR1 | 38 | 84 |
| ESG Pyrotech Secure Ballistic/BR2/SA/E30 | EN1063 BR2 | 38 | 84 |
| ESG Pyrotech Secure Ballistic/BR3/SA/E30 | EN1063 BR3 | 41 | 95 |
| ESG Pyrotech Secure Ballistic/BR4/SA/E30 | EN1063 BR4 | 48 | 105 |
| ESG Pyrotech Secure Ballistic/BR5/SA/E30 | EN1063 BR5 | 52 | 115 |
| ESG Pyrotech Secure Ballistic/BR6/SA/E30 | EN1063 BR6 | 67 | 153 |
| ESG Pyrotech Secure Ballistic/BR7/SA/E30 | EN1063 BR7 | 92 | 214 |
| ESG Pyrotech Secure Ballistic/SG1/SA/E30 | EN1063 SG1 | 50 | 109 |
| ESG Pyrotech Secure Ballistic/SG2/SA/E30 | EN1063 SG2 | 61 | 142 |
| ESG Pyrotech Secure Ballistic/AK47 DGU/SA/E30 | EN1063 AK47 | 51 | 94 |

Page 26 of 28 Signed



ESG PYROTECH[™] 630, 660 and 860 single panes, (including ESG Laminated glass variants) for periods of 60 minutes integrity - Table 2 supplementary

ESG PYROTECH[™] Fire Resistant Laminated Security glazing products have been fire assessed for use in timber doors, timber screens, steel doors and steel screen systems as pertained in the current scope of CF628. It should be noted that when using these products, all systems and doors must be of a suitable construction and thickness to adequately incorporate these glazing products and required beads.

The direction of glazing for all product variants is to be advised by Essex Safety Glass as it depends on the construction of the glazed panels and the position of the PyrotechTM Fire resistant glass pane(s) in the construction and the direction of fire attack.

Note: The performance levels of the products detailed in table 2 have been determined and supplied by Essex Safety Glass

| Product | Level | Thickness (mm) | Weight (Kg/m²) |
|---|------------------------|----------------|----------------|
| ESG Pyrotech 660 | Single Pane | 6 | 15 |
| ESG Pyrotech 860 | Single Pane | 8 | 20 |
| ESG Pyrotech 1160L Safe | Standard Laminate | 11.5 | 26 |
| ESG Pyrotech 1360L Safe | Standard Laminate | 13.5 | 31 |
| ESG Pyrotech 1160L Acoustic | Acoustic Laminate | 11.5 | 26 |
| ESG Pyrotech 1360L Acoustic | Acoustic Laminate | 14.3 | 31 |
| ESG Switchable LCD Privacy Pyrotech 1260L | Switchable LCD Privacy | 11.9 | 26 |
| ESG Switchable LCD Privacy Pyrotech 1460L | Switchable LCD Privacy | 13.9 | 31 |
| ESG Pyrotech 1260L Secure P4A | EN356 P4A | 12.3 | 26 |
| ESG Pyrotech 1460L Secure P5A | EN356 P5A | 14.3 | 31 |
| ESG Pyrotech Secure P6B/E60 | EN356 P6B | 16.5 | 34 |
| ESG Pyrotech Secure P7B/E60 | EN356 P7B | 15.5 | 33 |
| ESG Pyrotech Secure P7B/E60 | EN356 P7B | 16.5 | 34 |
| ESG Pyrotech Secure P8B/E60 | EN356 P8B | 17.5 | 35 |
| ESG Pyrotech Secure P8B/E60 | EN356 P8B | 18.5 | 37 |
| ESG Pyrotech Secure LPS 1270/001/17/E60 | LPS 1270 001 | 17 | 37 |
| ESG Pyrotech Secure LPS 1270/012/21/E60 | LPS 1270 012 | 21 | 39 |
| ESG Pyrotech Secure LPS 1270/013/23/E60 | LPS 1270 013 | 23 | 42 |
| ESG Pyrotech Secure LPS 1270/123/27/E60 | LPS 1270 123 | 27 | 46 |
| ESG Pyrotech Secure LPS 1270/113/34/E60 | LPS 1270 113 | 34 | 60 |
| ESG Pyrotech Secure LPS 1270/224/42/E60 | LPS 1270 224 | 42 | 72 |
| ESG Pyrotech Secure LPS 1270/234/46/E60 | LPS 1270 234 | 46 | 69 |
| ESG Pyrotech Secure LPS 1270/235/60/E60 | LPS 1270 235 | 60 | 100 |

Page 27 of 28 Signed



ESG PYROTECH[™] 630, 660 and 860 single panes, (including ESG Laminated glass variants) for periods of 60 minutes integrity - Table 2 supplementary (continued)

ESG PYROTECH[™] Fire Resistant Laminated Security glazing products have been fire assessed for use in timber doors, timber screens, steel doors and steel screen systems as pertained in the current scope of CF628. It should be noted that when using these products, all systems and doors must be of a suitable construction and thickness to adequately incorporate these glazing products and required beads.

The direction of glazing for all product variants is to be advised by Essex Safety Glass as it depends on the construction of the glazed panels and the position of the PyrotechTM Fire resistant glass pane(s) in the construction and the direction of fire attack.

Note: The performance levels of the products detailed in table 2 have been determined and supplied by Essex Safety Glass

| Product | Level | Thickness (mm) | Weight (Kg/m²) |
|--|-------------|----------------|----------------|
| ESG Pyrotech Secure Ballistic/BR1/NS/E60 | EN1063 BR1 | 27 | 53 |
| ESG Pyrotech Secure Ballistic/BR2/NS/E60 | EN1063 BR2 | 27 | 53 |
| ESG Pyrotech Secure Ballistic/BR3/NS/E60 | EN1063 BR3 | 27 | 53 |
| ESG Pyrotech Secure Ballistic/BR4/NS/E60 | EN1063 BR4 | 33 | 62 |
| ESG Pyrotech Secure Ballistic/BR5/NS/E60 | EN1063 BR5 | 42 | 88 |
| ESG Pyrotech Secure Ballistic/BR6/NS/E60 | EN1063 BR6 | 50 | 107 |
| ESG Pyrotech Secure Ballistic/BR7/NS/E60 | EN1063 BR7 | 75 | 172 |
| ESG Pyrotech Secure Ballistic/SG1/NS/E60 | EN1063 SG1 | 33 | 67 |
| ESG Pyrotech Secure Ballistic/SG2/NS/E60 | EN1063 SG2 | 42 | 87 |
| ESG Pyrotech Secure Ballistic/BR1/SA/E60 | EN1063 BR1 | 38 | 84 |
| ESG Pyrotech Secure Ballistic/BR2/SA/E60 | EN1063 BR2 | 38 | 84 |
| ESG Pyrotech Secure Ballistic/BR3/SA/E60 | EN1063 BR3 | 41 | 95 |
| ESG Pyrotech Secure Ballistic/BR4/SA/E60 | EN1063 BR4 | 48 | 105 |
| ESG Pyrotech Secure Ballistic/BR5/SA/E60 | EN1063 BR5 | 52 | 115 |
| ESG Pyrotech Secure Ballistic/BR6/SA/E60 | EN1063 BR6 | 67 | 153 |
| ESG Pyrotech Secure Ballistic/BR7/SA/E60 | EN1063 BR7 | 92 | 214 |
| ESG Pyrotech Secure Ballistic/SG1/SA/E60 | EN1063 SG1 | 50 | 109 |
| ESG Pyrotech Secure Ballistic/SG2/SA/E60 | EN1063 SG2 | 61 | 142 |
| ESG Pyrotech Secure Ballistic/AK47 DGU/SA/E60 | EN1063 AK47 | 51 | 94 |

Page 28 of 28 Signed