Kohlangaz

GAS FIRES 2014

Kohlangaz Year Guarantee

Kohlangaz

WELCOME TO KOHLANGA7

At Kohlangaz we know how important it is to create a stylish and relaxing living environment. That's why we've developed this collection of versatile and affordable gas fires to complement all tastes and lifestyles.

I believe our success stems from a combination of innovative design, investment in technology and the highest quality manufacturing standards. As a result all Kohlangaz fires carry a 2 year guarantee to reflect my belief in their guality and durability, and our experienced Kohlangaz retailers are hand-picked to give you the very best advice and service.

This brochure has been designed to make the purchase of your new Kohlangaz fire as simple as possible.

I hope you will find it both informative and inspiring.





All Kohlangaz gas fires carry the peace of mind of a 2 Year Guarantee and the reassurance of a flame supervision device on all models. This device immediately cuts off the gas supply in the unlikely event of the flame being extinguished through blockage.

Our 2 Year Guarantee is subject to terms and conditions including annual services and annual replacement of the oxy-pilot assembly carried out by a Gas Safe Register engineer.

DSI. Product Testing & Certification

All our gas fires are independently tested, approved and verified by the British Standards Institution (BSI) to meet the most up to date standards for performance, safety and efficiency.

The BSI is an independent organisation. They are not owned by the government, industry or shareholders, which means that they can be totally objective with regards testing and certification. This gives their assessments more authority than those of an organization that has a vested interest in promoting its members.

They have some of the most experienced and knowledgeable staff in the world and are recognised internationally for their technical expertise, quality services and in-depth knowledge of gas, electrical, oil and solid fuel product testing and certification.

The wide-ranging capability of their testing facilities and the broad expertise and knowledge of their testing and certification staff ensures our products are rigorously tested with the utmost integrity.



Today BFM Europe is the fastest growing domestic fire producer in the country with an unequalled reputation for quality and services.

Every Kohlangaz branded gas fire is developed and manufactured in Britain at our purpose built, state-of-the-art facility in Stoke-on-Trent.

Contents

An introduction to High Efficiency fires 3 Before you begin	
Fires suitable for brick chimney (Class 1) & pre-fabricated (Class 2) flue types	_
Langley Slimline	5
Gosford	3
Gosford Plus	7
Gosford HE	3
Fires suitable for pre-cast, brick chimney (Class 1) & pre-fabricated (Class 2) flue types	
Delamere	
Delamere	9
Delamere Plus	
)
Delamere Plus	1
Delamere Plus) 1 2
Delamere Plus) 1 2



Before you begin...

Type of Chimney or Flue

The type of chimney or flue you have dictates the type of fire you can have. But if you're not sure, then take a look at your roof and compare it with the simple guide below. It's worth remembering that a full depth fire often requires a traditional chimney or rebate on the fire surround, whilst a slimline fire will fit virtually any chimney or flue.



Brick Chimney

Apart from products designed for "no chimney" applications, all Kohlangaz products will fit brick chimneys. They are easily recognisable by a chimney stack with accompanying terracotta pot or gas terminal.



Pre-Fabricated Flue

Pre-fabricated flues are easily identifiable by a metal flue and terminal on the roof and a metal flue box behind the fire.



Pre-Cast Flue

Pre-cast flues can be identified by a ridge vent or metal flue tube and terminal on the roof. Constructed from concrete or clay blocks they form a rectangular section flue. All Kohlangaz fires featuring this icon are only suitable for pre-cast flues conforming to BS EN 1858.

Controls



Manual Control

A simple and discreet control system located behind the fire's fascia or fret on inset fires.



Slide Control

Convenient control that eliminates the necessity of bending down.



Easy Flame Control (EFC)

Discreet, easy access buttons are used to ignite the fire and adjust heat and flame height.



Fully Automatic Remote Control

The remote control handset is used to light the fire as well as to adjust the flame height and heat output.

Power Supply

Every fire in this brochure is suitable for natural gas only.



Natural Gas

If you have a gas meter then you will have natural gas



LP0

LPG is the most popular alternative to natural gas

Can't see a Chimney or Flue?

If you can't see a chimney or flue like the ones described above, then you will require a Balanced Flue fire.




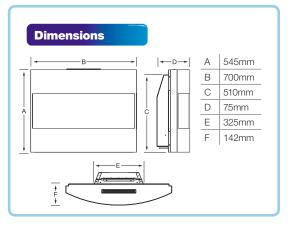
Balanced Flue

Balanced Flue fires use a horizontal pipe to vent directly outside. An electricity supply is not required for Balanced Flue products.



The Langley Slimline has been specifically designed to fit a standard Pre-Cast flue without compromising style and performance. It features a contemporary curved black steel fascia, framing a beautifully realistic log fuel effect and is operated by a fully automatic remote control system.






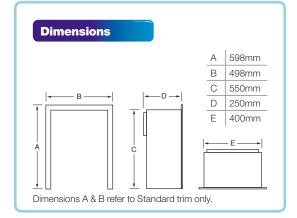




Gosford


The Gosford features one of the most realistic coal effects on the market and offers an amazing 4kW of heat. This open fronted fire is able to deliver a higher output through the use of a heat exchanger which draws in the cool room air and converts it to warm convected air. Manual or slide control models are available and you can create your own style with a choice of any Kohlangaz trim, fret or fascia (see page 15).

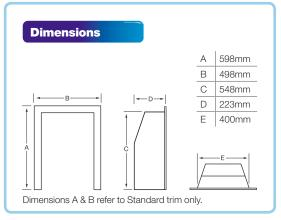






The Gosford Plus is our first full depth open-fronted high efficiency gas fire. You can now achieve the look of a real open coal fire at an incredible 74% net efficiency. Suitable for installation into standard chimneys or pre-fabricated flues the Gosford Plus comes in a choice of manual, slide, easy flame or remote control and can be styled to suit your home with our wide range of trims and frets (see page 15).





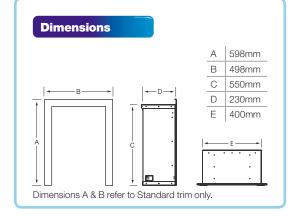






If you're looking for a gas fire with efficiency in mind this has to be the product for you. The Gosford HE glass fronted fire features our most realistic full depth coal effect fuel bed and boasts an incredible net efficiency of 89%. With a massive 4kW output the Gosford HE keeps your heat high and your fuel costs low. You can choose your preferred trim and fret combination to suit your décor, see page 15 for more details.

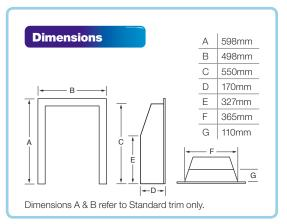




Delamere

The Delamere features an outstanding coal or optional pebble fuel effect and a beautiful flame picture. This openfronted fire provides a maximum heat output of 3.3kW and can be installed into most chimneys or flues, including pre-cast (BS EN 1858) when fitted with a 3" rebated fire surround. Customise the Delamere with our extensive range of trims, frets and fascias (see page 15).





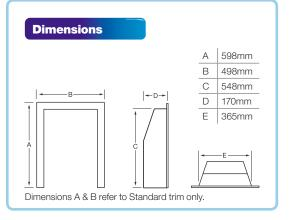






The Delamere Plus boasts an amazing 70% net efficiency and can be installed in to almost any chimney or flue, including pre-cast when fitted with a 3" rebated fire surround. This open-fronted gas fire features a highly realistic coal fuel effect and is available as a manual or slide controlled fire. A pebble fuel effect is available as an optional extra.

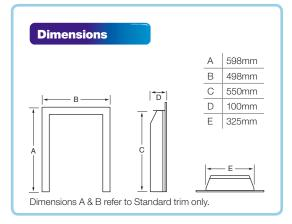




Marbury

The slimline Marbury gas fire features an attractive coal fuel bed and dancing flame effect. It is suitable for installation in to almost any home since it will fit a standard brick chimney, pre-fabricated flue or pre-cast (BS EN 1858). This fire can be purchased as a manual control fire or as a convenient slide control. A pebble fuel effect is available as an optional extra. See page 15 for trim and fret combinations.






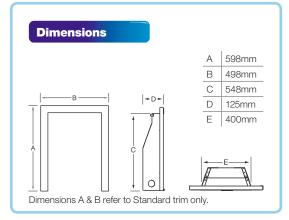






The Marbury Plus is one of the most efficient open-fronted slimline gas fires available today and with a heat output of up to 4.1kW it is also one of the warmest products suitable for a pre-cast flue. The Marbury Plus is available in a choice of manual or our easy access Easy Flame control systems. This extremely versatile fire can be styled with a wide range of Kohlangaz trims, frets or fascias and with an optional pebble fuel bed it is easy to create a look to suit your existing décor. See page 15 for more information about Kohlangaz accessories.

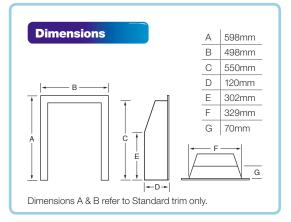




Thetford

The Thetford features one of the deepest looking fuel beds on a slimline gas fire. Designed for easy installation in to any chimney or flue, including pre-cast (BS EN 1858), this stylish fire is both versatile and affordable. This model comes with a choice of Standard trim which can be teamed with any Kohlangaz fret, or upgrade to one of our Contemporary fascias (see page 15). A pebble fuel effect is available as an optional extra.






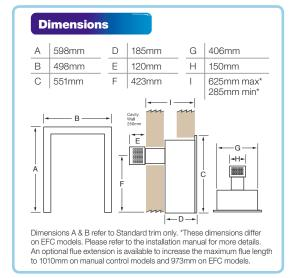




DurlstonBalanced Flue

The Durlston Balanced Flue is the perfect solution for those who like the look of a full depth fire but don't have a standard chimney or flue in their home. At 94% net this glass fronted fire is the most efficient product in our range and offers an impressive 4.0kW heat output. The Durlston Balanced Flue comes in a choice of manual or Easy Flame control and can be teamed with any Kohlangaz trim and fret. This fire can be installed easily into most standard cavity walls when fitted with a 3" rebated fire surround.





Kohlangaz Fire Accessories

Contemporary fascias*





Not available with slide control, EFC, Gosford Plus or Durlston Balanced Flue models.

Blenheim frets









Black

Chrome

Polished Silver

Brushed Silver

Balmoral frets





Grace frets





Arcadia fascias*



aold

Silver

Daisy frets







Polished Silver

Embrace fascias*



Standard trims









Ultimo trims*



*Not available with EFC models.

Brushed Silver

Gold

Silver





WARNING BFM Europe Limited is a Gas Safe Register company. We recommend that all of our fires are installed by Gas Safe Register engineers in accordance with our instructions.

DISCLAIMER Our policy is one of constant development and improvement. We therefore reserve the right to revise designs and specifications of our products without formal notice, patents pending. We always recommend our products be viewed in an approved showroom before purchase. Whilst we have taken every care in the preparation of this brochure it is not intended to replace the installation manual which provides more detailed information. Photography is for illustration purposes only and although every effort has been made to ensure accurate reproduction of typical installations and flame pictures they may vary according to fire model and flue types. We accept no liability for any loss or damage arising directly or indirectly from the use of this brochure. We recommend that all our fires are used in conjunction with central heating and not as a primary source of heat. In the interests of personal safety a suitable fireguard is recommended when children, the elderly and the infirm are present. (This brochure is copyright 2014 and must not be reproduced in whole or in any part without prior written permission).

We would like to thank OER Fireplaces (01782 319350) for providing the fire surrounds used in this brochure.



www.kohlangazfires.co.uk

Go direct to the Kohlangaz website on your smart phone or tablet device, just scan in this QR code.









