

Sauermann® part # : **DP10CE01UN23**

PISTON PUMP – CONDENSATE REMOVAL SYSTEM



Streamlined design

The new Delta Pack 80x50 offers a streamlined design to compliment wall mounted air conditioning units. It includes the new Si-10 UNIVERS'L pump which incorporates the latest in piston pump technology.

BENEFITS



Modern design

- Compact elbow and trunking design.Colour: RAL 9010 (Pure white).
- Flush fitting of all parts.
- Compliments and sits flush to the A/C unit using rubber gasket.





Silent

- Silent pump operation: 22 dBA at full power Independently tested.
- Elbow includes 'High Energy Absorbing Foam', to absorb vibration and sound.
- Anti-vibration and condensate insulation included on discharge line.



Easy installation

- Complete installation kit.
- Intuitive elbow positioning.
- Can be installed on any surface (brick, plaster, etc.).
- Increased space for refrigeration pipes (Ø max. 1/4"- 1/2" insulated).
- "Drain Safe Device" aids connection to the discharge pipe.



Easy pump maintenance

- Plug-in power cable.
- Transparent and removable reservoir.






Proven reliability

- Sauermann Inside ®: Exclusive technology.
- No filter. Designed to allow free passage of particles up to 2 mm.
- High flow Up to 20ltr/hr = Less run time.
- The Drain Safe Device retains prime and prolongs the pump life.

KIT CONTENT



- Si-10 UNIVERS'L piston pump with:
 - Integral condensate detector.
 - Clear PVC tube int. Ø 6mm L: 1 m, foam-insulated over 800 mm, fitted with a "Drain Safe Device" (ACC00216).
 - 1.5 m plug-in power cable: 2 power wires, 2 safety contact wires.
- 2-part elbow (base and cover).
- 750 mm duct.
- Ceiling duct (covers hole in false ceiling).
- Elbow/Duct gasket.
- Rubber Elbow/Split gasket.
- 500 mm flexible hose int. Ø 15 mm (connects to split).
- Vent pipe.
- 6 screws and plugs for fixing duct and elbow.
- 2 pipe clamps.

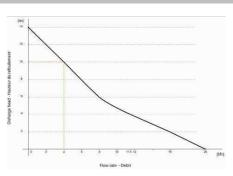
APPLICATIONS

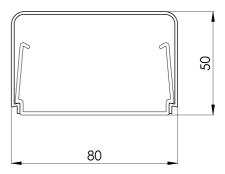
Air-conditioning wall units (connection pipes \varnothing max 1/4" – 1/2" insulated)



TECHNICAL SPECIFICATIONS

Max. flow rate	20 l/h			
Max. discharge head	10 m (4l/h)			
Max pressure	14 m (0l/h)			
Sound level at 1m according to EN ISO 3744 (Measured at LNE lab, pump operating with water, out of application)	22 dBA			
Sound level at 1m (Measured at Sauermann lab, pump operating with water)	≤ 25 dBA			
Mains supply	230 V ~ 50/60 Hz - 14 W			
Isolation class	(double isolation)			
Detection levels	ON: 18mm, OFF: 13mm, AL: 21mm			
Safety switch	NF 8 A resistive - 250 V			
Thermal protection (overheating)	194°F - 90°C (automatic restarting) 30%: 3s ON – 7s OFF			
Operating Cycle Protection	1PX4			
FIOLECTION	IF A4			
Colour	RAL 9010 – pure white			
Elbow dimensions (LxWxH)	130 x 130 x 50 mm			
Duct dimensions (LxWxH)	750 x 80 x 50 mm			
Lineset	Ø max : 1/4" - 1/2" isolated (max 6,5 kW)			
Safety standards	CE			
RoHS directive	Conform			
DEEE directive	Conform			
Packaging	1.55 kg – L763 x W225 x H62 mm			
Masterpack	10 pieces			





ACTUAL FLOW RATES (I/h)

	Total tube length Øint.6mm			
Discharge head	5 m	10 m	20 m	30 m
0 m	20	19	18	17
2 m	16	15	14	13,5
4 m	11,5	11	10,5	10
6 m		8,5	7,5	6,5
8 m		6	5	4
10 m		4	3,5	2,5

RECOMMENDED ACCESSORIES



Clear PVC hose Øint. 6mm (1/4") ACC 00105 : 5m ACC 00150 : 50m



Self-sealing fitting for drain hose Øint. 1/4" (6 mm)

ACC 00205 (x6)