

#### Focus Fireplaces The Ultimate Collection

11

Fire Surrounds Stove Surrounds and Furniture



#### Welcome to the new Focus Fireplaces brochure The Ultimate Fireplace Collection 11

All the surrounds in this brochure are manufactured using the finest timbers and materials in a modern factory in York.

Our experienced and highly skilled craftsmen have been making our superb designs for over 27 years giving us a market leading reputation for quality and service.

As each surround is individually made for each customer, we have the capability to alter or amend our mantel designs to suit your specific requirements therefore offering a fully made-to-measure service.

Further to this, you may also wish to match your new fireplace with your existing furniture or décor. The chart on page 51 and the colour illustrations on the back page clearly show all the different timbers and finishes that your chosen design can be produced in.

We have a policy of selling our products only through appointed fireplace retailers to ensure that you receive the best possible service and technical assistance.

Our website **www.focusfireplaces.co.uk** displays an even larger range of surrounds and complimentary furniture than featured in this brochure.

All the fire surrounds in this brochure are British made.





Emmerdale: Antique White

#### Emmerdale



	METRIC	IMPERIAL
Mantel	1308	51½
Mantel Depth	178	7
Surround Height	1158	45 1/8
Opening Height	889	35
Opening Width	889	35
Width at Base	1220	48
Rebate	28	11/8
Removable To	76	3



Aysgarth: Waxed Oak

	METRIC	IMPERIAL
Mantel	1346	53
Mantel Depth	178	7
Surround Height	1117	44
Opening Height	863	34
Opening Width	863	34
Width at Base	1220	48
Rebate	28	11/8
Removable To	76	3

MODERN

4

## Aysgarth

Aysgarth: Antique White





Removable To

76

3

The furniture featured on this page is from the Deighton range, details of which can be found on page 13.

#### Bowness

Deighton Side Table and Bookcase: Waxed Oak

Deighton Coffee Table: Light Oak

Bowness Fire Surround: Waxed Oak

MODERN



## Toni

	METRIC	IMPERIAL
Mantel	1371	54
Mantel Depth	229	9
Surround Height	1168	46
Opening Height	915	36
Opening Width	889	35
Width at Base	1244	49
Rebate	28	11/8
Removable To	76	3

Toni: Light/Medium Oak

#### Montreal



Tina: Light/Medium Oak

#### Tina

	METRIC	IMPERIAL
Mantel	1346	53
Mantel Depth	216	8½
Surround Height	1111	43 3/4
Opening Height	915	36
Opening Width	889	35
Width at Base	1220	48
Rebate	28	11/8
Removable To	76	3

METRIC	IMPERIAL
1370	54
228	9
1162	45 3⁄4
889	35
889	35
1270	50
28	11/8
76	3
	1370 228 1162 889 889 1270 28



Montreal: Medium Waxed Oak

MODERN



Matlock: Light Oak with Walnut Inlay

	METRIC	IMPERIAL
Mantel	1365	53 <sup>3</sup> /4
Mantel Depth	194	<b>7</b> 5⁄8
Surround Height	1090	42 1/8
Opening Height	889	35
Opening Width	889	35
Width at Base	1219	48
Rebate	28	11/8







Matlock Petite: Mahogany Finish on Solid Timber

	METRIC	IMPERIAL
Mantel	1187	46 3/4
Mantel Depth	190	7 1/2
Surround Height	1035	40 3/4
Opening Height	825	32 <sup>1</sup> / <sub>4</sub>
Opening Width	762	30
Width at Base	1092	43
Rebate	28	11/8

A smaller electric suite version of this surround is featured in the "Focus on Electric" brochure.

MODERN



Matlock Side Table and Bookcase: Waxed Oak with Walnut Inlay

HEIGHT Matlock Bookcase 810 305 1225 Matlock TV Unit 970 470 450 Matlock Coffee Table 1000 500 450 Matlock Side Table 495 495 450 Matlock Mirror 965 -710

Matlock Petite Fire Surround and Mirror: Waxed Oak with Walnut Inlay

Matlock TV Unit: Light Oak with Walnut Inlay

**66** What could be nicer than a selection of beautiful furniture to compliment the focal point of your room. Here, the Matlock bookcase, the TV unit and side table show what a stunning effect can be created with matching furniture. A matching mirror is also shown.



Windermere Fire Surround: Light/Medium Oak Deighton TV Unit: Light Oak. Deighton Side Table: Waxed Oak

# Windermere and Mere



Mere: Light/Medium Oak

WINDERMERE	METRIC	IMPERIAL
Mantel	1473	58
Mantel Depth	225	81/8
Surround Height	1194	47
Opening Height	915	36
Opening Width	889	35
Width at Base	1334	521/2
Rebate	28	11/8
Removable To	76	3

MERE	METRIC	IMPERIAL
Mantel	1320	52
Mantel Depth	203	8
Surround Height	1123	441/4
Opening Height	863	34
Opening Width	863	34
Width at Base	1206	471/2
Rebate	28	11/8
Removable To	76	3

MODERN



Plymton: Light/Medium Oak

## Plymton

	METRIC	IMPERIAL
Mantel	1320	52
Mantel Depth	197	7 <sup>3</sup> / <sub>4</sub>
Surround Height	1031	40 1/8
Opening Height	838	33
Opening Width	889	35
Width at Base	1220	48
Rebate	28	11/8
Removable To	76	3

	METRIC	IMPERIAL
Mantel	1270	50
Mantel Depth	190	7 ½
Surround Height	1098	431/4
Opening Height	889	35
Opening Width	889	35
Width at Base	1194	47
Rebate	28	11/8
Removable To	76	3





Linden: Waxed Oak





Dalton: Waxed Oak

#### Dalton

**66** The Dalton is a smaller version of the Deighton. **99** 

	METRIC	IMPERIAL
Mantel	1194	47
Mantel Depth	162	6 <sup>3</sup> /8
Surround Height	1022	401⁄4
Opening Height	851	33½
Opening Width	806	31 <sup>3</sup> /4
Width at Base	1086	42 3/4
Rebate	28	11/8

SIZES (MM)	WIDTH	DEPTH	HEIGHT
Deighton Nest of Tables - Large	495	495	450
- Small	300	300	370
Deighton Mirror	972	-	718

MODERN

12

Dalton: Teak on Oak Deighton Mirror: Teak on Oak

Deighton Nest of Tables: Teak on Oak



Deighton TV Unit: Light Oak

Mantel 1333 52½ Mantel Depth 190 7 ½ Surround Height 1047 411/4 Opening Height 863 34 Opening Width 889 35 Width at Base 1220 48 Rebate 28 11/8

DEPTH Deighton Bookcase 810 320 1225 Deighton TV Unit 970 485 450 Deighton Coffee Table 1000 500 450 Deighton Side Table 495 495 450

Deighton Coffee Table: Waxed Oak

Deighton Bookcase: Light Oak

The Deighton bookcase, TV unit, coffee table and side table have been designed to compliment the Deighton and Dalton surrounds. Available in oak and mahogany finishes.



Justine TV Unit: Light Oak Justine Coffee Table: Waxed Oak

SIZES (MM)	WIDTH	DEPTH	HEIGHT
Justine Bookcase	810	285	1225
Justine TV Unit	970	450	450
Justine Coffee Table	1000	500	450
Justine Side Table	495	495	450
Justine Mirror	900	-	648

oustine inc	ound	and oustine	1 1111 01.	rranca oan	oustine boor

JUSTINE	METRIC	IMPERIAL
Mantel	1282	501/2
Mantel Depth	165	6½
Surround Height	1111	433/4
Opening Height	889	35
Opening Width	889	35
Width at Base	1181	461/2
Rebate	28	11/8
Removable To	76	3

JUSTINE ARCH	METRIC	IMPERIAL
Mantel	1282	501/2
Mantel Depth	165	6½
Surround Height	1086	423/4
Opening Height	915	36
Opening Width	889	35
Width at Base	1181	461/2
Rebate	28	11/8
Removable To	76	3



Justine: Medium Oak



Justine Arch: Light/Medium Oak



Justine: Antique White



Janine: Golden Oak

	METRIC	IMPERIAL
Mantel	1320	52
Mantel Depth	190	71/2
Surround Height	1150	45¼
Opening Height	889	35
Opening Width	889	35
Width at Base	1220	48
Rebate	28	11/8
Removable To	76	3

#### Janine

**66** The Janine is a larger and more substantial version of the Justine featuring softer edges. **99** 



Clara: Light Oak

	METRIC	IMPERIAL
Mantel	1320	52
Mantel Depth	190	71/2
Surround Height	1137	44 <sup>3</sup> / <sub>4</sub>
Opening Height	889	35
Opening Width	889	35
Width at Base	1270	50
Rebate	28	11/8
Removable To	76	3

MODERN

15

Clara





Derwent: Light Oak Finish

#### Derwent

	METRIC	IMPERIAL
Mantel	1194	47
Mantel Depth	153	6
Surround Height	1054	411/2
Opening Height	863	34
Opening Width	838	33
Width at Base	1194	47
Rebate	28	11/8
Removable To	76	3

Derwent: Lightstone Finish



Beam Mirror: 'Aged' Oak - Medium Sutton: 'Aged' Oak - Medium/Dark

	METRIC	IMPERIAL
Mantel	1220	48
Mantel Depth	135	5 <sup>3</sup> /8
Surround Height	1080	421/2
Opening Height	889	35
Opening Width	889	35
Width at Base	1220	48
SIZES (MM)	WIDTH	HEIGHT
Beam Mirror	1053	800

#### Sutton

#### Ambassador Deluxe



Ambassador Deluxe: Antique White



Ambassador Deluxe: Light Oak Finish

Ambassador Coffee Table and Ambassador Side Table: Light Oak Finish

**66** Designed for those seeking a lower fireplace without compromising on style.

ntel	1370	54			
Mantel Depth	203	8			
Surround Height	1041	41			
Opening Height	838	33			
Opening Width	863	34	SIZES (MM)	WIDTH	
Width at Base	1308	51½	Ambassador Coffee Table	1000	
Rebate	28	11/8	Ambassador Side Table	495	





Melbourne

Melbourne: Walnut Finish





	METRIC	IMPERIAL
Mantel	1245	49
Mantel Depth	133	51⁄4
Surround Height	1054	411/2
Opening Height	838	33
Opening Width	812	32
Width at Base	1245	49
Rebate	28	11/8
Removable To	76	3

	METRIC	IMPERIAL
Mantel	1333	521/2
Mantel Depth	181	7 ½
Surround Height	1098	431/4
Opening Height	838	33
Opening Width	813	32
Width at Base	1245	49
Rebate	28	11/8
Removable To	76	3





Sydney: Walnut Finish

## Sydney

	METRIC	IMPERIAL
Surround Depth	115	41/2
Surround Height	1066	42
Opening Height	889	35
Opening Width	889	35
Width at Base	1245	49
Rebate	28	11/8
Removable To	76	3





Derry: Antique White

## Derry

	METRIC	IMPERIAL
Mantel	1320	52
Mantel Depth	165	61/2
Surround Height	1149	451/4
Opening Height	863	34
Opening Width	800	311/2
Width at Base	1238	48 3/4
Rebate	28	11/8
Removable To	76	3

#### Dublin

	METRIC	IMPERIAL
Mantel	1320	52
Mantel Depth	165	6½
Surround Height	1124	441/4
Opening Height	889	35
Opening Width	860	33 1/8
Width at Base	1220	48
Rebate	28	11/8

Dublin: White



MODERN



#### Leyburn

	METRIC	IMPERIAL
Mantel	1422	56
Mantel Depth	178	7
Surround Height	1168	46
Opening Height	915	36
Opening Width	915	36
Width at Base	1320	52
Rebate	28	11/8
Removable To	76	3

#### **G** Two faithful reproductions of classic designs. **99**

Bedale: Hand Painted Slate Effect



	METRIC	IMPERIAL
Mantel	1422	56
Mantel Depth	203	8
Surround Height	1168	46
Opening Height	915	36
Opening Width	915	36
Width at Base	1320	52
Rebate	28	11/8
Removable To	76	3

Displayed with Stovax Belgravia Panel





Jessica: Light Oak

#### Jessica

	METRIC	IMPERIAL
Mantel	1397	55
Mantel Depth	228	9
Surround Height	1162	453/4
Opening Height	915	36
Opening Width	863	34
Width at Base	1282	501/2
Rebate	28	11/8
Removable To	76	3

Jennifer



TRADITIONAL



Annabel: White Displayed with Stovax Burlington Panel

#### Annabel

	METRIC	IMPERIAL
Mantel	1422	56
Mantel Depth	235	91⁄4
Surround Height	1143	45
Opening Height	915	36
Opening Width	915	36
Width at Base	1295	51
Rebate	28	11/8
Removable To	76	3

**66** Only the fine details on the leg and fascia separate these two designs. **99** 



Alyson: Antique White





#### Ariston



Ariston: Italianstone Finish



Ariston: Medium Oak

	METRIC	IMPERIAL
Mantel	1245	49
Mantel Depth	203	8
Surround Height	978	38½
Opening Height	813	32
Opening Width	762	30
Width at Base	1143	45
Rebate	28	11/8

Appleton: Light Oak

Width at Base

Rebate

1220

28

48

11/8





#### Olivia

**C** The Kensington on page 32 is a smaller version of this surround.

	METRIC	IMPERIAL
Mantel	1397	55
Mantel Depth	216	81/2
Surround Height	1162	45 3/4
Opening Height	915	36
Opening Width	915	36
Width at Base	1282	501/2
Rebate	28	11/8
Removable To	76	3







Worcester: White

#### Worcester

	METRIC	IMPERIAL
Mantel	1346	53
Mantel Depth	203	8
Surround Height	1212	47 <sup>3</sup> / <sub>4</sub>
Opening Height	895	35¼
Opening Width	895	35¼
Width at Base	1226	48¼
Rebate	28	11/8
Removable To	76	3

#### Weymouth



Weymouth: Waxed Oak



TRADITIONAL



Denbigh Rose: Light Oak



Hamish: Medium Oak

29

	METRIC	IMPERIAL
Mantel	1345	53
Mantel Depth	153	6
Surround Height	1032	40 1/8
Opening Height	854	335/8
Opening Width	876	341/2
Width at Base	1238	48¾
Rebate	28	11/8

	METRIC	IMPERIAL
Mantel	1320	52
Mantel Depth	190	7 1/2
Surround Height	1229	483/8
Opening Height	915	36
Opening Width	889	35
Width at Base	1181	461/2
Rebate	28	11/8

TRADITIONAL

#### Coburn



Coburn: Light/Medium Oak





Vyner: Standard Waxed Tulipwood

	METDIC	IMPERIAL
Mantel	METRIC	52
Mantel Depth	184	71/4
Surround Height	1130	441/2
Opening Height	915	36
Opening Width	915	36
Width at Base	1220	48
Rebate	28	11/8
Removable To	76	3



**C** The Vyner is an excellent choice for framing an Aga or a stove and over the years we have made many made-to-measure versions of this surround – some even up to 82" wide! See page 37 to see how it looks round a stove.

	METRIC	IMPERIAL
Mantel	1295	51
Mantel Depth	197	73/4
Surround Height	1143	45
Opening Height	889	35
Opening Width	889	35
Width at Base	1181	461/2
Rebate	28	11/8

#### Cotswold and Cotswold Rose



Cotswold: Medium Oak

The Cotswold can be enhanced by the addition of two inset hand carved roses.

	METRIC	IMPERIAL
Mantel	1283	501/2
Mantel Depth	200	7 1/8
Surround Height	1082	425/8
Opening Height	889	35
Opening Width	889	35
Width at Base	1180	46½
Rebate	28	11/8
Removable To	76	3



Cotswold Rose: Light Oak





Cottage: Waxed Oak

#### Cottage

	METRIC	IMPERIAL
Mantel	1257	491/2
Mantel Depth	190	7 1/2
Surround Height	1082	425/8
Opening Height	889	35
Opening Width	889	35
Width at Base	1143	45
Rebate	28	11/8
Removable To	76	3

Cottage: White

## Kensington

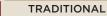


Kensington: White

	METRIC	IMPERIAL
Mantel	1308	51½
Mantel Depth	190	<b>7</b> ½
Surround Height	1162	453/4
Opening Height	915	36
Opening Width	889	35
Width at Base	1238	48¾
Rebate	28	11/8
Removable To	76	3



Kensington: Waxed Oak



#### Emily



Emily: Canadian Pine

#### Emily: Ivorystone Finish





Emily: Light/Medium Waxed Oak

	METRIC	IMPERIAL
Mantel	1295	51
Mantel Depth	171	6 3/4
Surround Height	1118	44
Opening Height	915	36
Opening Width	889	35
Width at Base	1200	47¼
Rebate	28	11/8
Removable To	76	3

#### **G** The Emily is a surround that lends itself to most of our finishes. **99**

The Emily on the left is finished in Ivorystone which is one of our designer finishes. Examples of these finishes can be seen on page 35.



Plain Corbel: Waxed Oak



Plain Corbel: Canadian Pine

#### Plain Corbel

	METRIC	IMPERIAL
Mantel	1295	51
Mantel Depth	228	9
Surround Height	1133	44 5/8
Opening Height	915	36
Opening Width	889	35
Width at Base	1206	47½
Rebate	28	11/8
Removable To	76	3

**C** The Plain Corbel is one of our most popular designs. It can be made in all of our timbers and finishes. Pine and oak however, are the most frequently requested choices.

#### Small Plain Corbel

	METRIC	IMPERIAL
Mantel	1219	48
Mantel Depth	228	9
Surround Height	1133	44 5/8
Opening Height	915	36
Opening Width	889	35
Width at Base	1156	451/2
Rebate	28	11/8
Removable To	76	3



Small Plain Corbel: Canadian Pine





Ullswater: Light Oak Displayed with Tiles from Beardmore and Smith

	METRIC	IMPERIAL
Mantel	1346	53
Mantel Depth	190	7 ½
Surround Height	1137	44 <sup>3</sup> / <sub>4</sub>
Opening Height	889	35
Opening Width	863	34
Width at Base	1232	481/2
Rebate	28	11/8
Removable To	76	3

#### Ullswater

Ullswater: Lightstone Finish



lvorystone

Italianstone

Lightstone

The Ullswater on the left is finished in Lightstone which is one of our designer finishes. Examples of these finishes can be seen below left.



Sophie: White

	METRIC	IMPERIAL
Mantel	1346	53
Mantel Depth	203	8
Surround Height	1175	461/4
Opening Height	915	36
Opening Width	915	36
Width at Base	1270	50
Rebate	28	11/8
Removable To	76	3



METRIC IMPERIAL

53

71/2

44 1/8

35

35

49

 $1\frac{1}{8}$ 

3

1346

190

1139

889

889

1245

28

76

Mantel

Mantel Depth

Surround Height

Opening Height

Opening Width

Width at Base

Removable To

Rebate

	Amelia: Antique White
Displayed with	Tiles from Beardmore and Smith

|--|

## Stove Style Vyner

Here a fireplace surround has been made to a larger but shallower format to suit a stove installation.



	METRIC	IMPERIAL	
Mantel	1346	53	
Mantel Depth	165	6½	
Surround Height	1194	47	
Opening Height	940	37	S
Opening Width	940	37	S
Width at Base	978	381/2	

Stove Style Vyner: Golden Oak Small Herringbone Hand Painted Vermiculite Panel: Brick Finish





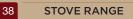
Barkston: Extremely Aged Oak in a Light/Medium Finish Small Herringbone Hand Painted Vermiculite Panel: Brick Finish

	METRIC	IMPERIAL
Mantel	1320	52
Mantel Depth	127	5
Surround Height	1085	423/4
Opening Height	915	36
Opening Width	915	36
Width at Base	1168	46

Beckford: Dressed Oak in a Natural Waxed Finish Large Brick Hand Painted Vermiculite Panel: Brick Finish

## Beckford

	METRIC	IMPERIAL
Mantel	1295	51
Mantel Depth	127	5
Surround Height	1085	423/4
Opening Height	915	36
Opening Width	915	36
Width at Base	1143	45





Beamish: Aged Oak in a Light/Medium Finish Beamish Mirror: Aged Oak in a Light/Medium Finish Large Brick Hand Painted Vermiculite Panel: Stone Finish

## Beamish

-		METRIC	IMPERIAL
	Mantel	1295	51
	Mantel Depth	140	5½
	Surround Height	1054	41½
	Opening Height	915	36
	Opening Width	915	36
	Width at Base	1193	47
	SIZES (MM)	WIDTH	HEIGHT
	Beamish Mirror	1168	730



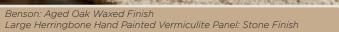
Stove Style Baltimore: Light Oak Large Brick Hand Painted Vermiculite Panel: Brick Finish

	METRIC	IMPERIAL
Surround Depth	62	21/2
Surround Height	1092	43
Opening Height	889	35
Opening Width	863	34
Width at Base	1270	50

## Stove Style Baltimore

STOVE RANGE







	METRIC	IMPERIAL
Mantel	1270	50
Mantel Depth	70	2 <sup>3</sup> / <sub>4</sub>
Surround Height	1105	431/2
Opening Height	915	36
Opening Width	863	34
Width at Base	1143	45



Stove Style Tina

Stove Style Tina: Aged Oak Light/Medium Finish Large Brick Hand Painted Vermiculite Panel: Brick Finish

**6** Here the Tina surround has been made to a shallower profile to suit a stove installation. **9** 

	METRIC	IMPERIAL
Mantel	1346	53
Mantel Depth	165	6½
Surround Height	1111	43¾
Opening Height	915	36
Opening Width	889	35
Width at Base	1220	48

STOVE RANGE

## Miranda



Miranda Fire Surround: Light Oak Finish Available in all Finishes

	METRIC	IMPERIAL
Mantel	1270	50
Mantel Depth	190	<b>7</b> ½
Surround Height	1111	433/4
Opening Height	889	35
Opening Width	889	35
Width at Base	1168	46
Rebate	28	11/8
Removable To	76	3



Felicity: Antique White

Available in Painted Finishes only

	METRIC	IMPERIAL
Mantel	1321	52
Mantel Depth	178	7
Surround Height	1130	441/2
Opening Height	889	35
Opening Width	889	35
Width at Base	1245	49
Rebate	28	11/8
Removable To	76	3

Felicity

V COLLECTION



Alice: Antique White All Finishes except Pine, Oak and Beech

	METRIC	IMPERIAL
Mantel	1295	51
Mantel Depth	222	83/4
Surround Height	1105	431/2
Opening Height	889	35
Opening Width	889	35
Width at Base	1185	46 1/8
Rebate	28	11/8
Removable To	76	3



Caroline: Light Oak Finish All Finishes except Pine

Matching Shelves can be made to order

The surrounds on pages 41-48 are manufactured from veneered MDF and most are available in a wide choice of finishes including mahogany, mid brown, white, antique white, magnolia, teak, beech and various shade of oak. Solid pine in a waxed finish is also available.

Not every design is available in all the different finishes. Please see each design for the choices available.

	METRIC	IMPERIAL
Mantel	1295	51
Mantel Depth	197	73/4
Surround Height	1105	43½
Opening Height	889	35
Opening Width	889	35
Width at Base	1185	465/8
Rebate	28	11/8
Removable To	76	3





James: Light Oak Finish Available in all Finishes



James

	METRIC	IMPERIAL
Mantel	1210	475/8
Mantel Depth	153	6
Surround Height	1097	431/4
Opening Height	889	35
Opening Width	889	35
Width at Base	1156	451/2
Rebate	28	11/8

## Gabrielle

Gabrielle: Light Oak Finish Available in all Finishes Displayed with Stovax Belgravia Panel

	METRIC	IMPERIAL
Mantel	1295	51
Mantel Depth	197	7 <sup>3</sup> /4
Surround Height	1105	431/2
Opening Height	889	35
Opening Width	889	35
Width at Base	1185	46 1/8
Rebate	28	11/8
Removable To	76	3



Poppy

A smaller electric suite version of this surround is featured in the "Focus on Electric" brochure. Poppy: Light Oak Finish







## Penny

Mantel Depth	197	73/4
Surround Height	1054	41½
Opening Height	876	34½
Opening Width	863	34
Width at Base	1143	45
Rebate	28	11/8
Removable To	76	3

1219

48

Mantel

Poppy: Teak Finish

Poppy: Mahogany Finish



Lynsey: Light Oak Finish Available in all Finishes

# Lynsey

	METRIC	IMPERIAL
Mantel	1220	48
Mantel Depth	187	7 <sup>3</sup> /8
Surround Height	1055	41½
Opening Height	863	34
Opening Width	889	35
Width at Base	1143	45
Rebate	28	11/8
Removable To	76	3





Laura: Light Oak Finish Available in all Finishes



## Helena

Helena: White Available in all Finishes except Pine



Vicky: Canadian Pine Available in all Finishes

Vicky

	METRIC	IMPERIAL
Mantel	1220	48
Mantel Depth	187	7 <sup>3</sup> /8
Surround Height	1055	411/2
Opening Height	863	34
Opening Width	889	35
Width at Base	1143	45
Rebate	28	11/8
Removable To	76	3

Please note the opening height of the Heather is higher due to the arch (904 -  $35^{5}/_{8}$ )



## Heather

Heather: Teak Finish Available in all Finishes





Melissa: Light Oak Finish with Walnut Inlay Available only as pictured

Melissa

## Anna

	METRIC	IMPERIAL
Mantel	1220	48
Mantel Depth	187	7 <sup>3</sup> /8
Surround Height	1055	411/2
Opening Height	863	34
Opening Width	889	35
Width at Base	1143	45
Rebate	28	11/8
Removable To	76	3



	METRIC	IMPERIAL
Mantel	1220	48
Mantel Depth	187	<b>7</b> <sup>3</sup> / <sub>8</sub>
Surround Height	1055	41½
Opening Height	889	35
Opening Width	889	35
Width at Base	1150	45¼
Rebate	28	11/8
Removable To	76	3

Lucy

Lucy: Light Oak Finish Available in all Finishes



Louise: Mahogany Finish Available in all Finishes



*Marie: Oak Finish Available in all Finishes* 

Marie



Kay

Kay: Canadian Pine Available in all Finishes



The four surrounds here form part of the V collection but are smaller in width than the normal V surrounds featured on previous pages.

	METRIC	IMPERIAL
Mantel	1066	42
Mantel Depth	187	7 <sup>3</sup> /8
Surround Height	1055	411/2
Opening Height	863	34
Opening Width	762	30
Width at Base	991	39
Rebate	28	11/8
Removable To	76	3

Please note the opening height of the Louise is higher due to the arch (904 -  $35\frac{5}{8}$ )

V COLLECTION

48

Louise









Winchester



Trafalgar



Fiona

Katrina



Roundell



### Back Catalogue

We've developed a wide range of designs over the years.

Here's a selection of our favourites from the past, all of which are still available today!





Woburn



Tiffany



Victorian

### We have two other brochures...

**Focus on Electric...** featuring a range of stunning fireplaces designed specifically for electric fires.

**Shelves and Beams...** a comprehensive range of solid timber shelves and beams ideally suited for use with stoves.

The products manufactured by Focus Fireplaces are only available through retail fireplace and stove specialists.



Hamilton



50



Standard Fascia Beam: Dressed Oak in a Waxed Finish



Deep Beam: Aged Oak in a Medium Finish with Indents



Morpeth Shelf: Light/Medium Oak



Traditional Shelf: Waxed Oak



Deep Beam with Corbels: Rustic Oak in a Light/Medium Finish

#### Timber and Finish Selection

To help you make your choice, this chart shows the various range of materials and finishes that each surround can be made in.

In addition to this, please note that Mahogany finish is available in 3 shades: Red, Red/Brown and Brown.

Solid Oak can be Waxed, Light, Limed, Golden, Teak on Oak, Light/Medium, Medium, Medium/Dark, Dark or even "Black Oak".

We also offer a colour matching service on certain surrounds.

See back page for a representative sample of all the shades and finishes that are available.

age Page	2-4	2J	6-7	7	8-9	10	11	12-13	14-15	15	16	16	17	18	19	20	21	22	23	24	25	26-27	28	29	59	8	5 6	70	34 8	35	36	36	37	38-39	30	40	40	41-48	49	50	50
Timber / Finish	Emmerdale / Aysgarth	Bowness	Toni / Tina	Montreal	Matlock / Matlock Petite	Windermere / Mere	Plymton / Linden	Dalton / Deighton	Justine / Janine	Clara	Derwent	Sutton	Ambassador Deluxe	Adelaide / Melbourne	Sydney	Derry / Dublin	Leyburn / Bedale	Jessica / Jennifer	Annabel / Alyson	Appleton / Ariston	Olivia	Weymouth / Worcester	Dalby / Dalby Rose	Denbigh Rose		Coburn / Vyner	Cotswold Hose / Cottage	Kelisirigion Emity	Etilliy Plain Corhel / Small Plain Corhel		Sophie	Amelia	Stove Style Vyner	Beckford / Barkston / Beamish	Stove Style Baltimore	Benson	Stove Style Tina	V Collection	Back Catalogue	Electric	Shelves and Beams
White / Antique White	•		•	•			•	•	•		•		•	•	•	•	•		•	•	•	•	•	•		•	•	•	• •	•	•	•									nge
Lightstone / Ivorystone / Italian Stone Finishes		•		•				•	•		•		•	•	•	٠	•		•	•	•							•	•	•		•								nge	full ra
Bianca / Vanilla / Spice / Tuscany / Midnight Finishes				•				•	•		•		•	•	•	•	•		•	•	•							•										Inre		full ra	e for
Hand Painted Slate																	•		•		•	•						•		•								designs in brochure		e for	Beams Brochure for full range
Solid Oak / All Finishes	•	•		•	•	•	•	•	•	•	•				•	•	•	•	•	•	•	•	•	•	•	•	•	•	• •	•	•		•		•		•	ns in	shes	ochur	Is Bro
Aged Oak				•					•	•	•	•																					•	•	•	•	•	desig	Various finishes	ic Br	Beam
Mahogany Finish on Solid Timber	•	•		•	•	•	•	•	•		•				•	•	•	•	•	•	•	•	•	•	•	•	•	•	• •	•	•		•				•	dual	Vario	Electr	
Canadian Pine									•	•	•															•	•		• •									See individual		See separate Electric Brochure for full range	separate Shelves &
Oak / Beech Veneer											•		•	•	•																							See		sepa	rate S
American Walnut Veneer											•			•	•																									See	
Teak / Mahogany Finish on Veneer											•		•	•	•																										See

• Choices available for each surround



**Oak** surrounds are produced using first quality kiln-dried American Oak.

**Solid Timber** Mahogany finish refers to surrounds made from timbers similar in appearance to Mahogany.

High quality veneers such as **Oak, American Black Walnut** and **Khaya**, based on premium quality medium density fibreboard, are used in the V Collection and also the surrounds on pages 16-19.

White, Magnolia, Stone, Granite, Slate and Designer finishes are painted finishes applied onto surrounds made from high quality medium density fibreboard.

Our **solid timber** surrounds are individually made from **selected prime timber** and even our veneered surrounds use **real wood veneers** on high quality MDF.

It should be appreciated that **real timber** and **veneers** have a wider variety of grain markings and it is these very characteristics which will give your fireplace its individuality, presence and beauty.

