



## **SLIDING TRACK SYSTEM**

The quick & easy way to provide temporary clear access through a curtain Compatible with hook-on AND swivel hinge curtains





### REDWOOD SLIDING TRACK SYSTEM

Quick, easy and flexible.

Track rails can be cut down or ganged up to produce any width of sliding curtain.

Hook-on or swivel-hinge rails come pre-fitted with wheeled hangers that simply slot into the track before fixing in place.

PVC strips are then fitted in place as normal.

Galvanised steel only.

#### Please note:

Curtains do not fold up like fabric, concertina, or bend round corners.

They move in a straight sideways direction like a sliding door.

As a result, there must be clear linear space for them to move across into.

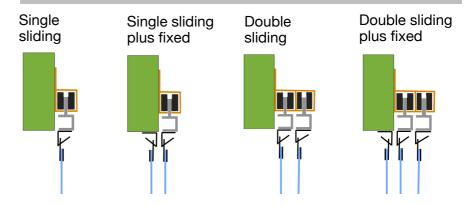
Part-sliding or double track options are available if the above is not possible.

Diagrams (right) show hook-on set up. Swivelhinge works in same way EXCEPT wheels are fixed directly to the rail without the need for an aluminium channel section.

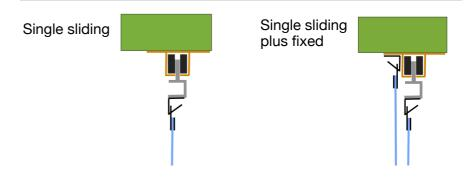




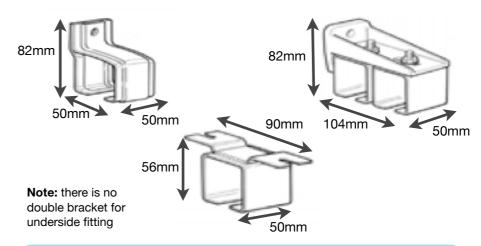
#### **Face fitting**



#### **Underside fitting**



#### **Mounting brackets**



Watch our Youtube video demo: www.youtube.com/watch?v=t1sEsdD5SCw&feature=youtu.be

#### **TRACK CONFIGURATIONS:**

NOTE: There must be a structural surface for the sliding rails to fix to above and/or beside the opening

# Fully sliding for maximum clearance - requires clear space at one or both sides of the opening Single curtain / single track 2-part curtain / single track 2-part curtain / double track 3-part curtain / double track 4-part curtain / double track Part fixed / sliding - where only partial clearance is needed OR there is no clear space at sides 1-part fixed / 1-part sliding / single track / 50% clear 1-part fixed / 2-parts sliding / double track / 66% clear 2-parts fixed / 1-part sliding / single track / 33% clear 2-parts fixed / 2-parts sliding / single track / 50% clear