

# PROUD TO BE DIFFERENT

BRILLIANCE | leading through innovation.

PERFORMANCE | fully rated, zero leakage.

RESILIENCE | delivering extreme efficiency.

EXCELLENCE | engineered in the United Kingdom.





# BRILLIANCE



# LEADING THROUGH INNOVATION

## Out of the box thinking squares the circle

Whatever your industry, ultimate reliability is critical. That's why Hobbs developed a better valve, with innovations such as a square shaft - a valve that can be relied on to work better, hour after hour, year after year.



#### It's hip to be square

A square shaft makes for a superior, more reliable valve. Our design removes the need for pins and keyways that are typically used, and can result in a weaker shaft. Square is good - it's easier to clamp to, and makes maintenance fast and easy.



### Patented Seat & Seal

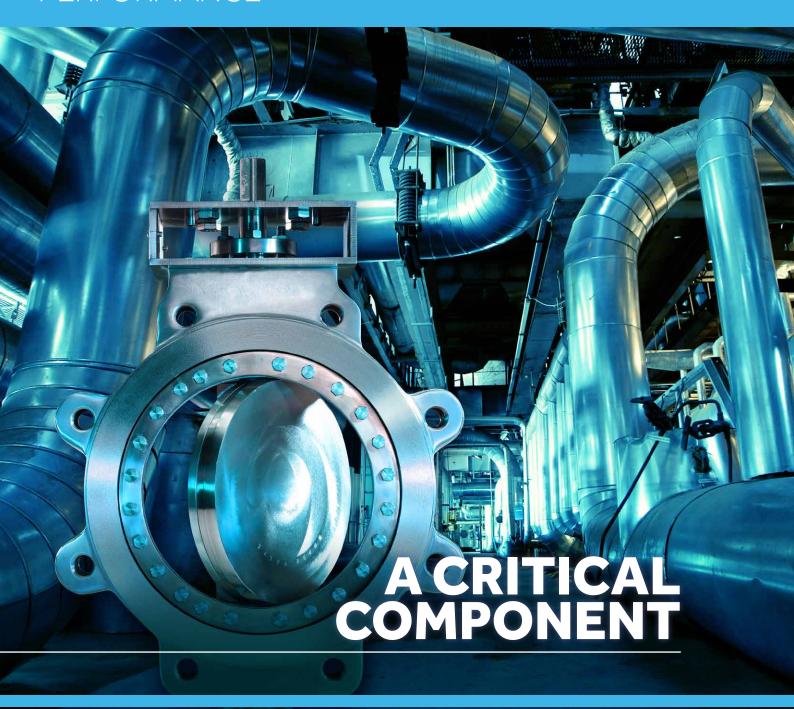
Our innovations mean valve design, which had been static for 15 years, have taken a leap forward. The patented design eliminates the need for a gasket by using two replaceable sealing components, with only one possible gasket leak path.

## Engineered in the UK

Celebrating ten years of innovation in valve technology, Hobbs is proudly based in the UK where all key engineering developments are devised, manufactured and tested. We're proud to be British.



# PERFORMANCE




# FULLY RATED, ZERO LEAKAGE

## Depend on our patented seat and seal to handle the pressure

When it absolutely has to perform, you can rely on a Hobbs Valve.

Engineered better to perform better, zero leakage and long life are demands we expect you to make.







## **Fully Rated**

A design focused on circular conical sealing technology means a better seal with max CV, that performs at 100% for longer. Many other designs use elliptical seals, which create greater drag, reducing CV and increasing wear.

## Zero Leakage

Our patented seat and seal technology makes for a more reliable valve. Better by design, there is only one theoretical leak path; properly maintained and operated, a Hobbs valve means leak-free operation.

## Less Downtime


When the time comes to carry out essential maintenance, the Hobbs design pays massive dividends. Components can be quickly inspected, removed and replaced, saving you valuable plant downtime.



# RANGE OPTIONS



Lugged Valve



### **Pressure Classes & Sizes**

Class 150 - 2" to 48"

Class 300 - 2" to 48"

Class 600 - 4" to 24"

Class 900 – 4" to 24" (Available on request)

#### **Materials**

Standard Carbon Steels (A216) –WCB, WCC

Low Temp Carbon Steel (A352) –LCB, LCC

Standard Stainless Steels (A351) – CF8M, CF8, CK3MCuN(6Mo)

High Temp Stainless Steels (A217) - WC6, WC9

Duplex & Super Duplex (A995) – 4A, 5A, 6A

Nickel Aluminium Bronze – BS EN 1982:CC333G, (B148) C95800

Titanium (B637) – Grade C-2

Monel® (All grades available on request)


Inconel® (All grades available on request)

Hastelloy® (All grades available on request)

# STANDARD BODY STYLES

# Find out more at www.hobbsvalve.com





Wafer Type



Wafer Lugged Through Drilled & Threaded



Double Flanged Short Pattern



Double Flanged Long Pattern



**Buttweld Style** 

Standard Design Codes	
API STD 609:2004	Butterfly Valves: Double Flanged, Lug- and Wafer-Type
ANSI/ASME B16.34:2004	Valves Flanged, Threaded and Welding End
ANSI/ASME B16.10:2000	Face to Face and End-to-End Dimensions of Valves
ANSI/ASME B16.5:2009	Pipe Flanges and Flanged Fittings: NPS 1/2 through NPS 24 Metric/Inch Standard
ANSI/ASME B16.47:2006	Large Diameter Steel Flanges: NPS 26 through NPS 60
ANSI/ASME B16.24:2006	Cast Copper Alloy Pipe Flanges and Flanged Fittings: Classes 150, 300 and 600
BS EN 593:2004	Industrial valves. Metallic butterfly valves
BS EN 1092-1:2007	Flanges and their joints. Circular flanges for pipes, valves, fittings and accessories, PN designated. Steel flanges
BS EN 1092-3:2003	Flanges and their joints. Circular flanges for pipes, valves, fittings and accessories, PN designated. Copper alloy flanges
BS EN 12516:2005 Series	Industrial Valves
ISO 5752:1982	Metal valves for use in flanged pipe systems Face-to-face and centre-to- face dimensions
BS EN 1626:2008	Cryogenic vessels. Valves for cryogenic service
BS 6364:1984	Specification for valves for cryogenic service
MSS SP-134-2006a	Valves for Cryogenic Service Including Requirements for Body/Bonnet Extensions

# RESILIENCE




# DELIVERING EXTREME EFFICIENCY

## The first call for reliability in harsh industrial environments

Judge us by the company we keep. Hobbs valves are in use across the globe, specified by industry leaders in a wide range of sectors.







### Some of the industries that depend on Hobbs Valve:

Power Generation Oil and Gas Chemical and Petrochemical Sugar and Alcohol Mining and Metallurgy Steel Mill Pulp and Paper Water and Sewage Defence

Nuclear









































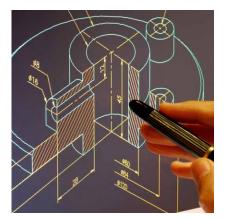
# EXCELLENCE



# ENGINEERED IN THE UNITED KINGDOM

## An uncompromising approach to delivering a better valve

Our role is simple, to deliver the best valves we can. A patented design, with innovative features that mean greater flow rate efficiency in use, and lower maintenance costs and downtime. Hobbs Valve, proud to be different.



# Design

The latest CAD modelling technology ensures Hobbs is constantly developing its leading edge designs.



### Quality

Consistently audited production ensures Hobbs valves are made from the highest quality of materials and components.



### Manufacture

In-house manufacture ensures the tightest tolerances. Rely on our engineering to deliver ultimate reliability for you.







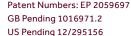
Environment

Hobbs valves are designed to minimise the materials and energy used in their manufacture. We have clear objectives and action plans all focussed upon the reduction of any impact that our operations may have upon our environment.













# PERFORMING WORLDWIDE



General: +44 (0) 29 2086 1099 Sales: +44 (0) 29 2086 1134 Facsimile: +44 (0) 29 2086 1073 Email: sales@hobbsvalve.com

Unit L, Trecenydd Business Park, Caerphilly, South Wales CF83 2RZ



Find out more at www.hobbsvalve.com