

# ASLF SERIES BAROMETRIC/MAP PRESSURE TRANSDUCER



Sensors For Motorsport

The ASLF Series of cost effective High Performance Pressure Transducers have been designed for Barometric and MAP Pressures in demanding motorsport and automotive applications; ideal for high precision data acquisition or control systems. These transducers can also be installed directly onto vehicles, as part of a test stand or dyno.

Offering a high level of reliability and endurance the ASLF is protected against the high vibration, shock and high temperatures found in motorsport. By using a sealed sensing element, the ASLF is compatible with fluids and gases found in most race applications. With a modular construction and programmable amplifier, this provides a fast delivery time for standard and custom configurations. Pressure ranges are available between 1 to 5 Bar in Absolute reference.

Industry standard 3-wire electrical connections allow configuration with most common ECU's and data logging systems.

The ASLF Series are race proven in many formula around the world; offering a cost effective solutions for professional engineers.

## **TECHNICAL SPECIFICATIONS**

Pressure Reference	Absolute	
Standard Pressure Ranges (Bar)	1, 1.2, 2, 3, 4, 5 (Compound Ranges Available)	
Proof Pressure (Over range)	300% of Range	
Burst Pressure	>1000% of Range	
Accuracy	±0.08% FS Combined Linearity & Hysteresis (CNLH)	
Thermal Accuracy	TEB for Compensated Range <±0.25% FS	
Output	0.5V to 4.5V (±0.5%)	
Supply	5V (±0.5V) Ratiometric or 8-16Vdc	
Operating Temperature Range	-20°C to +150°C	
Compensated Temperature Range	0°C to +125°C	
Construction	Black Anodised Aluminium, Viton and Stainless Steel	
Electrical Connection	50cm 26AWG, 55Spec Wire +DR25 Sleeve	
Process Connection	Flange (Viton O-Ring Supplied), 4mm Diameter Port	
<b>Protection Class</b>	IP67	
EMC Protection & Vibration	EN E50082-1 and Mil-Std-810C, Curve L, 20G	
Weight	38g (Including Cable)	
Options	Cable Spec, Connector Fitted & Labelling	

KA Sensors adopts a continuous development program which sometimes necessitates specification changes without notice.

#### **Features**

- Lightweight
- Flange Mounted
- 1 to 5 Bar Range
- Rugged Construction
- Amplified Output
- ±0.08% Accuracy


#### **Applications**

- Aerodynamics
- Barometric
- Boost
- //MAP

kasensors.com sales@kasensors.com +44(0)1476 568057

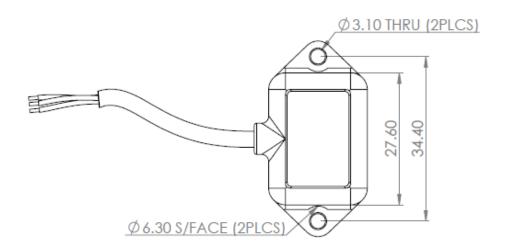
**ASLF 10.18** 

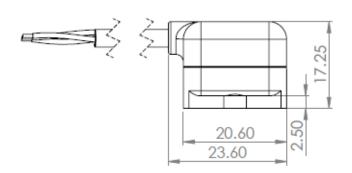
## PART NUMBER CONFIGURATOR



The KA configuration tool is used to specify a standard KA Sensor, other options are available.

### **MECHANICAL DETAILS**





# **CONNECTION DETAILS**

+Ve Supply	<b>OV Supply</b>	Signal
Red	Black	White

Sense Analyse Control

#### Services for:

- Data Logging
- Telemetry
- Controls
- Wiring

#### Contact us

KA Sensors Ltd Unit 14 & 15

The Old Malthouse

Springfield Road

Grantham

Lincolnshire

United Kingdom

NG317BG

kasensors.com sales@kasensors.com +44(0)1476 568057

**ASLF 10.18**