



**GENERAL STORAGE SYSTEMS** 

# LOCKER PRODUCT GUIDE

A new standard in professional locker design and quality.





## VERSATILITY IN ONE DESIGN.

Ideal for heavy duty use in schools, locker rooms, industrial environments, government, sports facilities, educational, commercial and mining industries.

Available in many custom color powder coated finishes. Purchase assembled, knocked down or fully welded bodies.



# **ELITE LOCKERS**


Meet the new standard for corridor lockers.

The Elite series of lockers raises the bar for corridor locker strength and durability. The increased thickness of steel throughout the entire locker allows Elite to surpass every competitor's standard locker offering.

- + 14 gauge steel outer door panels, 20 gauge liner
- + 20 gauge pre-painted oyster body panels
- + 16 gauge galvanneal shelves, tops and bottoms
- + Full length integrated hinge and frame
- + Galvanneal steel no rust bottoms
- + Vast selection of powder coated finishes
- + GSS quiet close and stay close features
- + Single point latch

#### AVAILABLE IN

- + Two heights 60" (single, two and five tier) and 72" (single, two, three, four and six tier)
- + Four widths 12", 15", 18" and 24"
- + Five depths 12", 15", 18", 21" and 24"





### NO COMPROMISING.

GSS does not compromise on product quality. The Excalibur Locker is the strongest and most durable locker in the market today.

Available in many custom color powder coated finishes. Purchase assembled, knocked down or fully welded bodies.



## **EXCALIBUR LOCKERS**


GSS raised the bar with the Elite Locker product series. Now we've built something even stronger. Introducing Excalibur!


The increased steel thickness on every part of the Excalibur locker results in a product that is 25% heavier than any other locker on the market in North America.

- + 14 gauge outer door panel, 20 gauge liner
- + All other components are minimum 16 gauge
- + 16 gauge galvanneal shelves, tops and bottoms
- + Our standard quiet close, never sag door, with single point latch
- + Galvanneal steel bottom

#### **AVAILABLE IN**

- + Two heights 60" (single, two and five tier) and 72" (single, two, three, four and six tier)
- + Four widths 12", 15", 18" and 24"
- + Five depths 12", 15", 18", 21" and 24"





## EXTREMELY SOLID DESIGN.

Athletic locker rooms, swimming pools, athletic facilities, public and employee locker rooms are an exceptional fit for the Event locker system.

Available in many custom color powder coated finishes. Purchase assembled, knocked down or fully welded bodies.



# **EVENT LOCKERS**

All Event Lockers feature 16 gauge galvanneal powder coated bottoms, shelves and tops to ensure they will handle the wear and tear in any environment. Event Lockers sleek design and heavy duty construction will look great and remain maintenance free for years to come.

- + 14 gauge steel doors with 20 gauge liner. Sides punched for ventilation, then powder coated in our automated coating facility to ensure all metal surfaces are fully coated.
- + 16 gauge galvanneal shelves, tops and bottoms
- + Sides and back are 16 gauge.

#### **AVAILABLE IN**

- + Two heights 60" (single, two and five tier) and 72" (single, two, three, four and six tier)
- + Four widths 12", 15", 18" and 24"
- + Five depths 12", 15", 18", 21" and 24"



**GENERAL STORAGE SYSTEMS** 

F. (519) 455-0037 E. sales@gsslockers.com

1-800-265-9055 www.gsslockers.com