Sisra Analytics

SEE MORE. USE MORE.

Practical Precision Intelligence

Make time-consuming data analysis a thing of the past with the most flexible data analysis solution for schools. Bring together student progress, performance and pastoral data across Key Stages 3, 4 & 5.

Sisra Analytics is the only whole-student, precision intelligence tool specifically designed around practical daily frontline use, making it much more than exam results alone.



Simple, Flexible & Accessible – Raise The Bar Everyday!

"Sisra Analytics makes data analysis efficient, useful and achievable for classroom teachers to governors and is having a tangible impact on our work"

Juniper

DATA COLLABORATION

The power of together

In a year of normal exams, schools are able to get a feel for their school performance weeks or even months ahead of official figures. Even though exams (and DfE performance tables) were cancelled in 2021, schools will still be able to compare their results against the large number of other Sisra Analytics schools across the country and will have a modelled Progress 8 figure using Attainment 8 estimates created from Scaled Scores rather than National Curriculum levels.

Powerful


Compare your headlines with data collected from over 1,400 other schools, split by gender, disadvantaged and SEN.

Unique

Sisra-exclusive, subject level, value-added figures, split by GCSE and Vocational.

Anonymous

All data is anonymised so you don't need to worry about GDPR(UK).



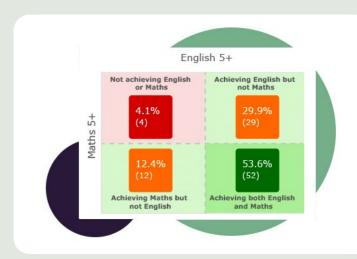
PROCESS. TRACK. EVALUATE.

Sisra Analytics makes data across Key Stages 3, 4 & 5 accessible to all staff (including Governors and Trustees), whilst simplifying the management process. Upload quickly and easily from any MIS and view reports from any internet-connected device (including mobile phones and tablets) and give staff access to the precision intelligence they need through a series of intuitive, easy-to-read reports. No more printing out and sharing various documents and charts, with everything being available in just a few clicks.

Analysis, done.

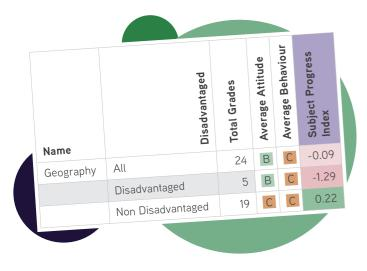
Sisra Analytics makes the complex task of analysing student progress and attainment data a lot simpler. Analysis is done for you. We keep up to date with DfE changes, so you don't have to worry about updating formulae, adding patches to your MIS and navigating complex spreadsheets.

Sisra Analytics puts the data in the hands of school staff, from class teacher to governor, providing them with the information and insight they need to make informed decisions surrounding support, intervention and improvement. Spend more time working with students, rather than analysing data.



SUBJECT PROGRESS INDEX (SPI)

Unique to Sisra Analytics, SPI compares performance directly against all students with the same KS2 starting point on a subject-by-subject basis, split by GCSE and Vocational to reflect the differing outcomes – think Subject Progress 8 but better!



Compare student progress or use averages to compare classes, qualification, faculties and more. Not only is this feature useful for comparing your exam/Teacher-assessed grades performance with our national picture, but it can also be used to assist you with target setting/checking methodologies.

"The most significant development in performance analysis this century!"

John Simkin, Information & Data Manager, Shire Oak Academy



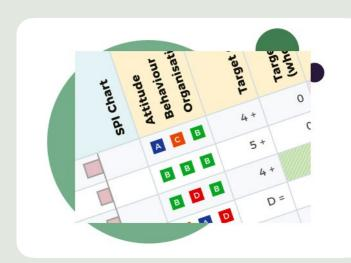
Bespoke grading, just for you

Whatever your approach, the system is fully flexible to meet your needs so you can carry on with the method of your choice, whether it be Mastery, 9-1, percentages, sub grades or something entirely different!

The complete picture

Students are so much more than their latest exam or test results. Our Attitude to Learning (AtL) function allows you to perform indepth analysis of pastoral data alongside grade data, providing you with greater insight than ever before.

As you'd expect from Sisra Analytics, the AtL function is customisable and flexible, so you can select up to 3 categories for analysis of groups, qualifications, classes or individual students.



03

02

HOW CAN SISRA ANALYTICS HELP YOU?

Headteachers & Senior Leaders	 Up-to-date performance figures at a glance to save you time Attractive and powerful headline dashboards, charts and scatterplots Customisable and flexible gap analysis 	
Middle Leaders	 Tracking performance at subject, class & student level Easy comparison of performance of vulnerable groups Above/On/Below track reports enabling quick identification of students for intervention 	
Class Teachers	 Progress of students in your class and performance against expectations Achievement and progress of students within groups In-depth information about students' performance across all their qualifications 	
Head of Year & Form Tutors	 Overall performance of students in your cohort or form, against expectations Easy identification of students underperforming in several of their subjects Quick identification of students not meeting headline measures 	
Governors /Trustees	 Easy to understand headline dashboards and charts Filter-level reports to track progress of vulnerable groups and compare to peers Access to top-level data 	
Data Managers & Examination Officers	 Quick and easy upload of data Changes in DfE calculations included automatically Exam results analysed with speed and accuracy 	
Independent & International Schools	 Upload many types of qualification, including iGCSEs Track progress from a bespoke starting point or baseline test such as CAT4, MidYIS or 11+ Publish reports without school headlines when not monitoring results against DfE measures 	

Supportive Comprehensive help section full of guides & checklists, plus integrated online live support for admins.	Compatible Quick and easy csv file uploads from any MIS.	Safe and secure GDPR (UK) compliant. We use encryption provided by GlobalSign EV SSL certificates.
Automatic updates No more waiting around for manual software updates. We take care of all DfE updates for you too.	Results day ready Smooth upload and quick publishing time so you can view key Headline figures on interactive charts.	Always accessible Web-based so you can access the system whenever you need, from any internet-enabled device.



0345 200 8600 enquiries@junipereducation.org

