

CHILD PROTECTION AND SAFEGUARDING POLICY



This GLF central overarching Safeguarding Policy must be customised by each GLF school to reflect local circumstances, procedures and protocols. The customised policy must be uploaded onto the school's website. Key personnel must be identified on page 3 and local safeguarding contacts should be detailed in appendix 8

POLICY ORIGINATOR	MDSL	MONITORING & EVALUATION BY	MDSL
COMMITTEE RESPONSIBLE	GLF Schools Board of Directors	DATE APPROVED	June 2019
REVIEW CYCLE	Annual	REVIEW PERIOD	Summer 2020

FILE REFERENCE Edu-Safeguarding and Child Protection
--

POLICY UPDATED BY	Claire Ramsay	SCHOOL	Rosebery School
	August 2019		

Contents

Safeguarding Statement

Key personnel

Terminology

- 1. Introduction
- 2. Policy Principles
- 3. Policy Aims
- 4. Values
- 5. Safe School, Safe Staff
- 6. Roles and Responsibilities
- 7. Child Protection Procedures
- 8. Children who are particularly vulnerable
- 9. Anti-Bullying/Cyberbullying
- 10. Racist Incidents
- 11. Radicalisation and Extremism
- 12. Domestic Abuse
- 13. Child Sexual Exploitation (CSE)
- 14. County Lines
- 15. Female Genital Mutilation (FGM)
- 16. Forced Marriage
- 17. Honour based Violence
- 18. One Chance Rule
- 19. Private Fostering Arrangements
- 20. Looked After Children
- 21. Children Missing Education
- 22. Online Safety
- 23. Peer on Peer Abuse
- 24. Youth Produced Sexual Imagery (Sexting)
- 25. Allegations against Staff
- 26. Whistle-blowing

27. Physical Intervention

28. Linked Policies

Appendix 1	Recognising signs of child abuse				
Appendix 2	Sexual Abuse by Young People				
Appendix 3	Child Sexual Exploitation				
Appendix 4	Female Genital Mutilation				
Appendix 5	Domestic Abuse				
Appendix 6	Radicalisation and Extremism				
Appendix 7	What to do if you have an online safety concern				
Appendix 8	Resources and Local Authority contact numbers				
Appendix 9	Record of Concern Form				
Appendix 10	Child Body Map				
Appendix 11	Role of Designated Safeguarding Lead				
Appendix 12	Role Profile: Safeguarding SSB Member				
Appendix 13	Role Profile: Safeguarding Trustee				

Safeguarding Statement

GLF Schools recognise our moral and statutory responsibility to safeguard and promote the welfare of all pupils. We endeavour to provide a safe and welcoming environment where children are respected and valued. We are alert to the signs of abuse and neglect and follow our procedures to ensure that children receive effective support, protection and justice. Child protection forms part of our safeguarding responsibilities.

Key Personnel

The Designated Safeguarding Lead (DSL) is: Claire Ramsay Contact details: email: cramsay@rosebery.surrey.sch.uk

Telephone: 01372 720 439

The deputy DSL(s) are: Sallie Jenns and Lorna Anderson

Contact details: email: sjenns@rosebery.surrey.sch.uk / landerson@rosebery.surrey.sch.uk

Further deputy DSL(s) are: James Waight, Lucy Browne, Richard Harvey, Stephen Phillips, Mandy Wild,

Marianne Cooley, Nicole Bailey and Holly Lowe

Telephone: 01372 720 439

The person responsible for Looked After Children (LAC) is: Claire Ramsay

Contact details: email: cramsay@rosebery.surrey.sch.uk

Telephone: 01372 720 439

The nominated child protection School Strategic Board (SSB) member is: Peter Dunbar

Contact details: email: pdunbar@rosebery.surrey.sch.uk

Telephone: 07825732879

The Headteacher and deputy DSL is: Ros Allen Contact details: email: rallen@rosebery.surrey.sch.uk

Telephone: 01372 720 439

The Co-Chairs of the School Strategic Board (SSB) are: Rob Mayo and Sarah Ayers Contact details: email: rmayo@rosebery.surrey.sch.uk & sayers@rosebery.surrey.sch.uk

Surrey Children's Single Point of Access (SPA): 0300 470 9100

Terminology

Safeguarding and promoting the welfare of children is defined as:

- · protecting children from maltreatment;
- preventing impairment of children's health or development:
- ensuring that children grow up in circumstances consistent with the provision of safe and effective care; and
- taking action to enable all children to have the best outcomes.

Child Protection is a part of safeguarding and promoting welfare. It refers to the activity that is undertaken to protect specific children who are suffering, or are likely to suffer, significant harm.

Staff refers to all those working for or on behalf of the school, full or part time, temporary or permanent, in either a paid or voluntary capacity.

Child includes everyone under the age of 18.

Parents refers to birth parents and other adults who are in a parenting role, for example step-parents, foster carers and adoptive parents.

1. Introduction

- 1.1. This policy has been developed in accordance with the principles established by the Children Acts 1989 and 2004; the Education Act 2002, and in line with government publications: 'Working Together to Safeguard Children' 2018, Revised Safeguarding Statutory Guidance 2 'Framework for the Assessment of Children in Need and their Families' 2000, 'What to do if You are Worried a Child is Being Abused' 2015. The guidance also reflects 'Keeping Children Safe in Education' 2019.
- 1.2. GLF Schools and the Local Governing Body takes seriously its responsibility under section 175 of the Education Act 2002 to safeguard and promote the welfare of children; and to work together with other agencies to ensure adequate arrangements within our school to identify, assess, and support those children who are suffering harm.
- 1.3. This policy applies to all members of staff and School Strategic Board members.

2. Policy Principles

- 2.1. The welfare of the child is paramount
- 2.2. All children regardless of age, gender, culture, language, race, ability, sexual identity or religion have equal rights to protection, safeguarding and opportunities.
- 2.3. We recognise that all adults, including temporary staff¹, volunteers and School Strategic Board members, have a full and active part to play in protecting our pupils from harm and have an equal responsibility to act on any suspicion or disclosure that may suggest a child is at risk of harm;
- 2.4. All staff believe that our school should provide a caring, positive, safe and stimulating environment that promotes the social, physical and moral development of the individual child.
- 2.5. Pupils and staff involved in child protection issues will receive appropriate support.

3. Policy Aims

- 3.1. To demonstrate the school's commitment with regard to safeguarding and child protection to pupils, parents and other partners.
- 3.2. To support the child's development in ways that will foster security, confidence and independence.
- 3.3. To provide an environment in which children and young people feel safe, secure, valued and respected, and feel confident to, and know how to approach adults if they are in difficulties, believing they will be effectively listened to.
- 3.4. To raise the awareness of all teaching and non-teaching staff of the need to safeguard children and of their responsibilities in identifying and reporting possible cases of abuse.
- 3.5. To provide a systematic means of monitoring children known or thought to be at risk of harm, and ensure we, the school, contribute to assessments of need and support packages for those children.
- 3.6. To emphasise the need for good levels of communication between all members of staff.
- 3.7. To develop a structured procedure within the school which will be followed by all members of the school community in cases of suspected abuse.
- 3.8. To develop and promote effective working relationships with other agencies, especially the Police and Social Care.

¹ Wherever the word "staff" is used, it covers ALL staff on site, including ancillary supply and self-employed staff, contractors, volunteers working with children etc., and SSB members

3.9. To ensure that all staff working within our schools who have substantial access to children have been checked as to their suitability, including verification of their identity, qualifications, and a satisfactory DBS check (according to guidance)², and a single central record is kept for audit.

4. Values

4.1. Supporting Children

- 4.1.1. we recognise that a child who is abused or witnesses violence may feel helpless and humiliated, may blame themselves, and find it difficult to develop and maintain a sense of self-worth:
- 4.1.2. we recognise that the school may provide the only stability in the lives of children who have been abused or who are at risk of harm;
- 4.1.3. we accept that research shows that the behaviour of a child in these circumstances may range from that which is perceived to be normal to aggressive or withdrawn;
- 4.1.4. We will support all children by:
 - 4.1.4.1. encouraging self-esteem and self-assertiveness, through the curriculum as well as our relationships, whilst not condoning aggression or bullying;
 - 4.1.4.2. promoting a caring, safe and positive environment within the school;
 - 4.1.4.3. responding sympathetically to any requests for time out to deal with distress and anxiety;
 - 4.1.4.4. offering details of helplines, counselling or other avenues of external support;
 - 4.1.4.5. liaising and working together with all other support services and those agencies involved in the safeguarding of children;
 - 4.1.4.6. notifying Social Care as soon as there is a significant concern;
 - 4.1.4.7. providing continuing support to a child about whom there have been concerns who leaves the school by ensuring that appropriate information is copied under confidential cover to the child's new setting and ensuring the school medical records are forwarded as a matter of priority.
- 4.1.5. children are taught to understand and manage risk through our person, social, health and economic (PSHE) education and Relationship and Sex Education and through all aspects of school life. This includes online safety;

4.2. Prevention/Protection

4.2.1. We recognise that the school plays a significant part in the prevention of harm to our children by providing children with good lines of communication with trusted adults, supportive friends and an ethos of protection.

4.2.2. We will therefore:

- 4.2.2.1. work to establish and maintain an ethos where children feel secure, are encouraged to talk and are always listened to;
- 4.2.2.2. include regular consultation with children e.g. through safety questionnaires, participation in anti-bullying week, asking children to report whether they have had happy/sad lunchtimes/playtimes;
- 4.2.2.3. ensure that all children know there is an adult in the school whom they can approach if they are worried or in difficulty;
- 4.2.2.4. include safeguarding across the curriculum, including PSHE, opportunities which equip children with the skills they need to stay safe from harm and to know to whom they should turn for help. In particular this will include anti-bullying work, online-safety, road safety, pedestrian and cycle training;
- 4.2.2.5. ensure all staff are aware of guidance for their use of mobile technology and have discussed safeguarding issues around the use of mobile technologies and their associated risks;

² Guidance regarding DBS checks recently updated by the Protection of Freedoms Act 2012

5. Safe School, Safe Staff

5.1. We will ensure that;

- 5.1.1. all staff receive information and copies about the school's safeguarding arrangements, the school's safeguarding policy, staff behaviour policy (code of conduct), behaviour policy, the role and names of the Designated Safeguarding Lead and their deputy(ies), the safeguarding response to children who go missing in education and Keeping Children Safe in Education Part 1 and Annex A on induction. All staff will be asked to sign that they have read these documents;
- 5.1.2. all staff receive safeguarding and child protection training at induction in line with advice from the Local Authority Safeguarding Children's Board which is regularly updated and receive safeguarding and child protection updates (for example, via email, e-bulletins and staff meetings), as required, but at least annually;
- 5.1.3. all members of staff are trained in and receive regular updates in online safety and reporting concerns;
- 5.1.4. all staff and school strategic board members have regular child protection awareness training, including relevant online Educare training, updated and monitored by the DSL as appropriate, to maintain their understanding of the signs and indicators of abuse;
- 5.1.5. the child protection policy is made available via the school website or other means and that parents/carers are made aware of this policy and their entitlement to have a copy via the school handbook/newsletter/website. All parents/carers are made aware of the responsibilities of staff members with regard to child protection procedures through the publication of the Child Protection Policy and reference to it in the school's handbook.
- 5.1.6. the school provides a coordinated offer of Early Help when additional needs of children are identified and contributes to early help arrangements and inter-agency working and plans;
- 5.1.7. our lettings policy will seek to ensure the suitability of adults working with children on school sites at any time;
- 5.1.8. community users organising activities for children are aware of the school's Child Protection Policy, guidelines and procedures;
- 5.1.9. the name of the designated members of staff for child protection, the Designated Safeguarding Lead and deputy(ies), are clearly advertised in the school with a statement explaining the school's role in referring and monitoring cases of suspected abuse;
- 5.1.10. all staff will be given a copy of Part 1 and Annex A of Keeping Children Safe in Education 2019 and will sign to say they have read and understood it. This applies to the Governing Body in relation to Part 2 of the same guidance.

6. Roles and Responsibilities

- 6.1. All members of the GLF Board and each school Local Governing Body understand and fulfil their responsibilities, namely, to ensure that;
 - 6.1.1. there is a Child Protection and Safeguarding policy together with a staff behaviour policy (code of conduct);
 - 6.1.2. child protection, safeguarding, recruitment and managing allegations policies and procedures, including the staff behaviour policy (code of conduct), are consistent with the Local Authority Safeguarding Children's Board and statutory requirements, are reviewed annually and that the Child Protection policy is publicly available on the school website or by other means;

- 6.1.3. all staff including temporary staff and volunteers are provided with the school's child protection policy and staff behaviour policy;
- 6.1.4. all staff have read Keeping Children Safe in Education (2019) Part 1 and Annex A and that mechanisms are in place to assist staff in understanding and discharging their roles and responsibilities as set out in the guidance;
- 6.1.5. the school operates a safer recruitment procedure that includes statutory checks on staff suitability to work with children and disqualification by association regulations and by ensuring that there is at least one person on every recruitment panel who has completed safer recruitment training;
- 6.1.6. the school has procedures for dealing with allegations of abuse against staff (including the headteacher), volunteers and against other children and that a referral is made to the DBS if a person in regulated activity has been dismissed or removed due to safeguarding concerns, or would have had they not resigned;
- 6.1.7. a member of the Governing Body, usually the Chair, is nominated to liaise with the LA on Child Protection issues and in the event of an allegation of abuse made against the Headteacher;
- 6.1.8. a member of the senior leadership team has been appointed as the Designated Safeguarding Lead (DSL) by the Local School Strategic Board who will take lead responsibility for safeguarding and child protection and that the role is explicit in the role holder's role description;
- 6.1.9. on appointment, the DSL and deputy(ies) undertake with their Local Authority SCB interagency training and also undertake DSL 'New to Role' and 'Update' training every two years;
- 6.1.10. all other staff have safeguarding training updated as appropriate;
- 6.1.11. at least one member of the local school strategic board has completed safer recruitment training to be repeated every five years;
- 6.1.12. children are taught about safeguarding (including online safety) as part of a broad and balanced curriculum covering relevant issues through personal social health and economic education (PSHE) and/or for maintained schools through relationship and sex education (RSE);
- 6.1.13. appropriate safeguarding responses are in place for children who go missing from education, particularly on repeat occasions, to help identify the risk of abuse and neglect including sexual abuse or exploitation and to help prevent the risks of their going missing in future;
- 6.1.14. appropriate online filtering and monitoring systems are in place;
- 6.1.15. enhanced DBS checks (without barred list checks, unless the School Strategic Board member is also a volunteer at the school) are in place for all SSB members;
- 6.1.16. any weaknesses in Child Protection are remedied immediately;
- 6.1.17. the GLF trust maintains a single central record of pre-appointment checks as specified in KCSiE 2019 for all GLF staff employed centrally;
- 6.1.18. individual schools maintain a single central record of pre-appointment checks as specified in KCSiE 2019 for all staff (including supply staff, and teacher trainees on salaried routes) who work at the school;
- 6.1.19. a named board trustee has responsibility for safeguarding across the GLF trust. A role profile can be found in Appendix 13;

6.1.20. there is a named school safeguarding governor³. A role profile can be found in Appendix 12.

6.2. The Headteacher will ensure that;

- 6.2.1. the Child Protection and Safeguarding Policy and procedures are implemented and followed by all staff;
- 6.2.2. sufficient time, training, support, resources, including cover arrangements where necessary, is allocated to the DSL and deputy(ies) DSL(s) to carry out their roles effectively, including the assessment of pupils and attendance at strategy discussions and other necessary meetings;
- 6.2.3. where there is a safeguarding concern that the child's wishes, and feelings are taken into account when determining what action to take and what services to provide;
- 6.2.4. systems are in place for children to express their views and give feedback which operate with the best interest of the child at heart;
- 6.2.5. all staff feel able to raise concerns about poor or unsafe practice and that such concerns are handled sensitively and in accordance with the whistle-blowing procedures;
- 6.2.6. that pupils are provided with opportunities throughout the curriculum to learn about safeguarding, including keeping themselves safe online;
- 6.2.7. they liaise with the Local Authority Designated Officer (LADO), before taking any action and on an ongoing basis, where an allegation is made against a member of staff or volunteer;
- 6.2.8. anyone who has harmed or may pose a risk to a child is referred to the Disclosure and Barring Service;
- 6.2.9. the school maintains a single central record of pre-appointment checks as specified in KCSiE September 2019. Section 128 checks must be undertaken for: governors/trustees, headteachers, members of the Senior Leadership Team and departmental heads;
- 6.2.10. a risk assessment is completed and recorded for each volunteer to decide whether they need to do an enhanced DBS check or not;
- 6.2.11. where a school places a pupil with an alternative provision provider, that the provider meets the needs of the pupil and written confirmation from the alternative provider that appropriate safeguarding checks have been carried out on individuals working at the establishment, i.e. those checks that the school would otherwise perform in respect of its own staff;
- 6.2.12. for home stay (exchange) visits guidance detailed in Annex E of KCSiE 2019 is followed. Pupils staying with parents from overseas as part of an exchange need to have an enhanced DBS check:
- 6.2.13. that on appointment the DSL receives and signs a copy of KCSiE 2019 Annex B Role of the Designated Safeguarding Lead. Appendix 11;

6.3. The Designated Safeguarding Lead;

- 6.3.1. holds ultimate responsibility for safeguarding and child protection in the school;
- 6.3.2. acts as a source of support and expertise in carrying out safeguarding duties for the whole school community;

³ All references to Local Governing Body or Governor apply to Schools Strategy Boards (the Trust's local governance structure)

- 6.3.3. Encourages a culture of listening to children and taking account of their wishes and feelings;
- 6.3.4. is appropriately trained with updates every two years and will refresh their knowledge and skills at regular intervals but at least annually;
- 6.3.5. will refer a child if there are concerns about possible abuse, to the Local Authority (SPA)⁴/Children's Social Care, and act as a focal point for staff to discuss concerns. Referrals should be made in writing, following a telephone call using the Children's Services Request for Support Form (RFSF)/local referral form;
- 6.3.6. will keep detailed, accurate records, either written or using appropriate online software, of all concerns about a child even if there is no need to make an immediate referral;
- 6.3.7. will ensure that all such records are kept confidential, stored securely and are separate from pupil records, until the child's 25th birthday;
- 6.3.8. will ensure that an indication of the existence of the additional file in 6.3.7 above is marked on the pupil records;
- 6.3.9. will ensure that when a pupil leaves the school, their child protection file is passed to the new school (separately from the main pupil and ensuring secure transit) and that confirmation of receipt is obtained. The receiving school should ensure key staff such as the designated safeguarding leads and SENCOs are aware as required;
- 6.3.10. will ensure that a copy of the CP file is retained until a signed receipt is obtained from a transition school. Once a receipt is obtained the file copy must be destroyed;
- 6.3.11. will liaise with the Local Authority and work with other agencies and professionals in line with Working Together to Safeguard Children September 2019;
- 6.3.12. in addition to the child protection file, the designated safeguarding lead should also consider if it would be appropriate to share any information with the new school or college to continue supporting victims of abuse and have that support in place for when the child arrives;
- 6.3.13. has a working knowledge of the LSCB and safeguarding partner arrangements procedures;
- 6.3.14. will ensure that either they, or another staff member, attend case conferences, core groups, or other multi-agency planning meetings, contribute to assessments, and provide a report where required which has been shared with the parents;
- 6.3.15. will ensure that any pupil currently with a child protection plan who is absent in the educational setting without explanation for one day is referred to their key worker's Social Care Team;
- 6.3.16. will ensure that all staff sign to say they have read, understood and agree to work within the School's child protection policy, staff behaviour policy (code of conduct) and Keeping Children Safe in Education Part 1 and Annex A and ensure that the policies are used appropriately. A log must be kept;
- 6.3.17. will organise child protection and safeguarding induction, regularly updated training and a minimum of annual updates (including online safety) for all school staff, keep a record of attendance and address any absences;

⁴ See appendix 8 for all LA contact numbers and links

- 6.3.18. will contribute to and provide, with the Headteacher and Chair of the SSB, the GLF Safeguarding Audit Checklist and GLF Safeguarding Audit Summary to be submitted annually to GLF Schools;
- 6.3.19. has an understanding of locally agreed processes for providing early help and intervention and will support members of staff where Early Help is appropriate;
- 6.3.20. will ensure that the name of the designated members of staff for Child Protection, the Designated Safeguarding Lead and deputies, are clearly advertised in the school, with a statement explaining the school's role in referring and monitoring cases of suspected abuse.

6.4. The Deputy Designated Safeguarding Lead(s)

6.4.1. Is/are trained to the same standard as the Designated Safeguarding Lead and, in the absence of the DSL, carries out those functions necessary to ensure the ongoing safety and protection of pupils. In the event of the long-term absence of the DSL the deputy will assume all of the functions above.

6.5. All School Staff

- 6.5.1. Understand that it is everyone's responsibility to safeguard and promote the welfare of children and that they have a role to play in identifying concerns, sharing information and taking prompt action;
- 6.5.2. consider, at all times, what is in the best interests of the child;
- 6.5.3. know how to respond to a pupil who discloses abuse through delivery of 'Working together to Safeguard Children' (2018), and 'What to do if you suspect a Child is being Abused' (2015);
- 6.5.4. will refer any safeguarding or child protection concerns to the DSL or if necessary where the child is at immediate risk to the police or Children's Social Care;
- 6.5.5. are aware of the Early Help⁵ process and understand their role within it including identifying emerging problems for children who may benefit from an offer of Early Help, liaising with the DSL in the first instance and supporting other agencies and professionals in an early help assessment through information sharing. In some cases staff may act as the Lead Professional in Early Help Cases;
- 6.5.6. will provide a safe environment in which children can learn;
- 6.5.7. all staff must be aware that they have a professional responsibility to share information with other agencies in order to safeguard children and that the Data Protection Act 1998 is not a barrier to sharing information where the failure to do so would place a child at risk of harm;
- 6.5.8. all staff must be aware that they cannot promise a child to keep secrets which might compromise the child's safety or wellbeing;
- 6.5.9. however, we also recognise that all matters relating to child protection are personal to children and families. Therefore, in this respect they are confidential and the Headteacher or DSLs will only disclose information about a child to other members of staff on a need to know basis;

⁵ Detailed information on early help can be found in Chapter 1 of Working together to safeguard children

6.5.10. we will always undertake to share our intention to refer a child to Social Care with their parents/carers unless to do so could put the child at greater risk of harm, or impede a criminal investigation. If in doubt, we will consult with the relevant Local Authority Safeguarding Team.

7. Child Protection Procedures

- 7.1. Abuse and neglect are forms of maltreatment of a child. Somebody may abuse or neglect a child by inflicting harm or by failing to act to prevent harm. Children may be abused in the family or in an institutional or community setting by those known to them or, more rarely, by others (e.g. via the internet). They may be abused by an adult or adults or by another child or children.
- 7.2. Further information about the four categories of abuse; physical, emotional, sexual and neglect, and indicators that a child may be being abused can be found in appendices 1 and 2.
- 7.3. Any child in any family in any school could become a victim of abuse. Staff should always maintain an attitude of "It could happen here".
- 7.4. There are also a number of specific safeguarding concerns that we recognise our pupils may experience;
 - 7.4.1. child missing from education (see paragraph 21)
 - 7.4.2. child missing from home or care
 - 7.4.3. child sexual exploitation (CSE) (see paragraph 14 and Appendix 3)
 - 7.4.4. bullying including cyberbullying (see paragraph 10)
 - 7.4.5. domestic abuse (see paragraph 13 and Appendix 5)
 - 7.4.6. drugs
 - 7.4.7. fabricated or induced illness
 - 7.4.8. faith abuse
 - 7.4.9. female genital mutilation (FGM) (see paragraph 15 and Appendix 4)
 - 7.4.10. forced marriage (see paragraph 16)
 - 7.4.11. gangs and youth violence
 - 7.4.12. gender-based violence/violence against women and girls (VAWG)
 - 7.4.13. mental health
 - 7.4.14. private fostering
 - 7.4.15. radicalisation (see paragraph 12 and Appendix 6)
- 7.4.16. youth produced sexual imagery (sexting) (see paragraph 24)
- 7.4.17. teenage relationship abuse (see paragraph 24)
- 7.4.18. trafficking
- 7.4.19. peer on peer abuse (see paragraph 24)
- 7.5. Staff are aware that behaviours linked to drug taking, alcohol abuse, truanting and sexting put children in danger and that safeguarding issues can manifest themselves via peer on peer abuse.
- 7.6. We also recognise that abuse, neglect and safeguarding issues are complex and are rarely standalone events that can be covered by one definition or label. Staff are aware that in most cases multiple issues will overlap one another.

7.7. If staff are concerned about a child's welfare

- 7.7.1. If staff notice any indicators of abuse/neglect or signs that a child may be experiencing a safeguarding issue they should record these concerns on Child Protection Online Management System (CPOMS)⁶ and alert a DSL. They may also discuss their concerns in person with the DSL, but the details of the concern should be recorded in writing. If the disclosure is serious, it must be reported immediately to the DSL before completing the CPOMS incident alert. Visitors who do not have access to CPOMS, should raise their concerns through a record of concern form, this is located on the School's Safeguarding board.
- 7.7.2. There will be occasions when staff may suspect that a pupil may be at risk, but have no 'real' evidence. The pupil's behaviour may have changed, their artwork could be bizarre, and they may write stories or poetry that reveal confusion or distress, or physical or inconclusive signs may have been noticed;
- 7.7.3. We recognise that the signs may be due to a variety of factors, for example, a parent has moved out, a pet has died, a grandparent is very ill or an accident has occurred. However, they may also indicate a child is being abused or is in need of safeguarding;
- 7.7.4. In these circumstances staff will try to give the child the opportunity to talk. It is fine for staff to ask the pupil if they are OK or if they can help in any way;
- 7.7.5. Staff should use CPOMS to record these early concerns and alert the DSL;
- 7.7.6. Following an initial conversation with the pupil, if the member of staff remains concerned, they should discuss their concerns with the DSL and put them in writing;
- 7.7.7. If the pupil does begin to reveal that they are being harmed, staff should follow the advice below regarding a pupil making a disclosure.

7.8. If a pupil discloses to a member of staff

- 7.8.1. We recognise that it takes a lot of courage for a child to disclose they are being abused. They may feel ashamed, guilty or scared, their abuser may have threatened that something will happen if they tell, they may have lost all trust in adults or believe that was has happened is their fault. Sometimes they may not be aware that what is happening is abuse;
- 7.8.2. A child who makes a disclosure may have to tell their story on a number of subsequent occasions to the police and/or social workers. Therefore, it is vital that their first experience of talking to a trusted adult is a positive one.
- 7.8.3. During their conversation with the pupil staff will;
 - 7.8.3.1. Listen to what the child has to say and allow them to speak freely
 - 7.8.3.2. Remain calm and not overact or act shocked or disgusted the pupil may stop talking if they feel they are upsetting the listener
 - 7.8.3.3. Reassure the child that it is not their fault and that they have done the right thing in telling someone
 - 7.8.3.4. Not be afraid of silences staff must remember how difficult it is for the pupil and allow them time to talk
 - 7.8.3.5. Take what the child is disclosing seriously
 - 7.8.3.6. Ask open questions and avoid asking leading questions
 - 7.8.3.7. Avoid jumping to conclusions, speculation or make accusations
 - 7.8.3.8. Not automatically offer any physical touch as comfort. It may be anything but comforting to a child who is being abused

⁶ Appendix 9

- 7.8.3.9. Avoid admonishing the child for not disclosing sooner. Saying things such as 'I do wish you had told me about it when it started' may be the staff member's way of being supportive but may be interpreted by the child to mean they have done something wrong
- 7.8.3.10. Tell the child what will happen next
- 7.8.4. If a pupil talks to any member of staff about any risks to their safety or wellbeing the staff member will let the child know that they will have to pass the information on staff are not allowed to keep secrets.
- 7.8.5. The member of staff should write up their conversation as soon as possible on CPOMS in the child's own words. Staff should make this a matter of priority. If the member of staff made handwritten notes, this record should be signed and dated, the member of staff's name should be printed and it should also detail where the disclosure was made and who else was present. The record should be immediately handed to the DSL.

7.9. Notifying Parents

- 7.9.1. The DSL will normally seek to discuss any concerns about a pupil with their parents. This must be handled sensitively and the DSL will make contact with the parent in the event of a concern, suspicion or disclosure;
- 7.9.2. However, if the school believes that notifying parents could increase the risk to the child or exacerbate the problem, advice will first be sought from children's social care and/or police;
- 7.9.3. Where there are concerns about forced marriage, sexual abuse, child sexual exploitation, prevent/extremism, female genital mutilation or honour based violence parents should not be informed a referral is being made as to do so may place the child at a significantly increased risk.

7.10. Making a referral

- 7.10.1. Concerns about a child or a disclosure should be discussed with the DSL who will help decide whether a referral to children's social care, early help or other support is appropriate;
- 7.10.2. If a referral is needed, then the DSL should make it. However, anyone can make a referral and if for any reason a staff member thinks a referral is appropriate and one hasn't been made they can and should consider making a referral themselves (KCSiE 2019);
- 7.10.3. The child (subject to their age and understanding) and the parents will be told that a referral is being made, unless to do so would increase the risk to the child;
- 7.10.4. If after a referral the child's situation does not appear to be improving the designated safeguarding lead (or the person that made the referral) should press for re-consideration to ensure their concerns have been addressed, and most importantly the child's situation improves;
- 7.10.5. If a child is in immediate danger or is at risk of harm a referral should be made to children's social care and/or the police immediately. Anybody can make a referral;
- 7.10.6. Where referrals are not made by the DSL, the DSL should be informed as soon as possible;

7.11. Supporting Staff

- 7.11.1. We recognise that staff working in the school who have become involved with a child who has suffered harm, or appears to be likely to suffer harm may find the situation stressful and upsetting;
- 7.11.2. We will support such staff by providing an opportunity to talk through their anxieties with the DSLs and to seek further support as appropriate;

8. Children who are particularly vulnerable

- 8.1. We recognise that some children are more vulnerable to abuse and neglect and that additional barriers exist when recognising abuse for some children. Children with SEND have a higher risk of being left out, of being isolated from their peers, and they are disproportionately affected by bullying. A greater availability of mentoring and support will be made available to reflect this. The DSL will be responsible for working with the school SENDCO to ensure this take place where required.
- 8.2. We understand that this increase in risk is due more to societal attitudes and assumptions or child protection procedures which fail to acknowledge children's diverse circumstances, rather than the individual child's personality, impairment or circumstances.
- 8.3. In some cases, possible indicators of abuse such as a child's mood, behaviour or injury might be assumed to relate to the child's impairment or disability rather than giving a cause for concern. Or a focus may be on the child's disability, special educational needs or situation without consideration of the full picture. In other cases, such as bullying, the child may be disproportionately impacted by the behaviour without outwardly showing any signs that they are experiencing it. If children are behaving in particular ways or they're looking distressed or their behaviour or demeanour is different from in the past, staff should think about that being a sign of the potential for abuse, and not simply see it as part of their disability or their special educational needs.
- 8.4. Some children may also find it harder to disclose abuse due to communication barriers, lack of access to a trusted adult or not being aware that what they are experiencing is abuse.
- 8.5. To ensure that all of our pupils receive equal protection we will give special consideration to children who are;
 - 8.5.1. Disabled or have special educational needs
 - 8.5.2. Young carers
 - 8.5.3. Affected by parental substance misuse, domestic abuse or parental mental health needs
 - 8.5.4. Asylum seekers
 - 8.5.5. Living away from home
 - 8.5.6. Vulnerable to being bullied or engaged in bullying
 - 8.5.7. Already viewed as a 'problem'
 - 8.5.8. Living in temporary accommodation
 - 8.5.9. Live transient lifestyles
 - 8.5.10. Living in chaotic and unsupportive home situations
 - 8.5.11. Vulnerable to discrimination on the grounds of race, ethnicity, religion, disability or sexuality
- 8.5.12. At risk of sexual exploitation
- 8.5.13. Do not have English as a first language
- 8.5.14. At risk of female genital mutilation
- 8.5.15. At risk of forced marriage
- 8.5.16. At risk of being drawn into extremism.

9. Anti-Bullying/Cyberbullying

- 9.2. Our school policy on anti-bullying is set out in a separate document and acknowledges that to allow or condone bullying may lead to consideration under child protection procedures. This includes all forms e.g. cyber, racist, homophobic and gender related bullying. We keep a record of known bullying incidents which is shared with and analysed by the governing body. All staff are aware that children with SEND and/or differences/perceived differences are more susceptible to being bullied/victims of child abuse.
- 9.3. If the bullying is particularly serious, or the anti-bullying procedures are seen to be ineffective, the Headteacher and the DSL will consider implementing child protection procedures.
- 9.4. The subject of bullying is addressed at regular intervals in PSHE education.

10. **Racist Incidents**

10.1. Repeated racist incidents or a single serious incident may lead to consideration under child protection procedures. We keep a record of racist incidents.

11. Radicalisation and Extremism

- 11.1. The Prevent Duty for England and Wales (2015) under section 26 of the Counter-Terrorism and Security Act 2015 places a duty on education and other children's services to have due regard to the need to prevent people from being drawn into terrorism.
- 11.2. Extremism is defined as 'vocal or active opposition to fundamental British values, including democracy, the rule of law, individual liberty and mutual respect and tolerance of different faiths and beliefs'. We also include in our definition of extremism calls for the death of members of our armed forces, whether in this country or overseas.
- 11.3. Some children are at risk of being radicalised; adopting beliefs and engaging in activities which are harmful, criminal or dangerous.
- 11.4. It is clear that exploitation of vulnerable children and radicalisation should be viewed as a safeguarding concern and follows the Department for Education guidance for schools and childcare providers on preventing children and young people from being drawn into terrorism⁷.
- 11.5. We seek to protect children and young people against the messages of all violent extremism including, but not restricted to, those linked to Islamist ideology, or to Far Right/Neo Nazi/White Supremacist ideology, Irish Nationalist and Loyalist paramilitary groups, and extremist Animal Rights movements.
- 11.6. School staff receive training to help identify early signs of radicalisation and extremism. Indicators of vulnerability to radicalisation are in detailed in Appendix 6.
- 11.7. Opportunities are provided in the curriculum to enable pupils to discuss issues of religion, ethnicity and culture and the school follows the DfE advice Promoting Fundamental British Values as part of SMSC (spiritual, moral, social and cultural education) in Schools (2014)8.
- 11.8. The school SSB members, the Headteacher and the Designated Safeguarding Lead (DSL) will assess the level of risk within the school and put actions in place to reduce that risk. Risk assessment may include, the use of school premises by external agencies, anti-bullying policy and other issues specific to the school's profile, community and philosophy.
- 11.9. When any member of staff has concerns that a pupil may be at risk of radicalisation or involvement in terrorism, they should speak with the DSL. They should then follow normal safeguarding procedures. If the matter is urgent then the police must be contacted by dialling 999. In non-urgent cases where police advice is sought then dial 101. The Department of Education has also set up a dedicated telephone helpline for staff and SSB members to raise concerns around Prevent (020 7340 7264).

12. **Domestic Abuse**

- 12.1. Domestic abuse represents one quarter of all violent crime. It is actual or threatened physical, emotional, psychological or sexual abuse. It involves the use of power and control by one person over another. It occurs regardless of race, ethnicity, gender, class, sexuality, age, religion, mental or physical ability. Domestic abuse can also involve other types of abuse.
- 12.2. We use the term 'domestic abuse' to reflect that a number of abusive and controlling behaviours are involved beyond violence.
- 12.3. Slapping, punching, kicking, bruising, rape, ridicule, constant criticism, threats, manipulation, sleep deprivation, social isolation, and other controlling behaviours all count as abuse.

https://www.gov.uk/government/publications/protecting-children-from-radicalisation-the-prevent-duty

12.4. Living in a home where domestic abuse takes place is harmful to children and can have a serious impact on their behaviour, wellbeing and understanding of healthy, positive relationships. Children who witness domestic abuse are at risk of significant harm and staff are alert to the signs and symptoms of a child suffering or witnessing domestic abuse (See Appendix 5).

13. Child Sexual Exploitation (CSE)

- 13.1. Child sexual exploitation is a form of sexual abuse where children are sexually exploited for money, power or status. More information and the indicators of CSE is set out in appendix 3. CSE can happen online and offline and all staff should be aware of the link between online safety and vulnerability to CSE.
- 13.2. Any concerns that a child is being or is at risk of being sexually exploited should be passed without delay to the DSL. We are aware there is a clear link between regular school absence/truanting and CSE. Staff should consider a child to be at potential CSE risk in the case of regular school absence/truanting and make reasonable enquiries with the child and parents to assess this risk.
- 13.3. The DSL will use the Screening Tool⁹ on all occasions when there is a concern that a child is being or is at risk of being sexually exploited or where indicators have been observed that are consistent with a child who is being or who is at risk of being sexually exploited.
- 13.4. In all cases if the tool identified any level of concern (green, amber or red) the DSL should contact their local Referral, Intervention and Assessment team and email the completed CSE Screening Tool along with a Request for Support Form (MARF). If a child is in immediate danger the police should be called on 999.
- 13.5. We are aware that a child often is not able to recognise the coercive nature of the abuse and does not see themselves as a victim. As a consequence, the child may resent what they perceive as interference by staff. However, staff must act on their concerns as they would for any other type of abuse.
- 13.6. We include the risks of sexual exploitation in the PHSE and SRE curriculum. Pupils will be informed of the grooming process and how to protect themselves from people who may potentially be intent on causing harm. They will be supported in terms of recognising and assessing risk in relation to CSE, including online, and knowing how and where to get help.

14. County Lines

- 14.1 County lines is the organised criminal distribution of drugs from the big cities into smaller towns and rural areas using children and vulnerable people. The influence of county lines is nationwide.
- 14.2 We recognise that Child Criminal Exploitation is common in county lines and occurs where an individual or group takes advantage of an imbalance of power to coerce, control, manipulate or deceive a child. The victim may have been criminally exploited even if the activity appears consensual.
- 14.3 Child Criminal Exploitation does not always involve physical contact; it can also occur through the use of technology.
- 14.4 DSLs should encourage staff to be vigilant and aware of the indicators of county lines involvement and exploitation below;
 - 14.4.1 Persistently going missing from school or home and/or being found out-of-area
 - 14.4.2 Unexplained acquisition of money, clothes, or mobile phones
 - 14.4.3 Excessive receipt of texts/phone calls
 - 14.4.4 Relationships with controlling/older individuals or groups
 - 14.4.5 Leaving home/care without explanation

⁸https://www.gov.uk/government/uploads/system/uploads/attachment_data/file/380595/SMSC_Guidance_Maintained_Schools.pdf

⁹ http://www.surreyscb.org.uk/wp-content/uploads/2016/06/SSCB-CSE-Screening-Tool-May-16.pdf

- 14.4.6 Suspicion of physical assault/unexplained injuries
- 14.4.7 Parental concerns
- 14.4.8 Carrying weapons
- 14.4.9 Significant decline in school results/performance
- 14.4.10 Sudden uptake of gang related slang e.g. Fam, going country
- 14.4.11 Gang association or isolation from peers or social network
- 14.4.12 Self-harm or significant changes in emotional well-being.
- 14.5 There is a strong link between County Lines and Child Sexual Exploitation.

https://www.gov.uk/government/publications/criminal-exploitation-of-children-and-vulnerable-adults-county-lines

15. Female Genital Mutilation (FGM)

- 15.1. Female Genital Mutilation (FGM) is illegal in England and Wales under the FGM Act (2003). It is a form of child abuse and violence against women. A mandatory reporting duty requires teachers to report 'known' cases of FGM in under 18s, which are identified in the course of their professional work, to the police¹⁰.
- 15.2. The duty applies to all persons who are employed or engaged to carry out 'teaching work' in the school, whether or not they have qualified teacher status. The duty applies to the individual who becomes aware of the case to make a report. It should not be transferred to the Designated Safeguarding Lead; however the DSL should be informed.
- 15.3. If a teacher is informed by a girl under 18 that an act of FGM has been carried out on her or a teacher observes physical signs which appear to show that an act of FGM has been carried out on a girl under 18 and they have no reason to believe the act was necessary for the girl's physical or mental health or for purposes connected with labour or birth, the teacher should personally make a report to the police force in which the girl resides by calling 101. The report should be made by the close of the next working day.
- 15.4. School staff are trained to be aware of risk indicators of FGM which are set out in Appendix 4. Concerns about FGM outside of the mandatory reporting duty should be reported to the DSL. Staff should be particularly alert to suspicions or concerns expressed by female pupils about going on a long holiday during the summer vacation period. There should also be consideration of potential risk to other girls in the family and practicing community.
- 15.5. Where there is a risk to life or likelihood of serious immediate harm the teacher should report the case immediately to the police, including dialling 999 if appropriate.
- 15.6. There are no circumstances in which a teacher or other member of staff should examine a girl.

16. Forced Marriage

16.1. A forced marriage is a marriage in which one or both people do not (or in cases of people with learning disabilities cannot) consent to the marriage but are coerced into it. Coercion may include physical, psychological, financial, sexual and emotional pressure. It may also involve physical or sexual violence and abuse.

16.2. Forced marriage is an appalling and indefensible practice and is recognised in the UK as a form of violence against women and men, domestic/child abuse and a serious abuse of human rights. Since June 2014 forcing someone to marry has become a criminal offence in England and Wales under the Anti-Social Behaviour, Crime and Policing Act 2014.

 $^{^{10}\ \}underline{\text{https://www.gov.uk/government/publications/mandatory-reporting-of-female-genital-mutilation-procedural-information}$

- 16.3. A forced marriage is not the same as an arranged marriage which is common in several cultures. The families of both spouses take a leading role in arranging the marriage but the choice of whether or not to accept the arrangement remains with the prospective spouses.
- 16.4. School staff should never attempt to intervene directly as a school or through a third party. Contact should be made with the contact centre or the Forced Marriage Unit 020 7008 0151.

17. Honour based Violence

- 17.1. Honour based violence (HBV) can be described as a collection of practices, which are used to control behaviour within families or other social groups to protect perceived cultural, caste and religious beliefs and/or honour. Such violence can occur when perpetrators perceive that a relative has shamed the family and/or community by breaking their honour code. All forms of so called HBV such as Female Genital Mutilation (FGM), forced marriage and practices such as breast ironing are abuse (regardless of the motivation) and should be handled and escalated as such.
- 17.2. Honour based violence might be committed against people who;
 - 17.2.1. become involved with a boyfriend or girlfriend from a different culture or religion;
 - 17.2.2. want to get out of an arranged marriage;
 - 17.2.3. want to get out of a forced marriage;
 - 17.2.4. wear clothes or take part in activities that might not be considered traditional within a particular culture.
- 17.3. It is a violation of human rights and may be a form of domestic and/or sexual abuse. There is no, and cannot be, honour or justification for abusing the human rights of others.

18. One Chance Rule

- 18.1. All staff are aware of the 'One Chance' Rule' in relation to forced marriage, FGM and HBV. Staff recognise they may only have one chance' to speak to a pupil who is a potential victim and have just one chance to save a life.
- 18.2. We are aware that if the victim is not offered support following disclosure that the 'One Chance' opportunity may be lost. Therefore, all staff are aware of their responsibilities and obligations when they become aware of potential forced marriage, Female Genital Mutilation (FGM) and Honour Based Violence (HBV) cases.

19. Private Fostering Arrangements

- 19.1. A private fostering arrangement occurs when someone other than a parent or close relative cares for a child for a period of 28 days or more, with the agreement of the child's parents. It applies to children under the age of 16 or 18 if the child is disabled. Children looked after by the local authority or who are place in residential schools, children's homes or hospitals are not considered to be privately fostered.
- 19.2. Private fostering occurs in all cultures, including British culture and children may be privately fostered at any age.
- 19.3. We recognise that most privately fostered children remain safe and well but are aware that safeguarding concerns have been raised in some cases. Therefore, all staff are alert to possible safeguarding issues, including the possibility that the child has been trafficked into the country.
- 19.4. By law, a parent, private foster carer or other persons involved in making a private fostering arrangement must notify children's services as soon as possible. However, where a member of staff becomes aware that a pupil may be in a private fostering arrangement, they will raise this will the DSL and the DSL will notify the Local Authority Children's Social Care of the circumstances.

20. Looked After Children

- 20.1. The most common reason for children becoming looked after is as a result of abuse and neglect. We ensure that staff have the necessary skills and understanding to keep looked after children safe. Appropriate staff have information about a child's looked after legal status and care arrangements, including the level of authority delegated to the carer by the authority looking after the child and contact arrangements with birth parents or those with parental responsibility.
- 20.2. The designated teacher for looked after children and the DSL have details of the child's social worker and the name and contact details of the Local Authority Council's virtual school head for children in care.
- 20.3. The designated teacher for looked after child works with the virtual school head to discuss how Pupil Premium Plus funding can be best used to support the progress of looked after children in the school and meet the needs in the child's personal education plan.

21. Children Missing Education

- 21.1. Attendance, absence and exclusions are closely monitored. A child going missing from education is a potential indicator of abuse and neglect, including sexual abuse and sexual exploitation.
- 21.2. The DSL will monitor unauthorised absences and take appropriate action including notifying the local authority particularly where children go missing on repeat occasions and/or are missing for periods during the school day in conjunction with 'Children Missing Education: Statutory Guidance for Local Authorities¹¹.
- 21.3. Staff must be alert to signs of children at risk of travelling to conflict zones, female genital mutilation and forced marriage.
- 21.4. Where reasonably possible the school should hold more than one emergency contact number for each pupil.

22. Online Safety

- 22.1. Our pupils increasingly use electronic equipment on a daily basis to access the internet and share content and images via social media sites such as facebook, twitter, instagram, snapchat and oovoo. We recognise that most children are using data on their phones, on the 3G or 4G network. All GLF schools will have a mobile device policy to reflect how this is managed.
- 22.2. Unfortunately, some adults and other children use these technologies to harm children. The harm might range from sending hurtful or abusive texts or emails, to grooming and enticing children to engage in sexual behaviour such as webcam photography or face-to-face meetings. Pupils may also be distressed or harmed by accessing inappropriate material such as pornographic websites or those which promote extremist behaviour, criminal activity, suicide or eating disorders
- 22.3. We have an e-safety policy which explains how we try to keep pupils safe in school and how we respond to online safety incidents (See flowchart, Appendix 7).
- 22.4. Pupils are taught about online safety throughout the curriculum and all staff receive online safety training which is regularly updated.

1

¹¹ https://www.gov.uk/government/publications/children-missing-education

23. Peer on Peer Abuse

- 23.1. In most instances, the conduct of pupils towards each other will be covered by the school behaviour policy. All staff should be clear as to the school's policy and procedures with regard to peer on peer abuse as set out in the school behaviour policy. However, some allegations may be of such a serious nature that they may raise safeguarding concerns. We recognise that children are capable of abusing their peers. It will not be passed off as 'banter' or 'part of growing up'. The forms of peer on peer abuse are outlined below.
 - 23.1.1. Domestic abuse an incident or pattern of actual or threatened acts of physical, sexual, financial and/or emotional abuse, perpetrated by an adolescent against a current or former dating partner regardless of gender or sexuality;
 - 23.1.2. Child Sexual Exploitation children under the age of 18 may be sexually abused in the context of exploitative relationships, contexts and situations by peers who are also under 18. School policies, procedures and training will reflect KCSiE 2019 Part 5 child on child sexual violence and sexual harassment and Annex A sexual violence and sexual harassment between children in schools and colleges;
 - 23.1.3. Harmful Sexual Behaviour Children and young people presenting with sexual behaviours that are outside of developmentally 'normative' parameters and harmful to themselves and others (For more information, please see Appendix 2);
 - 23.1.4. Serious Youth Violence Any offence of most serious violence or weapon enabled crime, where the victim is aged 1-19' i.e. murder, manslaughter, rape, wounding with intent and causing grievous bodily harm. 'Youth violence' is defined in the same way, but also includes assault with injury offences;
 - 23.1.5. physical abuse such as hitting, kicking, shaking, biting, hair pulling, or otherwise causing physical harm;
 - 23.1.6. Sexting (also known as youth produced sexual imagery);
 - 23.1.7 Upskirting is the criminal practice of taking a picture under a person's clothing without them knowing, with the intention of viewing their genitals or buttocks to obtain sexual gratification, or cause the victim humiliation, distress or alarm. Please refer to Paragraph 24 -Youth Produced Sexual Imagery (Sexting).
- 23.2. The term peer-on-peer abuse can refer to all of these definitions and a child may experience one or multiple facets of abuse at any one time. Therefore, our response will cut across these definitions and capture the complex web of their experiences.
- 23.3. There are also different gender issues that can be prevalent when dealing with peer on peer abuse (i.e. girls being sexually touched/assaulted, or boys being subjected to initiation/hazing type violence).
- 23.4. We aim to reduce the likelihood of peer on peer abuse through;
 - 23.4.1. the established ethos of respect, friendship, courtesy and kindness;
 - 23.4.2. high expectations of behaviour;
 - 23.4.3. clear consequences for unacceptable behaviour;
 - 23.4.4. providing a developmentally appropriate PSHE curriculum which develops pupils' understanding of healthy relationships, acceptable behaviour, consent and keeping themselves safe:
 - 23.4.5. systems for any pupil to raise concerns with staff, knowing that they will be listened to, valued and believed;
 - 23.4.6. robust risk assessments and providing targeted work for pupils identified as being a potential risk to other pupils and those identified as being at risk.
- 23.5. Research indicates that young people rarely disclose peer on peer abuse and that if they do, it is likely to be to their friends. Therefore, we will also educate pupils in how to support their friends if they are concerned about them, that they should talk to a trusted adult in the school and what services they can contact for further advice.

- 23.6. Working with external agencies the school will respond to the unacceptable behaviour. If a pupil's behaviour negatively impacts on the safety and welfare of other pupils, then safeguards will be put in place to promote the well-being of the pupils affected and the victim and perpetrator will be provided with support.
- 23.7. Safeguarding incidents and/or behaviours can be associated with factors outside the school /or can occur between children outside the school. All staff, but especially the designated safeguarding lead (or deputy), should be considering the context within which such incidents and/or behaviours occur (contextual safeguarding). Assessments of children should consider whether wider environmental factors are present in a child's life that are a threat to their safety and/or welfare.

24. Youth produced sexual imagery (sexting) 12

- 24.1. The practice of children sharing images and videos via text message, email, social media or mobile messaging apps has become commonplace. However, this online technology has also given children the opportunity to produce and distribute sexual imagery in the form of photos and videos. Such imagery involving anyone under the age of 18 is illegal.
- 24.2. Youth produced sexual imagery refers to both images and videos where;
 - 24.2.1. a person under the age of 18 creates and shares sexual imagery of themselves with a peer under the age of 18;
 - 24.2.2. a person under the age of 18 shares sexual imagery created by another person under the age of 18 with a peer under the age of 18 or an adult;
 - 24.2.3. a person under the age if 18 is in possession of sexual imagery created by another person under the age of 18.
- 24.3. All incidents of this nature should be treated as a safeguarding concern and in line with the UKCCIS guidance 'Sexting in schools and colleges: responding to incidents and safeguarding young people'¹³.
- 24.4. Cases where sexual imagery of people under 18 has been shared by adults and where sexual imagery of a person of any age has been shared by an adult to a child is child sexual abuse and should be responded to accordingly.
- 24.5. If a member of staff becomes aware of an incident involving youth produced sexual imagery, they should follow the child protection procedures and refer to the DSL as soon as possible. The member of staff should confiscate the device involved and set it to flight mode or, if this is not possible, turn it off. Staff should not view, copy or print the youth produced sexual imagery.
- 24.6. The DSL should hold an initial review meeting with appropriate school staff and subsequent interviews with the children involved (if appropriate). Parents should be informed at an early stage and involved in the process unless there is reason to believe that involving parents would put the child at risk of harm. At any point in the process if there is concern a young person has been harmed or is at risk of harm a referral should be made to Children's Social Care or the Police as appropriate.
- 24.7. Immediate referral at the initial review stage should be made to Children's Social Care/Police if;
 - 24.7.1. the incident involves an adult;
 - 24.7.2. there is good reason to believe that a young person has been coerced, blackmailed or groomed or if there are concerns about their capacity to consent (for example, owing to special education needs);
 - 24.7.3. what you know about the imagery suggests the content depicts sexual acts which are unusual for the child's development stage or are violent;

¹² Youth refers to anyone under the age of 18.

¹

¹³https://www.gov.uk/government/uploads/system/uploads/attachment_data/file/545997/Sexting_in_schools_and_college s_UKCCIS__4_.pdf

- 24.7.4. the imagery involves sexual acts;
- 24.7.5. the imagery involves anyone aged 12 or under;
- 24.7.6. there is reason to believe a child is at immediate risk of harm owing to the sharing of the imagery, for example the child is presenting as suicidal or self-harming.
- 24.8. If none of the above apply then the DSL will use their professional judgement to assess the risk to pupils involved and may decide, with input from the Headteacher, to respond to the incident without escalation to Children's Social Care or the police.
- 24.9. In applying judgement, the DSL will consider if;
 - 24.9.1 there is a significant age difference between the sender/receiver;
 - 24.9.2 there is any coercion or encouragement beyond the sender/receiver;
 - 24.9.3 the imagery was shared and received with the knowledge of the child in the imagery;
 - 24.9.4 the child is more vulnerable than usual i.e. at risk;
 - 24.9.5 there is a significant impact on the children involved;
 - 24.9.6 the image is of a severe or extreme nature;
 - 24.9.7 the child involved understands consent;
 - 24.9.8 the situation is isolated or if the image been more widely distributed;
 - 24.9.9 there other circumstances relating to either the sender or recipient that may add cause for concern i.e. difficult home circumstances;
 - 24.9.10 the children have been involved in incidents relating to youth produced imagery before.
- 24.10. If any of these circumstances are present the situation will be escalated according to our child protection procedures, including reporting to the police or children's social care. Otherwise, the situation will be managed within the school.
- 24.11. The DSL will record all incidents of youth produced sexual imagery, including both the actions taken, actions not taken, reasons for doing so and the resolution in line with safeguarding recording procedures.

25. Allegations against staff

- 25.1. All school staff should take care not to place themselves in a vulnerable position with a child. It is always advisable for interviews or work with individual children or parents to be conducted in view of other adults.
- 25.2. All Staff should be aware of the school's own Behaviour policy.
- 25.3. Guidance about conduct and safe practice, including safe use of mobile phones by staff and volunteers will be given at induction¹⁴
- 25.4. We understand that a pupil may make an allegation against a member of staff or staff may have concerns about another staff member.
- 25.5. If such an allegation is made, or information is received which suggests that a person may be unsuitable to work with children, the member of staff receiving the allegation or aware of the information, will immediately inform the Headteacher¹⁵.
- 25.6. The Headteacher on all such occasions will discuss the content of the allegation with the Local Authority Designated Officer (LADO) at the earliest opportunity and before taking any further action.
- 25.7. If the allegation made to a member of staff concerns the Headteacher, the person receiving the allegation will immediately inform the Chair of the school strategic board who will consult the LADO as in 23.6 above, without notifying the Headteacher first.

¹⁴ Refer to "Guidance for Safe Working Practice for the Protection of Children and Staff in Education Settings" available on the DfE website.

¹⁵ or Chair of the SSB in the event of an allegation against the Headteacher

- 25.8. The school will follow the GLF Schools policy for managing allegations against staff.
- 25.9. Suspension of the member of staff, excluding the Headteacher, against whom an allegation has been made, needs careful consideration, and the Headteacher will seek the advice of the LADO and GLF Schools Head of HR in making this decision.
- 25.10.In the event of an allegation against the Headteacher, the decision to suspend will be made by the Chair of the SSB with advice as in 23.9 above.
- 25.11.Staff, parents and SSB members are reminded that publication of material that may lead to the identification of a teacher who is the subject of an allegation is prohibited by law. Publication includes verbal conversations or writing including content placed on social media sites.

26. Whistleblowing

- 26.1. We recognise that children cannot be expected to raise concerns in an environment where staff fail to do so.
- 26.2. All staff should be aware of their duty to raise concerns, where they exist, about the management of child protection, which may include the attitude or actions of colleagues, poor or unsafe practice and potential failures in the school's safeguarding arrangements.
- 26.3. The NSPCC whistleblowing helpline is available for staff who do not feel able to raise concerns regarding child protection failures internally. Staff can call: 0800 028 0285 line is available from 8:00 AM to 8:00 PM, Monday to Friday and Email: help@nspcc.org.uk.
- 26.4. Whistleblowing relating to the Headteacher should be made to the Chair of the Governing Body/SSB whose contact details are readily available to staff (as pertinent to setting).

27. Physical Intervention

- 27.1. We acknowledge that staff must only ever use physical intervention as a last resort, when a child is endangering him/herself or others, and that at all times it must be the minimal force necessary to prevent injury to another person. See the GLF Schools Physical Intervention Policy.
- 27.2. Such events should be recorded and signed by a witness.
- 27.3. Staff who are likely to need to use physical intervention will be appropriately trained.
- 27.4. We understand that physical intervention of a nature which causes injury or distress to a child may be considered under child protection or disciplinary procedures.
- 27.5. We recognise that touch is appropriate in the context of working with children, and all staff have been given 'Safe Practice' guidance to ensure they are clear about their professional boundary. ¹⁶
- 27.6. Pupils with SEND or medical conditions have an additional vulnerability. Individual behaviour plans for more vulnerable children will be used to plan positive and proactive behaviour support. These will be agreed with parents and carers to reduce the occurrence of challenging behaviour and the need for reasonable force.

_

¹⁶ 'Guidance on Safer Working Practices is available on the DfE website

28. This policy also links to our policies on:

Behaviour, Staff Behaviour Policy / Code of Conduct Whistleblowing, Anti-bullying, Health & Safety Allegations against staff, Complaints Attendance, Curriculum **PSHE** Teaching and Learning Administration of medicines Drug Education Sex and Relationships Education Physical intervention E-Safety, including staff use of mobile phones

Risk Assessment

Intimate Care

Recruitment and Selection Child Sexual Exploitation

Recognising signs of child abuse

Categories of Abuse:

- Physical Abuse
- Emotional Abuse (including Domestic Abuse)
- Sexual Abuse (including child sexual exploitation)
- Neglect

Signs of Abuse in Children:

The following non-specific signs may indicate something is wrong:

- Significant change in behaviour
- Extreme anger or sadness
- Aggressive and attention-seeking behaviour
- Suspicious bruises with unsatisfactory explanations
- Lack of self-esteem
- Self-injury
- Depression
- Age inappropriate sexual behaviour
- Child Sexual Exploitation

Risk Indicators

The factors described in this section are frequently found in cases of child abuse. Their presence is not proof that abuse has occurred, but:

- Must be regarded as indicators of the possibility of significant harm
- Justifies the need for careful assessment and discussion with designated/named/lead person, manager, (or in the absence of all those individuals, an experienced colleague)
- May require consultation with and/or referral to Children's Services

The absence of such indicators does not mean that abuse or neglect has not occurred.

In an abusive relationship the child may:

- Appear frightened of the parent/s
- Act in a way that is inappropriate to her/his age and development (though full account needs to be taken of different patterns of development and different ethnic groups)

The parent or carer may:

- Persistently avoid child health promotion services and treatment of the child's episodic illnesses
- Have unrealistic expectations of the child
- Frequently complain about/to the child and may fail to provide attention or praise (high criticism/low warmth environment)
- Be absent or misusing substances
- Persistently refuse to allow access on home visits
- Be involved in domestic abuse

Staff should be aware of the potential risk to children when individuals, previously known or suspected to have abused children, move into the household.

Recognising Physical Abuse

The following are often regarded as indicators of concern:

- An explanation which is inconsistent with an injury
- Several different explanations provided for an injury
- Unexplained delay in seeking treatment
- The parents/carers are uninterested or undisturbed by an accident or injury
- Parents are absent without good reason when their child is presented for treatment
- Repeated presentation of minor injuries (which may represent a "cry for help" and if ignored could lead to a more serious injury)
- Family use of different doctors and A&E departments
- Reluctance to give information or mention previous injuries

Bruising

Children can have accidental bruising, but the following must be considered as non-accidental unless there is evidence or an adequate explanation provided:

- Any bruising to a pre-crawling or pre-walking baby
- Bruising in or around the mouth, particularly in small babies which may indicate force feeding
- Two simultaneous bruised eyes, without bruising to the forehead, (rarely accidental, though a single bruised eye can be accidental or abusive)
- Repeated or multiple bruising on the head or on sites unlikely to be injured accidentally
- Variation in colour possibly indicating injuries caused at different times
- The outline of an object used e.g. belt marks, hand prints or a hair brush
- Bruising or tears around, or behind, the earlobe/s indicating injury by pulling or twisting
- · Bruising around the face
- Grasp marks on small children
- Bruising on the arms, buttocks and thighs may be an indicator of sexual abuse

Bite Marks

Bite marks can leave clear impressions of the teeth. Human bite marks are oval or crescent shaped. Those over 3cm in diameter are more likely to have been caused by an adult or older child.

A medical opinion should be sought where there is any doubt over the origin of the bite.

Burns and Scalds

It can be difficult to distinguish between accidental and non-accidental burns and scalds, and will always require experienced medical opinion. Any burn with a clear outline may be suspicious e.g.:

- Circular burns from cigarettes (but may be friction burns if along the bony protuberance of the spine)
- Linear burns from hot metal rods or electrical fire elements
- Burns of uniform depth over a large area
- Scalds that have a line indicating immersion or poured liquid (a child getting into hot water of his/her own accord will struggle to get out and cause splash marks)
- Old scars indicating previous burns/scalds which did not have appropriate treatment or adequate explanation

Scalds to the buttocks of a small child, particularly in the absence of burns to the feet, are indicative of dipping into a hot liquid or bath.

Fractures

Fractures may cause pain, swelling and discolouration over a bone or joint.

Non-mobile children rarely sustain fractures.

There are grounds for concern if:

- The history provided is vague, non-existent or inconsistent with the fracture type
- There are associated old fractures
- Medical attention is sought after a period of delay when the fracture has caused symptoms such as swelling, pain or loss of movement
- There is an unexplained fracture in the first year of life

Scars

A large number of scars or scars of different sizes or ages, or on different parts of the body, may suggest abuse.

Recognising Emotional Abuse

Emotional abuse may be difficult to recognise, as the signs are usually behavioural rather than physical. The manifestations of emotional abuse might also indicate the presence of other kinds of abuse.

The indicators of emotional abuse are often also associated with other forms of abuse.

The following may be indicators of emotional abuse:

- Developmental delay
- Abnormal attachment between a child and parent/carer e.g. anxious, indiscriminate or non attachment
- Indiscriminate attachment or failure to attach
- Aggressive behaviour towards others
- Scape-goated within the family
- Frozen watchfulness, particularly in pre-school children
- Low self-esteem and lack of confidence
- Withdrawn or seen as a "loner" difficulty relating to others

Recognising Signs of Sexual Abuse

Boys and girls of all ages may be sexually abused and are frequently scared to say anything due to guilt and/or fear. This is particularly difficult for a child to talk about and full account should be taken of the cultural sensitivities of any individual child/family.

Recognition can be difficult, unless the child discloses and is believed. There may be no physical signs and indications are likely to be emotional/behavioural.

Some behavioural indicators associated with this form of abuse are:

- Inappropriate sexualised conduct
- Sexually explicit behaviour, play or conversation, inappropriate to the child's age
- Continual and inappropriate or excessive masturbation
- Self-harm (including eating disorder), self-mutilation and suicide attempts
- Involvement in prostitution or indiscriminate choice of sexual partners
- An anxious unwillingness to remove clothes e.g. for sports events (but this may be related to cultural norms or physical difficulties)

Some physical indicators associated with this form of abuse are:

- Pain or itching of genital area
- Blood on underclothes
- Pregnancy in a younger girl where the identity of the father is not disclosed
- Physical symptoms such as injuries to the genital or anal area, bruising to buttocks, abdomen
 and thighs, sexually transmitted disease, presence of semen on vagina, anus, external genitalia
 or clothing

Recognising Neglect

Evidence of neglect is built up over a period of time and can cover different aspects of parenting. Indicators include:

- Failure by parents or carers to meet the basic essential needs e.g. adequate food, clothes, warmth, hygiene and medical care
- A child seen to be listless, apathetic and irresponsive with no apparent medical cause, failure of child to grow within normal expected pattern, with accompanying weight loss
- Child thrives away from home environment
- Child frequently absent from school
- Child left with adults who are intoxicated or violent
- Child abandoned or left alone for excessive periods

Sexual Abuse by Young People

The boundary between what is abusive and what is part of normal childhood or youthful experimentation can be blurred. The determination of whether behaviour is developmental, inappropriate or abusive will hinge around the related concepts of true consent, power imbalance and exploitation. This may include children and young people who exhibit a range of sexually problematic behaviour such as indecent exposure, obscene telephone calls, fetishism, bestiality and sexual abuse against adults, peers or children.

Developmental Sexual Activity encompasses those actions that are to be expected from children and young people as they move from infancy through to an adult understanding of their physical, emotional and behavioural relationships with each other. Such sexual activity is essentially information gathering and experience testing. It is characterised by mutuality and of the seeking of consent.

Inappropriate Sexual Behaviour can be inappropriate socially, inappropriate to development, or both. In considering whether behaviour fits into this category, it is important to consider what negative effects it has on any of the parties involved and what concerns it raises about a child or young person. It should be recognised that some actions may be motivated by information seeking, but still cause significant upset, confusion, worry, physical damage, etc. It may also be that the behaviour is "acting out" which may derive from other sexual situations to which the child or young person has been exposed. If an act appears to have been inappropriate, there may still be a need for some form of behaviour management or intervention. For some children, educative inputs may be enough to address the behaviour.

Abusive sexual activity including any behaviour involving coercion, threats, aggression together with secrecy, or where one participant relies on an unequal power base. In order to more fully determine the nature of the incident the following factors should be given consideration. The presence of exploitation in terms of:

- Equality consider differentials of physical, cognitive and emotional development, power and control and authority, passive and assertive tendencies
- Consent agreement including all the following:
 - Understanding that is proposed based on age, maturity, development level, functioning and experience
 - o Knowledge of society's standards for what is being proposed
 - Awareness of potential consequences and alternatives
 - o Assumption that agreements or disagreements will be respected equally
 - Voluntary decision
 - Mental competence
- Coercion the young perpetrator who abuses may use techniques like bribing, manipulation and emotional threats of secondary gains and losses that is loss of love, friendship, etc. Some may use physical force, brutality or the threat of these regardless of victim resistance.

In evaluating sexual behaviour of children and young people, the above information should be used only as a guide. Assessment, Consultation and Therapy (ACT) 01306 745310 can assist professionals in identifying sexual behaviour of concern in children and adolescents.

Child Sexual Exploitation

The following list of indicators is not exhaustive or definitive but it does highlight common signs which can assist professionals in identifying children or young people who may be victims of sexual exploitation.

Signs include:

- going missing from home or school
- regular school absence/truanting
- underage sexual activity
- inappropriate sexual or sexualised behaviour
- sexually risky behaviour, 'swapping' sex
- repeat sexually transmitted infections
- in girls, repeat pregnancy, abortions, miscarriage
- receiving unexplained gifts or gifts from unknown sources
- having multiple mobile phones and worrying about losing contact via mobile
- online safety concerns such as youth produced sexual imagery or being coerced into sharing explicit images.
- having unaffordable new things (clothes, mobile) or expensive habits (alcohol, drugs)
- changes in the way they dress
- going to hotels or other unusual locations to meet friends
- seen at known places of concern
- moving around the country, appearing in new towns or cities, not knowing where they are
- getting in/out of different cars driven by unknown adults
- having older boyfriends or girlfriends
- contact with known perpetrators
- involved in abusive relationships, intimidated and fearful of certain people or situations
- hanging out with groups of older people, or anti-social groups, or with other vulnerable peers
- associating with other young people involved in sexual exploitation
- recruiting other young people to exploitative situations
- truancy, exclusion, disengagement with school, opting out of education altogether
- unexplained changes in behaviour or personality (chaotic, aggressive, sexual)
- mood swings, volatile behaviour, emotional distress
- self-harming, suicidal thoughts, suicide attempts, overdosing, eating disorders
- · drug or alcohol misuse
- getting involved in crime
- police involvement, police records
- involved in gangs, gang fights, gang membership
- injuries from physical assault, physical restraint, sexual assault.

Female Genital Mutilation (FGM)

It is essential that staff are aware of FGM practices and the need to look for signs, symptoms and other indicators of FGM.

What is FGM?

It involves procedures that intentionally alter/injure the female genital organs for non-medical reasons.

4 types of procedure:

Type 1 Clitoridectomy - partial/total removal of clitoris

Type 2 Excision - partial/total removal of clitoris and labia minora

Type 3 Infibulation entrance to vagina is narrowed by repositioning the inner/outer labia

Type 4 all other procedures that may include: pricking, piercing, incising, cauterising and scraping the genital area.

Why is it carried out?

Belief that:

- FGM brings status/respect to the girl social acceptance for marriage
- Preserves a girl's virginity
- Part of being a woman/rite of passage
- · Upholds family honour
- Cleanses and purifies the girl
- Gives a sense of belonging to the community
- Fulfils a religious requirement
- Perpetuates a custom/tradition
- Helps girls be clean/hygienic
- Is cosmetically desirable
- Mistakenly believed to make childbirth easier

Is FGM legal?

FGM is internationally recognised as a violation of human rights of girls and women. It is **illegal** in most countries including the UK.

Circumstances and occurrences that may point to FGM happening are:

- Child talking about getting ready for a special ceremony
- Family taking a long trip abroad
- Child's family being from one of the 'at risk' communities for FGM (Kenya, Somalia, Sudan, Sierra Leon, Egypt, Nigeria, Eritrea as well as non-African communities including Yemeni, Afghani, Kurdistan, Indonesia and Pakistan)
- Knowledge that the child's sibling has undergone FGM
- Child talks about going abroad to be 'cut' or to prepare for marriage

Signs that may indicate a child has undergone FGM:

- Prolonged absence from school and other activities
- Behaviour change on return from a holiday abroad, such as being withdrawn and appearing subdued
- Bladder or menstrual problems
- Finding it difficult to sit still and looking uncomfortable
- Complaining about pain between the legs
- Mentioning something somebody did to them that they are not allowed to talk about
- Secretive behaviour, including isolating themselves from the group
- Reluctance to take part in physical activity
- Repeated urinal tract infection
- Disclosure

The 'One Chance' rule

As with Forced Marriage there is the 'One Chance' rule. It is essential that settings/ schools/colleges take action without delay and make a referral to children's services.

Domestic Abuse

How does it affect children?

Children can be traumatised by seeing and hearing violence and abuse. They may also be directly targeted by the abuser or take on a protective role and get caught in the middle. In the long term this can lead to mental health issues such as depression, self-harm and anxiety.

What are the signs to look out for?

Children affected by domestic abuse reflect their distress in a variety of ways. They may change their usual behaviour and become withdrawn, tired, start to wet the bed and have behavioural difficulties. They may not want to leave their house or may become reluctant to return. Others will excel, using their time in your care as a way to escape from their home life. None of these signs are exclusive to domestic abuse so when you are considering changes in behaviours and concerns about a child, think about whether domestic abuse may be a factor.

What should I do if I suspect a family is affected by domestic abuse?

To talk through your concerns call the National Domestic Abuse Helpline on 0808 2000 247

http://www.nationaldomesticviolencehelpline.org.uk/

Indicators of Vulnerability to Radicalisation

- 1. Radicalisation refers to the process by which a person comes to support terrorism and forms of extremism leading to terrorism.
- 2. Extremism is defined by the Government in the Prevent Strategy as:

Vocal or active opposition to fundamental British values, including democracy, the rule of law, individual liberty and mutual respect and tolerance of different faiths and beliefs. We also include in our definition of extremism calls for the death of members of our armed forces, whether in this country or overseas.

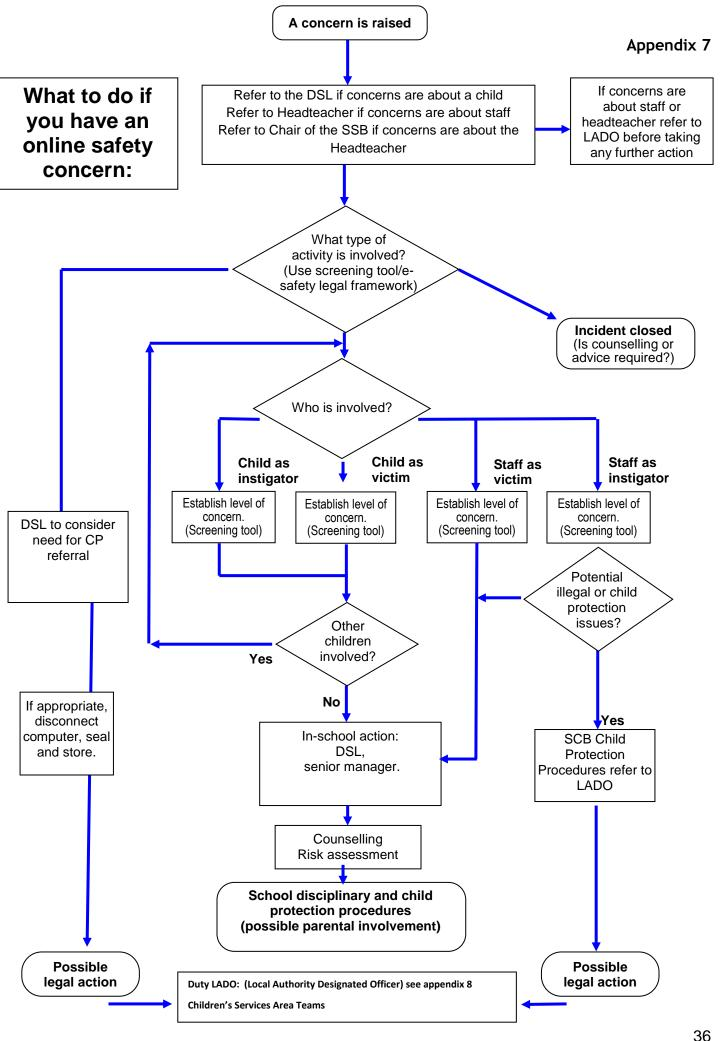
3. Extremism is defined by the Crown Prosecution Service as:

The demonstration of unacceptable behaviour by using any means or medium to express views which:

- Encourage, justify or glorify terrorist violence in furtherance of particular beliefs;
- Seek to provoke others to terrorist acts;
- Encourage other serious criminal activity or seek to provoke others to serious criminal acts;
 or
- Foster hatred which might lead to inter-community violence in the UK.
- 4. There is no such thing as a "typical extremist": those who become involved in extremist actions come from a range of backgrounds and experiences, and most individuals, even those who hold radical views, do not become involved in violent extremist activity.
- 5. Pupils may become susceptible to radicalisation through a range of social, personal and environmental factors it is known that violent extremists exploit vulnerabilities in individuals to drive a wedge between them and their families and communities. It is vital that school staff are able to recognise those vulnerabilities.
- 6. Indicators of vulnerability include:
 - Identity Crisis the student/pupil is distanced from their cultural/religious heritage and experiences discomfort about their place in society;
 - Personal Crisis the student/pupil may be experiencing family tensions; a sense of isolation; and low self-esteem; they may have dissociated from their existing friendship group and become involved with a new and different group of friends; they may be searching for answers to questions about identity, faith and belonging;
 - Personal Circumstances migration; local community tensions; and events affecting the student / pupil's country or region of origin may contribute to a sense of grievance that is triggered by personal experience of racism or discrimination or aspects of Government policy;
 - Unmet Aspirations the student/pupil may have perceptions of injustice; a feeling of failure; rejection of civic life;
 - Experiences of Criminality which may include involvement with criminal groups, imprisonment, and poor resettlement/reintegration;
 - Special Educational Need students/pupils may experience difficulties with social interaction, empathy with others, understanding the consequences of their actions and awareness of the motivations of others.
- 7. However, this list is not exhaustive, nor does it mean that all young people experiencing the above are at risk of radicalisation for the purposes of violent extremism.
- 8. More critical risk factors could include:
 - Being in contact with extremist recruiters;
 - Accessing violent extremist websites, especially those with a social networking element;
 - Possessing or accessing violent extremist literature;
 - Using extremist narratives and a global ideology to explain personal disadvantage;
 - Justifying the use of violence to solve societal issues;
 - Joining or seeking to join extremist organisations; and
 - Significant changes to appearance and / or behaviour;

• Experiencing a high level of social isolation resulting in issues of identity crisis and / or personal crisis.

The Department of Education guidance $\underline{\text{The Prevent Duty}}$ can be accessed via this link.



Further advice on child protection is available from:

NSPCC: http://www.nspcc.org.uk/

Childline: http://www.childline.org.uk/pages/home.aspx

CEOPSThinkuknow: https://www.thinkuknow.co.uk/

Anti-Bullying Alliance: http://anti-bullyingalliance.org.uk/

Beat Bullying: http://www.beatbullying.org/

Childnet International -making the internet a great and safe place for children. Includes resources for professionals and parents http://www.childnet.com/

Thinkuknow (includes resources for professionals and parents) https://www.thinkuknow.co.uk/

Safer Internet Centre http://www.saferinternet.org.uk/

Department of Education 'Prevent Duty' Helpline - 020 7340 7264

Local Authority Safeguarding Contact Numbers

Surrey

Surrey Children's Single Point of Access (SPA) Availability: Monday to Friday: 9am - 5pm

Phone: 0300 470 9100

Email: mash@surreycc.gov.uk - emails are dealt with during normal office hours

Out of hours phone: 01483 517898 to speak to our emergency duty team.

LADO Local Authority Designated Officer

Tel: 0300 123 1650

Email: LADO@surreycc.gov.uk or LADO@surreycc.gcsx.gov.uk for secure emails

Children's Social Care Team

North East Area tel: 0300 123 1610 South East Area tel: 0300 123 1620 North West Area tel: 0300 123 1630 South West Area tel: 0300 123 1640 Emergency Duty Team tel: 01483 517898

Safeguarding Referral Form

https://www.surreyscb.org.uk/wp-content/uploads/2016/05/Surrey-Childrens-Services-Request-for-Support-Form-April-2019-Final-1.doc


Surrey Safeguarding Children Board

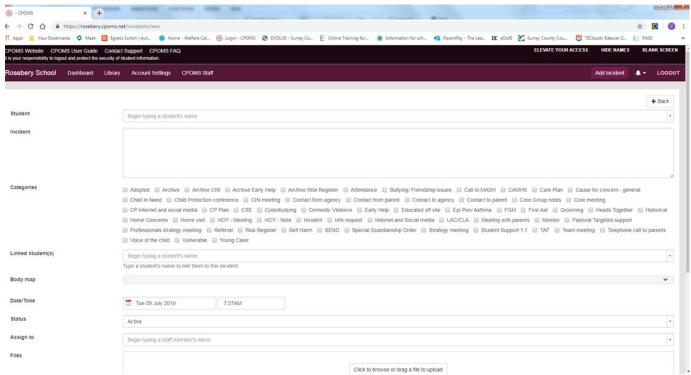
https://www.surreyscb.org.uk/

Child Protection Online Management System CPOMS

If at any point if you are concerned about the welfare of a student please record this on CPOMS and alert the Child Protection Team by pressing the DSL button. You can also alert the HOY by typing in their name on the alert section.

Every member of staff has an individual login, if you are logging in for the first time, please press 'forgotten your password or using CPOMS for the first time?' Follow the instructions to set up a new password, using your school email address.

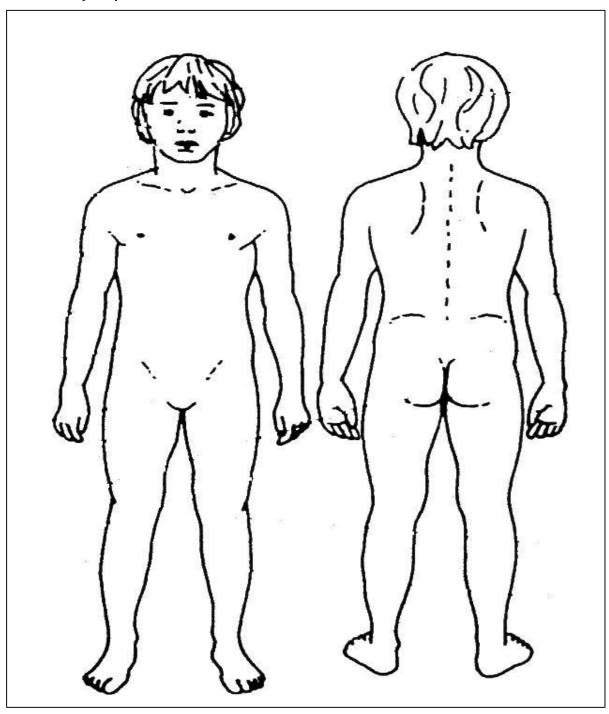




RECORD OF CONCERN (Pupil) Please use pen when completing this form

Child's Name :	Date, Day and Time of Concern:				
Male/Female:	Ethnic Origin:	Disability Y/N:	Religion:	Class:	
Your Account of the and by whom)	Concern :	(what was said,	observed, reported		
Additional Information	on:(contex	t of concern/disc	closure)		
Your Response : (wh	at did you c	do/say following	the concern)		
Your Name :			Your Signature :		
Date and Time of this Recording :					
Action and Response					
Name:		••••••	Date:	••••••	

Child body map



Role of Designated Safeguarding Lead

Annex B of KCSiE 2019

Governing bodies, proprietors and management committees should appoint an appropriate **senior member** of staff, from the school or college **leadership team**, to the role of designated safeguarding lead. The designated safeguarding lead should take **lead responsibility** for safeguarding and child protection. This should be explicit in the role-holder's job description. This person should have the appropriate status and authority within the school to carry out the duties of the post. They should be given the time, funding, training, resources and support to provide advice and support to other staff on child welfare and child protection matters, to take part in strategy discussions and interagency meetings - and/or to support other staff to do so - and to contribute to the assessment of children.

Deputy designated safeguarding leads

It is a matter for individual schools and colleges as to whether they choose to have one or more deputy designated safeguarding lead(s). Any deputies should be trained to the same standard as the designated safeguarding lead.

Whilst the activities of the designated safeguarding lead can be delegated to appropriately trained deputies, the ultimate **lead responsibility** for child protection, as set out above, remains with the designated safeguarding lead; this **lead responsibility** should not be delegated.

Manage referrals

The designated safeguarding lead is expected to:

- refer cases of suspected abuse to the local authority children's social care as required;
- support staff who make referrals to local authority children's social care;
- refer cases to the Channel programme where there is a radicalisation concern as required;
- support staff who make referrals to the Channel programme;
- refer cases where a person is dismissed or left due to risk/harm to a child to the Disclosure and Barring Service as required; and
- refer cases where a crime may have been committed to the Police as required.

Work with others

The designated safeguarding lead is expected to:

- act as a point of contact with the three safeguarding partners;
- liaise with the headteacher or principal to inform him or her of issues especially ongoing enquiries under section 47 of the Children Act 1989 and police investigations;
- as required, liaise with the "case manager" (as per Part four) and the designated officer(s) at the local authority for child protection concerns (all cases which concern a staff member);
- liaise with staff on matters of safety and safeguarding and when deciding whether to make a referral by liaising with relevant agencies. Act as a source of support, advice and expertise for staff.
- act as a source of support, advice and expertise for all staff.

Training

The designated safeguarding lead (and any deputies) should undergo training to provide them with the knowledge and skills required to carry out the role. This training should be updated at least every two years. The designated safeguarding lead should undertake Prevent awareness training.

In addition to the formal training set out above, their knowledge and skills should be refreshed (this might be via e-bulletins, meeting other designated safeguarding leads, or simply taking time to read and digest safeguarding developments) at regular intervals, as required, but at least annually, to allow them to understand and keep up with any developments relevant to their role so they:

• understand the assessment process for providing early help and intervention, for example through locally agreed common and shared assessment processes such as early help assessments;

- have a working knowledge of how local authorities conduct a child protection case conference and a child protection review conference and be able to attend and contribute to these effectively when required to do so;
- ensure each member of staff has access to and understands the school or college's child protection policy and procedures, especially new and part time staff;
- are alert to the specific needs of children in need, those with special educational needs and young carers; [1]
- are able to keep detailed, accurate, secure written records of concerns and referrals;
- understand and support the school or college with regards to the requirements of the Prevent duty and are able to provide advice and support to staff on protecting children from the risk of radicalisation;
- obtain access to resources and attend any relevant or refresher training courses; and
- encourage a culture of listening to children and taking account of their wishes and feelings, among all staff, in any measures the school or college may put in place to protect them.

Raise Awareness

The designated safeguarding lead should:

- ensure the school or college's child protection policies are known, understood and used appropriately;
- ensure the school or college's child protection policy is reviewed annually (as a minimum) and the procedures and implementation are updated and reviewed regularly, and work with governing bodies or proprietors regarding this;
- ensure the child protection policy is available publicly and parents are aware of the fact that referrals about suspected abuse or neglect may be made and the role of the school or college in this; and
- link with the safeguarding partner arrangements to make sure staff are aware of any training opportunities and the latest local policies on local safeguarding arrangements.

Child protection file

Where children leave the school or college ensure their child protection file is transferred to the new school or college as soon as possible. This should be transferred separately from the main pupil file, ensuring secure transit and confirmation of receipt should be obtained. Receiving schools and colleges should ensure key staff such as the designated safeguarding leads and SENDCOs or the named person with oversight for SEN in colleges, are aware as required.

In addition to the child protection file, the designated safeguarding lead should also consider if it would be appropriate to share any information with the new school or college in advance of a child leaving.

Availability

During term time the designated safeguarding lead (or a deputy) should always be available (during school or college hours) for staff in the school or college to discuss any safeguarding concerns. Whilst generally speaking the designated safeguarding lead (or deputy) would be expected to be available in person, it is a matter for individual schools and colleges, working with the designated safeguarding lead, to define what "available" means and whether in exceptional circumstances availability via phone and or Skype or other such media is acceptable.

It is a matter for individual schools and colleges and the designated safeguarding lead to arrange adequate and appropriate cover arrangements for any out of hours/out of term activities.

[1] Section 17(10) Children Act 1989: those unlikely to achieve a reasonable standard of health and development without local authority services, those whose health and development is likely to be significantly impaired without the provision of such services, or disabled children.

DSL / DDSL Name: Date:

Signature:

Role Profile: Safeguarding SSB Member

The Role of the SSB and Safeguarding

The School Strategy Board (SSB) has a duty to ensure that the school meets its statutory responsibilities and ensure that the children and young people attending the school are safe. This applies equally to all school settings, including maintained schools, academies and free schools. Section 175 of the Education Act 2002, and regulations under section 157 relating to safeguarding pupils in Independent Schools (including academies), place a duty on the governing bodies of maintained schools, and academy trusts, to have arrangements in place to ensure that they:

carry out their functions with a view to safeguarding and promoting the welfare of children; and

have regard to the statutory guidance issued by the Secretary of State in considering what arrangements they need to make for the purpose of that section.

Safeguarding SSB Member Role

The role of the safeguarding SSB member is key to understanding the effectiveness of safeguarding for everyone in the school.

The SSB member should understand the requirements of safeguarding guidance and legislation, and are 'confident in their challenge to executive leaders on strategies for monitoring and improving the behaviour and safety of pupils.' (Competency Framework for Governance (DfE 2017))

The safeguarding SSB member should receive regular safeguarding updates through the GLF Schools Update newsletter and through GLF DSL training events.

Key aspects of the safeguarding SSB member's role include:

- Understand the safeguarding requirements
- Support the work of the Designated Safeguarding Lead by supporting the annual GLF audit and action plan
- Report back to the Governing Body about how effective safeguarding is
- Check that the school is compliant with statutory guidance
- Check out whether there is a consistency in safeguarding across the whole school
- Work with the DSL to complete the GLF safeguarding audit
- Make sure that there are effective systems in place to keep vulnerable children safe by ensuring the school audit action plan is implemented along with any external audit recommendations

The role of the safeguarding lead is to help ensure that safeguarding is effective and not to carry out the work of the Designated Safeguarding Lead. The role is specifically around strategic issues. This means that it is not appropriate that decisions about individual cases should be reviewed by the safeguarding SSB member.

A role description for the safeguarding SSB member is detailed below, and although it uses the word 'ensure' this does not mean that the person is tasked with the doing the work, but that these are areas for scrutiny. This role description is simply a starting point and should be adapted to meet local circumstance.

The Role of the Link SSB member

- Be the lead person who understands the safeguarding requirements [see competency framework]
- Support the work of the designated safeguarding lead
- Participate in the school annual GLF safeguarding audit
- Meet regularly, at least termly, with the designated safeguarding lead and any other relevant staff
- Report back to the governing body about his/her activities to inform them in order to facilitate scrutiny and impact of safeguarding; and ensure compliance with statutory duties

- Ensure that safeguarding deficiencies are brought to the governing body
- Ensure that the safeguarding and child protection policy is being followed in practice; and to be involved in any policy review
- Report to the governing body so that they can ensure resources are effectively allocated or where changes might be required
- Ensure that the training programme for staff reflects the needs of the school and statutory regulations.
- Ensure that the governing body are kept aware of the safeguarding risks to young people in the school
- Ensure that records are kept securely and in one place
- Ensure that there is appropriate monitoring and tracking in place for vulnerable students
- Ensure that there are appropriate safeguards in place for students placed with Alternative Providers
- Ensure that there is a consistent approach to safeguarding and child protection across the school.
- Ensure that the curriculum for safeguarding reflects the risks for the young people in the area
- Ensure that safer recruitment processes are in place
- Ensure that the Single Central Record is compliant
- Ensure that there is a clear policy and procedures for managing allegations against staff including cases that involve the Headteacher.
- Ensure that cases are referred to the NCTL and the Disclosure Barring Service (DBS) where relevant.

Role Profile: Safeguarding Trustee

The Role of Trustees and Safeguarding

The GLF Board has a duty to ensure that the school meets its statutory responsibilities and ensure that the children and young people attending GLF schools are safe. Section 175 of the Education Act 2002, and regulations under section 157 relating to safeguarding pupils in Independent Schools (including academies), place a duty on the governing bodies of maintained schools, and academy trusts, to have arrangements in place to ensure that they:

- carry out their functions with a view to safeguarding and promoting the welfare of children; and
- have regard to the statutory guidance issued by the Secretary of State in considering what arrangements they need to make for the purpose of that section.

Safeguarding Trustee Role

The role of the safeguarding trustee is key to understanding the effectiveness of safeguarding for everyone across the trust.

The link trustee should understand the requirements of safeguarding guidance and legislation, and are 'confident in their challenge to executive leaders on strategies for monitoring and improving the behaviour and safety of pupils.' (Competency Framework for Governance (DfE 2017))

The safeguarding trustee should undertake DSL training to ensure they are able to rigorously challenge the trust safeguarding team.

Key aspects of the safeguarding trustee's role include:

- Understand the safeguarding requirements
- Support the work of the MAT Designated Safeguarding Lead (MDSL) and MAT Safeguarding Team
- Report back to the GLF Board about how effective safeguarding is
- Check that the MAT is compliant with statutory guidance
- Check out whether there is a consistency in safeguarding across the whole MAT
- Make sure that there are effective systems in place to keep vulnerable children safe

The role of the safeguarding lead is to help ensure that safeguarding is effective and not to carry out the work of the MAT Safeguarding Team. The role is specifically around strategic issues. This means that it is not appropriate that decisions about individual cases should be reviewed by the safeguarding trustee.

A role description for the safeguarding trustee is detailed below, and although it uses the word 'ensure' this does not mean that the person is tasked with doing the work, but that these are areas for scrutiny.

The Role of the Safeguarding Trustee

- Be the lead person who understands the safeguarding requirements [see competency framework]
- Support the work of the MAT Safeguarding Team
- Meet regularly with the MAT Safeguarding Team and any other relevant staff
- Report back to the GLF Board about his/her activities to inform them in order to facilitate scrutiny and impact of safeguarding; and ensure compliance with statutory duties
- Ensure that safeguarding deficiencies are brought to the GLF Board
- Ensure that the safeguarding and child protection policy is being followed in practice; and to be involved in any policy review
- Report to the GLF Board so that they can ensure resources are effectively allocated or where changes might be required
- Ensure that the training programme for staff reflects the needs of the MAT and statutory regulations.
- Ensure that the GLF Board are kept aware of the safeguarding risks to young people in the MAT
- Ensure that there is appropriate monitoring and tracking in place for vulnerable students across the MAT
- Ensure that there are appropriate safeguards in place for students placed with Alternative Providers
- Ensure that there is a consistent approach to safeguarding and child protection across the MAT.
- Ensure that safer recruitment processes are in place across the MAT
- Ensure that every school Single Central Record is compliant

- Ensure that there is a clear policy and procedures for managing allegations against staff across the MAT including cases that involve the CEO.
- Ensure that cases are referred to the NCTL and the Disclosure Barring Service (DBS) where relevant.