

Mutual Fund Sector Matrix | Trading at 41.5% Discount (Last Week: 40.6% Discount)

Compared to last week, price to NAV (P/NAV) of the mutual fund decreased and stood at 0.58x this week. Among the nine fund managers with closed end funds, RACE Management PCL (RACE) had the highest YTD NAV return (3.4%). First Bangladesh Fixed Income Fund (Fund Manager: RACE) was traded at highest discount (60.0%), whereas Prime Finance First Mutual Fund (Fund Manager: ICB AMCL) was traded at highest price to NAV (132.0%). In last 52 weeks, Asian Tiger Sandhani Life Growth Fund (Fund Manager: ASIAN TIGER) outperformed the market 24 times. SEML IBBL Shariah Fund and CAPM IBBL Islamic Mutual Fund had the highest Sharpe ratio.

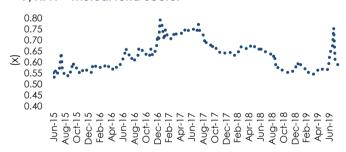
Asset Managers' Statistics

#	Fund Manager	No. of Funds	AUM** (BDT mn)	AUM (USD mn)	Mkt Cap (BDT mn)	Mkt Cap (USD mn)	Price to NAV(x)	Discount (%)	Dividend Yield (%)	YTD NAV Return (%)	DSEX Return (%)*
1	RACE	10	30,993	367	13,085	155	0.42	(57.8)	6.8	3.4	0.4
2	SEML	3	2,359	28	3,044	36	1.29	29.0	3.7	2.1	0.4
3	AIMS	2	4,342	51	2,903	34	0.67	(33.1)	7.7	1.1	0.4
4	VIPB	2	2,120	25	1,877	22	0.89	(11.5)	9.9	0.9	0.4
5	ICB AMCL	9	5,804	69	4,716	56	0.81	(18.7)	8.1	(2.3)	0.4
6	CAPM***	2	1,223	14	924	11	0.76	(24.4)	8.5	(2.5)	0.4
7	LR GLOBAL	6	9,447	112	6,166	73	0.65	(34.7)	10.6	(2.5)	0.4
8	ASIAN TIGER	1	774	9	562	7	0.73	(27.3)	8.2	(2.7)	0.4
9	VAML	2	2,713	32	1,683	20	0.62	(37.9)	7.8	(5.9)	0.4
	Total	37	59,774	707	34,962	414	0.58	(41.5)	7.7	0.93	0.4

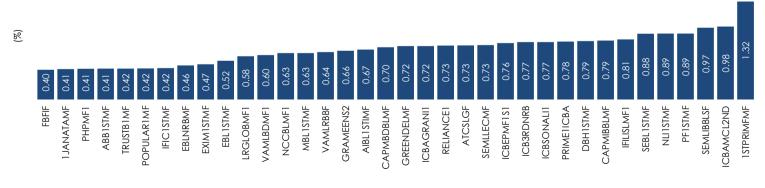
Mutual Fund Sector Performance Relative to DSEX



P/NAV - Mutual fund Sector



Fund's Trading at Lowest to Highest P/NAV



^{*} Weekly Return

^{**}Asset Under Management

^{***} YTD NAV Return of CAPM has been Calculated Excluding CAPMIBBLMF



Weekly Mutual Fund Review

25-Aug-2019

Proximity to Redemption

Ranking Based on Different Performance Parameters

Troximity to it	edemphon
EXIM1STMF	5054
FBFIF	4563
ABB1STMF	4521
LRGLOBMF1	4407
EBLNRBMF	4281
AIBL1STIMF	4155
PHPMF1	4109
POPULAR1MF	4072
GREENDELMF	4051
1JANATAMF	4043
IFIC1STMF	3871
DBH1STMF	3818
TRUSTB1MF	3807
EBL1STMF	3646
CAPMIBBLMF	3115
ICBAGRANI1	2959
CAPMBDBLMF	2686
SEMLIBBLSF	2686
VAMLRBBF	2655
VAMLBDMF1	2229
SEMLLECMF	2229
GRAMEENS2	1437
ICBSONALI1	1376
NCCBLMF1	980
NLI1STMF	891
RELIANCE1	676
SEBL1STMF	615
ATCSLGF	585
MBL1STMF	526
IFILISLMF1	434
PF1STMF	250
ICB3RDNRB	250
PRIME1ICBA	129
ICBAMCL2ND	37
1STPRIMFMF	

Rank	Ticker	Sharpe Ratio (%)	Rank	Ticker	Treynor Ratio (%)
1	SEMLIBBLSF	0.13	1	SEMLIBBLSF	1.51
2	CAPMIBBLMF	0.13	2	ICB3RDNRB	0.34
3	RELIANCE1	0.06	3	CAPMIBBLMF	0.24
4	PRIME1ICBA	0.04	4	ICBEPMF1S1	0.17
5	ICBAGRANI1	0.04	5	RELIANCE1	0.16

Rank	Ticker	Excess Return (%)	Rank	Ticker	NAV Return (%)
1	CAPMIBBLMF	0.64	1	CAPMIBBLMF	1.32
2	ICBSONALI1	0.49	2	ICBSONALI1	1.26
3	ICB3RDNRB	0.48	3	ICB3RDNRB	1.26
4	IFILISLMF1	0.19	4	IFILISLMF1	0.96
5	ICBAMCL2ND	0.18	5	ICBAMCL2ND	0.95

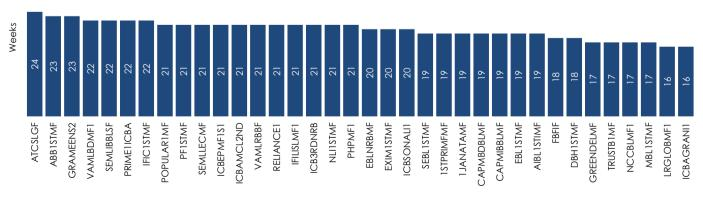
Rank	Ticker	YTD NAV Return (%)
1	GRAMEENS2	1.47
2	NLI1STMF	0.96
3	SEBL1STMF	0.95
4	LRGLOBMF1	0.09
5	DBH1STMF	0.09

Rank	Ticker	Dividend Yield
		(%)
1	NCCBLMF1	15.38
2	MBL1STMF	12.31
3	AIBL1STIMF	11.76
4	RELIANCE1	10.31
5	GREENDELMF	10.26

Days

ICBEPMF1S1

Number of Weeks a Fund Outperformed the Market in Last 52 Weeks



Note: ICBAGRANI1 and CAPMIBBLMF Fund has traded less than 52 trading weeks.



25-Aug-2019

Closed	Fnd	Frind'e	Statistics

#	Ticker	AUM (BDT mn)	No. of Units (mn)	Fund Manager	Year End	NAV at Market (BDT)	NAV at Cost (BDT)	Cash Div (%)	RIU (%)	Redemption Date
1	1 JANATAMF	3,121	290	RACE	Jun	10.76	11.30	3.0	-	19-Sep-2030
2	1STPRIMFMF	208	20	ICB AMCL	Dec	10.40	17.76	8.5	-	1-Mar-2019
3	ABB1STMF	2,593	239	RACE	Jun	10.85	11.40	3.0	-	10-Jan-2032
4	AIBL1STIMF	1,013	100	LR GLOBAL	Mar	10.13	10.05	8.0	-	9-Jan-2031
5	ATCSLGF	774	62	ASIAN TIGER	Jun	12.52	12.53	7.5	-	1-Apr-2021
6	DBH1STMF	1,313	120	LR GLOBAL	Jun	10.94	10.93	8.0	-	6-Feb-2030
7	EBL1STMF	1,530	145	RACE	Jun	10.57	10.92	3.0	-	18-Aug-2029
8	EBLNRBMF	2,400	224	RACE	Jun	10.70	10.96	3.0	-	15-May-2031
9	EXIM1STMF	1,542	143	RACE	Jun	10.76	11.04	3.5	-	26-Jun-2033
10	FBFIF	8,365	776	RACE	Jun	10.78	10.99	3.0	-	21-Feb-2032
11	GRAMEENS2	3,533	182	AIMS	Jun	19.37	11.35	9.0	-	1-Aug-2023
12	GREENDELMF	1,631	150	LR GLOBAL	Jun	10.87	10.79	8.0	-	27-Sep-2030
13	ICB3RDNRB	726	100	ICB AMCL	Jun	7.26	11.90	4.0	-	1-May-2020
14	ICBAMCL2ND	423	50	ICB AMCL	Jun	8.46	13.92	6.0	-	1-Oct-2019
15	ICBEPMF1S1	543	75	ICB AMCL	Jun	7.24	12.12	4.5	-	1-Jan-2019
16	ICBSONALI1	881	100	ICB AMCL	Jun	8.81	11.61	6.0	-	1-Jun-2023
17	IFIC1STMF	1,936	182	RACE	Jun	10.63	11.12	3.0	-	31-Mar-2030
18	IFILISLMF1	841	100	ICB AMCL	Jun	8.41	11.50	6.0	-	1-Nov-2020
19	LRGLOBMF1	3,321	311	LR GLOBAL	Sep	10.68	9.88	5.5	-	18-Sep-2031
20	MBL1STMF	1,040	100	LR GLOBAL	Mar	10.40	9.87	8.0	-	1-Feb-2021
21	NCCBLMF1	1,129	109	LR GLOBAL	Dec	10.40	10.16	10.0	-	1-May-2022
22	NLI1STMF	744	50	VIPB	Jun	14.78	13.33	13.0	-	1-Feb-2022
23	PF1STMF	459	60	ICB AMCL	Jun	7.66	12.18	5.0	-	1-May-2020
24	PHPMF1	2,998	282	RACE	Jun	10.64	10.95	3.0	-	24-Nov-2030
25	POPULAR1MF	3,223	299	RACE	Jun	10.78	11.15	3.0	-	18-Oct-2030
26	PRIME1ICBA	809	100	ICB AMCL	Jun	8.09	12.17	6.0	-	1-Jan-2020
27	RELIANCE1	809	60	AIMS	Jun	13.37	11.74	10.0	-	1-Jul-2021
28	SEBL1STMF	1,377	100	VIPB	Jun	13.79	12.48	12.0	-	1-May-2021
29	SEMLLECMF	526	50	SEML	Jun	10.53	11.61	5.0	-	1-Oct-2025
30	TRUSTB1MF	3,285	304	RACE	Jun	10.82	11.19	3.5	-	26-Jan-2030
31	VAMLBDMF1	1,120	104	VAML	Sep	10.73	10.85	5.0	-	1-Oct-2025
32	VAMLRBBF	1,593	159	VAML	Dec	10.04	11.14	5.0	-	1-Dec-2026
33	CAPMBDBLMF	507	50	CAPM	Jun	10.11	11.26	5.0	-	1-Jan-2027
34	SEMLIBBLSF	1,046	100	SEML	Jun	10.46	11.24	5.0	-	1-Jan-2027
35	ICBAGRANI1	914	98	ICB AMCL	Jun	9.32	11.07	5.0	-	1-Oct-2027
36	CAPMIBBLMF	716	67	CAPM	Jun	10.71	11.42	8.0	-	5-Mar-28

Weekly Mutual Fund Review





Annotations:

Sharpe ratio is the fund's average return over the risk free rate divided by the standard deviation of the fund.

Treynor ratio is the fund's average return over the risk free rate divided by the beta of the fund. Here the two year treasury bond's cut of yield (converted into weekly basis) is used as a proxy for the risk free rate.

One Week Excess Return is the fund's NAV return in the latest week over the contemporanious weekly return of DSEX.

YTD (Year to Date) NAV Return is the fund's NAV return since the begining of the year to the date of estimation.

Risk Free Rate is value weighted average of cut off yields of 7 - day BB Bill over last one year horizon.

** ICB2NDNRB fund completed tenure on 23 July 2018. NAV was BDT 1,098mn and BDT 1,190mn on 23 July 2018 and 1 January 2018 respectively. In calculating YTD NAV return of mutual fund sector, we excluded the performance of ICB2NDNRB.



Disclaimer

GENERAL DISCLOSURES

This research report was prepared by UniCap Securities Ltd. (UNICAP), a company authorized to engage in securities activities in Bangladesh.

NOTICE TO RECIPIENTS: This email (including all attachments) is intended only for the named recipient. If you have received this email in error, please delete the email plus any copies of it and immediately notify the sender by return email.

The information contained herein has been prepared and issued by UNICAP to its clients, and all intellectual property relating to the Research vests with UNICAP unless otherwise noted. The Research is provided on an as is basis, without warranty (express or implied).

The Research is based on public data obtained in good faith from sources believed by UNICAP be reliable, but no representations, guarantees or warranties are made by UNICAP with regard to accuracy, completeness or suitability of the data and under no circumstances will any of UNICAP, its officers, representatives, associates or agents be liable for any loss or damage, whether direct, incidental or consequential, caused by reliance on or use of the content. UNICAP has not performed any independent review or due diligence of publicly available information. The opinions and estimates contained herein reflect the current judgment of the analyst(s) on the date of this Research and are subject to change without notice. The opinions do not necessarily correspond to the opinions of UNICAP. UNICAP does not have an obligation to update, modify or/(and) amend this Research or otherwise notify a reader thereof in the event that any matter stated herein, or any opinion, projection, forecast or/(and) estimate set forth herein, changes or subsequently becomes inaccurate.

This Research is not an offer to sell or the solicitation of an offer to buy any security in any jurisdiction where such an offer or solicitation would be illegal. It is intended to be distributed in its entirety. It does not constitute a personal recommendation or takes into account the particular investment objectives, financial situations, or needs of individual investors. Investors should consider whether any advice or recommendation in this Research is suitable for their particular circumstances and, if appropriate, seek professional advice, including tax advice and ensure they obtain, read and understand any applicable offer document. The price and value of investments referred to herein and the income from them may fluctuate. Past performance is not an indicator or guarantee of future returns, and a loss of original capital may occur. Fluctuations in exchange rates could have adverse effects on the value or price of, or income derived from, certain investments.

Our salespeople, traders, and other professionals may provide oral or written market commentary or trading strategies to our clients and principal trading desks that reflect opinions that are contrary to the opinions expressed in this Research. Our asset management area, principal trading desks and investing businesses may make investment decisions that are inconsistent with the recommendations or views expressed in this Research. Neither UNICAP nor its representatives, will receive (directly or indirectly) any commission, fee, benefit or advantage, pecuniary or otherwise, nor be influenced, either directly or indirectly, in connection with the making of any recommendation or preparation of any Research.

The analysts named in this report may have from time to time discussed with our clients, including UNICAP salespersons and traders, or may discuss in this report, trading strategies that reference catalysts or events that may have a near-term impact on the market price of the equity securifies discussed in this report, which impact may be directionally counter to the analysts' published price target expectations for such stocks. Any such trading strategies are distinct from and do not affect the analysts' fundamental equity rating for such stocks, which rating reflects a stock's return potential relative to its coverage group as described herein.

Any prices provided herein (other than those that are identified as being historical) are indicative only, and do not represent firm quotes as to either size or price. The past performance of financial instruments is not indicative of future results. No assurance can be given that any financial instrument or issuer described herein would yield favorable investment results. Any forecasts or price targets shown for companies and/or securities discussed in this Research may not be achieved due to multiple risk factors including without limitation market volatility, sector volatility, corporate actions, the unavailability of complete and accurate information and/or the subsequent transpiration that underlying assumptions made by UNICAP or by other sources relied upon in the Research were inapposite.

UNICAP may provide hyperlinks to websites of entities mentioned in this Research, however the inclusion of a link does not imply that UNICAP endorses, recommends or approves any material on the linked page or accessible from it. UNICAP does not accept responsibility whatsoever for any such material, nor for any consequences of its use.

This document is for the use of the addressees only and may not be reproduced, redistributed or passed on to any other person or published, in whole or in part, for any purpose, without the prior, written consent of UNICAP. Persons into whose possession this document may come are required to inform themselves about and to observe such restrictions. By accepting this document, a recipient hereof agrees to be bound by the foregoing limitations.

Recommendation	Rating	Expected absolute returns (%) over 12 months
	A+	More than 25%
BUY	A	Between 20% and 25%
	A-	Between 15% and 20%
	B+	Between 10% and 15%
HOLD	В	Between 5% and 10%
	B-	Between 0% and 5%
	C+	Between 0% and -5%
SELL	С	Between -5% and -10%
	C-	Less than -10%



Contact Us

Research Team

Sadat M Faisal	Research In-Charge	sadat@unicap-securities.com	+880 1755 694 029
Fahim Hassan	Research Analyst	fahim@unicap-securities.com	+880 1701 220 128
Protik Dey	Research Analyst	protik@unicap-securities.com	+880 1701 220 127

Institutional & International Sales & Trading

Kamal Krishna Saha, CFA	Senior Relationship Manager, Institutional Sales	kamal@unicap-securities.com	+880 1701 220 109
Sabina Yesmin	Relationship Manager, Institutional Sales	sabina@unicap-securities.com	+880 1755 694 038
Md. Mustafa Kamal	Deputy Manager, Institutional Trading	mustafa@unicap-securities.com	+880 1755 694 035
Mehedi Hasan Niloy	Business Analyst, Institutional Sales	niloy@unicap-securities.com	+880 1755 694 033

Find Us

Corpora	te Office	

A.A Bhaban (9th Floor) 23 Motijheel C/A Dhaka- 1000

Tel: +880 (2) 9515952 -53, +880 (2) 9515955

Fax: +880 (2) 9514923

Sonargaon Road Branch

Noor Tower (4th Floor) 73 Sonargaon Road Dhaka- 1205. Tel: +880 (2) 9632161 Fax: +880 (2) 9632163

Gulshan Office

Richmond Concord (6th Floor) 68 Gulshan Avenue Gulshan- 1, Dhaka- 1212. Tel: +880 (2) 8820366, 8828196 Fax: +880 (2) 8825740.

Chittagong Branch

Ayub Trade Centre (7th Floor) 1269/B Sk. Mujib Road Agrabad, Chittagong- 4100. Tel: +880 (31) 2513558 – 59 Fax: +880 (31) 2513356

Extension Office

Kazi Tower (5th Floor) 86, Naya Paltan Dhaka- 1000

Tel: +880 (2) 933638, 9334749, 9334750

Fax: +880 (2) 9334750

Sylhet Branch

J.R Tower (2nd Floor), 23 Abash, Jail Road,

Sylhet-3100

Tel: +880 (821) 728440 - 41 Fax: +880 (821) 728437.

For any query, please contact us at: research@unicap-securities.com

Find Our Research on BRC and RES @ BLOOMBERG | Our Wire Code - UCS