

TABLE OF CONTENTS

INTRODUCTION	1-3	GRILLS	93
DUMOR SIGNATURES Families of benches, receptacles, planters, and	4-53	BOLLARDS	94
tables coordinated by matching style		ASH URNS	95
PARK BENCHES Wood or recycled plastic park style benches	54-61	CUSTOM PRODUCTS	96-101
LITTER AND RECYCLING RECEPTACLES	62-73	CUSTOM PLAQUES	102
RECEPTACLES		PRODUCT INFORMATION	103-104
CHAIRS AND TABLES	74-87	NUMERICAL PRODUCT INDEX	105
PLANTERS	88-89	NOMERIONET RODOUT INDEX	100
BIKE RACKS	90-92		

DUMOR SIGNATURES INDEX

Benches: 490. 491, 492, 493, 494, 495, 496, 497, 498	6-10	Benches: 446, 283, 282, 447, 284, 285	24-27	Benches: 500, 501 Receptacle: 502	42-43
Benches: 93, 95	11	Benches: 160, 164, 168, 169,165, 166 Receptacle: 170	28-31	Benches: 275, 276, 277, 278, 279	44-45
Benches: 94, 117, 118 Receptacle: 17	12-13	Benches: 190, 191 Receptacles: 429	32-33	Benches: 470, 471, 472, 473 Receptacle: 474 Table: 475	46-49
Benches: 58, 92, 19, 106, 57, 91 Receptacles: 102, 124 Table: 443 Planter: 122, 159	14-19	Benches: 194, 195, 185, 186 Receptacles: 196, 187	34-35	Benches: 59, 104 Receptacle: 89	50
Benches: 140,144, 162, 143 Receptacles: 148, 152	20-22	Benches: 505, 506, 507	36-39	Benches: 460, 461 Receptacle: 465 Tables: 464, 463 Bike Rack: 466	51-53
Benches: 119, 120	23	Benches: 270, 271 Receptacle: 272	40-41		

The DuMor Difference

THE EXPERIENCE Since 1984, DuMor has focused on combining the best products, people and Representatives to deliver a superior customer experience. Our people, manufacturing the finest products, are represented by teams of talented, dedicated individuals across the U.S. and Canada who deliver the DuMor customer experience on a local level. Company and Representative dedication to customer service has always been at the forefront of our business model. From your initial discussion with a DuMor Representative, through the specifying and manufacturing processes to final product delivery, we are driven to provide an exceptional customer experience.

THE QUALITY A cornerstone in the original DuMor vision was to design and manufacture outdoor furniture of exceptional quality. We are known throughout the industry as a brand that exemplifies the value of well built, superior quality products. Based in central Pennsylvania, DuMor is proud of our dedicated craftsmen who build each product with precision. Established and trusting relationships with quality vendors ensure we source the best raw materials for use in manufacturing. Efficient, quality focused manufacturing processes coupled with our people and materials enable DuMor to set the standard for quality in the site furnishing industry.

THE VERSATILITY Certain unique spaces demand a product with a perfect fit. At DuMor, we meet that challenge by working with Architects and Project Planners to bring custom product ideas to life. We have a dedicated team of designers and draftsmen who specialize in making custom products a reality in a timely manner. Additionally, changes to standard products such as additional armrests, custom color matching, unique bench length and laser cut designs are no problem. We bring to the table decades of experience making site furnishings that turn your vision into reality.

THE DESIGN Good Design Matters. Ingrained in our culture is a desire to consistently introduce new and relevant products for our customers. Relevant means we aspire to have a product line as extensive and diverse as the projects that Landscape Architects and Planners design. Our goal is to design site furnishings that fit any space whether matching a contemporary space, accentuating traditional architecture, or blending into the nature of a park. The DuMor product line lives through the weather and industry trends, because good design is timeless.

WHY WE DO WHAT WE DO We believe great outdoor spaces make the world better. We think communities flourish when they have public space to enjoy. We think commercial spaces should include functional site amenities. We want to make spaces more comfortable, accessible to everyone, functional and more beautiful. It's a simple thing that drives us. We love what we do!













COLOR AND MATERIAL OPTIONS

POWDER COAT COLOR OPTIONS


Most DuMor products are available in your choice of several color options in a super durable baked-on polyester powder finish.



*JUNIPER GREEN previously known as GREEN

Additional RAL colors are available at an extra cost-consult your local DuMor representative.

WOOD



DuMor has selected the highest grade woods available for use on our products. "C" & Better Douglas Fir and Ipe are offered as standard wood options. Douglas Fir will be delivered coated in a clear preservative. Due to its density and estimated longevity left uncoated, Ipe will be delivered in its natural state without preservative.

As a natural product of our environment, wood will weather when placed outdoors. Signs of weathering include splitting, checking, and changing color. These are not covered by DuMor's warranty. Wood colors will vary.

RECYCLED PLASTIC



The high-density polyethylene raw material utilized in our recycled plastic furnishings is derived from post-consumer bottle waste resulting in a product that is over 90% recycled.

WOOD GRAIN RECYCLED PLASTIC



BRAZILIAN WALNUT

ANTIQUE MAHOGANY

The longevity and Eco-friendliness of recycled plastic lumber with a feel and depth reminiscent of wood. Wood grain recycled plastic is extruded with a multicolor tonal streaking and etched with a wood grain texture to achieve a realistic wood like appearance and feel. To truly appreciate this product it needs to be seen and handled, ask your rep for a free sample. Plastic lumber is comprised of 95% recycled content. Only available on select products.



NEW PRODUCTS









DUMOR SIGNATURES

Families of benches, receptacles, planters, and tables coordinated by matching style





DOUGLAS I	FIR SLATS		RECYCLED	PLASTIC SLATS	
490-60D	6' long, 2 supports, 135 lbs.	\$995	490-60PL	6' long, 2 supports, 167 lbs.	\$1,135
490-80D	8' long, 2 supports, 157 lbs.	\$1,035	490-80PL	8' long, 3 supports, 239 lbs.	\$1,740
IPE SLATS			WOOD GRA	AIN RECYCLED PLASTIC SLATS 🛚	N)
490-601	6' long, 2 supports, 180 lbs.	\$1,245	490-60TX	6' long, 2 supports, 167 lbs.	\$1,175
490-801	8' long, 2 supports, 217 lbs.	\$1,360	490-80TX	8' long, 3 supports, 239 lbs.	\$1,835
			Add to unit p	orice for center armrest	\$145
				d	







BENCH 491/492

DOUGLAS F	IR SLATS	
491-60D	6' long, 2 supports, w/armrests,100 lbs.	\$780
491-80D	8' long, 2 supports, w/armrests, 115 lbs.	\$805
492-60D	6' long, 2 supports, 92 lbs.	\$870
492-80D	8' long, 2 supports, 107 lbs.	\$895
IPE SLATS		
491-60I	6' long, 2 supports, w/armrests, 128 lbs.	\$940
491-80I	8' long, 2 supports, w/armrests, 153 lbs.	\$1,015
492-60I	6' long, 2 supports, 120 lbs.	\$1,030
492-80I	8' long, 2 supports, 145 lbs.	\$1,105
RECYCLED	PLASTIC SLATS	
491-60PL	6' long, 2 supports, w/armrests, 128 lbs.	\$950
491-80PL	8' long, 3 supports, w/armrests, 183 lbs.	\$1,440
492-60PL	6' long, 2 supports, 120 lbs.	\$1,035
492-80PL	8' long, 3 supports, 170 lbs.	\$1,575
WOOD GRA	IN RECYCLED PLASTIC SLATS 🇥	
491-60TX	6' long, 2 supports, w/armrests, 128 lbs.	\$975
491-80TX	8' long, 3 supports, w/armrests, 183 lbs.	\$1,505
492-60TX	6' long, 2 supports, 120 lbs.	\$1,060
492-80TX	8' long, 3 supports, 170 lbs.	\$1,640
Add to unit pr	ice for center armrest	\$145
 Aluminum end 	supports	









 493-60
 6' long, 2 supports, 238 lbs.
 \$1,210

 493-80
 8' long, 2 supports, 299 lbs.
 \$1,400

 Add to unit price for center armrest
 \$145

• Cast aluminum end supports

BENCH 494/495

494-60 6' long, 2 supports,

w/armrests 192 lbs. **\$1,100**

494-80 8' long, 2 supports,

w/armrests 240 lbs. **\$1,250**

495-60 6' long, 2 supports,

183 lbs. **\$1,155**

495-80 8' long, 2 supports,

231 lbs. **\$1,340**

Add to unit price for center armrest \$145

• Cast aluminum end supports













496-60 6' long, 2 supports, 216 lbs. **\$1,485 496-80** 8' long, 2 supports, 287 lbs. **\$1,790** Add to unit price for center armrest

• Cast aluminum end supports



BENCH 497/498

	••••	•
497-60	6' long, 2 supports,	
	w/armrests, 186 lbs.	\$1,105
497-80	8' long, 2 supports,	
	w/armrests, 228 lbs.	\$1,245
498-60	6' long, 2 supports, 177 lbs.	\$1,195
498-80	8' long, 2 supports, 219 lbs.	\$1,320
Add to ur	nit price for center armrest	\$145
• Cast alun	ninum end supports	



Shown in Almond





 93-60
 6' long, 2 supports, 292 lbs.
 \$1,300

 93-80
 8' long, 2 supports, 354 lbs.
 \$1,500

Add to unit price for center armrest \$120

BENCH 95

 95-60
 6' long, 2 supports, 223 lbs.
 \$1,085

 95-80
 8' long, 2 supports, 272 lbs.
 \$1,275

 Add to unit price for center armrest
 \$160





94-606' long, 2 supports, 230 lbs.\$1,30094-808' long, 2 supports, 277 lbs.\$1,500

Add to unit price for center armrest \$200 Support Options: S-1, S-2, and S-5

• 1" x 1" steel tube seating surface



RECEPTACLE 17

17-22 22-gal. All-Steel Recept., 200 lbs.

\$1,650

Additional Cover Options



Support Options: S-1, S-2, and S-5

• Hinged cover




 117-60
 6' long, 2 supports, 223 lbs.
 \$1,250

 117-80
 8' long, 2 supports, 275 lbs.
 \$1,450

 Add to unit price for center armrest
 \$200

Support Options: S-1, S-2, and S-5
• 2" x 1" steel tube seating surface




BENCH 118

 118-60
 6' long, 2 supports, 227 lbs.
 \$1,425

 118-80
 8' long, 2 supports, 274 lbs.
 \$1,625

 Add to unit price for center armrest
 \$200

Support Options: S-1, S-2, and S-5
• Contoured 1" x 1" steel tube seating surface













58-60 6' long, 2 supports, 300 lbs. \$1,215 58-80 \$1,415 8' long, 2 supports, 361 lbs. Add to unit price for center armrest \$85







92-60 6' long, 2 supports,

227 lbs. \$1,090

92-80 8' long, 2 supports,

275 lbs. **\$1,240**

Add to unit price per end/

center armrest \$100





RECEPTACLE 102

102-22	22-gal. All-Steel Receptacle, 236 lbs.	\$1,385
102-22SH	22-gal All-Steel Recentacle	

102-22SH 22-gal. All-Steel Receptacle,

w/optional steel shield, 258 lbs. \$1,525

102-32 32-gal. All-Steel Receptacle, 272 lbs. **\$1,485**

102-32SH 32-gal. All-Steel Receptacle,

w/optional steel shield, 299 lbs. \$1,620

40-gallon Split Stream Recycle

Receptacle, 278 lbs. \$1,615

∆102-40SHRC 40-gallon Split Stream Recycle Receptacle,

w/optional steel shield, 304 lbs. \$1,750

Additional Cover Options



*Shown w/optional liner-concealing shield

Convenient hinge door emptying









TABLE SET 443

 443-62
 Table, 6', (2) 6' benches, 806 lbs.
 \$4,090

 443-82
 Table, 8', (2) 8' benches, 974 lbs.
 \$4,705

 443-558-1
 ADA Accessible Table, 8', (2) 5' benches, 827 lbs.
 \$4,210

^{*} Table only pricing available upon request



PLANTER 122

122-00All-Steel Planter, 185 lbs.\$1,225122-00SHAll-Steel Planter w/optional
steel shield, 201 lbs.\$1,325Add to unit price for self watering liner option\$190

- Heavy duty polyethylene liner
- Shown w/optional shield





19-60	6' long, 2 supports, 379 lbs.	\$1,445
19-80	8' long, 2 supports, 457 lbs.	\$1,610
Add to un	it price for center armrest	\$85

• Steel 5/8" round rod seating surface







BENCH 106

106-60	6' long, 2 supports, 264 lbs.	\$1,075
106-80	8' long, 2 supports, 319 lbs.	\$1,165
Add to un	it price per end/center armrest	\$100

• Steel 5/8" round rod seating surface



PLANTER 159

159-00SH All-Steel Planter w/optional

steel shield, 148 lbs. \$1,045

Add to unit price for self watering liner option \$190

· Heavy duty polyethylene liner

· Shown w/optional shield





DOUGLAS FIR SLATS		WOOD GRAIN RECYCLED PLASTIC SLATS 🧥			
57-60D	6' long, 2 supports, 198 lbs.	\$1,010	57-40TX	4' long, 2 supports, 194 lbs.	\$1,095
57-80D	8' long, 2 supports, 220 lbs.	\$1,050	57-60TX	6' long, 2 supports, 229 lbs.	\$1,190
IPE SLATS			57-80TX	8' long, 3 supports, 333 lbs.	\$1,850
57-60I	6' long, 2 supports, 243 lbs.	\$1,265	Add to unit	price for center armrest	\$85
57-80I	8' long, 2 supports, 280 lbs.	\$1,380	 Cast iron end 	l supports	
RECYCLED	PLASTIC SLATS		• 2" x 3" nomin	al slats	
57-40PL	4' long, 2 supports, 194 lbs.	\$1,055			
57-60PL	6' long, 2 supports, 229 lbs.	\$1,150			
57-80PL	8' long, 3 supports, 333 lbs.	\$1,770	_		







DOUGLAS	FIR SLATS		91-60PL	6' long, 2 supports, 164 lbs.	\$935
91-60D	6' long, 2 supports, 136 lbs.	\$770	91-80PL	8' long, 3 supports, 236 lbs.	\$1,415
91-80D	8' long, 2 supports, 151 lbs.	\$795	WOOD GRA	VOOD GRAIN RECYCLED PLASTIC SLATS 🗥	
IPE SLATS	}		91-40TX	4' long, 2 supports, 137 lbs.	\$890
91-60I	6' long, 2 supports, 164 lbs.	\$930	91-60TX	6' long, 2 supports, 164 lbs.	\$960
91-80I	8' long, 2 supports, 189 lbs.	\$1,005	91-80TX	8' long, 3 supports, 236 lbs.	\$1,500
RECYCLE	D PLASTIC SLATS		Add to unit p	rice per end/center armrest	\$100
91_40PI	A' long 2 supports 137 lbs	\$855			

RECEPTACLE 124

— — —	,	
124-31D	Douglas Fir, 31-gal. Receptacle, 209 lbs.	\$1,520
124-311	Ipe, 31-gal. Receptacle, 255 lbs.	\$1,730
124-31PL	Recycled Plastic, 31-gal. Receptacle, 219 lbs.	\$1,620
124-31TX	Wood Grain Recycled Plastic, 31-gal.	
	Receptacle, 219 lbs.///	\$1,695

Additional Cover Options

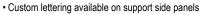


- 31-gallon galvanized steel liner
- · Lift off lid emptying





140-60 6' long, 2 supports, 282 lbs. \$1,180 140-80 8' long, 2 supports, 343 lbs. \$1,375 Add to unit price for center armrest \$85





BENCH 144

144-60 6' long, 2 supports, 217 lbs. \$1,070 144-80 8' long, 2 supports, 265 lbs. \$1,225 Add to unit price per end/center armrest \$100

• Comfortable, contoured straps



 162-60
 6' long, 2 supports, 261 lbs.
 \$1,465

 162-80
 8' long, 2 supports, 331 lbs.
 \$1,765

 Add to unit price for center armrest
 \$85

• Custom lettering available on support side panels

• Laser cut backrest and 1" square tube seat



RECEPTACLE 148

148-22 22-gal. All-Steel Receptacle, 233 lbs. **\$1,385**

148-22SH 22-gal. All-Steel Receptacle

w/optional steel shield, 255 lbs. \$1,525

148-32 32-gal. All-Steel Receptacle, 272 lbs. **\$1,485**

148-32SH 32-gal. All-Steel Receptacle

w/optional steel shield, 299 lbs. \$1,620

40-gal. Split Stream Recycle

Receptacle, 278 lbs. \$1,615

♠148-40SHRC 40-gal. Split Stream Recycle Receptacle

w/optional steel shield, 304 lbs. \$1,750

Additional Cover Options



Side door liner removal

• Optional liner-concealing shield









RECYCLE	D PLASTIC SLATS	
143-40PL	4' long, 2 supports, 176 lbs.	\$1,000
143-60PL	6' long, 2 supports, 211 lbs.	\$1,110
143-80PL	8' long, 3 supports, 306 lbs.	\$1,705



WOOD GRAIN RECYCLED PLASTIC SLATS 🇥

143-40TX	4' long, 2 supports, 176 lbs.	\$1,050
143-60TX	6' long, 2 supports, 211 lbs.	\$1,150
143-80TX	8' long, 3 supports, 306 lbs.	\$1,790
Add to unit price for center armrest		\$85

• Custom lettering available on support side panels

RECEPTACLE 152

152-31D	Douglas Fir Slats, 31-gallon, 209 lbs.	\$1,520
152-31I	lpe Slats, 31-gallon, 255 lbs.	\$1,730
152-31PL	Recycled Plastic Slats, 31-gallon, 219 lbs.	\$1,620
152-31TX	Wood Grain Recycled Plastic Slats,	
	31-gallon, 219 lbs.///	\$1,695

Additional Cover Options



- 31-gal. galvanized steel liner
- · Lift off lid emptying



 119-60
 6' long, 2 supports, 299 lbs.
 \$1,310

 119-80
 8' long, 2 supports, 359 lbs.
 \$1,505

 Add to unit price for center armrest
 \$140

· Contoured steel seat

BENCH 120

 120-60
 6' long, 250 lbs.
 \$1,235

 120-80
 8' long, 298 lbs.
 \$1,415

 Add to unit price for center armrest
 \$145

· Contoured steel seat







 446-60
 6' long, 2 supports, 245 lbs.
 \$1,265

 446-80
 8' long, 2 supports, 308 lbs.
 \$1,420

 Add to unit price for center armrest
 \$170

 • Cast aluminum end supports



BENCH 282/283

WITH ARMS

 282-60
 6' long, 2 supports, 198 lbs.
 \$1,160

 282-80
 8' long, 2 supports, 247 lbs.
 \$1,345

 WITHOUT ARMS

 283-60
 6' long, 2 supports, 180 lbs.
 \$1,040

 283-80
 8' long, 2 supports, 229 lbs.
 \$1,225

 Add to unit price for center armrest
 \$145

• Cast aluminum end supports











	•	
DOUGLAS	FIR SLATS	
447-60D	6' long, 2 supports,	
	217 lbs.	\$1,545
447-80D	8' long, 2 supports,	
	272 lbs.	\$1,650
IPE SLATS	3	
447-60I	6' long, 2 supports,	
	254 lbs.	\$1,995
447-80I	8' long, 2 supports,	
	327 lbs.	\$2,235
RECYCLE	D PLASTIC SLATS	
447-60PL	6' long, 2 supports,	
	229 lbs.	\$1,580
447-80PL	8' long, 2 supports,	
	269 lbs.	\$1,715
Add to unit	price for	
center armr	est	\$170
 Cast alumin 	um end supports	





BENCH 284/285

284-60D 6' long, 2 supports, w/armrests, 145 lbs. \$1,240 284-80D 8' long, 2 supports, w/armrests, 171 lbs. \$1,285 285-60D 6' long, 2 supports, 128 lbs. \$1,120 285-80D 8' long, 2 supports, 153 lbs. \$1,175 **IPE SLATS** 284-60I 6' long, 2 supports, w/armrests, 179 lbs. \$1,490 284-80I 8' long, 2 supports, w/armrests, 216 lbs. \$1,605 285-60I 6' long, 2 supports, 162 lbs. \$1,370 285-80I 8' long, 2 supports, 198 lbs. \$1,490 RECYCLED PLASTIC SLATS 284-60PL 6' long, 2 supports, w/armrests, 152 lbs. \$1,275 284-80PL 8' long, 2 supports, w/armrests, 180 lbs. \$1,345 285-60PL 6' long, 2 supports, 135 lbs. \$1,155 285-80PL 8' long, 2 supports, 162 lbs. \$1,235

· Cast aluminum end supports

Add to unit price for center armrest






\$145







160-60 6' long, 2 supports, 266 lbs. \$1,130 160-80 8' long, 2 supports, 314 lbs. \$1,245 Add to unit price for center armrest \$120







 164-60
 6' long, 2 supports, 205 lbs.
 \$940

 164-80
 8' long, 2 supports, 239 lbs.
 \$1,000

 Add to unit price for center armrest
 \$135

BENCH 168

 168-60
 6' long, 2 supports, 239 lbs.
 \$1,195

 168-80
 8' long, 2 supports, 284 lbs.
 \$1,365

 Add to unit price for center armrest
 \$120

• 3/8" round steel rod seat







169-60 6' long, 2 supports, 194 lbs. \$1,015 169-80 8' long, 2 supports, 222 lbs. \$1,085 Add to unit price for center armrest \$120

• Perforated steel seating surface

RECEPTACLE 170

170-32 32-gallon All-Steel Receptacle, 126 lbs. \$1,030

170-40-RC 40-gallon Split Stream Recycle Receptacle, 140 lbs. \$1,125

Additional Cover Options







+\$75

+\$120

+\$135

- Perforated steel
- Hinged cover





DUMOR SIGNATURE

BENCH 165

DOUGLAS I	FIR SLATS	
165-60D	6' long, 2 supports, 222 lbs.	\$1,260
165-80D	8' long, 2 supports, 251 lbs.	\$1,340
IPE SLATS		
165-60I	6' long, 2 supports, 264 lbs.	\$1,685
165-80I	8' long, 2 supports, 308 lbs.	\$1,890
RECYCLED	PLASTIC SLATS	
165-60PL	6' long, 2 supports, 230 lbs.	\$1,270
165-80PL	8' long, 2 supports, 263 lbs.	\$1,375
Add to unit price for center armrest		\$120



BENCH 166

DOUGLAS	FIR SLATS	
166-60D	6' long, 2 supports, 182 lbs.	\$925
166-80D	8' long, 2 supports, 204 lbs.	\$985
IPE SLATS		
166-601	6' long, 2 supports, 206 lbs.	\$1,095
166-80I	8' long, 2 supports, 236 lbs.	\$1,210
RECYCLED	PLASTIC SLATS	
166-60PL	6' long, 2 supports, 187 lbs.	\$960
166-80PL	8' long, 2 supports, 210 lbs.	\$1,040
Add to unit price for center armrest		\$135







190-60 6' long, 2 supports, 277 lbs. \$1,130 190-80 8' long, 2 supports, 325 lbs. \$1,240 Add to unit price for center armrest \$125

• Timeless ductile iron end support





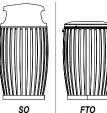


191-60 6' long, 2 supports, 205 lbs. \$920 191-80 8' long, 2 supports, 239 lbs. \$980 Add to unit price for center armrest \$135



RECEPTACLE 429

429-32-FTO 32-gallon, Steel Top Deposit Receptacle, 191 lbs. \$1,085 429-32-SO1 32-gallon Side Deposit Receptacle,1 opening, 204 lbs. \$1,310 429-32-SO2 32-gallon Side Deposit Receptacle, 2 openings, 203 lbs. \$1,310 429-32-SO3 32-gallon Side Deposit Receptacle, 3 openings, 201 lbs. \$1,310







- · Hinged cover
- Top deposit or side deposit covers







194-60 6' long, 2 supports, 218 lbs. \$1,425 194-80 \$1,630 8' long, 2 supports, 259 lbs. Add to unit price per end/center armrest \$125 · Ductile cast iron supports

• Laser cut backrest and 1" square tube seating



BENCH 195

195-60	6' long, 2 supports, 112 lbs.	\$770
195-80	8' long, 2 supports, 133 lbs.	\$830
Add to unit pri	ce per end/center armrest	\$125

· Ductile cast iron supports



RECEPTACLE 196

32-gallon All-Steel Receptacle, 259 lbs. **Additional Cover Options**







+\$75 +\$135

- · Hinged cover
- Cast iron legs



RECYCLED PLASTIC SLATS

 185-60PL
 6' long, 2 supports, 177 lbs.
 \$1,170

 185-80PL
 8' long, 3 supports, 253 lbs.
 \$2,005

DOUGLAS FIR SLATS

185-60D 6' long, 2 supports, 168 lbs. **\$1,135 185-80D** 8' long, 2 supports, 196 lbs. **\$1,205**

IPE SLATS

 185-60I
 6' long, 2 supports, 214 lbs.
 \$1,455

 185-80I
 8' long, 2 supports, 257 lbs.
 \$1,635

 Add to unit price per end/center armrest
 \$105

· Ductile cast iron supports



BENCH 186

RECYCLED PLASTIC SLATS

186-60PL 6' long, 2 supports, 107 lbs. **\$775 186-80PL** 8' long, 3 supports, 152 lbs. **\$1,280**DOUGLAS FIR SLATS

186-60D 6' long, 2 supports, 102 lbs. **\$735 186-80D** 8' long, 2 supports, 120 lbs. **\$805**

IPE SLATS

 186-60I 6' long, 2 supports, 126 lbs.
 \$875

 186-80I 8' long, 2 supports, 152 lbs.
 \$985

 Add to unit price per end/center armrest
 \$105

· Ductile cast iron supports





RECEPTACLE 187

 187-32D-FTO
 Douglas Fir, 32-gallon Receptacle, 186 lbs.
 \$1,555

 187-32I-FTO
 Ipe, 32-gallon Receptacle, 238 lbs.
 \$1,880

 187-32PL-FTO
 Recycled Plastic, 32-gallon, Receptacle, 198 lbs.
 \$1,685

Additional Cover Options



- · Hinged cover
- · Cast iron legs







WITH ARMRE	WITH ARMRESTS				
505-601	6' long, Ipe Slats, 2 supports, 186 lbs.	\$1,650			
505-60PL	6' long, Recycled Plastic Slats, 2 supports, 160 lbs.	\$1,550			
505-60TX	6' long, WG Recycled Plastic Slats, 2 supports, 160 bs. 🗥	\$1,575			
505-60HC	6' long, Steel seat and backrest, 2 supports, 194 lbs.	\$1,545			
WITHOUT AR	MRESTS				
505-60INA	6' long, Ipe Slats, 2 supports, 181 lbs.	\$1,610			
505-60PLNA	6' long, Recycled Plastic Slats, 2 supports, 155 lbs.	\$1,510			
505-60TXNA	6' long, WG Recycled Plastic Slats, 2 supports, 155 lbs. 🗥	\$1,535			
505-60HCNA	6' long, Steel seat and backrest, 2 supports, 189 lbs.	\$1,505			
Add to unit price	e for center armrest	\$140			





WITH ARMRESTS

E00 001	Cillana Ina Ciata O augusta 400 lba	64.050
506-601	6' long, Ipe Slats, 2 supports, 186 lbs.	\$1,650
506-60IHS	6' long, Ipe Slats and Steel Backrest, 2 supports, 205 lbs.	\$1,500
506-60PL	6' long, Recycled Plastic Slats, 2 supports, 160 lbs.	\$1,550
506-60PLHS	6' long, Recycled Plastic Slats and Steel Backrest, 2 supports, 187 lbs.	\$1,420
506-60TX	6' long, WG Recycled Plastic Slats, 2 supports, 160 lbs.//	\$1,575
506-60TXHS	6' long, WG Recycled Plastic Slats and Steel Backrest, 2 supports, 187 lbs.	\$1,440
506-60HC	6' long, Steel Channel Seat and Backrest, 2 supports, 194 lbs.	\$1,545
506-60HCHS	6' long, Steel Channel Seat and Steel Bar Backrest, 2 supports, 200 lbs.	\$1,405
WITHOUT ARM	IRESTS	
505-60INA	6' long, Ipe Slats, 2 supports, 181 lbs.	\$1,610
505-60IHSNA	6' long, Ipe Slats and Steel Backrest, 2 supports, 201 lbs.	\$1,460
505-60PLNA	6' long, Recycled Plastic Slats, 2 supports, 155 lbs.	\$1,510
505-60PLHSNA	6' long, Recycled Plastic Slats and Steel Backrest, 2 supports, 182 lbs.	\$1,380
505-60TXNA	6' long, WG Recycled Plastic Slats, 2 supports, 155 lbs. 🗥	\$1,535
505-60TXHSNA	6' long, WG Recycled Plastic Slats and Steel Backrest, 2 supports, 182 lbs.//	\$1,400
505-60HCNA	6' long, Steel Channel Seat and Backrest, 2 supports, 189 lbs.	\$1,505
505-60HCHSNA	6' long, Steel Channel Seat and Steel Bar Backrest, 2 supports, 196 lbs.	\$1,365
Add to unit price	for center armrest	\$140







507-601	6' long, Ipe Slats, 2 supports, 155 lbs.	\$1,155
507-60PL	6' long, Recycled Plastic Slats, 2 supports, 130 lbs.	\$1,045
507-60TX	6' long, WG Recycled Plastic Slats, 2 supports, 130 lbs.	\$1,075
507-60HC	6' long, Steel seat, 2 supports, 126 lbs.	\$985
Add to unit price	e per end/center armrest	\$150





270-601 6' long, Ipe Slats, 2 supports, 178 lbs. \$1,150

Add to unit price for center armrest

\$110



\$775

BENCH 271

271-60I 6' long, Ipe Slats, 2 supports, 123 lbs. **\$710** Add to unit price for center armrest **\$150**

RECEPTACLE 272

272-32-SO 32-gallon, All-Steel Receptacle,

Side Deposit, 109 lbs.

272-32-FTO 32-gallon, All-Steel Receptacle,

Top Deposit, 98 lbs. \$710

Additional FTO Cover Option



+\$75







Support Options: S-1, S-2, and S-5

500-60D	6' long, Douglas Fir, 2 supports, 128 lbs.	\$1,185
500-601	6' long, Ipe, 2 supports, 148 lbs.	\$1,280
500-60PL	6' long, Recycled Plastic,	
	2 supports, 153 lbs.	\$1,240
500-60TX 6' long, Wood Grain Recycled Plastic,		
	2 supports, 153 lbs.	\$1,275
500-60HS	6' long, Steel, 2 supports, 181 lbs.	\$1,295
Add to unit price for center armrest		\$130











DUMOR SIGNATURE

BENCH 501

WITH ARMS

Ī	501-60D	6' long, Douglas Fir, 2 supports, 102 lbs.	\$800
l	501-60I	6' long, Ipe, 2 supports, 116 lbs.	\$870
l	501-60PL	6' long, Rec. Plastic, 2 supports, 126 lbs.	\$890
	501-60TX	6' long, Wood Grain Plastic, 2 supports, 126 lbs.	\$915
	501-60HS	6' long, Steel, 2 supports, 129 lbs.	\$790
	WITHOUT A	ARMS	
٢	501-60DNA	6' long, Douglas Fir, 2 supports, 93 lbs.	\$770
1		011 1 0 1 10=11	



Support Options: S-1, S-2, and S-5

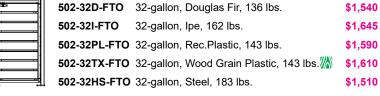




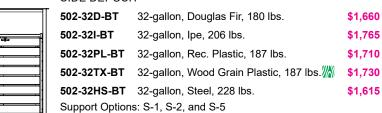


RECEPTACLE 502

TOP DEPOSIT



SIDE DEPOSIT




Side door emptying











275-601 6' long, Ipe, 2 supports, 272 lbs. \$1,960 **275-80**I 8' long, Ipe, 2 supports, 321 lbs. \$2,200 Add to unit price per end/center armrest \$130



276-601	6' long, Ipe, 2 supports, 349 lbs.	\$2,650
276-80I	8' long, Ipe, 2 supports, 415 lbs.	\$3,000
Add to unit price per end/center armrest		\$130



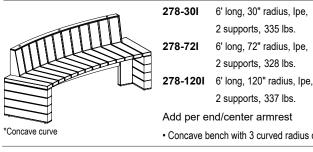
CURVED BENCH 277

277-30I	6' long, 30" radius, Ipe, 2 supports, 265 lbs.	\$2,205
277-721	6' long, 72" radius, Ipe, 2 supports, 262 lbs.	\$2,205
277-120I	6' long, 120" radius, Ipe, 2 supports, 270 lbs.	\$2,305
Add to unit price per end/center armrest		\$130

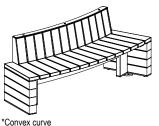
· Backless bench with 3 curved radius options



CURVED BENCH 278/279

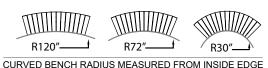


\$3,100 Add per end/center armrest \$130 • Concave bench with 3 curved radius options 279-301 6' long, 30" radius, Ipe, 2 supports, 315 lbs. \$2,915



279-721 6' long, 72" radius, Ipe, 2 supports, 319 lbs. \$2,915 279-1201 6' long, 120" radius, Ipe, 2 supports, 333 lbs. \$3,050 \$130 Add per end/center armrest · Convex bench with 3 curved radius options











BENCH 472 DOUGLAS FIR SLATS

472-60D	6' long, 222 lbs.	\$1,425		
472-60D-2AR	6' long, 2 armrests, 234 lbs.	\$1,585		
IPE SLATS				
472-60I	6' long, 271 lbs.	\$1,660		
472-60I-2AR	\$1,820			
STEEL SLATS				
472-60HS	6' long, 282 lbs.	\$1,475		
472-60HS-2AR	\$1,635			
Add to unit price for center armrest \$8				
Support Options: S-2, and S-5				





S-5 Free Standing





DOUGLAS FIR SLATS

473-60D 6' long, 159 lbs. \$1,080

473-60D-2AR 6' long, 2 armrests,179 lbs. \$1,350

IPE SLATS

 473-60I
 6' long, 190 lbs.
 \$1,240

 473-60I-2AR
 6' long, 2 armrests, 210 lbs.
 \$1,510

STEEL SLATS

 473-60HS
 6' long, 207 lbs.
 \$1,120

 473-60HS-2AR
 6' long, 2 armrests, 227 lbs.
 \$1,390

 Add to unit price for center armrest
 \$135

 $\textbf{Support Options} \colon S\text{-}2, \text{ and } S\text{-}5$



S-2 Surface Mount



S-5 Free Standing



RECEPTACLE 474

DOUGLAS FIR SLATS

474-32D-FTO 32-gallon Receptacle, flat top, 170 lbs. \$1,015 474-32D-BT 32-gallon Receptacle, bonnet top, 194 lbs. \$1,155 **IPE SLATS** 474-32I-FTO 32-gallon Receptacle, flat top, 223 lbs. \$1,280 474-32I-BT \$1,400 32-gallon Receptacle, bonnet top, 247 lbs. STEEL RECEPTACLE 474-32VS-FTO 32-gallon Receptacle, flat top, 283 lbs. \$1,340 474-32VS-BT 32-gallon Receptacle, bonnet top, 306 lbs. \$1,475















BENCH 470 DOUGLAS FIR SLATS

DOUGLAS FIR SLATS					
470-60D	6' long, 217 lbs.	\$1,425			
470-60D-2AR 6' long, 2 armrests, 229 lbs.		\$1,585			
IPE SLATS					
470-601	6' long, 266 lbs.	\$1,660			
470-60I-2AR	6' long, 2 armrests, 278 lbs.	\$1,820			
STEEL SLATS					
470-60HS	6' long, 282 lbs.	\$1,475			
470-60HS-2AR	6' long, 2 armrests, 294 lbs.	\$1,635			
Add to unit price for center armrest \$8					
Support Option: S-2					



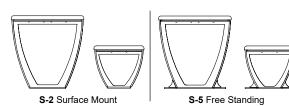


DOUGLAS FIR SLATS			STEEL SLATS	
471-60D	6' long, 162 lbs.	\$1,080	471-60HS 6' long, 207 lbs.	\$1,120
471-60D-2AR	6' long, 2 armrests,182 lbs.	\$1,350	471-60HS-2AR 6' long, 2 armrests,	, , ,
IPE SLATS			227 lbs.	\$1,390
471-60I	6' long, 192 lbs.	\$1,240	Add to unit price per center armrest	\$135
471-60I-2AR	6' long, 2 armrests, 212 lbs.	\$1,510	Support Option: S-2	,



TABLE SET 475

	L JL 1 1 / J	
DOUGLAS F	IR SLATS	
475-60D	6' Table, 2 benches, 587 lbs.	\$3,710
475-60-1D	ADA Accessible, 6' Table,	
	(2) 6' benches, 616 lbs.	\$3,710
IPE SLATS		
475-601	6' Table, 2 benches, 690 lbs.	\$4,230
475-60-11	ADA Accessible, 6' Table,	
	(2) 6' benches, 694 lbs.	\$4,230
STEEL SLAT	rs .	
475-60HS	6' Table, 2 benches, 744 lbs.	\$3,735
475-60-1HS	ADA Accessible, 6' Table,	
	(2) 6' benches, 744 lbs.	\$3,735
Support Option	s : S-2 and S-5	





59-60 6' long, 2 supports, 198 lbs. \$865 59-80 8' long, 2 supports, 235 lbs. \$955

Support Options: S-1, S-2, S-3, and S-4

· Perforated steel seat frame





RECEPTACLE 89

89-32 \$835 32-gallon All-Steel Receptacle, 129 lbs.

♦ 89-40-RC 40-gallon Split Stream Recycle

Receptacle, 136 lbs.

* Shown w/optional dome top

Additional Cover Options



+\$75







+\$150





+\$135







BENCH 104

104-60 6' long, 2 supports, 165 lbs. \$665 104-80 8' long, 2 supports, 181 lbs. \$715

\$175

Add to unit price for center armrest

Support Options: S-1, S-2, S-3, and S-4

· Perforated steel seat frame





\$945









460-60VS	6' long, 2 supports, Vertical Strap, 170 lbs.	\$1,040	460-60D	6' long, 2 supports, Douglas Fir, 171 lbs.	\$1,020
460-60HS	6' long, 2 supports, Horizontal Strap, 214 lbs.	\$1,200	460-60PL	6' long, 2 supports, Recycled Plastic, 179 lbs.	\$1,140
460-60RB	6' long, 2 supports, Round Bar, 195 lbs.	\$1,270	460-60TX	6' long, 2 supports, Wood Grain Plastic, 179 lbs.//	\$1,170
460-601	6' long, 2 supports, Ipe, 195 lbs.	\$1,160	Add to unit	price for center armrest	\$115

BENCH 461

461-60VS	6' long, 2 supports, Vertical Strap,110 lbs.	\$695
461-60HS	6' long, 2 supports, Horizontal Strap,132 lbs.	\$870
461-60RB	6' long, 2 supports, Round Bar,122 lbs.	\$835
461-60I	6' long, 2 supports, Ipe, 122 lbs.	\$750
461-60D	6' long, 2 supports, Douglas Fir, 110 lbs.	\$680
461-60PL	6' long, 2 supports, Recycled Plastic,114 lbs.	\$750
461-60TX	6' long, 2 supports, Wood Grain Plastic,114 lbs. 🗥	\$765
Add to unit price for center armrest		













Vertical Strap Horizontal Strap

Traditional and Wood Grain Recycled Plastic





TABLE 464

PICNIC TABLE			ADA ACCESSIBLE TABLE			
464-60VS	6' Picnic Table, Vertical Strap, 370 lbs.	\$1,950	464-68VS	ADA Accessible Table, Vertical Strap, 404 lbs.	\$2,210	
464-60HS	6' Picnic Table, Horizontal Strap, 449 lbs.	\$2,070	464-68HS	ADA Accessible Table, Horizontal Strap, 491 lbs.	\$2,295	
464-60RB	6' Picnic Table, Round Bar, 410 lbs.	\$2,185	464-68RB	ADA Accessible Table, Round Bar, 447 lbs.	\$2,300	
464-60I	6' Picnic Table, Ipe, 420 lbs.	\$2,285	464-681	ADA Accessible Table, Ipe, 462 lbs.	\$2,600	
464-60D	6' Picnic Table, Douglas Fir, 363 lbs.	\$1,970	464-68D	ADA Accessible Table, Douglas Fir, 394 lbs.	\$2,225	
464-60PL	6' Picnic Table, Recycled Plastic, 382 lbs.	\$2,185	464-68PL	ADA Accessible Table, Recycled Plastic, 411 lbs.	\$2,365	
464-60TX	6' Picnic Table, Wood Grain Plastic, 382 lbs.	\$2,235	464-68TX	ADA Accessible Table, Wood Grain Plastic, 411 lbs.	\$2,425	



BIKE RACK 466

466-60 Steel Bike Rack, 6 bikes, 156 lbs. **\$1,010**





TABLE 463

TWO SEAT	⁻ S	
463-20VS	42" dia. Table, 2 seats, Vertical Strap, 291 lbs.	\$2,025
463-20HS	42" dia. Table, 2 seats, Horizontal Strap, 315 lbs.	\$2,220
463-20RB	42" dia. Table, 2 seats, Round Bar, 307 lbs.	\$2,250
463-20I	42" dia. Table, 2 seats, Ipe, 311 lbs.	\$2,430
463-20D	42" dia. Table, 2 seats, Douglas Fir, 301 lbs.	\$2,365
463-20PL	42" dia. Table, 2 seats, Recycled Plastic, 302 lbs.	\$2,400
463-20TX	42" dia. Table, 2 seats, Wood Grain Plastic, 302 lbs. 🗥	\$2,400
FOUR SEA	TS.	
463-40VS	42" dia. Table, 4 seats, Vertical Strap, 406 lbs.	\$2,920
463-40HS	42" dia. Table, 4 seats, Horizontal Strap, 454 lbs.	\$3,285
463-40RB	42" dia. Table, 4 seats, Round Bar, 442 lbs.	\$3,380
463-40I	42" dia. Table, 4 seats, Ipe, 444 lbs.	\$3,570
463-40D	42" dia. Table, 4 seats, Douglas Fir, 425 lbs.	\$3,435
463-40PL	42" dia. Table, 4 seats, Recycled Plastic, 427 lbs.	\$3,490
463-40TX	42" dia. Table, 4 seats, Wood Grain Plastic, 427 lbs. 🗥	\$3,515

RECEPTACLE 465

465-32VS	32-gallon Steel Receptacle,	
	Vertical Strap, 204 lbs.	\$1,510
465-32RB	32-gallon Steel Receptacle,	
	Round Bar, 192 lbs.	\$1,650
465-32I	32-gallon Steel Receptacle,	
	lpe, 238 lbs.	\$2,010
465-32D	32-gallon Steel Receptacle,	
	Douglas Fir, 201 lbs.	\$1,770
465-32PL	32-gallon Steel Receptacle,	
	Recycled Plastic, 209 lbs.	\$1,870
465-32TX	32-gallon Steel Receptacle,	
	Wood Grain Plastic, 209 lbs. 🇥	\$1,908
Additional C	over Options	








+\$150



+\$135

















Vertical Strap

Horizontal Strap

Round Bar

Wood

Traditional and Wood Grain Recycled Plastic



PARK BENCHES

Wood and recycled plastic park style benches





8' long, 2 supports, 213 lbs.

IPE SLATS			
\$1,055			
\$1,285			
t \$80			

\$625



88-80D

BENCH 103

RECYCLED PLASTIC SLATS				
103-40PL 4' long, 2 supports, 116 lbs. \$41				
103-50PL	5' long, 2 supports, 129 lbs.	\$485		
103-60PL	6' long, 3 supports, 175 lbs.	\$590		
103-80PL	8' long, 3 supports, 200 lbs.	\$660		
Add to unit price per end/center armrest \$135				
Support Options: S-1, S-2, S-3, and S-4				











BENCH 11/56

RECYCLED PLASTIC SLATS		IPE SLATS	IPE SLATS			
11-60PL	6' long, 3 supports, 223 lbs.	\$765	56-601	6' long, 2 supports, 255 lbs.	\$1,015	
11-80PL	8' long, 3 supports, 265 lbs.	\$875	56-801	8' long, 2 supports, 318 lbs.	\$1,230	
DOUGLAS FIR SLATS		Add to unit	price per end/center armrest	\$100		
56-60D	6' long, 2 supports, 174 lbs.	\$550	Support Option	ons: S-1, S-2, and S-4		
56-80D	8' long, 2 supports, 210 lbs.	\$640	• 4" x 4" nomin	nal slats		

BENCH 105

RECYCLE	D PLASTIC SLATS			
105-60PL 6' long, 3 supports, 153 lbs. \$5				
105-80PL 8' long, 3 supports, 180 lbs. \$				
DOUGLAS	S FIR SLATS			
105-60D	6' long, 2 supports, 118 lbs.	\$360		
105-80D	8' long, 2 supports, 142 lbs.	\$420		
IPE SLATS	3			
105-60I	6' long, 2 supports, 172 lbs.	\$670		
105-80I	8' long, 2 supports, 215 lbs.	\$815		
Add to unit	price per end/center armrest	\$125		
Support Opti	ions: S-1, S-2, and S-4			
• 4" x 4" nomi	inal slats			
• 2.5" schedu	le 40 welded pipe supports			











DOUGLAS FIR SLATS

98-62D	6' long, 2 supports, 2" x 4" slats, 139 lbs.	\$770
98-63D	6' long, 2 supports, 3" x 4" slats, 175 lbs.	\$855
98-82D	8' long, 3 supports, 2" x 4" slats, 200 lbs.	\$1,075
98-83D	8' long, 3 supports, 3" x 4" slats, 248 lbs.	\$1,180
IPE SLA	TS	
98-62I	6' long, 2 supports, 2" x 4" slats, 180 lbs.	\$990
98-63I	6' long, 2 supports, 3" x 4" slats, 243 lbs.	\$1,270
98-82I	8' long, 3 supports, 2" x 4" slats, 254 lbs.	\$1,375
98-83I	8' long, 3 supports, 3" x 4" slats, 338 lbs.	\$1,730
RECYC	LED PLASTIC SLATS	
98-63PL	6' long, 3 supports, 3" x 4" slats, 229 lbs.	\$1,170
98-83PL	8' long, 3 supports, 3" x 4" slats, 267 lbs.	\$1,265





BENCH 35/131

RECYCLED PLASTIC SLATS

131-60PL 6' long, 3 supports, 309 lbs. \$1,000				
131-80P	L 8' long, 3 supports, 352 lbs.	\$1,110		
DOUGL	AS FIR SLATS			
35-60D	6' long, 2 supports, 234 lbs.	\$840		
35-80D	8' long, 2 supports, 267 lbs.	\$910		
IPE SLA	TS			
35-601	6' long, 2 supports, 308 lbs.	\$1,440		
35-80I	8' long, 2 supports, 366 lbs.	\$1,710		
Add to u	nit price for center armrest	\$135		
Support C	Pptions : S-1, S-2, S-3, and S-4			

• 3" x 1/2" welded steel end frames











DOUGLAS FIR SLATS

34-60D 6' long, 2 supports, 138 lbs. **\$550 34-80D** 8' long, 2 supports, 158 lbs. **\$585**

IPE SLATS

34-60I 6' long, 2 supports, 183 lbs. **\$800 34-80I** 8' long, 2 supports, 219 lbs. **\$920**

\$100

Add to unit price per end/center armrest

Support Options: S-1, S-2, S-3, and S-4

• 2" x 3" nominal slats



BENCH 163

RECYCLED PLASTIC SLATS

163-60PL 6' long, 2 supports, 158 lbs. **\$1,010 163-80PL** 8' long, 3 supports, 220 lbs. **\$1,045**

Support Options: S-1, S-2, S-3, and S-4

· Factory assembled



BENCH 37

DOUGLAS FIR SLATS

 37-60D
 6' long, 2 supports, 165 lbs.
 \$795

 37-80D
 8' long, 2 supports, 193 lbs.
 \$890

IPE SLATS

37-60I 6' long, 2 supports, 230 lbs. **\$1,230 37-80I** 8' long, 2 supports, 280 lbs. **\$1,455**

Support Options: S-1, S-2, S-3, and S-4

· Factory assembled













DOUGLAS FIR SLATS

51-60D 6' long, 2 supports,

245 lbs. \$1,070

51-80D 8' long, 2 supports,

293 lbs. \$1,165

IPE SLATS

51-60I 6' long, 2 supports,

> 357 lbs. \$1,825

51-80I 8' long, 2 supports,

> 441 lbs. \$2,105

Add to unit price per end/

center armrest \$135

Support Options: S-1, S-2, S-3, and S-4

• 2" x 4" and 4" x 4" nominal slats

· Factory assembled seat



BENCH 39

DOUGLAS FIR SLATS

39-60D 6' long, 2 supports,

170 lbs. \$635

39-80D 8' long, 2 supports,

199 lbs. \$690

IPE SLATS

39-60I 6' long, 2 supports,

234 lbs. \$1,020

39-80I 8' long, 2 supports,

284 lbs. \$1,195

Add to unit price per end/

center armrest \$105

Support Options: S-1, S-2, S-3, and S-4

• 2" x 3" and 3" x 4" nominal slats









60 DuMor.com



DOUGLAS FIR SLATS		RECYCLED PLASTIC SLATS	
138-60D 6' long, 2 supports, 95 lbs.	\$375	138-60PL 6' long, 3 supports, 126 lbs.	\$455
138-80D 8' long, 2 supports, 114 lbs.	\$400	138-80PL 8' long, 3 supports, 144 lbs.	\$500
IPE SLATS		Add to unit price per end/center armrest	\$100
138-60I 6' long, 2 supports, 129 lbs.	\$575	Support Options: S-1, S-2, and S-4	
138-80I 8' long, 2 supports, 161 lbs.	\$650		



BENCH 139

DOUGLAS FIR SLATS	
139-60D 6' long, 2 supports, 67 lbs.	\$275
139-80D 8' long, 2 supports, 79 lbs.	\$300
IPE SLATS	
139-60I 6' long, 2 supports, 90 lbs.	\$400
139-80I 8' long, 2 supports, 110 lbs.	\$475
RECYCLED PLASTIC SLATS	
139-60PL 6' long, 3 supports, 89 lbs.	\$350
139-80PL 8' long, 3 supports, 101 lbs.	\$385
Add to unit price per end/center armrest	\$125
Support Options: S-1, S-2, and S-4	









LITTER & RECYCLING RECEPTACLES

RECEPTACLE COVER OPTIONS

Standard Cover

Add-On Cover Options



STANDARD LID



RC- RECYCLED LID*



BT-BONNET TOP



BTA-BONNET TOP W/ASH URN



DM-DOME TOP



DMA-DOME TOP

SPLIT STREAM RECYCLING

40-RC Split Liners and Recycle Lid

The "40-RC" denotation on the end of certain product numbers indicates the receptacle has two 20 gal. semicircle liners and a split material lid (as shown right).

- The following receptacles can be purchased new with this option: 41/43, 84, 89, 102, 107,148,157,158,170,200/300,and 432.
- A split stream recycling retrofit kit can also be purchased for most existing DuMor units, see page 73.
- · Recycling specific receptacles found on pages 69-70.

*Vinyl lettering shown on recycling covers above is not available on any textured powder coat finishes.







RECEPTACLE 84

84-22	22-gal. All-Steel Receptacle, 139 lbs.	\$750
84-32	32-gal. All-Steel Receptacle, 186 lbs.	\$855
& 84-40-RC 40-gal. Split Stream Recycle Receptacle, 195 lbs. \$965 Additional Cover Options		



• Lift off lid emptying

RECEPTACLE 158

158-22	22-	gallon All-Steel Receptacle, 186 lbs.	\$1,040
158-22SH	22-	gallon All-Steel Receptacle w/optional steel	
	shie	eld, 206 lbs.	\$1,175
158-32	32-	gallon All-Steel Receptacle, 238 lbs.	\$1,170
158-32SH	32-	gallon All-Steel Receptacle w/optional steel	
	shie	eld, 266 lbs.	\$1,315
♠158-40-RC		40-gallon Split Stream Recycle	
		Receptacle, 249 lbs.	\$1,275
40SHRC		40-gallon Split Stream Recycle Receptacle	
		w/optional steel shield, 277 lbs.	\$1,425
Additional Co	var Or	ntions	

Additional Cover Options



- · Lift off lid emptying
- *Shown w/optional 18-gauge liner-concealing shield

LITTER & RECYCLING RECEPTACLES





RECEPTACLE 157

157-22	22-gal. All-Steel Receptacle, 204 lbs.	\$1,245
157-22SH	22-gal. All-Steel Receptacle	
	w/steel shield, 223 lbs.	\$1,370
157-32	32-gal. All-Steel Receptacle, 249 lbs.	\$1,395
157-32SH	32-gal. All-Steel Receptacle	
	w/steel shield, 277 lbs.	\$1,550

40-gal., Split Stream Recycle

Receptacle, 259 lbs. \$1,505

♠ 157-40SHRC 40-gal. Split Stream Recycle Receptacle

w/steel shield, 287 lbs. \$1,650

Additional Cover Options



- Side door emptying
- Optional liner-concealing shield



25BT-Large Bonnet ADDITIONAL \$60



RECEPTACLE 438

438-32 32-gallon All-Steel Receptacle, 240 lbs. **\$1,295**

438-32SH 32-gallon All-Steel Receptacle

w/steel shield, 270 lbs. \$1,475

Additional Cover Options



- · Small footprint
- · Side door emptying
- · Optional liner-concealing shield



RECEPTACLE 107

22-gallon All-Steel Receptacle, 179 lbs. \$915 107-32 32-gallon All-Steel Receptacle, 257 lbs. \$1,050

107-40-RC 40-gallon Split Stream Recycle

Receptacle, 268 lbs. \$1,150

Additional Cover Options



· Lift off lid emptying



RECEPTACLE 87

87-22 22-gallon All-Steel Receptacle, 149 lbs. \$830 **Additional Cover Options**



· Hinged cover emptying





LITTER & RECYCLING RECEPTACLES

\$940



RECEPTACLE 432

432-22	22-gallon All-Steel Receptacle, 103 lbs.	\$790	
432-32	32-gallon All-Steel Receptacle,142 lbs.	\$840	
432-40-RC 40-gallon Split Stream Recycle			
Receptacle,150 lbs.		\$950	

55-gallon All-Steel Receptacle,148 lbs.

Additional Cover Options

432-55



· Lift off lid emptying

RECEPTACLE 182

182-32 32-gallon Aluminum and Steel Receptacle, 84 lbs.

\$1,800

- Lift off lid emptying
- Aluminum and steel body





RECEPTACLE 286

286-32 32-gallon All-Steel Receptacle, 224 lbs.

286-32SH 32-gallon All-Steel Receptacle

w/steel shield, 252 lbs.

\$1,420

\$1,450

\$1,260

- · Side door emptying
- · Optional liner-concealing shield (shown)
- Recycle color coding and labeling available

COVER OPTIONS

FTO	🖒 RC1	🖒 RC2
		\Rightarrow
10" diameter	4" dia.	4" x 12"
	Labeling on Band: BOTTLES & CANS	Labeling on Band: MIXED RECYCLING

*Labeling not available on any textured powder coat finishes.

*Labeling located on band beneath cover



RECEPTACLE 287

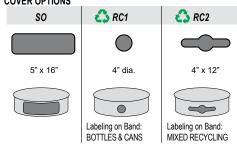
287-32 32-gallon All-Steel Receptacle, 240 lbs.

287-32SH 32-gallon All-Steel Receptacle

w/steel shield, 268 lbs. \$1,595

- · Side door emptying
- Optional liner-concealing shield (shown)
- Recycle color coding and labeling available

COVER OPTIONS



*Labeling not available on any textured powder coat finishes.

*Labeling located on band beneath cover





LITTER & RECYCLING RECEPTACLES

♠ RECEPTACLE 436

436-40 Two 20-gal. liners, 239 lbs. \$1,415

436-40SH Two 20-gal. liners, w/shields, 267 lbs. \$1,575 **HOLE SHAPE OPTIONS**







6 3/4" x 18"

2"x 12"

- Recycling basket offering various color, and hole shape combinations
- · Side door emptying
- *Labeling not available on any textured powder coat finishes.





⇔RECEPTACLE 437

437-40

Two 20-gal. liners, 273 lbs.

\$1,670

437-40SH Two 20-gal. liners w/shields, 301 lbs.

\$1,825

HOLE SHAPE OPTIONS







- Recycling basket offering various color, and hole shape combinations
- · Side door emptying
- *Labeling not available on any textured powder coat finishes.

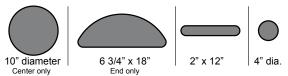






⇔RECEPTACLE 434

434-64 Two Openings, Two 32-gal. liners, 455 lbs. \$2,720 434-64SH Two Openings, Two 32-gal. liners w/shields, 498 lbs. \$3.010 434-72 Three Openings, One 32-gal. & Two 20-gal. liners, 460 lbs. \$2,760 434-72SH Three Openings, One 32-gal. & Two 20-gal. liners w/shields, 503 lbs. \$3,060 434-80 Four Openings, Four 20-gal. liners, 464 lbs.\$2,930 434-80SH Four Openings, Four 20-gal. liners, w/shields, 507 lbs. \$3,230 HOLE SHAPE OPTIONS



· Various color, liner and hole shape combinations with 2 liner access doors *Labeling not available on any textured powder coat finishes.

MITTLES & CANS NEWSPAPER TRASH 435-72SH in Charcoal w/Recycle Color Cover with shield Lid Combinations for Recycling 2,3 or 4 Materials

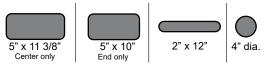
435-72

3 Materials

♠RECEPTACLE 435

435-64 Two Openings, Two 32-gal. liners, 520 lbs. \$3,130 435-64SH Two Openings, Two 32-gal. liners w/shields, 563 lbs. \$3,430 435-72 Three Openings, One 32-gal. & Two 20-gal. liners, 525 lbs. \$3,180 435-72SH Three Openings, One 32-gal. & Two 20-gal. liners, w/shields, 568 lbs. \$3,480 435-80 Four Openings, Four 20-gal. liners, 529 lbs.\$3,500 435-80SH Four Openings, Four 20-gal. liners, w/shields, 573 lbs. \$3,790

HOLE SHAPE OPTIONS



· Various color, liner and hole shape combinations with 2 liner access doors *Labeling not available on any textured powder coat finishes.



Contact a DuMor representative to find out more about choosing your own custom hole shape, capacity, and colors

435-80

435-64

2 Materials

LITTER & RECYCLING RECEPTACLES

RECEPTACLE 70

70-22D	22-gallon, Douglas Fir, 109 lbs.	\$865
70-221	22-gallon, Ipe, 154 lbs.	\$1,190
70-22PL	22-gallon, Recycled Plastic, 119 lbs.	\$1,005

[•] Lift off lid emptying



RECEPTACLE 41/43

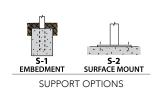
DOUGLAS	S FIR SLATS	
41-22D	22-gallon Receptacle, 80 lbs.	\$560
41-32D	32-gallon Receptacle, 105 lbs.	\$650
41-40D	-RC 40-gallon Receptacle, Split Stream Recycle, 122 lbs.	\$825
43-22D	22-gallon free-standing Receptacle, 85 lbs.	\$635
43-32D	32-gallon free-standing Receptacle, 110 lbs.	\$725
43-40D	-RC 40-gallon Split Stream Recycle, Free-Standing Recep. 126 lbs	\$875
IPE SLAT	S	
41-221	22-gallon Receptacle, 108 lbs.	\$715
41-321	32-gallon Receptacle, 143 lbs.	\$895
41-40 I-	RC 40-gallon Receptacle, Split Stream Recycle, 161 lbs.	\$1,065
43-221	22-gallon free-standing Receptacle, 113 lbs.	\$790
43-32I	32-gallon free-standing Receptacle, 149 lbs.	\$965
43-40 I-	RC 40-gallon Split Stream Recycle, Free-Standing Recep. 164 lbs.	\$1,125
RECYCLE	ED PLASTIC SLATS	
41-22PL	22-gallon Receptacle, 86 lbs.	\$625
41-32PL	32-gallon Receptacle, 112 lbs.	\$750
	L-RC 40-gallon Split Stream Recycle Receptacle,129 lbs.	\$925
43-22PL	22-gallon Free-Standing Receptacle, 91 lbs.	\$700
43-32PL	32-gallon Free-Standing Receptacle, 117 lbs.	\$825
₹ 343-40P	L-RC 40-gallon, Split Stream Recycle,	
	Free-Standing Recep., 133 lbs.	\$980
46-00	Replacement Black Poly Cover, 4 lbs.	\$60

· Lift off lid emptying

Support Options: S-1 and S-2

• Polyethylene cover







[•] Polyethylene cover



RECEPTACLE 44

44-22PL 22-gal. Recycled Plastic Receptacle,136 lbs.

\$1,115

- · Lift off lid emptying
- · Polyethylene cover
- · Ash urn top

PERSONALIZED RECEPTACLE 200/300

The "200" and "300" series receptacles allow custom laser cut designs to be emblazoned onto the side of the receptacle. These receptacles are an excellent way to showcase the name of a city or town, corporate logo, school name/logo, or your own unique design. Receiving a custom design is easy, simply provide a drawing of your idea and we will be happy to create a one-of-a-kind receptacle drawing for your approval. Note, all custom designs are subject to our approval. The 200 series receptacle is top emptying and the 300 series receptacle is a side door emptying receptacle.









CITY PARK & LOGO

CITY NAME & LOGO

200 Series 32-gallon Personalized Receptacle with steel shield 300 Series 32-gallon Personalized Receptacle with steel shield

\$1,375 \$1,700

Additional Cover Options











Note: Available with 40 RC split liners and recycle lid. Contact your local DuMor representative for pricing



Receptacles found in the Signatures Section



REPLACEMENT AND RETROFIT INFORMATION

OPTIONAL REPLACEMENT COVERS



FTO- STANDARD LID

Replacement 22 gal -\$100 32 gal-\$100



RC- RECYCLED LID*

Replacement 22 gal -\$140 32 gal-\$140



BT-BONNET TOP

Replacement 22 gal-\$200 32 gal-\$200



BTA-BONNET TOP W/ ASH URN

Replacement 22 gal-\$250 32 gal-\$250



DM-DOME TOP

Replacement 22 gal-\$235 32 gal-\$235



DMA-DOME TOP W/ ASH URN Replacement 22 gal-\$290 32 gal-\$290

For receptacle Models **84**, **89**, **107**, **124**, **152**, **157**, **158**, **200**, **300**, **432**, **438**, **and 465** the pricing shown above applies. Please contact your local rep for replacement pricing for **17**, **87**, **102**, **148**, **170**, **187**, **196**, **429**, **and 502**.

*Vinyl lettering not available on any textured powder coat finishes.

RETROFIT SPLIT STREAM RECYCLING

🗘 40-RC SPLIT LINERS AND RECYCLE LID

The 40-RC Split Liners and Recycle Lid can convert most standard 32-gallon receptacles including 41/43, 84, 89, 102, 107, 148, 157, 158, 170, 200/300 and 432 into recycling receptacles. To retrofit an existing receptacle the cost for both liners and cover is \$340.

*Vinyl lettering not available on any textured powder coat finishes.



ACCESSORIES/REPLACEMENT PARTS

46-00	Molded polyethylene cover w/vinyl-coated cable	
	and 10"-diameter opening; Black, 4 lbs.	\$60
46-20	Molded polyethylene cover w/vinyl-coated cable	
	and 10"-diameter ash urn; Black, 4 lbs.	\$60
47-20	Steel domed cover w/self-closing door for 22-gallo	n
	receptacle; 7 lbs.	\$200
47-30	Steel domed cover w/self-closing door for 32-gallo	n
	receptacle; 12 lbs.	\$240
49-20H	20-gallon split plastic replacement liner, 7 lbs.	\$40
49-22	22-gallon plastic replacement liner, 5 lbs.	\$35
49-32	32-gallon plastic replacement liner, 7 lbs.	\$35
49-32SQ	32-gallon square plastic replacement liner, 8 lbs.	\$70
49-32T	32-gallon tall plastic replacement liner, 7 lbs.	\$60
49-55	55-gallon plastic replacement liner, 11 lbs.	\$120
49-TUB	Plastic planter tub, 7 lbs.	\$120



CHAIRS AND TABLES







CHAIR 483

483-20INA	Chair, Ipe seat, 31 lbs.	\$520
483-201	Chair, Ipe seat, w/armrests, 34 lbs.	\$580
483-20HSNA	Chair, Steel seat, 33 lbs.	\$440
483-20HS	Chair, Steel seat, w/armrests, 36 lbs.	\$505

- All-welded construction steel chair
- Stacking






TABLE 484

484-30	30" Table, Steel, 57 lbs.	\$595		
484-36	36" Table, Steel, 73 lbs	\$655		
484-30PL	30" Table, Recycled Plastic, 61 lbs	\$645		
484-36PL	36" Table, Recycled Plastic, 67 lbs	\$655		
Optional contrasting colors				









CHAIR 481

WITH ARMRESTS

481-20HS	Chair, Steel seat, w/ arms, 61 lbs.	
481-40HS	4' Bench, Steel seat, w/ arms, 91 lbs.	\$790
481-20I	Chair, Ipe wood seat, w/ arms, 64 lbs.	\$610
481-40I	4' Bench, Ipe wood seat, w/ arms, 89 lbs.	\$830
481-20TX	Chair, Wood Grain Plastic, w/ arms, 54 lbs.//	
481-40TX	4' Bench, Wood Grain Plastic, w/ arms, 71 lbs.//	\$825
WITHOUT ARMRESTS		
481-20HSN	A Chair, Steel seat, w/o arms, 54 lbs.	\$580
481-40HSN	A 4' Bench Steel seat w/o arms 84 lbs	\$790

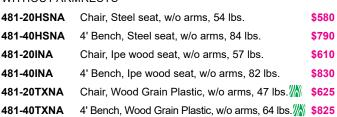












TABLE 482

481-40HS

482-36	36" Table, Steel, 101 lbs.	\$820
482-42	42" Table, Steel, 114 lbs.	\$840

Table, 2 chairs, 260 lbs. \$1,990 126-30 Table, 3 chairs, 312 lbs. \$2,525 126-40 Table, 4 chairs, 363 lbs. \$3,075

• Perforated steel seating

• 42" table top







CHAIR 480

Chair, Steel seat, 59 lbs.	\$610
4' Bench, Steel seat, 94 lbs.	\$865
Chair, Ipe wood seat, 69 lbs.	\$775
4' Bench, Ipe wood seat, 113 lbs.	\$1,060
Chair, Wood grain plastic seat, 64 lbs. 🗥	\$760
4' Bench, Wood grain plastic seat, 101 lbs.///	\$1,020
	4' Bench, Steel seat, 94 lbs. Chair, Ipe wood seat, 69 lbs. 4' Bench, Ipe wood seat, 113 lbs. Chair, Wood grain plastic seat, 64 lbs.







CHAIRS AND TABLES







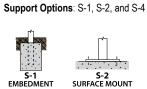


TABLE 296

IPE SEATS			296-42-30TX /	ADA Accessible 42" Table, 3 Seats, 249 lbs.	\$2,005
296-36-201	36" Table, 2 Seats, 1" x 3" lpe, 200 lbs.	\$1,535	296-42-40TX 4	42" Table, 4 Seats, 1" x 3" WG Plastic, 294 lbs.	\$2,445
296-36-401	36" Table, 4 Seats, 1" x 3" lpe, 300 lbs.	\$2,425	STEEL SEATS		
296-42-201	ADA Accessible 42" Table, 2 Seats, 213 lbs.	\$1,590	296-36-20HS	36" Table, 2 Seats, Steel, 200 lbs.	\$1,425
296-42-30I	ADA Accessible 42" Table, 3 Seats, 263 lbs.	\$2,035	296-36-40HS	36" Table, 4 Seats, Steel, 301 lbs.	\$2,165
296-42-401	42" Table, 4 Seats, 1" x 3" lpe, 313 lbs.	\$2,480	296-42-20HS	ADA Accessible 42" Table, 2 Seats, 213 lbs.	\$1,455
WOOD GRA	IN RECYCLED PLASTIC SEATS 🗥		296-42-30HS	ADA Accessible 42" Table, 3 Seats, 264 lbs.	\$1,805
296-36-20TX	36" Table, 2 Seats, 1" x 3" WG Plastic, 190 lbs.	\$1,485	296-42-40HS	42" Table, 4 Seats, 314 lbs.	\$2,190
296-36-40TX	36" Table, 4 Seats, 1" x 3" WG Plastic, 281 lbs.	\$2,305	Support Options:	S-1, S-2, and S-4	
296-42-20TX	ADA Accessible 42" Table. 2 Seats. 203 lbs.	\$1.565			

TABLE 297

IPE SEATS			
297-36-201	36" Table, 2 Seats, 1" x 3" Ipe, 170 lbs.	\$1,185	
297-36-401	36" Table, 4 Seats, 1" x 3" Ipe, 240 lbs.	\$1,755	
297-42-201	ADA Accessible 42" Table, 2 Seats, 182 lbs.	\$1,255	
297-42-301	ADA Accessible 42" Table, 3 Seats, 218 lbs.	\$1,540	
297-42-401	42" Table, 4 Seats, 1" x 3" lpe, 253 lbs.	\$1,825	
WOOD GRAIN	I RECYCLED PLASTIC SEATS 🧥		
297-36-20TX	36" Table, 2 Seats, 1" x 3" WG Plastic, 165 lbs.	\$1,170	
297-36-40TX	36" Table, 4 Seats, 1" x 3" WG Plastic, 230 lbs.	\$1,730	
297-42-20TX	ADA Accessible 42" Table, 2 Seats, 178 lbs.	\$1,225	
297-42-30TX	ADA Accessible 42" Table, 3 Seats, 211 lbs.	\$1,505	
297-42-40TX	42" Table, 4 Seats, 1" x 3" WG Plastic, 243 lbs.	\$1,785	
STEEL SEATS	;		
297-36-20HS	36" Table, 2 Seats, Steel, 172 lbs.	\$1,130	
297-36-40HS	36" Table, 4 Seats, Steel, 244 lbs.	\$1,620	
297-42-20HS	ADA Accessible 42" Table, 2 Seats, 184 lbs.	\$1,190	
297-42-30HS	ADA Accessible 42" Table, 3 Seats, 221 lbs.	\$1,435	
297-42-40HS	42" Table, 4 Seats, Steel, 257 lbs.	\$1,680	

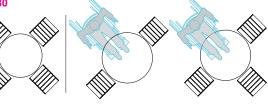


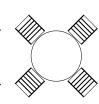






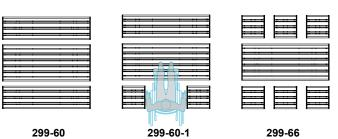






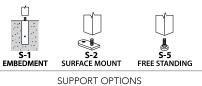


IPE SEATS		
299-601	6' long, Picnic Table, Ipe, 568 lbs.	\$3,565
299-60-1I	ADA Accessible Picnic Table, Ipe, 556 lbs.	\$3,825
299-661	6' Picnic Table, 6 seats, Ipe, 687 lbs.	\$5,435
RECYCLED	PLASTIC SEATS	
299-60PL	6' long, Picnic Table, Recycled Plastic, 515 lbs.	\$3,300
299-60-1PL	ADA Accessible Picnic Table, Recycled Plastic, 509 lbs.	\$3,565
299-66PL	6' Picnic Table, 6 seats, Recycled Plastic, 642 lbs.	\$5,165
WOOD GRA	IN RECYCLED PLASTIC SEATS 🧥	
299-60TX	6' long, Picnic Table, Wood Grain Plastic, 515 lbs.	\$3,375
299-60-1TX	ADA Accessible Picnic Table, Wood Grain Plastic, 509 lbs.	\$3,595
299-66TX	6' Picnic Table, 6 seats, Wood Grain Plastic, 642 lbs.	\$5,195
STEEL SEAT	rs	
299-60HS	6' long, Picnic Table, Steel, 540 lbs.	\$3,305
299-60-1HS	ADA Accessible Picnic Table, Steel 531 lbs.	\$3,555
299-66HS	6' Picnic Table, 6 seats, 661 lbs.	\$4,915
Support Optio	ns : S-1, S-2, and S-5	











IPE SEATS

 298-60I
 6' long, Picnic Table, Ipe, 500 lbs.
 \$2,595

 298-60-2I
 ADA Accessible Picnic Table, Ipe, 500 lbs.
 \$2,595

RECYCLED PLASTIC SEATS

298-60PL 6' long, Picnic Table, Recycled Plastic, 447 lbs. \$2,345

298-60-2PL ADA Accessible Picnic Table,

Recycled Plastic, 447 lbs. \$2,345

WOOD GRAIN RECYCLED PLASTIC SEATS M

298-60TX 6' long, Picnic Table, Wood Grain Plastic, 447 lbs. **\$2,395**

298-60-2TX ADA Accessible Picnic Table, Wood Grain

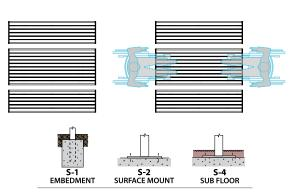
Plastic, 447 lbs. **\$2,395**

STEEL SEATS

 298-60HS
 6' long, Picnic Table, Steel, 472 lbs.
 \$2,315

 298-60-2HS
 ADA Accessible Picnic Table, Steel, 472 lbs.
 \$2,315

Support Options: S-1, S-2, and S-4















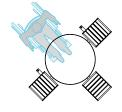
IPE SEATS	5		294-50TX	42" Table, 5 Seats, 1" x 3" WG Plastic, 370 lbs.	\$2,910
294-30I	ADA Accessible 42" Table, 3 Seats, 286 lbs.	\$2,200	294-60TX	42" Table, 6 Seats, 1" x 3" WG Plastic, 430 lbs.	\$3,425
294-40I	42" Table, 4 Seats, 1" x 3" lpe, 328 lbs.	\$2,455	STEEL SEA	ATS	
294-50I	42" Table, 5 Seats, 1" x 3" lpe, 394 lbs.	\$3,000	294-30HS	ADA Accessible 42" Table, 3 Seats, 287 lbs.	\$2,035
294-60I	42" Table, 6 Seats, 1" x 3" lpe, 459 lbs.	\$3,545	294-40HS	42" Table, 4 Seats, Steel, 328 lbs.	\$2,180
WOOD GR	RAIN RECYCLED PLASTIC SEATS 🗥		294-50HS	42" Table, 5 Seats, Steel, 396 lbs.	\$2,625
294-30TX	ADA Accessible 42" Table, 3 Seats, 272 lbs.	\$2,150	294-60HS	42" Table, 6 Seats, Steel, 460 lbs.	\$3,070
294-40TX	42" Table, 4 Seats, 1" x 3" WG Plastic, 308 lbs.	\$2,395			

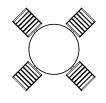


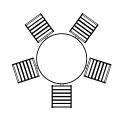
TABLE 295

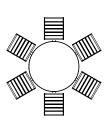
IPE SEATS		
295-30I	ADA Accessible 42" Table, 3 Seats, 241 lbs.	\$1,725
295-40I	42" Table, 4 Seats, 1" x 3" Ipe, 268 lbs.	\$1,865
295-50I	42" Table, 5 Seats, 1" x 3" Ipe, 318 lbs.	\$2,210
295-60I	42" Table, 6 Seats, 1" x 3" Ipe, 368 lbs.	\$2,555
WOOD GR	AIN RECYCLED PLASTIC SEATS 🗥	
295-30TX	ADA Accessible 42" Table, 3 Seats, 234 lbs.	\$1,700
295-40TX	42" Table, 4 Seats, 1" x 3" WG Plastic, 259 lbs.	\$1,830
295-50TX	42" Table, 5 Seats, 1" x 3" WG Plastic, 306 lbs.	\$2,165
295-60TX	42" Table, 6 Seats, 1" x 3" WG Plastic, 354 lbs.	\$2,500
STEEL SEA	ATS	
295-30HS	ADA Accessible 42" Table, 3 Seats, 244 lbs.	\$1,590
295-40HS	42" Table, 4 Seats, Steel, 272 lbs.	\$1,695
295-50HS	42" Table, 5 Seats, Steel, 323 lbs.	\$2,030
295-60HS	42" Table, 6 Seats, Steel, 374 lbs.	\$2,365













101-20	Table, 2 seats, 242 lbs.	\$1,400
101-30	ADA Accessible Table, 3 seats, 297 lbs.	\$1,765
101-40	Table 4 seats 344 lbs	\$1,930



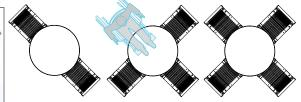


TABLE 78

DOUGLAS FIR SLATS

78-34PL

78-32D	2 seats, 3" x 4" slats, 233 lbs. \$1,03			
78-33ADAD	ADA Accessible, 3 seats, 318 lbs. \$1,4			
78-34D	4 seats, 3" x 4" slats, 368 lbs.	\$1,480		
IPE SLATS				
78-32I	2 seats, 3" x 4" slats, 289 lbs.	\$1,450		
78-33ADAI	ADA Accessible, 3 seats, 397 lbs.	\$2,025		
78-34I	4 seats, 3" x 4" slats, 456 lbs. \$2,1			
RECYCLED PLASTIC SLATS				
78-32PL	2 seats, 3" x 4" slats, 245 lbs. \$1,130			
78-33ADAPI	ADA Accessible, 3 seats, 335 lbs	\$1.560		

 * For options S-2 and S-4 add \$170 for two seats, \$210 for three seats, and \$250 for four seats.

4 seats, 3" x 4" slats, 387 lbs.



\$1,625



Support Options: S-1, S-2*, and S-4*









198-40PL Table, 4 Seats,

183 lbs. **\$2,050**

198-60PL Table, 6 Seats,

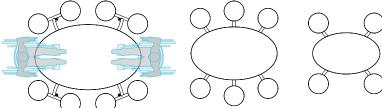
272 lbs. **\$2,450**

198-80PL ADA Table, 8 Seats,


355 lbs. **\$2,800**

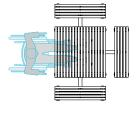
• Both ends of the 198-80PL meet ADA wheel

chair accessible standards









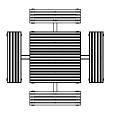


TABLE 448

448-32 Table, 35-1/2" Sq,

2 Seats, 287 lbs. **\$1,745**

448-33 Table, 35-1/2" Sq,

3 Seats, 337 lbs. **\$2,145**

448-34 Table, 35-1/2" Sq,

4 Seats, 387 lbs. **\$2,545**

448-42 ADA, Table, 47-1/2"

Sq, 2 Seats, 414 lbs. \$2,050

448-43 ADA, Table, 47-1/2"

Sq, 3 Seats, 476 lbs. \$2,425

448-44 Table, 47-1-2" Sq,

4 Seats, 538 lbs. \$2,800

For optional game board \$460

Support Options: S-1, S-2*, and S-4*

* For options S-2 and S-4 add \$125 to any unit cost.











DOUGLAS FIR SLATS				
76-22D	ADA, 2 seats, 2" x 4" slats, 296 lbs.	\$1,130		
76-32D	ADA, 2 seats, 3" x 4" slats, 358 lbs.	\$1,265		
76-42D	ADA, 2 seats, 4" x 4" slats, 420 lbs.	\$1,385		
76-23D	ADA, 3 seats, 2" x 4" slats, 356 lbs.	\$1,335		
76-33D	ADA, 3 seats, 3" x 4" slats, 427 lbs.	\$1,495		
76-43D	ADA, 3 seats, 4" x 4" slats, 499 lbs.	\$1,625		
76-24D	4 seats, 2" x 4" slats, 416 lbs.	\$1,545		
76-34D	4 seats, 3" x 4" slats, 496 lbs.	\$1,720		
76-44D	4 seats, 4" x 4" slats, 578 lbs. \$1,865			
IPE PEDE	ESTAL SLATS			
76-22I	ADA, 2 seats, 2" x 4" slats, 366 lbs.	\$1,520		
76-32I	ADA, 2 seats, 3" x 4" slats, 476 lbs.	\$2,005		
76-42I	ADA, 2 seats, 4" x 4" slats, 585 lbs.	\$2,300		
76-23I	ADA, 3 seats, 2" x 4" slats, 437 lbs.	\$1,775		
76-33I	ADA, 3 seats, 3" x 4" slats, 563 lbs.	\$2,350		
76-43I	ADA, 3 seats, 4" x 4" slats, 688 lbs.	\$2,690		
76-241	4 seats, 2" x 4" slats, 507 lbs.	\$2,040		
76-34I	4 seats, 3" x 4" slats, 649 lbs.	\$2,695		
76-44I	4 seats, 4" x 4" slats, 790 lbs.	\$3,070		

RECYCLED PLASTIC SLATS

76-32PL	ADA, 2 seats, 3" x 4" slats, 386 lbs.	\$1,430
76-42PL	ADA, 2 seats, 4" x 4" slats, 455 lbs.	\$1,595
76-33PL	ADA, 3 seats, 3" x 4" slats, 459 lbs.	\$1,690
76-43PL	ADA, 3 seats, 4" x 4" slats, 539 lbs.	\$1,875
76-34PL	4 seats, 3" x 4" slats, 531 lbs.	\$1,940
76-44PL	4 seats, 4" x 4" slats, 623 lbs.	\$2,150

Support Options: S-1, S-2*, and S-4*

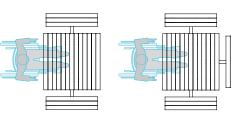
- * For options S-2 and S-4 add \$125 to any unit cost
- * Slat dimensions are nominal
- Four foot square table top











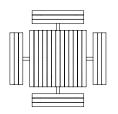


TABLE 75/100

75-60D	6' long, Picnic Table, 507 lbs.	\$1,295
75-80D	8' long, Picnic Table, 570 lbs.	\$1,420
75-68-1D	ADA Accessible Table, 544 lbs.	\$1,435

IPE SLATS

75-60I	6' long, Picnic Table, 650 lbs.	\$2,180
75-80I	8' long, Picnic Table, 762 lbs.	\$2,565
75-68-11	ADA Accessible Table 710 lbs	\$2 420

RECYCLED PLASTIC SLATS

100-60PL	6' long, Picnic Table, 603 lbs.	\$1,790
100-80PL	8' long, Picnic Table, 695 lbs.	\$2,080
100-68-1PI	ADA Accessible Picnic Table 654 lbs	\$2 005

Support Options: S-1, S-2, and S-4











TABLE 156

RECYCLED PLASTIC SLATS

156-60PL	6' long, Picnic Table, 187 lbs.	\$1,325	
156-80PL	8' long, Picnic Table, 234 lbs.	\$1,480	
156-68-1PL ADA Accessible Picnic Table, 214 lbs.		\$1,525	
* For powder coated frames, add to any unit cost \$170			

Aluminum Frame



SEE OTHER TABLE STYLES IN THE SIGNATURES SECTION















TABLE 72

TABLE 71

T	١R	ΙF	7	7
· I /-	٦О	ᆫ		•

		GALVANIZED FRAME
	6' Douglas Fir	72-60D
		205 lbs.
		\$690
	8' Douglas Fir	72-80D
		241 lbs.
		\$765
	ADA Accessible,	72-68-1D
	Douglas Fir	227 lbs.
S		\$780
¥	6' Aluminum	72-60A
H		148 lbs.
4		\$905
<u>—</u> Щ	8' Aluminum	72-80A
Ä		161 lbs.
SEAT AND TABLE SURFACE MATERIALS		\$1,010
	ADA Accessible,	72-68-1A
	Aluminum	160 lbs.
		\$1,010
	6' Recycled	72-60PL
	Plastic	279 lbs.
EA		\$1,110
S	8' Recycled	72-80PL
	Plastic	328 lbs.
		\$1,280
	ADA Accessible,	72-68-1PL
	Recycled Plastic	321 lbs.
		\$1,340
	Frames and	72-20
	Hardware Only	102 lbs.
		\$440

POWDER COAT FRAME	HOT GALVANIZED FRAME
71-60D	71-60HGD
170 lbs.	170 lbs.
\$635	\$625
71-80D	71-80HGD
206 lbs.	206 lbs.
\$715	\$705
71-68-1D	71-68-1HGD
191 lbs.	191 lbs.
\$715	\$700
71-60A	71-60HGA
112 lbs.	112 lbs.
\$935	\$920
71-80A	71-80HGA
125 lbs.	125 lbs.
\$1,025	\$1,025
71-68-1A	71-68-1HGA
123 lbs.	123 lbs.
\$1,040	\$1,025
71-60PL	71-60HGPL
243 lbs.	243 lbs.
\$1,065	\$1,060
71-80PL	71-80HGPL
292 lbs.	292 lbs.
\$1,275	\$1,220
71-68-1PL	71-68-1HGPL
284 lbs.	284 lbs.
\$1,290	\$1,290
71-20	71-20HG
67 lbs.	67 lbs.
\$400	\$385
i	

IADLE /	<i>'</i>
POWDER COAT FRAME	HOT GALVANIZED FRAME
77-60D	77-60HGD
213 lbs.	213 lbs.
\$765	\$785
77-80D	77-80HGD
251 lbs.	251 lbs.
\$850	\$860
77-68-1D	77-68-1HGD
234 lbs.	234 lbs.
\$835	\$845
77-60A	77-60HGA
153 lbs.	153 lbs.
\$1,010	\$1,030
77-80A	77-80HGA
168 lbs.	168 lbs.
\$1,105	\$1,130
77-68-1A	77-68-1HGA
164 lbs.	164 lbs.
\$1,100	\$1,125
77-60PL	77-60HGPL
284 lbs.	284 lbs.
\$1,175	\$1,200
77-80PL	77-80HGPL
334 lbs.	334 lbs.
\$1,355	\$1,350
77-68-1PL	77-68-1HGPL
324 lbs.	324 lbs.
\$1,395	\$1,410
77-20*	77-20HG*
111 lbs.	111 lbs.
\$530	\$535

- 2-3/8" O.D. galvanized steel frames
- 2" x 10" nominal top and seats (see chart for sizes and material)
- Special frames for Recycled Plastic
- 1-5/8" O.D. steel pipe frames
- 2" x 10" nominal top and seats (see chart for sizes and material)
- Special frames for Recycled Plastic
- 2-3/8" O.D. steel pipe frames
- 2" x 10" nominal top and seats (see chart for sizes and material)
- Special frames for Recycled Plastic

 *When purchasing 77 Series Frames,
 please indicate 6' or 8' lumber.



All DuMor Recycled Plastic picnic tables are supplied with welded seat and table braces for additional support.



PLANTER 440

440-17X17S All Steel Planter, 17" x 17" Short, 66 lbs. \$705 440-17X32S All Steel Planter, 17" x 32" Short, 99 lbs. \$785 440-17X17T All Steel Planter, 17" x 17" Tall, 93 lbs. \$1,085 440-17X32T All Steel Planter, 17" x 32" Tall, 141 lbs. \$1,215

*Only available in Textured Charcoal, Textured Grey, Textured Silver, Textured Black and Textured Rust Powder Coat Finishes



PLANTER 441

441-15X15S All Steel Planter, 15" x 15" Short, 56 lbs. \$705 441-15X30S All Steel Planter, 15" x 30" Short, 94 lbs. \$770 441-15X15T All Steel Planter, 15" x 15" Tall, 86 lbs. \$1,090 441-15X30T All Steel Planter, 15" x 30" Tall, 135 lbs. \$1,185

*Only available in Textured Charcoal, Textured Grey, Textured Silver, Textured Black, and Textured Rust Powder Coat Finishes





PLANTER 114

All-Steel Planter, 108 lbs. \$650

Add to unit price for self watering liner insert \$190

- · Compliments 84 and 157 receptacle
- · Sturdy polyethylene liner



PLANTER 184

184-00 Steel Planter, 118 lbs. \$900

Add to unit price for self watering liner insert \$190

· Sturdy polyethylene liner



PLANTER 431

431-00 All-Steel Planter, 86 lbs. \$890

Add to unit price for self watering liner option \$190

· Sturdy polyethylene liner

SELF WATERING LINER OPTION









p. 16

p. 17





BIKE RACK 290

290-00	HG HOT-DIP GALVANIZED LO	OP	
S-1	Embedment, 34 lbs.	\$135	
S-2	Surface Plate, 34 lbs.	\$165	
S-4	Sub-Floor, 36 lbs.	\$170	
290-00	POWDER-COATED LOOP		
S-1	Embedment, 34 lbs.	\$125	
S-2	Surface Plate, 34 lbs.	\$155	
S-4	Sub-Floor, 36 lbs.	\$160	
Support	Options: S-1, S-2, and S-4		

Mounting hardware included

• Round tube



BIKE RACK 291

291-00H	G HOT-DIP GALVANIZED LOOP	
S-1	Embedment, 30 lbs.	\$190
S-2	Surface Plate, 31 lbs.	\$205
S-4	Sub-Floor, 30 lbs.	\$245
291-00 F	POWDER-COATED LOOP	
S-1	Embedment, 30 lbs.	\$185
S-2	Surface Plate, 31 lbs.	\$200
S-4	Sub-Floor, 30 lbs.	\$240
Support O	Options : S-1, S-2, and S-4	
 Mounting 	hardware included	
	291-00H S-1 S-2 S-4 291-00 F S-1 S-2 S-4 Support C	291-00HG HOT-DIP GALVANIZED LOOP S-1 Embedment, 30 lbs. S-2 Surface Plate, 31 lbs. S-4 Sub-Floor, 30 lbs. 291-00 POWDER-COATED LOOP S-1 Embedment, 30 lbs. S-2 Surface Plate, 31 lbs.

BIKE RACK 83

• Square tube

8	3-00G (GALVANIZED LOOP	
S	S-1	Embedment, 25 lbs.	\$95
S	3-2	Surface Plate, 32 lbs.	\$195
S	6-4	Sub-Floor, 28 lbs.	\$190
8	3-00 PC	OWDER-COATED LOOP	
S	S-1	Embedment, 31 lbs.	\$100
S	3-2	Surface Plate, 37 lbs.	\$195
S	6-4	Sub-Floor, 34 lbs.	\$190
S	upport O	Pptions : S-1, S-2, and S-4	

· Mounting hardware included











BIKE RACK 292

	_				
292-00H	292-00HG HOT-DIP GALVANIZED LOOP				
S-1	Embedment, 33 lbs.	\$250			
S-2	Surface Plate, 39 lbs.	\$275			
S-4	Sub-Floor, 35 lbs.	\$285			
292-00 F	POWDER-COATED LOOP				
S-1	Embedment, 33 lbs.	\$230			
S-2	Surface Plate, 39 lbs.	\$265			
S-4	Sub-Floor, 35 lbs.	\$270			
Support Options: S-1, S-2, and S-4					

Mounting hardware included

• Round tube

BIKE RACK 199

199-00 Single loop bike rack, 24 lbs. **\$355**

Support Options: S-1, and S-2 • Mounting hardware included

BIKE RACK 293

202 00110	LIOT DID	GALVANIZED	1000
293-0006	חטו-טוף	GALVANIZED	LUUP

S-1	Embedment, 29 lbs.	\$215
S-2	Surface Plate, 30 lbs.	\$250
S-4	Sub-Floor, 33 lbs.	\$260
293-00 P	OWDER-COATED LOOP	
S-1	Embedment, 29 lbs.	\$210
S-2	Surface Plate, 30 lbs.	\$230
S-4	Sub-Floor, 33 lbs.	\$235

 $\textbf{Support Options} : S\text{-}1, \, S\text{-}2, \, \text{and} \, \, S\text{-}4$

- Mounting hardware included
- Square tube











BIKE RACK 125/130

		PC	HDGalv			PC	HDGalv
125-20	2-7/8" O.D., Holds 5 bikes, 97 lbs.	\$350	\$465	130-20	2-3/8" O.D., Holds 5 bikes, 62 lbs.	\$280	\$330
125-30	2-7/8" O.D., Holds 7 bikes, 134 lbs.	\$485	\$625	130-30	2-3/8" O.D., Holds 7 bikes, 85 lbs.	\$380	\$455
125-40	2-7/8" O.D., Holds 9 bikes, 170 lbs.	\$615	\$775	130-40	2-3/8" O.D., Holds 9 bikes, 107 lbs.	\$470	\$575

Support Options: S-1, and S-2 · Mounting hardware included



Shown in Galvanized

BIKE RACK 188

188-05	41-1/4" long, 5 openings, 61 lbs.	\$730
188-07	57-1/4" long, 7 openings, 70 lbs.	\$815
188-09	73-1/4" long, 9 openings, 79 lbs.	\$885
188-11	89-1/4" long, 11 openings, 89 lbs.	\$975

Support Options: S-1, and S-2*

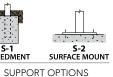
* Add \$100 to unit price for support option S-2.

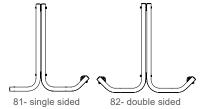
· Mounting hardware included

BIKE RACK 81/82

	<u> </u>	<i>-</i>
SINGLE	-SIDE ENTRY BIKE RACK	
81-50	5' long, 4 openings, 103 lbs.	\$370
DUAL-S	IDE ENTRY BIKE RACK	
82-50	5' long, 8 openings, 118 lbs.	\$415







GRILL 21 & 22

 21-00
 For embedment, 83 lbs.
 \$310

 22-00
 Freestanding, 105 lbs.
 \$430



Item 22-00 Freestanding



GRILL 24

24-00 For embedment, 242 lbs. \$700





BOLLARD 400

400-36 36" high 4" Schedule 40 Steel Bollard, 65 lbs. \$245 400-42 42" high 4" Schedule 40 Steel Bollard, 71 lbs. \$255

Support Options: S-1, S-2, and S-1SL*

* For Bollards with support option S-1SL (ground sleeve supplied w/cap), add \$375 to unit price and 43 lbs. to weight.



BOLLARD 401

401-36-2 36" high Bike Bollard-2 loops, 76 lbs. \$395 42" high Bike Bollard-2 loops, 81 lbs. \$400

Support Options: S-1, S-2, and S-1SL*

* For Bollards with support option S-1SL (ground sleeve supplied w/cap), add \$375 to unit price and 43 lbs. to weight.



BOLLARD 402

402-36 36" high 6" Square Steel Bollard, 114 lbs. \$425 402-42 42" high 6" Square Steel Bollard, 124 lbs. \$435

Support Options: S-1, S-2, and S-1SL*

* For Bollards with support option S-1SL (ground sleeve supplied w/cap), add \$375 to unit price and 43 lbs. to weight.



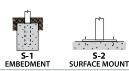
BOLLARD 451

451-36 36" high Round Bollard, 140 lbs. \$995 451-42 42" high Round Bollard, 151 lbs. \$1,015

Support Options: S-1, S-2, and S-1X Secure w/8" pipe* * For Bollards with support option S-1X add \$330 to unit price and 154 lbs. to weight.



Shown in Black





SUPPORT OPTIONS



ASH URN 80

30-00 All-Steel Ash Urn, 51 lbs.

\$455



ASH URN 129

129-00 All-Steel Receptacle/Ash Urn, 47 lbs.

\$800

• Perforated steel body



ASH URN 423

423-00 Ash Urn, 20 lbs.

\$545

- Side mount design
- Fits most tapered DuMor receptacles



ASH URN 23

 23-00D
 Douglas Fir, 38 lbs.
 \$465

 23-00I
 Ipe, 58 lbs.
 \$600

 23-00PL
 Recycled Plastic, 41 lbs.
 \$520




CUSTOM CURVED BENCHES

With decades of experience creating site specific curved and continuous benches, DuMor's custom product department can design benches to virtually any radius your space requires. Contact a DuMor Representative with your bench preference and dimensions and we will design a custom bench for your approval.
















DUMOR CUSTOM PRODUCTS

In addition to our comprehensive selection of standard products, DuMor provides custom design and fabrication options to meet the needs of designers and architects whose requirements aren't always met by off-the-shelf site furnishings. Choose from a variety of high-quality raw materials including wood, steel, and recycled plastic, or customize with plaques and lettering options. DuMor's design flexibility makes creating a custom indoor or outdoor space easy and affordable. You'll see that DuMor's reputation for style and durability is reflected in every custom product. For more information on custom fabrication, please contact your local authorized DuMor representative or call 800-598-4018.










DUMOR CUSTOM PRODUCTS



























DUMOR CUSTOM PRODUCTS













CUSTOM PLAQUES















*DuMor mounts plaques so they are flush with seating surfaces

An attractive and enduring way to show sponsorship of a DuMor bench is with a dedication plaque. DuMor plagues are made of durable etched zinc with a bronze style finish. Zinc plaques are long lasting and offer versatility for etching detailed designs, crisp text, illustrations and photo transfers. DuMor offers plaques in a wide range of sizes and shapes to meet specific needs. Most DuMor products can be fitted to display a dedication plaque; ask a DuMor representative if your chosen product can accommodate a plaque to fit your specifications. Dedication plaques can be used in many ways including, remembrance of a loved one, company logo, town or city name, quotes, sports teams, school name or family name. Given the versatility of DuMor dedication plaques on site furniture, many communities have had great success fully funding both benches and plaques with "Sponsor a Bench" programs which allow people to contribute to the community and place a message on a plaque.

Black and white camera-ready artwork is required for logos or special graphics. (Note: All requests are subject to our review and approval.)

SUSTAINABILITY COMMITMENT

▶ Our Commitment to Sustainability

DuMor recognizes the importance of using recycled material in our entire product line. This reduces solid waste volumes in landfills, helps conserve natural resources and limits the environmental impacts resulting from the extraction of virgin materials.

► Pre- and Post-consumer Recycled Content

We utilize pre- and post-consumer recycled material in all of our products. Pre-consumer material is material diverted from the waste stream during the manufacturing process. Post-consumer material contains waste material generated by households or by commercial, industrial and institutional facilities in their role as end-users of the product, which can no longer be used for its intended purpose. Used milk jugs and old railroad tracks are examples of post-consumer materials used in our products. Please contact your local DuMor representative for details on the pre- and post-consumer recycled content of our products.

▶ Eco-friendly Material Composition

Our product line is composed of three primary materials: steel, recycled plastic and sustainably-harvested wood, all of which possess eco-friendly attributes.

Steel- The majority of steel in our products contains over 80 percent recycled material, most of which is post-consumer. Our primary supplier of steel utilizes the Electric Arc Furnace (EAF) technology, which takes advantage of post-consumer scrap material for major feedstock, unlike blast furnace operations which use mined iron ore as major feedstock.

Recycled Plastic- Many of our products feature the PolyTuf Plastic Lumber product. PolyTuf is manufactured using 100% recycled milk jugs (post-consumer high density polyethylene). We also donate our scrap plastic to the manufacturing of new PolyTuf product, further reducing waste stream volumes. Sustainably-Harvested Wood- We make it a priority to purchase only sustainably-harvested wood derived from stringently-regulated timber source locations, including: California, Oregon, Washington and British Columbia.

► Compatibility with LEED® Rating System

Leadership for Energy and Environmental Design (LEED) is the world's most well-recognized and sought-after green building rating system, created and administered by the United States Green Building Council (USGBC). Achieving LEED certification is contingent upon earning credits, which provide guidelines for the design and construction of high performance, durable, healthful, affordable and environmentally-sound buildings. Many of our products could help design teams earn LEED credits. Please contact your local representative to learn more about how DuMor's products can help your project achieve LEED certification.

^{*}Please contact your local DuMor representative for more details on the eco-friendly attributes of our product line.

MAINTENANCE & CLEANING

The following guidelines can be followed to provide general maintenance and cleaning for DuMor Site Furnishings.

As with any product used in a commercial application, a regular inspection of the product should be conducted. Any loose or missing hardware should be tightened or replaced immediately. If any part of the item is found to show excessive wear or is cracked or broken, the product should be taken out of service until all repairs are made.

All wood components should be inspected for excessive cracks or splits and repaired or replaced as needed. The surface of wood components should be checked for splinters and sanded as required. Discoloration of wood can be treated using a 50/50 mixture of household bleach and water. Mix the solution in a plastic bucket only. Using rubber gloves and a mild bristle brush, apply the mixture and lightly scrub leaving the mixture on the wood for 3 to 4 minutes. Rinse with clean water. Allow the wood to dry. Recoat Douglas Fir with a clear non-toxic, oil-based or water-based preservative. (Ipe has its own natural defenses—it does not need preservative.) If the household bleach solution does not remove the discoloration, it may be caused by a chemical stain (such as iron stain). A saturated solution of oxalic acid (wood bleach) in water will work on such a stain.


All recycled plastic components offered by DuMor are molded 100% polyethylene. For general surface cleaning, scrub the recycled plastic with a plastic bristle brush and a cleaning product such as CLR® or Simple Green®. Rinse with clean water. If the surface has been marked with graffiti, a pressure washer may be used to remove the graffiti. (Power wash boards at a minimum of 12" away with 1,500 PSI.) Severe scratches and carvings into the surface may be hand sanded with a fine grade of sandpaper to remove any sharp edges.

All steel components have been finished with a baked-on polyester powder coating which offers long-lasting protection against acids, salts, and corrosive moisture. Surface cleaning should start when the product is installed, ensuring that construction materials are removed. The frequency of cleaning depends in part on the standard of appearance that is required and also on the need to remove deposits that could cause damage. In harsher environments (such as industrial or marine or those involving pollution or salt spray), more frequent cleaning may be required. All surfaces should be cleaned using warm water, a non-abrasive cleaner such as Simple Green®, and a soft cloth or sponge or a soft bristle brush. If, however, the finish is abraded to the point of exposing the steel or is similarly rusted, lightly sand the surface being careful to remove all rust as well as any loose finish materials. Once this sanding is complete, clean the surface with a solvent such as paint thinner to remove any remaining contaminants which might hinder proper paint adhesion. A zinc primer and top coat of matching color enamel should then be applied over the prepared surface.

All plaques should be cleaned using water, household dish detergent, and a clean cotton cloth. Soft sponges may be used to get into tight corners and small spaces. No brushes or other abrasive materials should ever be used on plaques.

CHARACTERISTICS OF IPE

As an organic product, the color of Ipe can vary from board to board. Unlike plastic or paint where color matching can be controlled, the color of an Ipe board can be dependent on climate, time of harvest, how it was cut and dried, when it was milled and how long it was stored. Ipe wood is quite dense, and as such, is extremely resistant to preservative treatment. Left to nature, the UV sun rays and traditional weathering will change the Ipe to an attractive, consistent light gray. Therefore, Ipe leaving the DuMor facility will not be coated with a preservative. During the graying process as Ipe wood ages, it has a tendency to check as moisture leaves the board. Once the board reaches a stable moisture level, the check will close some as the width of the board shrinks. This has been described as a dynamic process of shrinking where checks appear but dramatically lessen with time. Left uncoated to weather, the US Department of Agriculture and Forestry rates Ipe as "Very resistant to attack by decay, fungi and termites." The USFPL (United States Forest Products Lab) classified Ipe as "Very Durable" (their highest rating). Although we recommend allowing IPE wood to undergo the natural weathering process, should you wish to somewhat maintain the original color, regular maintenance and preservative are required.



Weathered Ipe

NUMERICAL INDEX

MODEL.....PAGE

	11	Bench	57
	17	Receptacle	
	19	Bench	
	21/22	Grill	93
	23	Ash Urn	95
	24	Grill	
	34	Bench	
	35	Bench	
	37	Bench	
TERMS AND CONDITIONS	39	Bench	
Prices are F.O.B. Mifflintown, PA, and	40	Split Recycle 63,	
are subject to change without notice.		Receptacle	
Terms are net 30 days from date of	44	Receptacle	
invoice to those customers with approved	46	•	
credit. All others, check with order. Freight charges are as determined and collected	46 47	Polyethylene Cover	
by the carrier unless DuMor is instructed		Steel Cover	
to prepay and add to the invoice for the	49	Replacement Liner	
merchandise. All products manufactured	51	Bench	
by DuMor are warrantied against defect	56	Bench	
in materials and/or workmanship and	57	Bench	
in accordance with our published	58	Bench	
specifications. In addition to a standard	59	Bench	
one-year warranty on all products, DuMor	70	Receptacle	
also offers a limited 20-year warranty against structural failure of all steel	71	Table	
bench frames, steel bench assemblies,	72	Table	87
table frames, litter receptacle frames,	75	Table	86
and all cast iron bench supports; limited	76	Table	85
5-year warranty against structural failure	77	Table	87
of Douglas Fir, Redwood, and Ipe wood	78	Game Table	83
slats; a limited 10-year warranty against	80	Ash Urn	95
structural failure of recycled plastic; and	81/82	Bike Rack	92
a limited 3-year warranty on bike racks. These warranties cover only those items	83	Bike Rack	90
which have been installed according to	84	Receptacle	64
our detailed instructions and do not cover	87	Receptacle	66
abnormal use or vandalism. Contact your	88	Bench	56
local DuMor representative for details of	89	Receptacle	50
the extended warranty program. DuMor	91	Bench	19
is not responsible for loss or damage	92	Bench	15
of products in transit. Any shortages or	93	Bench	.11
damage should be noted on the freight bill before signing. In the interest of	94	Bench	12
product improvement, DuMor reserves	95	Bench	11
the right to alter product design, material	98	Bench	
selection, or construction without notice.	100	Table	
	101	Table	83
The following benches are protected by	102	Receptacle	
U.S. Patent D526-814: Bench 160, 165,	103	Bench	
168, 169	104	Bench	
The following benches are protected by U.S. Patent D525-809: Bench 164,	105	Bench	
166, 173	106	Bench	
The following benches are protected by	107	Receptacle	
U.S. Patent D632-104: Bench 185, 194	114	Planter	
The following benches are protected by	117	Bench	
U.S. Patent D629-234: Bench 186, 195	118	Bench	
	119	Bench	
	120	Bench	
	120	Del ICI I	23

122

124

125

126

Planter 16

Receptacle.....19

Bike Rack..... 92

Table & Chairs 78

129 Recept./Ash Urn 95 130 Bike Rack 92 131 Bench 58 138 Bench 61 139 Bench 20 143 Bench 20 143 Bench 20 148 Receptacle 21 152 Receptacle 22 156 Table 86 157 Receptacle 65 158 Receptacle 64 159 Planter 17 160 Bench 28 162 Bench 28 162 Bench 29 163 Bench 29 165 Bench 30 166 Bench 30 170 Receptacle 30 182 Receptacle 67 184 Planter 89 185 Bench 30 170 Receptacle 30	MOD	EL PA	GE
130 Bike Rack 92 131 Bench 58 138 Bench 61 139 Bench 61 140 Bench 20 143 Bench 22 144 Bench 20 148 Receptacle 21 152 Receptacle 22 156 Table 86 157 Receptacle 65 158 Receptacle 64 159 Planter 17 160 Bench 28 162 Bench 29 163 Bench 29 165 Bench 30 160 Bench 30 161 Bench 30 162 Bench 30 163 Bench 30 164 Bench 29 165 Bench 30 170 Receptacle 30	129	Recept./Ash Urn	95
131 Bench 58 138 Bench 61 139 Bench 61 140 Bench 20 143 Bench 20 143 Bench 22 144 Bench 20 148 Receptacle 21 152 Receptacle 22 156 Table 86 157 Receptacle 65 158 Receptacle 64 159 Planter 17 160 Bench 28 162 Bench 29 163 Bench 29 165 Bench 31 166 Bench 30 170 Receptacle 30 170 Receptacle 30 182 Receptacle 37 184 Planter 89 185 Bench 35 186 Bench 35	130		92
138 Bench 61 139 Bench 61 140 Bench 20 143 Bench 22 144 Bench 20 148 Receptacle 21 152 Receptacle 22 156 Table 86 157 Receptacle 65 158 Receptacle 64 159 Planter 17 160 Bench 28 162 Bench 29 163 Bench 29 165 Bench 30 160 Bench 30 170 Receptacle 30 170 Receptacle 30 182 Receptacle 67 184 Planter 89 185 Bench 30 170 Receptacle 35 186 Bench 35 186 Bench 35 <trr< td=""><td></td><td></td><td></td></trr<>			
139 Bench 61 140 Bench 20 143 Bench 22 144 Bench 20 148 Receptacle 21 152 Receptacle 22 156 Table 86 157 Receptacle 65 158 Receptacle 64 159 Planter 17 160 Bench 28 162 Bench 29 163 Bench 59 164 Bench 29 165 Bench 31 166 Bench 30 170 Receptacle 30 170 Receptacle 30 182 Receptacle 67 184 Planter 89 185 Bench 35 186 Bench 35 187 Receptacle 35 188 Bike Rack 92	138		61
140 Bench 20 143 Bench 22 144 Bench 20 148 Receptacle 21 152 Receptacle 22 156 Table 86 157 Receptacle 64 159 Planter 17 160 Bench 28 162 Bench 29 163 Bench 59 164 Bench 29 165 Bench 31 166 Bench 30 170 Receptacle 30 170 Receptacle 30 170 Receptacle 67 184 Planter 89 185 Bench 35 186 Bench 35 187 Receptacle 35 188 Bike Rack 92 190 Bench 32 191 Bench 34	139		61
143 Bench 22 144 Bench 20 148 Receptacle 21 152 Receptacle 22 156 Table 86 157 Receptacle 65 158 Receptacle 64 159 Planter 17 160 Bench 28 162 Bench 21 163 Bench 59 164 Bench 29 165 Bench 31 166 Bench 31 166 Bench 30 170 Receptacle 30 170 Receptacle 30 182 Receptacle 67 184 Planter 89 185 Bench 35 186 Bench 35 187 Receptacle 35 188 Bike Rack 92 190 Bench 32 191 Bench 34 195 Bench 34	140		. 20
144 Bench 20 148 Receptacle 21 152 Receptacle 22 156 Table 86 157 Receptacle 65 158 Receptacle 64 159 Planter 17 160 Bench 28 162 Bench 21 163 Bench 29 164 Bench 29 165 Bench 31 166 Bench 30 170 Receptacle 30 170 Receptacle 30 182 Receptacle 67 184 Planter 89 185 Bench 35 186 Bench 35 187 Receptacle 35 188 Bike Rack 92 190 Bench 32 191 Bench 34 195 Bench 34	143		
148 Receptacle 21 152 Receptacle 22 156 Table 86 157 Receptacle 65 158 Receptacle 64 159 Planter 17 160 Bench 28 162 Bench 29 163 Bench 29 165 Bench 31 166 Bench 30 170 Receptacle 30 170 Receptacle 30 182 Receptacle 67 184 Planter 89 185 Bench 35 186 Bench 35 187 Receptacle 35 188 Bike Rack 92 190 Bench 32 191 Bench 33 194 Bench 34 195 Bench 34 196 Receptacle 34	144		20
156 Table 86 157 Receptacle 65 158 Receptacle 64 159 Planter 17 160 Bench 28 162 Bench 29 163 Bench 29 164 Bench 29 165 Bench 31 166 Bench 30 170 Receptacle 30 170 Receptacle 30 182 Receptacle 30 182 Receptacle 67 184 Planter 89 185 Bench 35 186 Bench 35 187 Receptacle 35 188 Bike Rack 92 190 Bench 32 191 Bench 33 194 Bench 34 195 Bench 34 196 Receptacle 34	148		
157 Receptacle 65 158 Receptacle 64 159 Planter 17 160 Bench 28 162 Bench 29 163 Bench 29 164 Bench 29 165 Bench 31 166 Bench 29 169 Bench 30 170 Receptacle 30 182 Receptacle 67 184 Planter 89 185 Bench 35 186 Bench 35 187 Receptacle 35 188 Bike Rack 92 190 Bench 32 191 Bench 33 194 Bench 34 195 Bench 34 195 Bench 34 196 Receptacle 34 197 Bike Rack 91	152	Receptacle	22
158 Receptacle 64 159 Planter 17 160 Bench 28 162 Bench 59 163 Bench 29 165 Bench 31 166 Bench 30 168 Bench 30 170 Receptacle 30 182 Receptacle 67 184 Planter 89 185 Bench 35 186 Bench 35 187 Receptacle 35 188 Bike Rack 92 190 Bench 32 191 Bench 33 194 Bench 34 195 Bench 34 196 Receptacle 34 198 Table 84 199 Bike Rack 91 200/300 Series 72 270 Bench 40	156	Table	86
159 Planter 17 160 Bench 28 162 Bench 21 163 Bench 59 164 Bench 29 165 Bench 31 166 Bench 29 169 Bench 30 170 Receptacle 67 184 Planter 89 185 Bench 35 186 Bench 35 187 Receptacle 35 188 Bike Rack 92 190 Bench 32 191 Bench 33 194 Bench 34 195 Bench 34 196 Receptacle 34 198 Table 84 199 Bike Rack 91 200/300 Series 72 270 Bench 40 271 Bench 41 <td< td=""><td>157</td><td>Receptacle</td><td>65</td></td<>	157	Receptacle	65
160 Bench 28 162 Bench 21 163 Bench 59 164 Bench 29 165 Bench 31 166 Bench 29 169 Bench 30 170 Receptacle 67 184 Planter 89 185 Bench 35 186 Bench 35 187 Receptacle 35 188 Bike Rack 92 190 Bench 32 191 Bench 34 195 Bench 34 195 Bench 34 196 Receptacle 34 197 Bike Rack 91 200/300 Series 72 270 Bench 40 271 Bench 41 272 Receptacle 41 275 Bench 45 277	158	Receptacle	64
162 Bench 21 163 Bench 59 164 Bench 29 165 Bench 31 166 Bench 30 168 Bench 30 170 Receptacle 30 182 Receptacle 67 184 Planter 89 185 Bench 35 186 Bench 35 187 Receptacle 35 188 Bike Rack 92 190 Bench 32 191 Bench 34 195 Bench 34 195 Bench 34 196 Receptacle 34 198 Table 84 199 Bike Rack 91 200/300 Series 72 270 Bench 40 271 Bench 41 272 Receptacle 41	159	Planter	17
163 Bench 59 164 Bench 29 165 Bench 31 166 Bench 30 168 Bench 30 170 Receptacle 67 184 Planter 89 185 Bench 35 186 Bench 35 187 Receptacle 35 188 Bike Rack 92 190 Bench 32 191 Bench 33 194 Bench 34 195 Bench 34 195 Bench 34 196 Receptacle 34 197 Bike Rack 91 200/300 Series 72 270 Bench 40 271 Bench 41 272 Receptacle 41 275 Bench 45 277 Bench 45 278	160	Bench	28
164 Bench 29 165 Bench 31 166 Bench 31 168 Bench 29 169 Bench 30 170 Receptacle 67 184 Planter 89 185 Bench 35 186 Bench 35 187 Receptacle 35 188 Bike Rack 92 190 Bench 32 191 Bench 34 195 Bench 34 195 Bench 34 196 Receptacle 34 198 Table 84 199 Bike Rack 91 200/300 Series 72 270 Bench 40 271 Bench 41 272 Receptacle 41 275 Bench 45 277 Bench 45 279	162	Bench	21
165 Bench 31 166 Bench 39 169 Bench 30 170 Receptacle 30 182 Receptacle 67 184 Planter 89 185 Bench 35 186 Bench 35 187 Receptacle 35 188 Bike Rack 92 190 Bench 32 191 Bench 34 195 Bench 34 195 Bench 34 196 Receptacle 34 197 Bike Rack 91 200/300 Series 72 270 Bench 40 271 Bench 41 272 Receptacle 41 275 Bench 45 277 Bench 45 278 Bench 25 283 Bench 25 284	163	Bench	. 59
166 Bench 31 168 Bench 29 169 Bench 30 170 Receptacle 30 182 Receptacle 67 184 Planter 89 185 Bench 35 186 Bench 35 187 Receptacle 35 188 Bike Rack 92 190 Bench 32 191 Bench 34 195 Bench 34 195 Bench 34 196 Receptacle 34 198 Table 84 199 Bike Rack 91 200/300 Series 72 270 Bench 40 271 Bench 40 271 Bench 41 272 Receptacle 41 275 Bench 45 277 Bench 45	164	Bench	29
168 Bench 29 169 Bench 30 170 Receptacle 30 182 Receptacle 67 184 Planter 89 185 Bench 35 186 Bench 35 187 Receptacle 35 188 Bike Rack 92 190 Bench 32 191 Bench 34 195 Bench 34 195 Bench 34 196 Receptacle 34 198 Table 84 199 Bike Rack 91 200/300 Series 72 270 Bench 40 271 Bench 41 272 Receptacle 41 275 Bench 45 277 Bench 45 278 Bench 45 279 Bench 25	165	Bench	31
169 Bench 30 170 Receptacle 30 182 Receptacle 67 184 Planter 89 185 Bench 35 186 Bench 35 187 Receptacle 35 188 Bike Rack 92 190 Bench 32 191 Bench 34 195 Bench 34 195 Bench 34 196 Receptacle 34 198 Table 84 199 Bike Rack 91 200/300 Series 72 270 Bench 40 271 Bench 40 271 Bench 41 272 Receptacle 41 275 Bench 45 277 Bench 45 278 Bench 25 283 Bench 25	166	Bench	31
170 Receptacle 30 182 Receptacle 67 184 Planter 89 185 Bench 35 186 Bench 35 187 Receptacle 35 188 Bike Rack 92 190 Bench 32 191 Bench 34 195 Bench 34 195 Bench 34 196 Receptacle 34 198 Table 84 199 Bike Rack 91 200/300 Series 72 270 Bench 40 271 Bench 41 272 Receptacle 41 275 Bench 45 277 Bench 45 278 Bench 45 279 Bench 25 283 Bench 25 284 Bench 27	168	Bench	29
182 Receptacle 67 184 Planter 89 185 Bench 35 186 Bench 35 187 Receptacle 35 188 Bike Rack 92 190 Bench 32 191 Bench 34 195 Bench 34 195 Bench 34 196 Receptacle 34 198 Table 84 199 Bike Rack 91 200/300 Series 72 270 Bench 40 271 Bench 40 271 Bench 41 272 Receptacle 41 275 Bench 45 277 Bench 45 278 Bench 25 283 Bench 25 284 Bench 27 285 Bench 27	169	Bench	. 30
184 Planter 89 185 Bench 35 186 Bench 35 187 Receptacle 35 188 Bike Rack 92 190 Bench 32 191 Bench 34 195 Bench 34 196 Receptacle 34 197 Bike Rack 91 200/300 Series 72 270 Bench 40 271 Bench 41 272 Receptacle 41 275 Bench 45 277 Bench 45 278 Bench 45 279 Bench 45 279 Bench 25 283 Bench 25 284 Bench 27 285 Bench 27 286 Receptacle 68 287 Receptacle 68	170	Receptacle	30
185 Bench 35 186 Bench 35 187 Receptacle 35 188 Bike Rack 92 190 Bench 32 191 Bench 34 195 Bench 34 195 Bench 34 196 Receptacle 34 198 Table 84 199 Bike Rack 91 200/300 Series 72 270 Bench 40 271 Bench 41 272 Receptacle 41 275 Bench 45 276 Bench 45 277 Bench 45 278 Bench 45 279 Bench 25 283 Bench 25 284 Bench 27 285 Bench 27 286 Receptacle 68 <t< td=""><td>182</td><td>Receptacle</td><td>. 67</td></t<>	182	Receptacle	. 67
186 Bench 35 187 Receptacle 35 188 Bike Rack 92 190 Bench 32 191 Bench 34 195 Bench 34 196 Receptacle 34 198 Table 84 199 Bike Rack 91 200/300 Series 72 270 Bench 40 271 Bench 41 272 Receptacle 41 275 Bench 45 277 Bench 45 278 Bench 45 279 Bench 45 279 Bench 25 283 Bench 25 284 Bench 27 285 Bench 27 286 Receptacle 68 287 Receptacle 68 290 Bike Rack 90	184	Planter	. 89
187 Receptacle 35 188 Bike Rack 92 190 Bench 32 191 Bench 34 195 Bench 34 196 Receptacle 34 198 Table 84 199 Bike Rack 91 200/300 Series 72 270 Bench 40 271 Bench 41 272 Receptacle 41 275 Bench 45 277 Bench 45 278 Bench 45 279 Bench 45 279 Bench 25 283 Bench 25 284 Bench 27 285 Bench 27 286 Receptacle 68 287 Receptacle 68 290 Bike Rack 90 291 Bike Rack 91 29	185	Bench	. 35
188 Bike Rack 92 190 Bench 32 191 Bench 34 195 Bench 34 196 Receptacle 34 198 Table 84 199 Bike Rack 91 200/300 Series 72 270 Bench 40 271 Bench 41 272 Receptacle 41 275 Bench 45 277 Bench 45 278 Bench 45 279 Bench 45 282 Bench 25 283 Bench 25 284 Bench 27 285 Bench 27 286 Receptacle 68 287 Receptacle 68 290 Bike Rack 90 291 Bike Rack 91 293 Bike Rack 91 <tr< td=""><td>186</td><td>Bench</td><td>. 35</td></tr<>	186	Bench	. 35
190 Bench 32 191 Bench 33 194 Bench 34 195 Bench 34 196 Receptacle 34 198 Table 84 199 Bike Rack 91 200/300 Series 72 270 Bench 40 271 Bench 41 272 Receptacle 41 275 Bench 45 277 Bench 45 278 Bench 45 279 Bench 25 283 Bench 25 284 Bench 27 285 Bench 27 286 Receptacle 68 287 Receptacle 68 290 Bike Rack 90 291 Bike Rack 91 293 Bike Rack 91 294 Table 82	187	Receptacle	. 35
191 Bench 33 194 Bench 34 195 Bench 34 196 Receptacle 34 198 Table 84 199 Bike Rack 91 200/300 Series 72 270 Bench 40 271 Bench 41 272 Receptacle 41 275 Bench 45 277 Bench 45 278 Bench 45 279 Bench 45 282 Bench 25 283 Bench 25 284 Bench 27 285 Bench 27 286 Receptacle 68 290 Bike Rack 90 291 Bike Rack 90 292 Bike Rack 91 293 Bike Rack 91 294 Table 82		Bike Rack	. 92
194 Bench 34 195 Bench 34 196 Receptacle 34 198 Table 84 199 Bike Rack 91 200/300 Series 72 270 Bench 40 271 Bench 41 272 Receptacle 41 275 Bench 45 277 Bench 45 278 Bench 45 279 Bench 45 282 Bench 25 283 Bench 25 284 Bench 27 285 Bench 27 286 Receptacle 68 290 Bike Rack 90 291 Bike Rack 90 292 Bike Rack 91 293 Bike Rack 91 294 Table 82	190		
195 Bench 34 196 Receptacle 34 198 Table 84 199 Bike Rack 91 200/300 Series 72 270 Bench 40 271 Bench 41 272 Receptacle 41 275 Bench 45 277 Bench 45 278 Bench 45 279 Bench 25 283 Bench 25 284 Bench 27 285 Bench 27 286 Receptacle 68 290 Bike Rack 90 291 Bike Rack 90 292 Bike Rack 91 293 Bike Rack 91 294 Table 82	191		
196 Receptacle 34 198 Table 84 199 Bike Rack 91 200/300 Series 72 270 Bench 40 271 Bench 41 272 Receptacle 41 275 Bench 45 276 Bench 45 277 Bench 45 278 Bench 45 279 Bench 25 283 Bench 25 284 Bench 27 285 Bench 27 286 Receptacle 68 290 Bike Rack 90 291 Bike Rack 91 293 Bike Rack 91 294 Table 82		Bench	. 34
198 Table 84 199 Bike Rack 91 200/300 Series 72 270 Bench 40 271 Bench 41 272 Receptacle 41 275 Bench 45 277 Bench 45 278 Bench 45 279 Bench 25 283 Bench 25 284 Bench 27 285 Bench 27 286 Receptacle 68 290 Bike Rack 90 291 Bike Rack 90 292 Bike Rack 91 293 Bike Rack 91 294 Table 82			
199 Bike Rack 91 200/300 Series 72 270 Bench 40 271 Bench 41 272 Receptacle 41 275 Bench 45 277 Bench 45 278 Bench 45 279 Bench 45 282 Bench 25 283 Bench 25 284 Bench 27 285 Bench 27 286 Receptacle 68 287 Receptacle 68 290 Bike Rack 90 291 Bike Rack 90 292 Bike Rack 91 293 Bike Rack 91 294 Table 82		•	
200/300 Series 72 270 Bench 40 271 Bench 41 272 Receptacle 41 275 Bench 44 276 Bench 45 277 Bench 45 278 Bench 45 279 Bench 45 282 Bench 25 283 Bench 25 284 Bench 27 285 Bench 27 286 Receptacle 68 290 Bike Rack 90 291 Bike Rack 90 292 Bike Rack 91 293 Bike Rack 91 294 Table 82			
270 Bench			
271 Bench			
272 Receptacle 41 275 Bench 44 276 Bench 45 277 Bench 45 278 Bench 45 279 Bench 25 282 Bench 25 283 Bench 27 285 Bench 27 286 Receptacle 68 287 Receptacle 68 290 Bike Rack 90 291 Bike Rack 91 292 Bike Rack 91 293 Bike Rack 91 294 Table 82	270		
275 Bench 44 276 Bench 45 277 Bench 45 278 Bench 45 279 Bench 25 282 Bench 25 283 Bench 27 285 Bench 27 286 Receptacle 68 287 Receptacle 68 290 Bike Rack 90 291 Bike Rack 91 293 Bike Rack 91 294 Table 82			
276 Bench 45 277 Bench 45 278 Bench 45 279 Bench 25 282 Bench 25 283 Bench 27 285 Bench 27 286 Receptacle 68 287 Receptacle 68 290 Bike Rack 90 291 Bike Rack 91 293 Bike Rack 91 294 Table 82			
277 Bench 45 278 Bench 45 279 Bench 25 282 Bench 25 283 Bench 27 285 Bench 27 286 Receptacle 68 287 Receptacle 68 290 Bike Rack 90 291 Bike Rack 91 293 Bike Rack 91 294 Table 82			
278 Bench 45 279 Bench 45 282 Bench 25 283 Bench 27 284 Bench 27 285 Bench 27 286 Receptacle 68 287 Receptacle 68 290 Bike Rack 90 291 Bike Rack 91 293 Bike Rack 91 294 Table 82			
279 Bench 45 282 Bench 25 283 Bench 27 284 Bench 27 285 Bench 27 286 Receptacle 68 287 Receptacle 68 290 Bike Rack 90 291 Bike Rack 90 292 Bike Rack 91 293 Bike Rack 91 294 Table 82			
282 Bench 25 283 Bench 27 284 Bench 27 285 Bench 27 286 Receptacle 68 287 Receptacle 68 290 Bike Rack 90 291 Bike Rack 90 292 Bike Rack 91 293 Bike Rack 91 294 Table 82			
283 Bench			
284 Bench			
285 Bench 27 286 Receptacle 68 287 Receptacle 68 290 Bike Rack 90 291 Bike Rack 90 292 Bike Rack 91 293 Bike Rack 91 294 Table 82			
286 Receptacle 68 287 Receptacle 68 290 Bike Rack 90 291 Bike Rack 90 292 Bike Rack 91 293 Bike Rack 91 294 Table 82			
287 Receptacle 68 290 Bike Rack 90 291 Bike Rack 90 292 Bike Rack 91 293 Bike Rack 91 294 Table 82			
290 Bike Rack			
291 Bike Rack			
292 Bike Rack			
293 Bike Rack			
294 Table 82			

296 Table 79

MODE	L PAGE
297	Table 79
298	Table 81
299	Table 80
	02 Bollards 94
	Ash Urn95
429	Receptacle33
431	Planter 89
432	Receptacle67
434	Receptacle70
435	Receptacle70
436	Receptacle69
437	Receptacle69
438	Receptacle65
440	Planter 88
441	Planter 88
443	Table 16
446	Bench24
447	Bench26
448	Table 84
451	Bollard94
460	Bench51
461	Bench51
463	Table 53
464	Table 52
465	Receptacle53
466	Bike Rack 52
470	Bench48
471	Bench49
472	Bench46
473	Bench47
474	Receptacle47
475	Table Set 49
480	Chair 78
481	Chair 77
482	Table77
483	Chair 76
484	Table76
490	Bench6
491	Bench 7
492	Bench7
493	Bench8
494	Bench9
495	Bench9
496	Bench10
497	Bench10
498	Bench10
500	Bench42
501	Bench43
502	Receptacle43
505	Bench37
506	Bench38
507	Bench39
Custon	Curved Benches .96,97
Custom Fabrication 98-101	
Custom Plaques 102	
Finishes/Color2	
Maintenance 104	

YOUR DUMOR CONSULTANT IS:



DuMor, Inc. Mifflintown, PA 17059-0142

Phone: 717-436-2106 Toll-Free: 800-598-4018 Fax: 717-436-9839 sales@dumor.com

DUMOR.COM