
HAVER & BOECKER



HYDRO-CLEAN® HIGH-PRESSURE WASHING SYSTEM



HYDRO-CLEAN MINERAL PROCESSING TECHNOLOGY





Before: sticky, raw material with adhering fine content and agglomerates



After: cleanly washed product

HYDRO-CLEAN

The Hydro-Clean high-pressure washing system effectively cleans deleterious material from aggregates and minerals while reducing water consumption by as much as 75 percent and energy costs by up to 15 percent over traditional washing systems.

HYDRO-CLEAN APPLICATIONS

The Hydro-Clean washing system increases the proportion of usable product, reducing the operating costs and increasing profit.

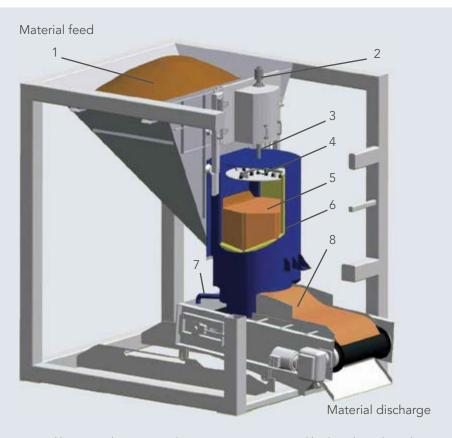
Areas of application

- Mining
- Industrial minerals
- Reclamation of building materials
- Recycling
- Exploration

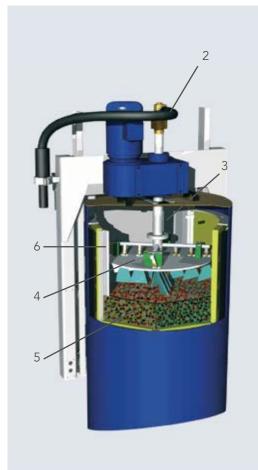




HYDRO-CLEAN MATERIAL CLEANLINESS



- 1. Feed hopper with raw material.
- 2. Rotary feedthrough for high-pressure water pipe.
- 3. Rotor drive shaft.
- 4. Washing rotor with high-pressure nozzles.
- 5. Material bed inside washing drum.
- 6. Polyurethane filter panel for waste water discharge.
- 7. Separate drain pipe for waste water.
- 8. Discharge belt.



Washing drum in detail

HYDRO-CLEAN Schematic drawing with one washing rotor

UP TO 75%

LESS WATER CIRCULATION

HYDRO-CLEAN PROCESS

HOW IT WORKS

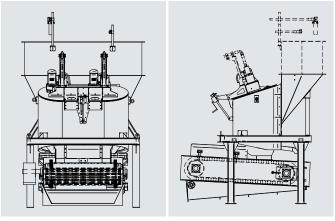
The Hydro-Clean processes as much as 400 tons per hour, removing impurities from deep crevices and pores on stones – areas traditional washing methods can't access. This helps get the most sellable material, reducing an operation's waste pile and increasing overall profits. Here is how it works:

- 1. The Hydro-Clean takes feed material as large as six inches (150 millimeters) into its vertical drum.
- 2. The system employs high-pressure nozzles, rotating at 90 rpm, to spray as much as 90 percent recycled water on the material with pressures as high as 2,000 psi (140 bars).
- 3. The water turns over the raw material, covering all angles and penetrating the deep pores and crevices. It effectively removes silt and clay particles as small as 63 microns from mineral mixtures. The adhering minerals and agglomerates are exposed, and the fine content is dispersed and separated with the waste water.
- 4. Washed particles are transported from the drum via the discharge belt to the rinse screen to remove the last of the disagglomerated particles and for classification.

Models

The Hydro-Clean comes in three models that process 18 to 400 tons per hour, depending on the model and application.

- HYDRO-CLEAN 350
- HYDRO-CLEAN 1000
- HYDRO-CLEAN 2000



HYDRO-CLEAN 2000 with two washing rotors





Washing rotor with rotating high-pressure water jets

HYDRO-CLEAN COMPACT SYSTEM DESIGN



System technology: 1 Classifying screen - 2 HYDRO-CLEAN - 3 Bucket wheel

COMPACT

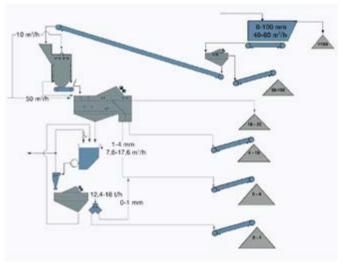
SYSTEM DESIGN

Due to its compact size and weight, overall operating and structural costs are considerably lower with the Hydro-Clean compared to traditional washing systems – which also require more equipment and a greater footprint. With a Hydro-Clean unit, the producer only needs an additional wash screen for the Hydro-Clean discharged material.

HYDRO-CLEAN FEATURES & BENEFITS

Features and Benefits

- Takes feed material as large as 6 inches (150 millimeters), while processing as much as 400 tons per hour.
- High-pressure nozzles rotate at 90 rpm at pressures as high as 2,000 psi (140 bars).
- Removes silt and clay particles as small as 63 microns.
- Minimal water consumption ranging from 27 to 211 gpm.
- Sensors detect the end of each washing cycle to limit wear to the machine from unnecessary use.
- Simplified maintenance with wear-parts easily accessible through the drum-lid.



Schematic diagram of the washing process

Applications

- Sand and gravel processing
- Limestone
- Slag
- Lightweight aggregate
- Platinum
- Alluvial gold extraction
- Track ballast processing
- Diamond processing
- Bauxite processing
- Gypsum/anhydrite processing



HYDRO-CLEAN Mobile Test Plant is available for on-site washing demonstrations. Contact us today to book a test or demonstration.

AUSTRALIA

+61 8 6240 6900 info@haveraustralia.com.au www.haveraustralia.com.au

GERMANY

+49 (0) 251 9793-0 info@haverniagara.com www.haverniagara.com

BRAZIL

Equipment: +55 (19) 3879-9100 Screen Media: +55 (31) 3661-1371 Service: +55 (31) 3661-3508 info@haverbrasil.com.br www.haverbrasil.com.br

MEXICO

+52 (55) 5566-9964 haverhbm@havermexicana.com.mx www.havermexicana.com.mx

CANADA

Alberta: +1 780-447-1528 British Columbia: +1 778-775-1515 Ontario: +1 800-325-5993 info@havercanada.com www.havercanada.com

SOUTH AFRICA

+27 (0) 11 794 3841 info@haversouthernafrica.co.za www.haversouthernafrica.co.za

CHILE

+56 (2) 2307-0440 haverandina@haverandina.cl www.haverandina.cl

USA

+1 770-760-1130 info@haverusa.com www.haverusa.com