

# IM-240NE / IM-240WNE CUBE ICE MAKER

# **Product Description**

The IM-240NE (air cooled) and IM-240WNE (water cooled) are the largest self contained cube ice machines. These models maintain low levels of water- and energy consumption.



- A closed water circuit offers the ultimate contamination protection, by reducing the number of points at which impurities can enter the ice making process.
- Hoshizaki ice makers are micro computer controlled, controlling the ice making process to perform at its best under varying circumstances, without having to make physical adjustments.
- A stainless steel exterior with integrated door handles provides a hygienic and high quality finish.
- Foam injected polyurethane for insulation (HFC free), helps preserve the quality and consistency of the ice produced, reducing the number of production cycles.
- An easily cleanable air filter allows end users to carry out a routine cleaning schedule, extending product life expectancy and reducing the frequency and costs of maintenance call-outs.
- Removable door gaskets help prevent any heat and contamination from entering the bin as well as making your Hoshizaki product easy to clean and maintain.

## Available Models

- IM-240NE (Air Cooled)
- IM-240NE-23 (Air Cooled)
- IM-240WNE (Water Cooled)
- IM-240NE-21 (Air Cooled)
- IM-240WNE-23 (Water Cooled)

## Ice Cubes

Model	Size	Shape	
IM-240NE/WNE	Large (Standard) 28 x 28 x 32 mm	$\bigcirc$	
IM-240NE-23	Medium / Large (23) 28 x 28 x 23 mm		

#### Bins

Model	Type of Bin	Max. Bin Capacity
IM-240NE	Self contained	110kg
IM-240WNE	Self contained	110kg

## Production

Model	Ice Production per 24h (Dimple Size)	Temperature	Ice Production per Cycle	Water Consumption per 24h *
IM-240NE	Approx. 240kg (15mm) / 230kg (5mm) Approx. 230kg (15mm) / 210kg (5mm) Approx. 210kg (15mm) / 195kg (5mm)	AT.10°C, WT.10°C AT.21°C, WT.15°C AT.32°C, WT.21°C	Approx. 3,2kg / 140pcs	Approx. 0,76m <sup>3</sup> Approx. 0,36m <sup>3</sup> Approx. 0,34m <sup>3</sup>
IM-240WNE	Approx. 240kg (15mm) / 230kg (5mm) Approx. 225kg (15mm) / 215kg (5mm) Approx. 215kg (15mm) / 205kg (5mm)	AT.10°C, WT.10°C AT.21°C, WT.15°C AT.32°C, WT.21°C	Approx. 3,2kg / 140 pcs	Approx. 0,76m <sup>3</sup> Approx. 0,37m <sup>3</sup> Approx. 0,36m <sup>3</sup>

\*) for ice making purposes only

#### Two year warranty


For more information visit our website at www.hoshizaki-europe.com Hoshizaki Europe B.V. retains the right to change products and their specifications without prior notice.

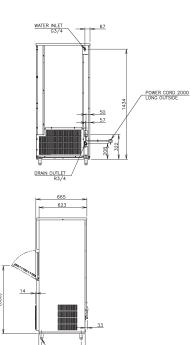






# IM-240NE / IM-240WNE CUBE ICE MAKER



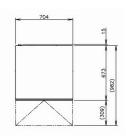



52

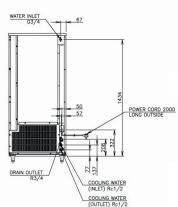
AJUSTABLE LEGS (ACCESSORIES)

37









Specification	IM-240NE (Air Cooled)	IM-240WNE (Water Cooled)
AC Supply Voltage	1 Phase 220-240V 50Hz	1 Phase 220-240V 50Hz
Amperage (AT.32°C, WT.21°C)	6,6A	6,3A
Electric Consumption (AT.32°C, WT.21°C)	1320W	1300W
Exterior	Stainless Steel, Galvanized Steel (Rear)	Stainless Steel, Galvanized Steel (Rear)
Insulation	Polyurethane Foam	Polyurethane Foam
Insulation Foam Blowing Agent	Water Blown	Water Blown
Connections-Electric	X-Type Con. (with CONT. Plug or UK Plug)	X-Type Con. (with CONT. Plug or UK Plug)
Connections-Water Supply	Inlet 3/4" (connected at rear side)	Inlet G3/4" (connected at rear side)
Connections-Drain	Outlet 3/4" (connected at rear side)	Outlet G3/4" (connected at rear side)
Ice Making System	Closed Cell type	Closed Cell Type
Condenser	Air-cooled, Fin and Tube type	Water-cooled, Tube and Tube type
Heat Rejection (AT.32°C, WT.21°C)	2870W	2850W
Refrigerant Control	Thermostatic Expansion Valve	Thermostatic Expansion Valve
Refrigerant Charge	R404A	R404A
Ice Making Control System	Thermistor, Timer	Thermistor, Timer
Bin Control System	Microswitch with Time Delay Board	Microswitch with Time Delay Board
Electrical Protection	Class I Appliance, 5A Fuse	Class I Appliance, 5A Fuse
Compressor Protection	Auto-reset Overload Protector	Auto- reset Overload Protector
Ice Maker Protection	Interlock by Controller Board	Interlock by Controller Board
Dimensions Product excl. Packaging	704 x 665 x 1510 (W x D x H, mm)	704 x 665 x 1510 (W x D x H, mm)
Dimensions Product incl. Packaging	840 x 785 x 1695 (W x D x H, mm)	840 x 785x 1695 (W x D x H, mm)
Weight Gross / Net	122 kg / 111 kg	131 kg / 120 kg

Operation Requirements	
Ambient Temperature	1 - 40°C
Water Supply Temperature	5 - 35°C
Water Supply Pressure	0,7-7,8 bar (0,07-0,78MPa)
Voltage Range	Rated Voltage ± 6%

For more information please contact your local sales office:

Hoshizaki Belgium: Hoshizaki Deutschland: Hoshizaki France: Hoshizaki Iberia: Hoshizaki Middle East: info@hoshizaki.be info@hoshizaki.de info@hoshizaki.fr info@hoshizaki.es sales@hoshizaki.ae

Accessories Scoop Leg Installation Kit

> Hoshizaki Nederland: Hoshizaki United Kingdom: Other countries:

sales@hoshizaki.nl uksales@hoshizaki.co.uk sales@hoshizaki.nl

www.hoshizaki-europe.com