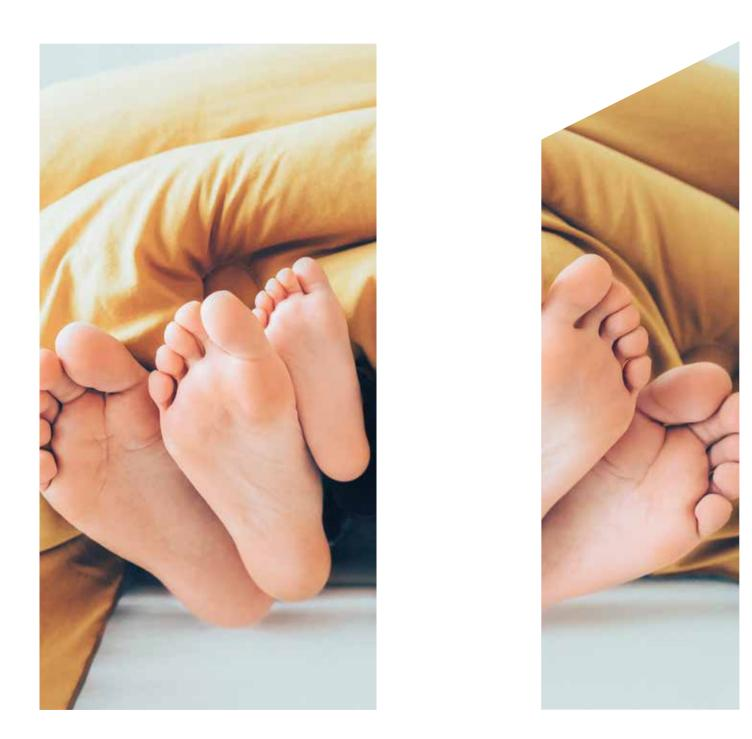



MORE THAN A DOOR





Window Doors Glazed Extensions





MORE THAN A DOOR

Our doors are chosen by homeowners who appreciate exceptional craftsmanship, timeless elegance and built-to-last quality. They quickly discover that all this good stuff means plenty more.

A quieter, warmer and stylish home. A more relaxed, peaceful and secure life.

CONTENTS

06-11	Energy efficiency benefits
12-19	Security features

20-27 Colour choices

TRADITIONAL DOORS 30-55 Traditional Collection


30-55	Iraditional Collection
46-50	Accessible Doors
52-53	Stable Doors
54-55	French Doors
56-59	Rose Gold Collection

CONTEMPORARY DOORS

60-73	Contemporary Collection
74-81	Silka Collection
82-87	Modo Collection
88-89	Coloro Collection

ACCESSORIES

90-109	Door Furniture Styles				
110	Threshold Options				
111	Backing Glass Options				






Quiet storms and cosy toes.

Close our doors and the world outside disappears. Triple glazing keeps the noise down, while virtually airtight seals keep the heat in. No thrum from lashing rain or whistling, swirling wind. Door closed. Coat off. Now you're home.



Our doors are at their best when the weather is at its worst. For all you know, it could be blowing a gale outside, lashing rain or hailstones. Maybe all three at once. But you can't hear the wind's howl or feel the temperature drop. That's because you have an Apeer front door. Triple glazed, double rebated and twice the thickness of most others, it effortlessly keeps mother nature's wildest tantrums at bay.





A DECISION TO PLEASE BOTH HEAD AND HEART

Having one of the world's most energy efficient doors is a smart decision for wise heads. But it's the way it repels the blatter of rain and silences the wind's howl that warms the heart. Fingers and toes too.





VIRTUALLY AIRTIGHT

Our double sealed rebate is virtually airtight by creating an internal secondary seal.





EXTRA INSULATION

Along with our 70mm super-strong, highly insulating polyurethane core, glass elements are triple glazed for extra insulation. We can even gas-fill them for improved thermal performance.

Glazed units are also available with Low E glass and can be gas filled to offer improved thermal performance. *Low E glass is only available in clear.



Good for the planet. Even better for your wallet.

Sealing heat in while keeping cold out, they are **A-Rated** by independent testers and far exceed the industry benchmark. By keeping more heat in your home, you'll keep more cash in your wallet.







You're in safe hands.

We've thought of everything that can go wrong with your door. Then made sure it won't. From police-approved locks to rhino-resistant frames, you're in safe hands.



A great night's sleep.

Rest easy - our doors are as secure as they come. Good to know, whether you're tucked up at home or away for the night.

Every Apeer door comes with a multi-point locking system as well as a super-strong, highly insulating polyurethane core that far exceeds all Police-approved security standards.



Strength from within.

Inside every Apeer 70mm door there's a superstrong steel and metal reinforcing that forms part of the highly insulating polyurethane core. And with a vertical steel bar running top to bottom along the inside edge, our doors far exceed Police-approved security standards.




Extremely strong vertical steel reinforcing bar adds rigidity and security.










We've got your back. And your front.

Install an Apeer door and you'll have the weight of our entire design team and security specialists protecting you and your home from intruders. Our doors comfortably exceed all industry standard impact and cut-through tests.

Secured by Design doors must be ordered with laminated glass.





Extremely strong vertical steel reinforcing bar in our doors adds rigidity and security.



A strong coupling bar adds strength and stability.

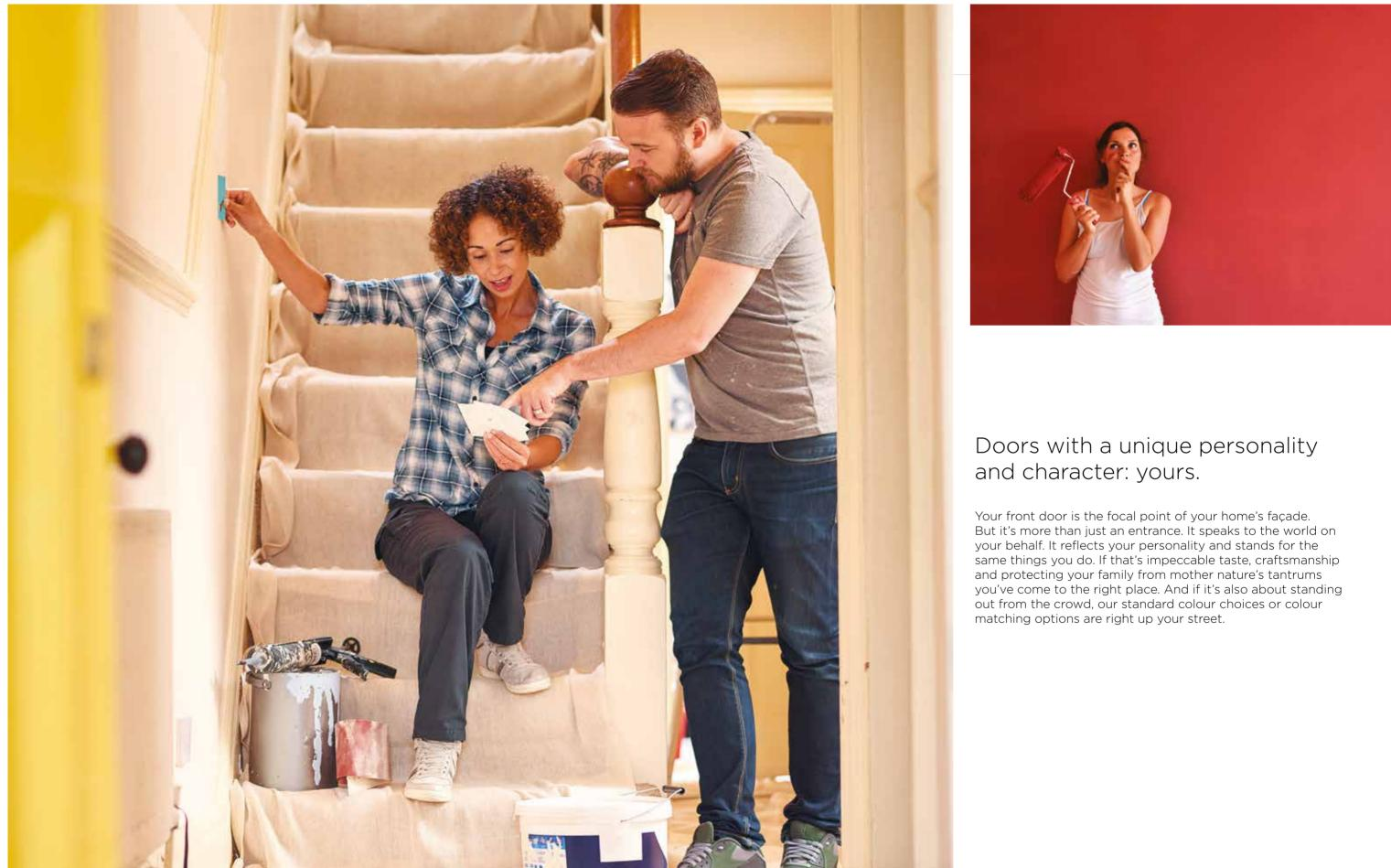




In order to ensure the best quality accessories are used on Apeer doors, New World reserves the right to replace any of the above options as required. Hardware comes with manufacturer's warranty. Please note the high level automatic lock is not suitable for all users and we recommend you check with your supplier before final order sign off.

Hardened steel hinge bolts make it virtually impossible to force open our doors or lift them off their hinges.

Police-approved lock cylinders are anti-drill, anti-bump, anti-pick and anti-snap.



Perfectly yours. You pick the colour, we match it.







Express your individuality with a virtually infinite combination of door styles, colours, glazing and accessories. Our manufacturing process enables you to match your door to most colours. Simply bring along a RAL or BS colour reference and we'll match it.













LOVE ELEPHANTS?

We can colour match to your favourite animal even if it's an elephant.

Metallic Colours are not available. There is an extra charge for Premium and RAL/BS colours. We may not be able to match all RAL/BS colours.

Effortless, paint-less maintenance.

Check out our standard and premium colour palettes.

Standard	Standard	Standard	Standard	Standard	Standard
Apeer Black 2	Anthracite Grey	Light Grey	White	Halo Foiled White	Apeer Cream 2
(Renolit Exofol MX 49116-101100)	(Renolit 49122-011)	(Renolit 725105/167 - MXS0067	(Halo System 10 Rustique 2 Smooth Frame Finish)	(Halo System 10 Rustique 2 Renolit Exofol PX 02.20.91.000001-116801 Grained Frame Finish)	(Renolit Exofol PX 46835-101100)
Standard	Standard	Standard	Standard	Standard	Standard
Oak	Rosewood	Dark Green	Chartwell Green	Steel Blue	Dark Red
(Cova 49158-011)	(Cova 49186-011 Piedmont A)	(Renolit 6125-05-167)	(Renolit 49246 - 101100)	(Renolit 5150-05-167)	(Renolit 3081-05-167)
Standard	Premium	Premium	Premium	Premium	Premium
Burgundy	Traffic Yellow	Traffic Purple	Light Blue	Porcelain Blue	Pale Lilac
(Renolit 3005-05-167)	(RAL 1023)	(RAL 4006)	(RAL 5012)	(BS20C33)	(B\$24C33)
Premium	Premium	Premium	Premium	Premium	Premium
Green Mist	Turquoise Blue	Traffic Red	Orchid Pink	Light Pink	Antique Pink
(BS12B17)	(RAL 6033)	(RAL 3020)	(BS04C33)	(RAL 3015)	(RAL 3014)


Every effort has been made to reproduce the colour of our Apeer doors and the coloured film in the decorative glass designs. However, printing constraints will give rise to some colour deviation. For exact colour matching please request a colour sample from your approved supplier before purchase. Please note the grain on the GRP Apeer door does not replicate the grain on the frame as it is a PVC foil. The grain and colour on the Oak and Rosewood doors are not an exact match to the Oak and Rosewood PVC frames.

LOW MAINTENANCE

We don't brush on our paint. It's sprayed, bonded and sealed onto each door, meaning it won't crack, peel or flake. Ever.

Metallic Colours are not available. There is an extra charge for Premium and RAL/BS colours. We may not be able to match all RAL/BS colours.

Agate Grey is part of our standard colour range.



(RAL 4010)

(RAL 4003)



Free with every Apeer door: an extra day's holiday each year.

Apeer doors come in an infinite range of colours. If one of our 27 hues isn't exactly what you're looking for, give us a RAL or BS code and we'll try our best to match it. We can even give you different colours for the external and internal sides.

And that's not even the best bit. Although our doors look like natural wood, they're made from a robust composite material. The colour is hard-wearing and low maintenance so you'll never have to strip, sand or paint them. Ever. Meaning you get extra time off each year - that rare sunny day you'd normally spend refurbishing your flaky, peeling door.

Doors that sound as good as they look.

The solid 'thwump' when you close an Apeer door sounds like no other. It's a signal of its superior construction, reinforced frame and virtually airtight seals. 'Thwump' - it's short for great looks, safer homes and cosy nights in by the fire.



Apeer may come in two formats but the principles behind each remain the same. Whether you choose the 70mm thick double rebate seal, or the ingenuity of the 44mm thick single rebate seal, both perform exceptionally well in terms of energy efficiency, security and appearance.

*Cutout shows Apeer 70mm on left and Apeer 44mm on right. The door codes featured in the brochure refer to Apeer 70mm door range.

Apeer 70mm Door Construction:


70mm super-strong, highly insulating polyurethane core. High strength, expanded steel and metal reinforcing. Double rebate draft seal with GRP inner frame. Handmade, triple glazed decorative units. Double steel hinge bolts and lifelike grain.





Apeer 44mm Door Construction:

44mm super-strong, highly insulating polyurethane core. Double glazed Q seal warm edge super spacer system. Timber frame effect raised mouldings. Flush fit and lifelike grain.




TRADITIONAL COLLECTION

Elegantly timeless, the Apeer Traditional Collection is designed to enhance homes with traditional good looks.

Rowton

Door APM2, Glass BO508* Shown in Black



Every effort has been made to reproduce the colour of our Apeer doors and the coloured film in the decorative glass designs. However, printing constraints will give rise to some colour deviation. All Apeer 70mm doors are triple glazed as standard. Please note the grain on the GRP Apeer door does not replicate the grain on the frames as it is a PVC foil. Sidelight and toplight designs will depend on sidelight and toplight final sizes and may vary from design shown. Coloured film in glass designs is not an exact match to the door colour.

Dunluce



Door APA1, Glass LO64* Shown in Agate Grey

Portland

Door APL2, Glass BO510* Shown in Porcelain Blue



Every effort has been made to reproduce the colour of our Apeer doors and the coloured film in the decorative glass designs. However, printing constraints will give rise to some colour deviation. All Apeer 70mm doors are triple glazed as standard. Please note the grain on the GRP Apeer door does not replicate the grain on the frames as it is a PVC foil. Sidelight and toplight designs will depend on sidelight and toplight final sizes and may vary from design shown. Coloured film in glass designs is not an exact match to the door colour.

Hanwell





Rowton

Door APM2, Glass BO508* Shown in Anthracite Grey



Every effort has been made to reproduce the colour of our Apeer doors and the coloured film in the decorative glass designs. However, printing constraints will give rise to some colour deviation. All Apeer 70mm doors are triple glazed as standard. Please note the grain on the GRP Apeer door does not replicate the grain on the frames as it is a PVC foil. Sidelight and toplight designs will depend on sidelight and toplight final sizes and may vary from design shown. Coloured film in glass designs is not an exact match to the door colour.

Portland



Door APL2, Glass LF515* Shown in Black

Lambton

Door APS2, Glass B07* Shown in Rosewood



Every effort has been made to reproduce the colour of our Apeer doors and the coloured film in the decorative glass designs. However, printing constraints will give rise to some colour deviation. All Apeer 70mm doors are triple glazed as standard. Please note the grain on the GRP Apeer door does not replicate the grain on the frames as it is a PVC foil. Sidelight and toplight designs will depend on sidelight and toplight final sizes and may vary from design shown. Coloured film in glass designs is not an exact match to the door colour.

Dunluce



Door APA1, Glass FT35* Shown in Black


Hanwell

Door APY2, Glass FT14* Shown in Steel Blue



Every effort has been made to reproduce the colour of our Apeer doors and the coloured film in the decorative glass designs. However, printing constraints will give rise to some colour deviation. All Apeer 70mm doors are triple glazed as standard. Please note the grain on the GRP Apeer door does not replicate the grain on the frames as it is a PVC foil. Sidelight and toplight designs will depend on sidelight and toplight final sizes and may vary from design shown. Coloured film in glass designs is not an exact match to the door colour.

Portland




The pink film used in the glass design has a sparkle finish as shown above.



MORE THAN A DOOR | 41


Dunluce

Door APA2, Glass BO500* Shown in Dark Red



Every effort has been made to reproduce the colour of our Apeer doors and the coloured film in the decorative glass designs. However, printing constraints will give rise to some colour deviation. All Apeer 70mm doors are triple glazed as standard. Please note the grain on the GRP Apeer door does not replicate the grain on the frames as it is a PVC foil. Sidelight and toplight designs will depend on sidelight and toplight final sizes and may vary from design shown. Coloured film in glass designs is not an exact match to the door colour.

Dunrobin



Door APP4, Glass FT50 on clear glass, Sidelight Glass SB27, Shown in Black

Portland

Door APL2, Glass LF517* Shown in Rosewood



Every effort has been made to reproduce the colour of our Apeer doors and the coloured film in the decorative glass designs. However, printing constraints will give rise to some colour deviation. All Apeer 70mm doors are triple glazed as standard. Please note the grain on the GRP Apeer door does not replicate the grain on the frames as it is a PVC foil. Sidelight and toplight designs will depend on sidelight and toplight final sizes and may vary from design shown. Coloured film in glass designs is not an exact match to the door colour.

Longthorpe




Perfect as a back door Door APG3, shown with Minster glass Shown in White

urniture Shown: Chrome Handle



ACCESSIBLE DOORS

Wider than our standard doors, our accessible range allows ample room for wheelchairs, walking aids and many battery-powered mobility scooters.



Contract Strength

Banwell



Every effort has been made to reproduce the colour of our Apeer doors and the coloured film in the decorative glass designs. However, printing constraints will give rise to some colour deviation. All Apeer 70mm doors are triple glazed as standard. Please note the grain on the GRP Apeer door does not replicate the grain on the frames as it is a PVC foil. Sidelight and toplight designs will depend on sidelight and toplight final sizes and may vary from design shown. Coloured film in glass designs is not an exact match to the door colour.

Available in extra wide up to 1087mm

Door ACDA3, Glass RG18 Shown in Black

Furniture Shown: Stainless Steel Handle, Stainless Steel Urn Knocker, Stainless Steel Letterpla

Ultion Accessibility Smart Lock

Our new, highly secure, automatic lock is operated easily from your phone and from a wall mounted keypad. You can set to lock and unlock at the touch of a button. It's even compatible with Apple Siri and Amazon Alexa.

For more details visit: www.ultion.co.uk/review/apeer

Available in colours: Black, Rose Gold, Chrome & Gold.



0

The Ultion Smart Lock is available with the Aspire Door Handle on the inside and outside of the door.





Every effort has been made to reproduce the colour of our Apeer doors and the coloured film in the decorative glass designs. However, printing constraints will give rise to some colour deviation. All Apeer 70mm doors are triple glazed as standard. Please note the grain on the GRP Apeer door does not replicate the grain on the frames as it is a PVC foil. Sidelight and toplight designs will depend on sidelight and toplight final sizes and may vary from design shown. Coloured film in glass designs is not an exact match to the door colour.

Banwell



Matching sidelights are not available for RG glass. There is no choice of backing glass with RG glass. RG glass is only available as shown and cannot be changed by Apeer.

Available in extra wide up to 1087mm

Door ACDA3, Glass RG18 Shown in Orchid Pink

Witton

Available in extra wide up to 1087mm

Door ACDM2, Glass RG21 Shown in Chartwell Green



Every effort has been made to reproduce the colour of our Apeer doors and the coloured film in the decorative glass designs. However, printing constraints will give rise to some colour deviation. All Apeer 70mm doors are triple glazed as standard. Please note the grain on the GRP Apeer door does not replicate the grain on the frames as it is a PVC foil. Sidelight and toplight designs will depend on sidelight and toplight final sizes and may vary from design shown. Coloured film in glass designs is not an exact match to the door colour.

Traditional Door Styles





Longthorpe (Glass FT31) APG / MOG

777

古古古



Hanwell (Glass BO500) APY / MOY Lambton (Glass B07) APS / MOS



ACDM



Banwell

ACDA



.

1

.

Dunrobin (Glass FT50) APP4 / MOP4



Portland (Glass LF515) APL / MOL



Rowton (Glass LF549) APM / MOM



Chester (Glass FT29) APC / MOC



Wardour (Glass LF545) APT / MOT

Witton (Clear Glass)



STABLE DOORS

Perfect for lazy summer days and fresh frosty mornings, stable doors keep pets and children secure while letting air circulate and sunlight stream in. They also add a touch of rustic charm to any home.



Every effort has been made to reproduce the colour of our Apeer doors and the coloured film in the decorative glass designs. However, printing constraints will give rise to some colour deviation. All Apeer 70mm doors are triple glazed as standard. Please note the grain on the GRP Apeer door does not replicate the grain on the frames as it is a PVC foil. Glass designs shown in sidelights may vary depending on sidelight width. Coloured film in glass designs is not an exact match to the door colour. Stable doors are not suitable for extremely exposed locations.

Hinge bolts are not available on stable doors.

Hanwell Stable



Door APY4, Glass BO500* Shown in Cream

-urniture Shown: Gold Handle with Escutcheon Plate. *Glass design shown with Minster backing glass.

Dunluce French



FRENCH DOORS


Our double doors make a grand entrance. They not only give the front of your home scale and stature, they feature all the robust safety benefits of our single doors. And with a double rebate and triple glazing as standard, they are equally energy efficient.





Every effort has been made to reproduce the colour of our Apeer doors and the coloured film in the decorative glass designs. However, printing constraints will give rise to some colour deviation. All Apeer 70mm doors are triple glazed as standard. Please note the grain on the GRP Apeer door does not replicate the grain on the frames as it is a PVC foil. Glass designs shown in sidelights may vary depending on sidelight width. Coloured film in glass designs is not an exact match to the door colour. Double doors open inward only.

Hinge bolts are not available on French doors. French doors are not available in styles APTS26, APTS29 and APTS21. Door APY2, Glass BO500* Shown in Black



Every effort has been made to reproduce the colour of our Apeer doors and the coloured film in the decorative glass designs. However, printing constraints will give rise to some colour deviation. Please note the grain on the GRP Apeer door does not replicate the grain on the frame as it is a PVC foil. Glass designs shown in sidelights may vary depending on sidelight width. Coloured film in glass designs is not an exact match to the door colour. Sidelights and toplights for TP glass designs are only available as triple glazed units. Rose Gold designs shown with Antique grey lead.




ROSE GOLD COLLECTION

Distinctively different and fabulously ontrend, the door furniture and glass designs in our Rose Gold Collection are an exquisite expression of individuality. The Collection has been created to complement the Sweet door furniture range and our pink door shades, but also allows you a bolder choice when paired with creams and pastel colours.



ROSE GOLD GLASS DESIGN ACCENTS

Our designers have created a beautiful collection of window accent tints to complement our Rose Gold Collection door furniture. Available in traditional or avantgarde shape and bevel combinations, the accent tints also come in a flat matt or mirrored chrome finish.



Portland APL2 Glass GR2* Shown in Antique Pink (RAL 3014)

Every effort has been made to reproduce the colour of our Apeer doors and the coloured film in the decorative glass designs. However, printing constraints will give rise to some colour deviation. Please note the grain on the GRP Apeer door does not replicate the grain on the frame as it is a PVC foil. Glass designs shown in sidelights may vary depending on sidelight width. Coloured film in glass designs is not an exact match to the door colour. Sidelights and toplights for TP glass designs are only available as triple glazed units.

The glass has been designed by our inhouse glass designers specifically for this collection and any imprints on the film are a natural part of the handcrafted process.






CONTEMPORARY COLLECTION

Clean, fresh lines and polished angular details make our Contemporary collection perfect for cutting edge homes and forward-thinking owners.

Mawes

Door APTS2, Glass BO500* Shown in Black



Every effort has been made to reproduce the colour of our Apeer doors and the coloured film in the decorative glass designs. However, printing constraints will give rise to some colour deviation. All Apeer 70mm doors are triple glazed as standard. Please note the grain on the GRP Apeer door does not replicate the grain on the frames as it is a PVC foil. Glass designs shown in sidelights may vary depending on sidelight width. Coloured film in glass designs is not an exact match to the door colour.

Mortham






Door APTSO, Sidelight Glass SB120* Shown in Telemagenta (RAL 4010)

-urniture Shown: 1200mm Bar Pull Handle. *Sandblast design with glass bevel.



Door APTS33, Glass TP4* Shown in Antique Pink (RAL 3014)



Every effort has been made to reproduce the colour of our Apeer doors and the coloured film in the decorative glass designs. However, printing constraints will give rise to some colour deviation. All Apeer 70mm doors are triple glazed as standard. Please note the grain on the GRP Apeer door does not replicate the grain on the frames as it is a PVC foil. Glass designs shown in sidelights may vary depending on sidelight width. Coloured film in glass designes is not an exact match to the door colour. The glass has been designed by our inhouse glass designers specifically for this collection and any imprints on the film are a natural part of the handcrafted process.

Compton

Door APTS26, Glass RG54, Sidelight Glass SB27, Shown in Light Grey



MORE THAN A DOOR | 66


Mortham

Door APTSO, Sidelight Glass SB27 Shown in Anthracite Grey



Every effort has been made to reproduce the colour of our Apeer doors and the coloured film in the decorative glass designs. However, printing constraints will give rise to some colour deviation. All Apeer 70mm doors are triple glazed as standard. Please note the grain on the GRP Apeer door does not replicate the grain on the frames as it is a PVC foil. Glass designs shown in sidelights may vary depending on sidelight width. Coloured film in glass designs is not an exact match to the door colour.

Dalston




Door APTS12, Glass FT50, Sidelight Glass SB27, Shown in Black



Door APTS33, Glass SB27 Shown in Anthracite Grey





Every effort has been made to reproduce the colour of our Apeer doors and the coloured film in the decorative glass designs. However, printing constraints will give rise to some colour deviation. All Apeer 70mm doors are triple glazed as standard. Please note the grain on the GRP Apeer door does not replicate the grain on the frames as it is a PVC foil. Glass designs shown in sidelights may vary depending on sidelight width. Coloured film in glass designs is not an exact match to the door colour.



Door APTS6, Glass SB27 Shown in Dark Green



Door APTS33, Glass SB27 Shown in Anthracite Grey



Every effort has been made to reproduce the colour of our Apeer doors and the coloured film in the decorative glass designs. However, printing constraints will give rise to some colour deviation. All Apeer 70mm doors are triple glazed as standard. Please note the grain on the GRP Apeer door does not replicate the grain on the frames as it is a PVC foil. Glass designs shown in sidelights may vary depending on sidelight width. Coloured film in glass designs is not an exact match to the door colour.

Fraser



Door APTS16, Glass RG21, Sidelight Glass SB27, Shown in White

Bickleigh

Door APTS25, Glass SB27 Shown in Light Grey



Every effort has been made to reproduce the colour of our Apeer doors and the coloured film in the decorative glass designs. However, printing constraints will give rise to some colour deviation. All Apeer 70mm doors are triple glazed as standard. Please note the grain on the GRP Apeer door does not replicate the grain on the frames as it is a PVC foil. Glass designs shown in sidelights may vary depending on sidelight width. Coloured film in glass designs is not an exact match to the door colour.

Contemporary Door Styles







Allington (Glass FT45) APTS5 Kenmure (Glass SB27) APTS4





100 100

Brodie (Glass SB18) APTS13

Haddon

Clifden

(Glass RG23) APTS32

(Glass SB26) APTS23

Fraser (Glass RG21) APTS16

Wingfield (Glass FT55) APTS24

Birr

APTS33

Norris (Glass SB27) APTS18



Compton (Glass RG53) APTS26





Calshot (Glass FT43) APTS35

Matching sidelights are not available for RG glass. There is no choice of backing glass with RG glass. RG glass is only available as shown and cannot be changed by Apeer.



Bickleigh (Glass RG23) APTS25

Bamburgh







Beetham (Glass RG18) APTS6



Bewley (Glass SB16) APTS10



Clifton (Glass SB20) APTS11



Dalston (Glass SB27) APTS12



Howgill (Glass RG17) APTS19



Kingsgate (Glass RG1) APTS20



Linstock (Glass Dia. Lead) APTS21



Wharton (Glass RG62) APTS22



Lyndford (Glass RG20) APTS28



Lulworth (Glass RG56) APTS29



Harewood (Glass RG34) APTS30



Walden (Glass SB26) APTS31



Netley (Glass FT82) APTS36



Croft (Glass FT81) APTS37



SILKA COLLECTION

Our designers have created a sleek and effortlessly luxurious range that makes a stylish statement. The surface of Silka has a unique, smooth texture that sets the range apart from any other.

Wilton

Door SFG7 - Glass Trim, Glass SB27 Shown in Black with Lines



Every effort has been made to reproduce the colour of our Apeer doors and the coloured film in the decorative glass designs. However, printing constraints will give rise to some colour deviation. All Apeer 70mm doors are triple glazed as standard. Glass designs shown in sidelights may vary depending on sidelight width. Coloured film in glass designs is not an exact match to the door colour.

Wilton



Door SFG7 - Glass Trim, Glass SB27 Shown in Anthracite Grey

urniture Shown: 1200mm Bar Pull Handle. SB27 clear visible border is 25mm.



WAIST HIGH LOCK SYSTEM

Shown (right) with round escutcheon plate and Karcher lever handle.



Every effort has been made to reproduce the colour of our Apeer doors and the coloured film in the decorative glass designs. However, printing constraints will give rise to some colour deviation. All Apeer 70mm doors are triple glazed as standard. Glass designs shown in sidelights may vary depending on sidelight width. Coloured film in glass designs is not an exact match to the door colour.

WAIST HIGH LOCK SYSTEM

Shown (left) with round escutcheon plate and 1200mm bar pull handle.

INTERNAL GLAZING FINISH

All-glass glazing trims are finished with stainless steel trims on the inside.

CONTEMPORARY FRAME

The Silka Collection is manufactured with a chamfered frame.



HANDLE OPTIONS

You can mix and match your handle choices meaning that you can have a different handle on the outside and inside of your door.

External view: Anthracite Grey shown with round escutcheon plate and 1200mm bar handle on the outside.

Internal view: Light Grey shown with round escutcheon plate and Karcher lever handle.

5 154



FINGER PULL HANDLE

Finger pull handle and round escutcheon plate (thumbturn available).







HINGE OPTIONS

All Silka doors are available with a choice of two hinges:

Flag Hinges

Butt Hinges

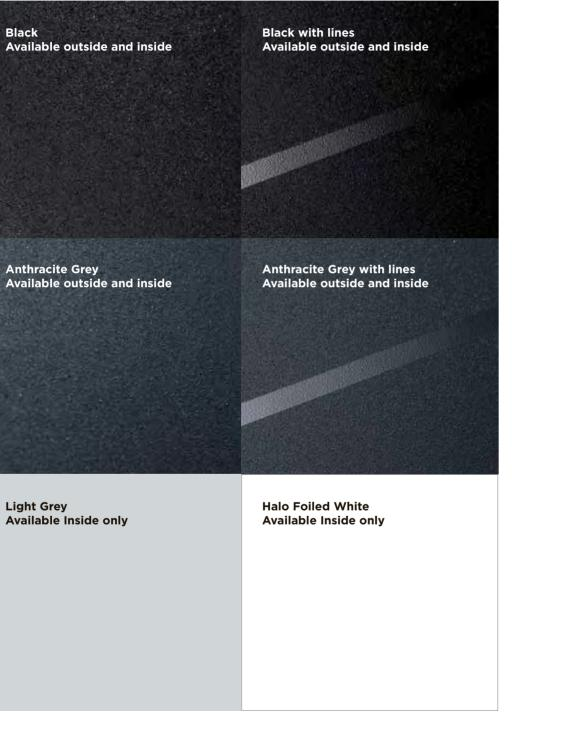




SILKA COLOUR RANGE

Black

The Silka finish suits specific colours, highlighted below.



Silka door frames are available in Anthracite

and White.

DOOR FRAME COLOURS

grey, Light grey, Black

Silka Door Styles





Goodrich SEGO

Walmer

SFG3

Wilton

SFG7

Wigmore SFG1





Goodrich

SFG0 - With Lines

Sutton SFG4

Wilton

SFG7 - With Lines

Ashton SFG5



Hopton SFG8

Every effort has been made to reproduce the colour of our Apeer doors and the coloured film in the decorative glass designs. However, printing constraints will give rise to some colour deviation. All Apeer 70mm doors are triple glazed as standard. Glass designs shown in sidelights may vary depending on sidelight width. Coloured film in glass designs is not an exact match to the door colour.

Please note 'Tea staining' on stainless steel components is common and is caused by the oxidisation of surface contaminants on stainless steel. It is not an indication of quality and does not affect the structural integrity or the longevity of the material and periodic cleaning of the stainless steel trims will reduce the likelihood of tea staining.

(All shown with Glass design SB27. SB27 clear visible border is 25mm)







Caldwall SFG2



Ashton SFG5 - With Lines




SFG8 - With Lines



Caldwall SFG2 - With Lines



Turton SFG6



MODO COLLECTION

The very latest international design trends influence our cutting edge Modo Collection.

Somerton

Door AMD2, Glass ST61, Sidelight Glass SB27 Shown in Anthracite Grey



Every effort has been made to reproduce the colour of our Apeer doors and the coloured film in the decorative glass designs. However, printing constraints will give rise to some colour deviation. All Apeer 70mm doors are triple glazed as standard. Please note the grain on the GRP Apeer door does not replicate the grain on the frames as it is a PVC foil. Glass designs shown in sidelights may vary depending on sidelight width. Coloured film in glass designs is not an exact match to the door colour.






Please note 'Tea staining' on stainless steel components is common and is caused by the oxidisation of surface contaminants on stainless steel. It is not an indication of quality and does not affect the structural integrity or the longevity of the material and periodic cleaning of the stainless steel trims will reduce the likelihood of tea staining.







All Modo doors excluding Double doors are available with lever handles or contemporary handles. Double doors are only available with lever handles. Please note 'Tea staining' on stainless steel components is common and is caused by the oxidisation of surface contaminants on stainless steel. It does not affect the structural integrity or the longevity of the material and regular cleaning of the stainless steel trims will reduce the likelihood of tea staining.

Modo Door Styles



Somerton (Glass ST61) AMD2

X

Kylemore (Glass FT60) AMD1

Astwell (Glass SB40) AMD3

P L E 616

Danby (Glass SB35) AMD6

Howard (Glass FT70) AMD7

Crom (Glass FT72) AMD8



Cashel (Glass FT66) AMD11

Lismore (Glass FT66) AMD12

Halton (Glass SB26) AMD20

Please note 'Tea staining' on stainless steel components is common and is caused by the oxidisation of surface contaminants on stainless steel. It is not an indication of quality and does not affect the structural integrity or the longevity of the material and periodic cleaning of the stainless steel trims will reduce the likelihood of tea staining.









Dilston (Glass FT66) AMD4



Oakham (Glass ST61) AMD9



Gosford (Glass SB26) AMD21



Elsdon (Glass SR30) AMD5



Skipsea (Glass FT66) AMD10


Sidelight Glass SB27 Shown in Black

COLORO COLLECTION

Glossy. Glassy. Classy. Our Coloro Collection offers polished performance.



Every effort has been made to reproduce the colour of our Apeer doors and the coloured film in the decorative glass designs. However, printing constraints will give rise to some colour deviation. All Apeer 70mm doors are triple glazed as standard. Glass designs shown in sidelights may vary depending on sidelight width. Coloured film in glass designs is not an exact match to the door colour.



Please note some items in the Premium range are not available on certain door styles due to size restrictions. Please check with your installer before you place your order. The position of the furniture differs slightly depending on the overall dimensions of your door.

ACCESSORIES

Designed with care and crafted to last, our accessories have been created to complement our door collections. From traditional rustic metalwork to high-end polished chrome, you don't have to look further than the next few pages to complete your Apeer door.

Doctors Knocker only available in Chrome as shown

PREMIUM Aspire Door Furniture

Door Handle with Escutcheon Plate Shown in Chrome Aspire Handle and Letterplate are available in 2 colours: Chrome & Satin Silver. Doctors Knocker only available in Chrome.



See page 32

The Aspire furniture range is perfectly complemented by the Architectural Push-in Letterplate shown below in Chrome







PREMIUM Architectural Door Furniture

Door Handle shown in Chrome





See page 42

Architectural Door Furniture is available in 2 colours: Chrome & Satin Silver

Door Knocker and Push-in Letterplate both shown in Chrome





PREMIUM Heritage Door Furniture

Our Heritage range has been designed with curved corners on the handle and letterplate to suit a more traditional style.

Heritage Door Furniture is available in 2 colours: Chrome & Satin Silver

Bull Ring Knocker Shown in Satin Silver









See page 33



Push-in Letterplate Shown in Chrome

Door Pull Showin in Satin Silver

Door Handle Shown in Chrome

PREMIUM Sweet Door Furniture

Sweet Door Furniture is available in 5 colours: Rose Gold, Chrome, Black, Satin Silver and Gold.

Door Knocker shown in Rose Gold





See page 56


HUPWERENAU

Letterplate and Numeral shown in Rose Gold





Door Handle shown in Rose Gold



PREMIUM Forged Black Door Furniture

Monkey Tail Door Handle





See page 34

PREMIUM Pewter Door Furniture

Noble Door Handle and Push-in Letterplate







Push-in Letterplate





Noble Handle



Push-in Letterplate

Regal Handle



Bull Ring Knocker



Door Pull

In order to ensure the best quality accessories are used on Apeer doors, New World reserves the right to replace any of the above options as required. Hardware comes with manufacturer's warranty.







Regal Handle



Bull Ring Knocker



Door Pull

PREMIUM Stainless Steel Door Furniture

Our stainless-steel door furniture is particularly suited to coastal areas with higher salt content in the air. Corrosion-resistant, just like the doors themselves, means minimal upkeep and maximum visual impact.

Door Handle shown in Stainless Steel



In order to ensure the best quality accessories are used on Apeer doors, New World reserves the right to replace any of the above options as required. Hardware comes with manufacturer's warranty.

PREMIUM Limited Edition Door Knockers

Add a touch of character to your door entrance. Each knocker has been handcrafted and finished using high quality materials. So if you're looking for something truly unique, this collection suits all styles and tastes.

Our Bumble Bee and Dragonfly Knockers are only available in Chrome and can only be fitted to certain door styles which are: APA1, APA2, APA3, APC1, APC2, APY1, APY2, APTS0, APTS2, ACDA1, ACDA2, and ACDA3.



We have limited stock on these items, please check before your order is placed. Please note there is a one year guarantee on the Limited Edition Door Knockers. Due to the nature of the manufacturing process when making the Limited Edition Range, individual pieces may appear differently to the photos shown above.



See page 39

Bumble Bee Knocker Shown in Chrome



Dragonfly Knocker Shown in Chrome



ANTI-VIRAL Door Handle



Our new anti-viral handle The silver destroys the has an antimicrobial surface. Its high level of hygienic safety has been confirmed in independent laboratory and practical tests.

The coating on the handle contains silver ions that prevent the growth of germs.

cell membrane of the germs and therefore blocks cell respiration and cell ingestion. Cell division stops; the germ dies.

Independent tests have shown that the ion coating reduces the growth of germs in this way by more than 99% - even with regular cleaning, and it requires no maintenance.



1. High bacterial load on the surface



2. Silver ions destroy the cell membrane of the germ



3. Germ is killed




4. There is a significant reduction in the bacterial load on the surface

You can mix and match your anti-viral handle choices meaning that you can have a different handle on the outside and inside of your door.

OPTION 1

Bar handle with escutcheon plate on the outside with anti-viral handle with escutcheon on the inside.

OPTION 2 Anti-viral handle with escutcheon on the outside and inside.



Contemporary Door Handles



1800mm Bar Handle 600mm Bar Handle We offer modern, stainless steel handles to give our Contemporary, Silka and Modo ranges a super-sleek look.



Waist high lock system with round escutcheon plate and Karcher lever handle.



Karcher handle with escutcheon shown on inside.

Door Furniture Handles

The solid feel and robust quality of our door furniture reflects the build of the doors themselves. Each piece is covered by a four-year surface finish guarantee.

Classic Lever Handles (also available with split handle)






Classic Lever Pad Handles (with split handle)



Door Furniture Knockers



In order to ensure the best quality accessories are used on Apeer doors, New World reserves the right to replace any of the above options as required. Hardware comes with manufacturer's warranty.

Lionshead Knocker





Antique Black





Black



Satin Silver



Bronze



White

Door Furniture Letterplates and Accessories

Letterplates



Escutcheon Plate Shown in stainless steel. Also available in brass. Finger Pull Shown in stainless steel. Also available in brass.



Security Chain

Gold



Numerals

Available in: Antique Black Black

Black Bronze Chrome Gold Satin Silver White



Antique Black



Black



Bronze





Satin Silver



White









Black



Apeer 70mm Door Flag Hinge

Apeer 70mm doors are fitted with flag hinges. Colour options available. Butt hinges also available in white, gold, chrome and brown







Apeer 44mm Door Butt Hinge Apeer44 doors are fitted with butt hinges. Colour options available.





Chrome

THRESHOLD OPTIONS



MDS70 Threshold (25mm) Shown with ramp Distance from bottom of door leaf to bottom of threshold 18mm

uPVC Low Frame Threshold Distance from bottom of door leaf to bottom of threshold 27mm

uPVC Full Frame Threshold Distance from bottom of door leaf to bottom of threshold 43mm





BACKING GLASS OPTIONS

All of the door designs (except RG glass codes) featured throughout the brochure can be backed with a range of obscure glass to suit all requirements for energy efficiency, safety and privacy. This is our standard range but we can offer more styles upon request. Please note there may be an additional charge for non standard obscure glass patterns. There is no choice of backing glass for any of the RG glass code designs shown.



Stippolyte

Flemish



Cotswold

Whilst care is taken to ensure that this brochure is as up-to-date and accurate as possible, no responsibility can be taken by New World for any errors or omissions contained herein. All measurements must be verified by surveyor on site. Drainage options only apply to PVC thresholds. Mullions and toplights are face drained as standard.


Please note Flemish glass once toughened can have a haze effect in the pattern, this is a normal part of the toughening process and is acceptable. Whilst care is taken to ensure that this brochure is as up-to-date and accurate as possible, no responsibility can be taken by New World for any errors or omissions contained herein. In order to meet customer demand New World reserves the right to change the supplier of patterned glass without prior notice.



Minster







Satin

MODO DOORS





Kylemore AMD1 (Glass FT60)





Crom AMD8 (Glass FT72) Oakham AMD9

(Glass ST61)

10

11

Dilston AMD4

(Glass FT66)

Skipsea AMD10 (Glass FT66)



Lismore AMD12 (Glass FT66)

Elsdon AMD5

(Glass SR30)



E.

100

0.0

Danby AMD6

(Glass SB35)

Halton AMD20 (Glass SB26)



Gosford AMD21 (Glass SB26)

MODO FRAMES

Now with a choice of chamfered or sculptured frames.

Chamfered frame colours are limited to Black, Anthracite grey, Light grey, Cream or White.

AMD20 & AMD21 are not available in White.

Handle options for Modo doors with a chamfered frame are the same waist high options as Silka.



Chamfered Frame



Sculptured Frame





SILKA DOORS

Wigmore SFG1

Goodrich SFG0

Goodrich SFGO - With Lines

SFG2



Ashton SFG5

SFG5 - With Lines

Wilton SFG7

SILKA COLOURS COMBINATIONS

Outside: Anthracite Grey

Halo White

Inside: Anthracite Grey Anthracite Grey with Lines Light Grey

2 Outside: Anthracite Grey with Lines

Inside: Anthracite Grey Anthracite Grey with Lines Light Grev Halo White

Howard AMD7 (Glass FT70)



(All shown with Glass design SB27. SB27 clear visible border is 25mm)



Caldwell



Caldwell SFG2 - With Lines



Wilton SFG7 - With Lines



Walmer SFG3



Hopton SFG8



Sutton SFG4



Hopton SFG8 - With Lines

3 **Outside:** Black

Inside: Black Black with Lines Light Grey Halo White

4 Outside: Black with Lines

Inside: Black Black with Lines Light Grev Halo White



CONTEMPORARY DOORS



Mortham APTSO



Wharton (Glass RG62) APTS22





(Glass SB26)

APTS23

50



Kenmure

ÀPTS4

(Glass SB27)



Whilst care is taken to ensure that this brochure is as up-to-date and accurate as possible, no responsibility can be taken by New World for any errors or omissions contained herein. All measurements must be verified by surveyor on site.



Only available as Apeer 70mm double rebate.

Allington

APTS5

Bickleigh

APTS25

(Glass FT45)

.

(Glass RG23)



(Glass RG53) APTS26

1

-

鼎

4

-

2

.....

5

....

-2

Beetham

APTS6

(Glass RG18)



Bewley

(Glass SB16) APTS10

Lyndford (Glass RG20) APTS28





Clifton (Glass SB20) APTS11





APTS29







(Glass RG21) APTS16



APTS34

Whilst care is taken to ensure that this brochure is as up-to-date and accurate as possible, no responsibility can be taken by New World for any errors or omissions contained herein. All measurements must be verified by surveyor on site.

Birr

(Glass SB26)

APTS33



Walden

APTS31

(Glass SB26)

(Glass SB27) APTS12





(Glass RG23)

APTS32

(Glass SB18) APTS13



Leslie (Glass SB27)





(Clear Glass)

Norris (Glass SB27) APTS18





Howgill (Glass RG17) APTS19

Calshot

APTS35

(Glass FT43)



Kingsgate (Glass RG1) APTS20

Netley (Glass FT82)

APTS36



Linstock (Glass Dia. Lead) APTS21



Croft (Glass FT81) APTS37



Build your dream door





Window Doors Glazed Extensions