

STANDARD FEATURES

- Available as a double or triple stacked oven
- Stainless Steel construction throughout
- Easy to clean removable front panel
- Split belts, giving 2 belts with individually adjustable speed settings
- Conveyor shelf extensions
- Fire suppression pre-piping
- Sandwich door handle options

- Tough durable digital controls
- Instant reversible conveyor direction
- Front access loading window
- Removable crumb trays

OPTIONAL FEATURES

- Extended front panels (powder coat color options)
- Lower oven base shelf
- Solid front door without sandwich window
- Stainless steel door lifting handles

304 STAINLESS STEEL | 7 YEAR PARTS AND LABOR WARRANTY | 24 HR CUSTOMER SERVICE 5 YEAR INTERNATIONAL PARTS AND LABOR WARRANTY

WWW.XLTOVENS.COM



FRONT VIEWS:

70.22"

TOP VIEW

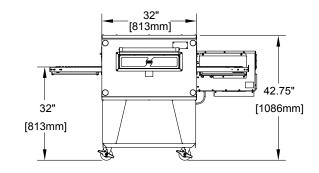
[1784mm]

SIDE VIEWS:

3/4" NPT for Gas Utility

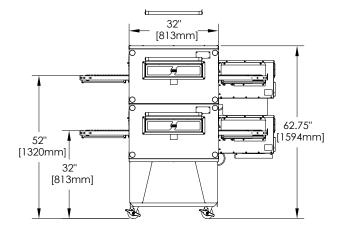
18"

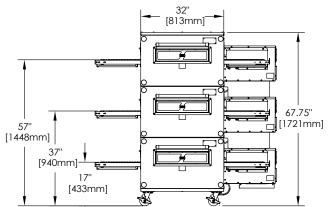
[457mm] ۲

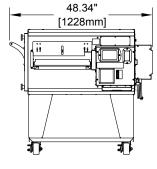


Electrical

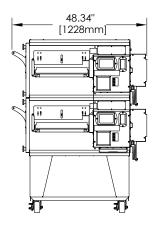
Junction Box

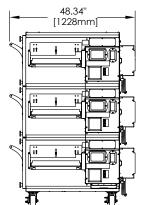






Simple.





HEATING VALUES

®

nart

BTU/HR - 56,000 KW/HR - 16.41 MJ/HR - 59.08

ELECTRICAL REQ.

120 VAC 3 Amps 50/60hz 220/240V options

INLET PRESSURE RANGE NATURAL GAS W/C 6-14 **MBAR 15.35** kPa 1.5-3.5

INLET PRESSURE

RANGE LP GAS W/C 11.5-14 MBAR 27.5-35.0 kPa 2.75-3.50

MANIFOLD PRESSURE RANGE NATURAL GAS W/C 3.5

MBAR 8.5 kPa 0.875

MANIFOLD **PRESSURE RANGE** LP GAS W/C 10 **MBAR 25** kPa 2.5

WEIGHT PER DECK 609 lbs / 276 kg



WWW.XLTOVENS.COM