

BYWORTH B O I L E R S

QUALITY THROUGH DESIGN & WORKMANSHIP

MX RANGE PACKAGED STEAM BOILERS

RURNER LENGTH

THE MX RANGE OF THREE PASS REVERSE FLAME PACKAGED BOILERS

After 35 years of constant development and improvement Byworth Boilers believes its MX range of reverse flame boilers to be in a class of its own, unrivalled by any other boiler manufacturer.

Compact and affordable, with sizes ranging from 250 to 5000 Kgs/hr, the MX range is ideal for small to medium users of process steam. Thousands of satisfied customers worldwide will testify to the MX boiler's top performance, low running costs and total reliability. As they have grown and become more successful many of these customers have continued to rely on the MX. This in turn has led to us supplying larger MX boilers as their need for additional steam capacity has increased.

All Byworth boilers are manufactured from start to finish in our own UK factory, where the latest manufacturing techniques are combined with time-honoured boiler making skills, thereby ensuring quality control of the very highest standard. All equipment is fitted and wired in the factory to make installation on site as easy and quick as possible.





PRINCIPAL DESIGN FEATURES & BENEFITS

Three pass wetback reverse flame design

- High efficiency
- Excellent performance
- Reliability
- Quick to raise steam

Shell & furnace diameter larger than comparable boilers

- Generous heating surfaces
- High steam volume
- Quality dry steam
- Low NOx emissions
- Output easily achieved
- Minimised stress
- Extends life of boiler

Latest ceramic materials used for fireside insulation

- Increased operating efficiency
- Minimal heat loss
- Low maintenance



QUALITY FITTINGS & MOUNTINGS

To ensure long and reliable service every boiler is built using quality fittings and mountings as standard.

- Cast steel angle pattern crown valve
- Safety valve/s
- · Screw down feed check valve
- Byworth probe type water level controls as standard
- Disk type feed check valve
- In-line pump strainer
- Key operated blow down valve
- Twin water level gauges
- Two sets of gauge cocks, glasses and protectors
- Pressure gauge with inspector's test cock
- Water sample cooler
- 25mm pad on centre line for optional TDS control
- Flue thermometer
- Walkway with handrail and access ladder as standard on models 2500 Kgs and above*
- Davit arms on rear door for ease of removal
- Four jacking points & lashing eyes

TRIED & TESTED

All MX boilers are built to BS2790 Class 1, comply with current Pressure Equipment Directive (PED) requirements and are CE marked on completion.

During manufacture every MX boiler undergoes rigorous tests and inspections and is subjected to X-Ray and NDT tests of the main welded seams

In addition they are subjected to hydraulic testing and are independently inspected and certified by Lloyds Register at all stages of manufacture.


Plate thicknesses on the MX series are in excess of BS requirements and they are made from best quality, certified materials.

MX series boilers cover a duty range of between 227 and 5000 Kgs / hour, with working pressures of up to 10 bar(g). Boilers up to 17 bar(g) are available on special request.

SUPPORT DOCUMENTATION

Every MX boiler is supplied with a complete operator manual and manufacturing report. This contains 'as built' drawings, electrical wiring diagram, test reports and material certificates.

^{*}Optional on smaller boilers.



Heavily insulated shell with mineral wool slab and aluzinc cladding

- Minimal heat loss
- Strong & durable casing
- Corrosion resistant
- Smart appearance
- Easy to clean

Fully opening front & rear doors

 Quick & easy access for inspection & maintenance

Access openings

- Unequalled internal access
- Easy to clean & maintain
- Preferred by inspection authorities

Unique Byworth design of spiral wound stainless steel turbulators

• Optimises efficiency through increased heat transfer

COMBUSTION EQUIPMENT

Being experts in the field of boiler making Byworth appreciate and respect the expertise of leading burner manufacturers. Close co-operation between technical departments has resulted in our customers being offered the most diverse choice of combustion equipment designed precisely for the MX boiler range.

Whether you require a simple high-low burner or a highly sophisticated electronically controlled unit incorporating a variable speed fan and boiler management system you can be assured all combustion equipment is selected to achieve:-

- Reliable performance
- Low NOx emissions which easily achieve EU standards
- Fuel efficiency
- Energy efficiency
- Minimum noise levels
- Easy maintenance
- Qualified for energy technology list*
- * UK customers should contact our sales team for current information on the Government's Enhanced Capital Allowances Scheme and a list of qualifying products.

With the addition of a combustion management system efficiency levels are continually monitored and trimmed to guarantee peak performance throughout the full firing range. The system will also electronically monitor demand to ensure the exact amount of fuel and air is fired to follow the boiler's required load pattern accurately.

ANCILLARY EQUIPMENT

To satisfy the diverse operational needs and specifications of industry, MX boilers are offered with a choice of ancillary equipment including:-

- Flue gas economiser designed to increase operating efficiency by pre-heating feed water
- PM5 compliancy by addition of self monitoring water level controls, automatic blow down and TDS controls
- Variable speed feed pumps and gas boosters to reduce power consumption
- Factory mounted stand-by feed pump

THE STEAM PROVIDER FOR MANY SUCCESSFUL COMPANIES

MX boilers are successfully producing steam for many of the world's leading companies and organisations operating in a diverse range of industries, including:-


- Abattoirs Brewing Chemical
- Confectionery Dairy Produce Drinks
- Feed & Flour Mills Food Processing
- Government and MOD Establishments
- Health Authorities Laundry & Dry Cleaning
- Pharmaceutical Paper & Cardboard
- Rubber & Plastics Soil Sterilisation
- Toiletries Hotels & Public Buildings



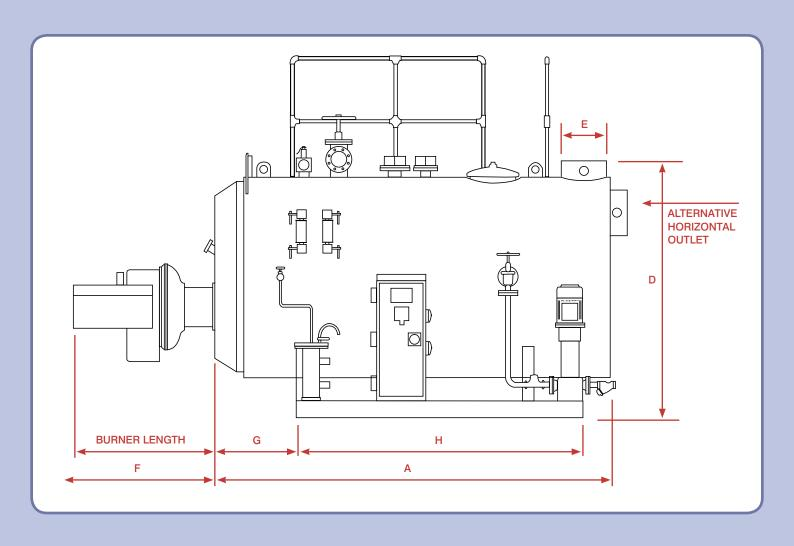


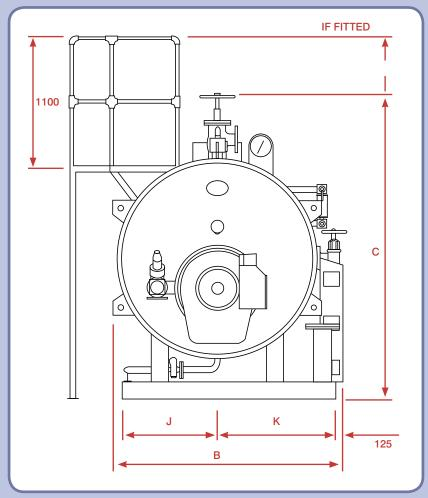
THE MX RANGE

A time proven three pass reverse flame wetback boiler



British Boilers at their Best








Byworth Boilers remains a family run business with a passion for steam. From initial planning to expert installation and commissioning, Byworth's highly experienced and professional sales and contract teams will work closely with you to produce boiler plant customised to suit your exact needs. Our comprehensive range of boiler support services includes -

- Steam & hot water boiler manufacture
- Boiler hire and lease
- Full installation service
- Complete containerised boiler houses
- Blow down vessels, steam accumulators and feed tanks
- Reconditioned boilers
- Service, repairs, parts & accessories



MX SERIES - BOILER DIMENSIONS

Model MX		250		500		1000			1500			2000		2500		3000		3500		4000		5000	
DUTY	lbs/hr	500	550	1000	1100	1500	2000	2200	2500	3000	3300	4000	4400	5000	5500	6000	6600	7000	7700	8000	8800	10000	11000
F&A	hp	14	16	29	32	43	58	64	72	87	96	116	128	145	160	174	192	203	224	232	256	289	320
100°C	kgs/hr	227	250	454	500	681	908	1000	1135	1362	1500	1816	2000	2270	2500	2724	3000	3178	3500	3632	4000	4543	5000
100 0	kW	146	160	292	322	438	584	644	730	876	966	1168	1287	1460	1610	1752	1931	2048	2254	2336	2576	2920	3220
Boiler Length A		14	135	1985		2105		2630		3190		3365		3875		3905		3930		3955			
Overall Width B		1250		1295		1625		1652		1780		1870		2000		2100		2220		2450			
Height to top of crown valve C		14	1485		1750		2125		2240			2370		2506		2665		2715		2865		3010	
Chimney Outlet He	13	340	1510		1870			1930			2020		2156		2255		2305		2455		2600		
Chimney Diameter	1-	148 2		00	22			276		327		377		403		428		454		479			
Tube Withdrawal S	8	800 1		20		1320		1800			2220		2070		2550		2550		2550		2550		
Steam Outlet 100p	25	25NB 40NB		NB	50NB			65NB			80NB		80NB		100NB		100NB		100NB		100NB		
Steam Outlet 150p	25	NB	40NB		50NB		65NB			80NB		80NB		100NB		100NB		100NB		100NB			
Safety Valve Outlet	1 ¹ / ₄ "	BSP	11/ ₄ " BSP		11/ ₄ " BSP			11/2" BSP			2" BSP		2" BSP		21/2" BSP		21/2" BSP		21/2" BSP		3" BSP		
Safety Valve Outlet	1 ¹ / ₄ "	BSP	11/4" BSP		11/4" BSP		11/2" BSP		2" BSP		2" BSP		21/2" BSP		21/2" BSP		21/2" BSP		3" BSP				
Water Inlet	1" I	BSP	1" BSP		1" BSP		1" BSP		1" BSP		1" BSP		11/ ₄ " BSP		11/ ₄ " BSP		11/ ₄ " BSP		1 ¹ / ₄ " BSP				
Blowdown Outlet	1" I	BSP	1" BSP		11/4" BSP			11/ ₄ " BSP			11/4" BSP		11/4" BSP		11/4" BSP		11/ ₄ " BSP		11/4" BSP		11/ ₄ " BSP		
Base Frame Inset	ase Frame Inset G		80	450		450			500			640		835		860		825		735		635	
Base Frame Lengt	Frame Length H 1		210	1400		1450			1800			1640		1520		1950		2020		2200		2400	
Base Frame Width	Base Frame Width J		50	510		630			650			690		750		750		800		870		910	
Base Frame Width	K	5	70	6	10		820			850		9	10	9	50	10	50	10	000	10	70	11	90
Height to top of Ga	N	/A	N	/A	N/A		N/A			N/A		3170		3250		3300		3425		3550			
Burner Length*	5	36	7	32	790		790		965		965		965		965		1155		1155				
Minimum Height	13	340	15	10	1870		1930			20	2020 2181		2280		2330		2480		2625				
Weight Empty (kg	11	00	14	65	3105			3900			42	4275 5300		6500		7259		8470		9430			
Weight Full to NWI	13	800	20	3860		5265		7112 7770		9410		10454		11990		13690							











Parkwood Boiler Works, Parkwood Street, Keighley, West Yorkshire BD21 4NW Tel: 01535 665225 Fax: 01535 680997

E-mail: sales@byworth.co.uk

Web: www.byworth.co.uk