

f 💀 🛅



FOBUS INTERNATIONAL LTD. P.O.BOX 64, Kfar Hess 4069200 ISRAEL T. +972-9-7964170 F. +972-9-7964169 info@fobus.com



Scan this NAMETAG on Instagram to follow Fobus Holsters





CATALOG 2020


www.fobus.com



PRODUCT

וו פובנוסאדאנוע

1



The brand 'Fobus' was established by the late Mr. Chanan Har-Shen in 192 with leather holsters. At the turn of the Millennium, Fobus International Lt holster maker worldwide to introduce mold-injected polymer holsters in contributing greatly to the holster & firearms industry.

Today, Fobus International is Israel's largest manufacturer of holsters, magazine pouches and accessories for small arms. Fobus products are used by police, security, SWAT, anti-terrorist teams and gun owners in Israel, Europe, United States and worldwide.

Fobus holsters and pouches feature passive & active retention systems, and enjoy these advantages:

- Contoured for maximum comfort
- Combat Proven
- Light weight (approx. 2 oz)
- Virtually indestructible, made of High Density Polymers (not Kydex)
- Extremely Low Profile

- Perform in all conditions, not sensitive to high/low temperature or wet conditions, completely washable
- Firmly hold your firearm in place and allow quick holstering and re-holstering (one-handed)
- Lifetime warranty

Fobus holsters include a number of product series, all detailed in this Catalog.

78, starting out
td. was the first
nto the market,

Ο	STANDARD
P	ND
Ø	EM
	IWB
Ð	SH
Ð	RSH
ŧ	СН
0	DB
0	RBT
0	POUCHES
	MOUNTING OPTIONS
9	SPECIAL PRODUCTS
0	ACCESSORIES



Holster Material Mold injected polymer formula.

Holster Mechanism Passive retention.

Passive Retention Fobus passive retention system allows an instinctive and quick draw of the gun and is proven to be the most effective way to draw a weapon. The holster mechanism acts like a spring on the trigger guard area and holds the gun firmly in place.

OUR CLASSICS



WP-22



C-21



GL-3





<u>FITTING</u>

Duty, Off Duty, Concealed Carry, Military.

HOW TO USE

- 1. Tighten your belt.
- 2. Place the holster on your hip and make sure the paddle is pushed all the way down on your belt.
- 3. Draw fast and decisive, in an upwards motion as if you were in a real critical situation.
- 4. A silicone spray can be used at the holster's trigger guard area, in order to lower the level of retention.

AVAILABLE FOR

Beretta, Bersa, Browning, Canik55, Colt, CZ, Diamondback, FN, Glock, H&K, Hi-Point, HS2000, IWI Israel, Kahr, Kel-Tec, Kimber, Norinco, Ruger, Sarsilmaz, Sig/Sauer, Smith&Wesson, Springfield, Taurus, Walther

Holster Material Mold injected polymer formula. Holster Mechanism Passive retention with adjustment screw.

Passive Retention Fobus passive retention system allows an instinctive and quick draw of the gun and is proven to be the most effective way to draw a weapon. The holster mechanism acts like a spring on the trigger guard area and holds the gun firmly in place.

Adjustment Screw For a more accurate retention pressure and personal preference.

ADJUST YOUR RETENTION











FITTING

Duty, Off Duty, Concealed Carry, Military.

HOW TO USE

- 1. Tighten your belt.
- 2. Place the holster on your hip and make sure the paddle is pushed all the way down on your belt.
- 3. Draw fast and decisive, in an upwards motion as if you were in a real critical situation.
- 4. The holster also offers an adjustment screw for a more accurate retention pressure and personal preference.
- 5. A silicone spray can be used at the holster's trigger guard area, in order to lower the level of retention.

AVAILABLE FOR

Baikal, Beretta, Browning, Canik55, Colt, CZ, Diamondback, FN, Glock, Grand Power, H&K, Hi-Point, HS2000, IWI Israel, Kahr, Kel-Tec, Kimber, Norinco, Ruger, Sarsilmaz, Sig/ Sauer, Smith&Wesson, Springfield, Taurus, Walther

Holster Material Mold injected nylon formula.

Holster Mechanism Passive retention with safety strap.

0

CHNOLOGY

Passive Retention Fobus passive retention system allows an instinctive and quick draw of the gun and is proven to be the most effective way to draw a weapon. The holster mechanism acts like a spring on the trigger guard area and holds the gun firmly in place.

ACCESSORIES ON

FMC



EM 19



EMG 20/21

EM17 LS







<u>FITTING</u>

Duty, Off Duty, Concealed Carry, Military.

HOW TO USE

- 1. Tighten your belt.
- 2. Place the holster on your hip and make sure the paddle is pushed all the way down on your belt.
- 3. Release the safety strap.
- 4. Draw fast and decisively in a backwards motion.
- 5. To holster the weapon insert the barrel first and then snap the gun into place.

AVAILABLE FOR

1911, Beretta, Glock, H&K, Ruger, Smith&Wesson, Springfield, Taurus, Walther

Holster Material Mold injected polymer formula.

Holster Mechanism Passive Retention.

About the Holster The holster is designed to keep a low profile, simulating the natural way to carry a weapon inside the waistband as if without any holster at all.

CARRY CONCEALED





LaserTuck







GLC



<u>FITTING</u>

IWB, Duty, Off Duty, Concealed Carry, Military.

AVAILABLE FOR

Beretta, CZ, Colt, FN, Glock, H&K, IWI Israel, Kahr, Kimber, Ruger, Sig/Sauer, Smith&Wesson, Springfield, Steyr, Taurus, Walther

Holster Material Mold injected polymer formula.

Holster Mechanism Trigger retention.

<u>**Trigger Retention**</u> Active retention which holds the weapon on the trigger guard until released with the holder's forefinger.

SIMPLY PUSH & DRAW

 SG-2 SH

JR-2 SH



GL-2 SH







<u>FITTING</u>

Duty, Off Duty, Concealed Carry, Military.

HOW TO USE

- 1. Tighten your belt.
- 2. Place the holster on your hip and make sure the paddle is pushed all the way down on your belt.
- 3. To release and draw, push the release button while taking grip of the gun.

AVAILABLE FOR

CZ, Glock, IWI Israel, Taurus

Holster Material Mold injected polymer formula. Holster Mechanism Trigger retention.

<u>**Trigger Retention**</u> Active retention which holds the weapon on the trigger guard until released with the holder's forefinger.





JR-2 RSH

JR-1 RSH



RSH



<u>FITTING</u>

Duty, Off Duty, Concealed Carry, Military.

HOW TO USE

- 1. Tighten your belt.
- 2. Place the holster on your hip and make sure the paddle is pushed all the way down on your belt.
- 3. Push the safety button downwards and draw.
- 4. The RSH series is not a standard "quickdraw" holster but rather a safety one and is to be used as such.

AVAILABLE FOR

Glock, IWI Israel, Sig/Sauer

Holster Material Mold injected nylon formula. Holster Mechanism Trigger retention.

Trigger Retention Active retention which holds the weapon on the trigger guard until released with the holder's forefinger.

LOCKING SYSTEM REFINED



A Contraction of the second se

SWCH



TA2CH

0

Pat B stee man





<u>FITTING</u>

Duty, Off Duty, Concealed Carry, Military.

HOW TO USE

- 1. Tighten your belt.
- 2. Place the holster on your hip and make sure the paddle is pushed all the way down on your belt.
- 3. To release and draw, push the release button while taking grip of the gun.

AVAILABLE FOR

1911, Glock, H&K, Smith & Wesson, Beretta, Taurus, Springfield, Sig/Sauer

Holster Material Mold injected nylon formula.

Holster Mechanism Thumb release trigger retention With / Without Level II safety.

Trigger Retention Active retention which holds the weapon on the trigger guard until released with the holder's thumb.















🙆 DB

FITTING

Duty, Off Duty, Concealed Carry, Military.

HOW TO USE

- 1. Tighten your belt.
- 2. Place the holster on your hip and make sure the paddle is pushed all the way down on your belt.
- 3. Make sure the level II safety is open.
- 4. To release and draw, push the thumb release downwards while taking grip of the gun.

AVAILABLE FOR

Beretta, Glock

Holster Material Mold injected nylon formula.

1

DRAW

UP!

Holster Mechanism Hinge + Passive retention with safety strap.

Trigger Retention Fobus passive retention system allows an instinctive and quick draw of the gun and is proven to be the most effective way to draw a weapon.





RBT19G Bundle



RBT17 LS





FITTING

Duty, Off Duty, Concealed Carry, Military.

HOW TO USE

- 1. Tighten your belt.
- 2. Place the holster on your hip and make sure the paddle is pushed all the way down on your belt.
- 3. Release the safety strap.
- 4. Draw fast and decisively in an upwards motion.
- 5. To holster the weapon, insert the barrel first and then snap the gun into place.

AVAILABLE FOR

Glock, Smith & Wesson, Walther, H&K, Taurus

Holster Material Mold injected polymer formula. Holster Mechanism Passive retention.

Trigger Retention Fobus passive retention system allows an instinctive and quick draw of the Magazine. The pouch mechanism acts like a spring on the back of the magazine area and holds it firmly in place.

FOR EXTRA FEED



6945

DSS2

6

6900ND





FOBU

1551/

MAGAZINE POUCHES

FITTING


Duty, Off Duty, Concealed Carry, Military.

HOW TO USE

- 1. Tighten your belt.
- 2. Place the pouch on your hip and make sure the paddle is pushed all the way down on your belt.
- 3. Draw fast and decisive, in an upwards motion.

AVAILABLE FOR

Glock, Most 9mm, 45 cal, 0.22, 380, 0.40S&W



<u>Magazine Fit</u> Combo Pouch: Cuffs+Magazine, Flashlight + Magazine.

Pouch Material Mold injected polymer formula.

Pouch Mechanism Passive retention.

<u>Passive Retention</u> Fobus passive retention system allows an instinctive and quick draw of the magazine.

The pouch mechanism acts like a spring on the back of the magazine area and holds it firmly in place.







RP2 + DSS2 + DSS3

RP2 + DSS3 + HSP2





RP2 + DSS2 + HSP2



RP2

COMBO OPTIONS

ABOUT

The RP2 is a double rails system platform that offers multiple combinations of carry options. As demonstrated, users can switch between different pouches of their choice, using the same RP2 platform.

HOW TO USE

- 1. Place the RP2 platform on your waist
- 2. Choose your pouch's combination and place it on the RP2 platform by sliding each one of the pouches down the RP2's rails system
- 3. Tighten your belt. You are ready to go.

CARRY ANY WAY



PADDLE

RT





Ankle



BH ND RT



BH ND



MEX

Vario RT

KTF SR





RP1





MND



RPS

MOUNTING OPTIONS

Paddle: Fixed Double-Component Paddle

RT: Rotating Double-Component Paddle

BH: Fixed 3&4cm Belt Holder

BH RT: Rotating 3&4cm Belt Holder

BHP: Fixed 6cm Belt Holder

BHP RT: Rotating 6cm Belt Holder

Low Ride: Three Positions Low Ride Belt Holder

Vario RT: Variable, Rotating Belt Holder

EX: Thigh Rig – drop leg extension unit for all Fobus rotating (RT) holsters & pouches

TRP212: Tactical Thigh Rig with 1xTRP1 Rotating Attachment Plate & 2xTRP2 Rails Plates

Ankle: Ankle rig for all Fobus holster

KTF SR: Shoulder Rig for all Fobus rotating (RT) holsters & Pouches

MND: Modular lightweight load carrying equipment, for all Fobus rotating (RT) holsters & pouches

RP's Platforms: The RP is a rails system platform that offers multiple combinations of carry options. Users can switch between different pouches of their choice, using the different RP systems







GLR440





LIGHTHOUSE I

LIGHTHOUSE I







<u>DSS3</u>

Adjustable Carier for Flash-Lights and Pepper Spary

<u>GLR440</u>

Tactical Stock: for full size Glock pistols, except Gen. 4

<u>M3</u>


Laser & Flashlight Holder

LIGHTHOUSE

A guard to cover and protect your rail mounted pistol accessories, fits Fobus' RBT holsters.

Improves retention of the pistol even when the holster retention strap is undone.

Available in 3 sizes to accommodate multiple accessory dimensions.







Fobus T-shirt







Fobus Ball Caps

AR-B





Fobus Ball Caps in Khaki & Brown Color

• ACCESSORIES

Fobus Belt

1.75" Tacticool Picatinny/AR-15 Pin Style Belt

Fobus Lizard

Fobus Polymer Lizard: for safely storing the cables of your mobile phone charger and headphones (cables not included)

Fobus T-Shirt Fobus Mouse-Grey T-Shirt