
SPECIFICATIONS

26.5 lbs. 1 Product Weight: Weight Capacity: 250 lbs. (350 lbs. with HD configuration) Seat-to-Floor 15"-19.5" front 14.5"-19" rear 12.5"-16.5" front (Ultra Hemi) 12.5"-19" rear (Ultra Hemi) Width: 14"-21" (HD: 18" - 22") Depth: 14"-20" (HD: 18" - 20") Seat Sizes:

(Available in 1" increments)

COLORS

METALLIC





NON-METALLIC



WATER TRANSFER PRINTING



(Inset: Digital

OPTIONS

31 113113	
REAR WHEELS:	20", 22", 24", 25" & 26" Spinergy wire spoke 22", 24" 25" & 26" Spinergy Light Extreme (available in red, yellow, blue, white, pink green, orange and black) 24", 25" & 26" Spinergy Sport Light Extreme (available in red, yellow, blue, white, pink, green, orange and black) 20", 22" & 24" Composite mag One-arm drive system
TIRES:	22," 24", 25" & 26" 110 PSI Primo tire 24" & 26" Aggressive knobby tire 20", 22", 24" & 26" Everyday gray tire 20", 22", 24" & 25" Polyurethane tire (24" also available in light gray) 26" Kenda mountain bike knobby tires (available in black or gray) 24" & 26" 110 PSI Primo colored tires (available in red, blue or yellow) 24", 25" and 26" Schwalbe Marathon Plus and Marathon Plus Evolution
HANDRIMS:	20", 22", 24", 25" & 26" Aluminum 22", 24", 25" & 26" Vinyl-coated 20", 22", 24", 25" and 26" Projection (vertical or 45° oblique) 22", 24", 25" & 26" Natural-Fit (available in standard or super grip) 24" Natural-Fit LT (available in standard or super grip) 24" Spinergy FlexRims 20", 22", 24" Chrome
AXLE PLATES:	Standard (0°, 1.5°, 3° camber options) Amputee (0°, 1.5°, 3° camber options)
CASTERS:	4", 5", 6" & 8" composite 4", 5" & 6" soft roll 5" aluminum 4" light-up casters 4" colored casters (available in red, blue, green, orange, yellow or clear) 4", 5", 6" and 8" black, smooth 3-spoke tires 6" pneumatic and 8" pneumatic or flat-free polyurethane casters
FORKS:	5" or 8" quick release forks 5" or 8" bolt-on forks Frog Legs suspension forks 60mm forks (for use with 8" pneumatic casters only) Caster pin locks
WHEEL LOCKS:	Pull-to-lock Pull-to-lock with extensions Cable-linked, unilateral Push-to-lock Push-to-lock with extensions Wheel locks Scissor locks Hill holder
ARMRESTS:	12" tubular swing-away (desk length) Height-adjustable drop-in (desk or full length) Locking or non-locking, flip-up (depth adjustable only) Height-adjustable, flip-back, dual post armrests (desk or full length)
BACK CANES:	Straight, with or without push handles Angle-adjustable, with or without push handles 8 degree with push handles Straight reinforced Depth-adjustable frame option with fold forward back canes
BACKS:	Standard nylon sling with convenience pocket Tension-adjustable upholstery Synergy® Shape Back
FRONT RIGGINGS:	Aluminum, bi-directional swing-away leg rests, 60°, 70°, 70° tapered, 80° and 90° Elevating leg rests with calf pads Comfort adjust footplates Angle-adjustable foot plates Nylon heel loops
ACCESSORIES:	Height-adjustable, removable anti-tip wheels Composite side guards Aluminum side guards Lap belt Quantum® backpack Spoke protectors Transit securement package Gel tubular arm cover Case Logic underseat organizer bag Embroidered patches Combat, cane and crutch holder

1) Standard configuration: 16" x 16", 19" backrest, sling upholstery, push-to-lock brakes, 24" spoke wheels, 1-3/8" pneumatic tires, 6" casters (not including leg rests)

NOTE: All options not available in all configurations. Check order form for compatibility.

Beamsville, Ontario • 888-570-1113 • www.quantumrehab.com The information contained herein is correct at the time of publication. We reserve the right to alter specifications without prior notice.







The Litestream® XF

ultralight manual wheelchair uses a unique, innovative, rigidizing double X folding frame that delivers the versatility and performance of a rigid frame while folding to a width of only 9" for easy transport. The Litestream XF accepts a broad selection of accessories to meet a wide variety of needs and personal preferences while remaining an excellent overall value. The Litestream XF is also available in an HD configuration that weighs just 39 lbs. and features a cane-to-cane rigidizing bar for added stability.

FORKS

WHEEL LOCKS

Pull-to-lock

Push-to-lock



Frog Legs

suspension

fork



Available as quick-

release or high

angle bolt-on



60mm fork

(for use with 8"

pneumatic or flat-free

polyurethane casters only)





Caster pin lock

(available as

bolt-on only)



Pull-to-lock

with extension



holder

Push-to-lock

with extension



unilateral wheel locks (for use with one-arm drive system)

REAR WHEELS



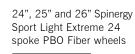
20", 22", 24", 25" and 26" high-performance Spinergy wheels feature double-wall rims with straight-pull spokes for reduced weight and optimal durability



22", 24", 25" & 26" Spinergy Light Extreme 12 spoke PBO Fiber wheels

AVAILABLE COLORS:





AVAILABLE COLORS:



20", 22", and 24" Skyway

are exceptionally durable and

Tuff composite mag wheels

low maintenance

24" lightweight, quick-

release, one-arm drive

system with aluminum

handrim



6" pneumatic casters



CASTERS



4". 5". 6" & 8" composite casters feature precision bearings and long-life poly tires



casters smooth lumps and bumps in everyday use



4" light-up casters



5" aluminum casters

with precision bearings

4" colored casters available in red, blue, green, vellow, orange or clear



4", 5", 6" & 8"

black, smooth

3-snoke tires

8" pneumatic or flat-free polyurethane casters

HANDRIMS



20". 22". 24". 25" and 26" Projection Handrim

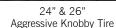


FlexRims



22". 24". 25" and 26" Natural-Fit and 24" Natural-Fit LT Handrim (available in standard or super grip)

TIRES





20", 22", 24" & 26" Everyday Gray Tire



20", 22", 24" & 25" Polyurethane Tire (24" also available in light gray)





24" and 26" 110 PSI Primo Colored Tire



26" Kenda Mountain Bike Knobby Tires



24", 25" and 26" Schwalbe Marathon Plus Evolution



LEG RESTS



Elevating bi-directional leg rests with swing-away calf pads



60°, 70°, 70° tapered, 80° and 90° aluminum bi-directional swing-away leg rests



10-degree comfort adjust footplates in 4.25", 5" and 6" widths



Angle-adjustable footplates in 5.5", 6.5" and 7.5" widths



Nylon heel loops

BACK OPTIONS



Depth-adjustable frame option with fold forward back canes



Tension-adjustable upholstery



Standard nylon sling



Synergy[®] SHAPE back



TRANSIT SECUREMENT

The Transit Securement Package allows convenient securement of the Litestream® XF for safe transport. For additional information, please refer to the Transit Securement Package brochure.

ACCESSORIES AND PERSONALIZATION



Height-adjustable

anti-tips



Composite

side guards

Quantum®

backpack



Aluminum

side guards

Case Logic underseat

organizer bag





Spoke protector



Combat, cane & crutch holder





12" tubular, swing-away, desk-length armrests (shown with optional gel arm covers)



Locking or non-locking, flip-up armrests (for use with depthadjustable option only)



Height-adjustable, flip-back,

dual post armrests

Height-adjustable drop-in armrests (desk or full length)





(vertical or 45° oblique)



