mott corporation

■ Mott Filter Housings for **Bio-Processing**



Mott Sanitary Filter Housing

Mott High Purity sanitary inline housings are designed for pharmaceutical, biotech, and food and beverage process gas filtration applications. These housings hold one single open-ended sanitary style filter cartridge. Benefits of this housing are:

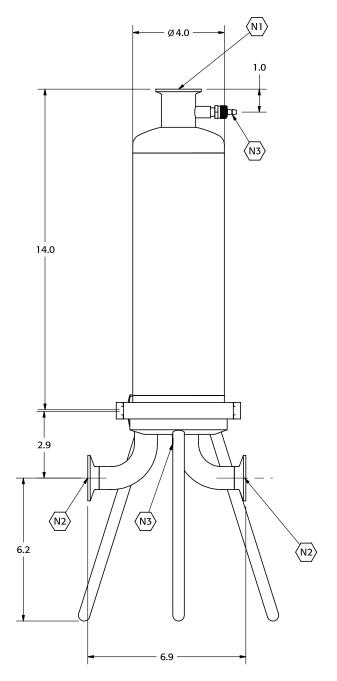
Features

- Low hold-up volume maximizing product recovery
- Available in T-Line or Inline Designs
- 20 Ra Electro-polished internal finish
- Locking flanges with 2-226 all-metal filter cartridges. No need for springs or bayonet caps
- Easy-draining features allow quick removal of product, CIP solution, and steam condensate

- Automated orbital welding produces consistent high-quality welds
- Quick connect/disconnect vent coupling enables easy hook-up to filter integrity test systems
- Manufactured for use under cGMP

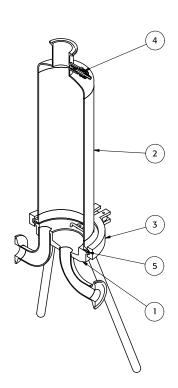
high purity products

T-Style Gas Filter Housings



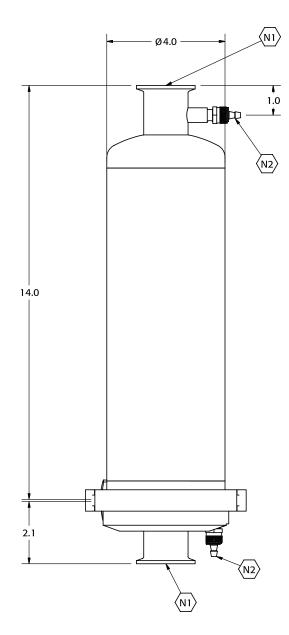
Part Number	HS0117TLVD			
Description		h, 226F, T-sty, threaded legs,		
	vent valve in	1 1/2" sanitary gauge port, drain		
	valve in base,	, 1" sanitary inlet and outlet		
Design Conditions				
Vessel Mean Average Working		150 PSI (10.34 bar)		
Pressure				
Design Temperature		300°F (149°C)		
Min Design Metal Temp		-20°F (-28.9°C)		
Hydrostatic Test Pressure		225 PSI (15.51 bar)		
Corrosion Allowance		0.0		
Materials of Construction				
Shell		316L SA 312		
Head		316L SA 240		
Base		316L SA 240		
Gasket		Silicone USP Class VI		
Flange		316L SA 240		
Bolts/Clamp		Clamp 304 SS		
Valve Tip		Kynar		
Finish Requirem	ents			
Interior		20μ RA		
Exterior		32µ RA		
Volume and Wei	ght			
Internal Volume		0.08 CU. FT		
Empty Weight		12 lbs		
Full Weight		18 lbs		
Nozzle Schedule	e			
N1		1 1/2"		
N2		1" Sanitary Ferrule		
N3		1/4" Hose Barb Valve		





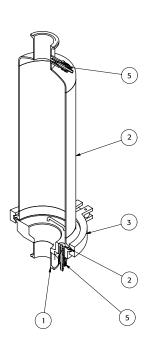
mott corporation

Inline Style Gas Filter Housings

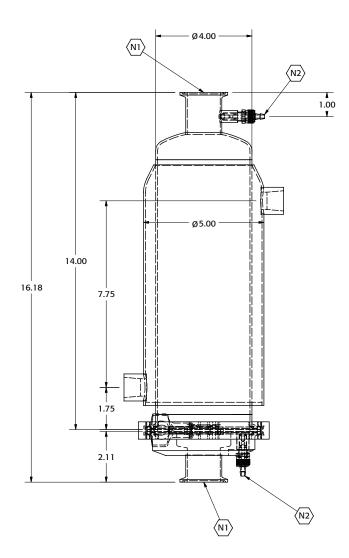


Part Number	HS0117NXVD	15SNS	
Description	1 round 1 hig	h, 226F, inline sty, vent	
		' sanitary, drain valve in base,	
	1" sanitary inl	et and outlet	
Design Conditions			
Vessel Mean Average Working		150 PSI (10.34 bar)	
Pressure			
Design Temperature		300°F (149°C)	
Min Design Metal Temp		-20°F (-28.9°C)	
Hydrostatic Test Pressure		225 PSI (15.51 bar)	
Corrosion Allowance		0.0	
Materials of Construction			
Shell		316L SA 312	
Head		316L SA 240	
Base		316L SA 240	
Gasket		Silicone USP Class VI	
Flange		316L SA 240	
Bolts/Clamp		Clamp 304 SS	
Valve Tip		Kynar	
Finish Requirem	ents		
Interior		20μ RA	
Exterior		32μ RA	
Volume and Wei	ght		
Internal Volume		0.08 CU. FT	
Empty Weight		12 lbs	
Full Weight		18 lbs	
Nozzle Schedule)		
N1		1 1/2" Sanitary Ferrule	
N2		1/4" Hose Barb Valve	



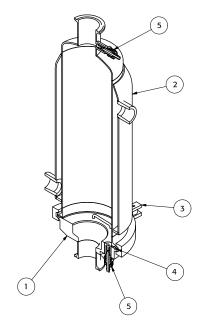


Inline Style Filter Housings with Optional Steam Jacket



Part Number	HS0117NXVD	HS0117NXVD15SJS		
Description	1 round 1 high	n, 226F, inline-sty, vent valve		
	in 1 1/2" sanita	ary, drain valve in base, 1"		
		and outlet with optional steam		
	jacket with 1/2	2" NPT female connections		
Design Conditions				
Vessel Mean Average Working		150 PSI (10.34 bar)		
Pressure				
Design Temperature		300°F (149°C)		
Min Design Metal Temp		-20°F (-28.9°C)		
Hydrostatic Test Pressure		225 PSI (15.51 bar)		
Corrosion Allowance		0.0		
Materials of Construction				
Shell		316L SA 312		
Head		316L SA 240		
Base		316L SA 240		
Gasket		Silicone USP Class VI		
Flange		316L SA 240		
Bolts/Clamp		Clamp 304 SS		
Valve Tip		Kynar		
Finish Requiren	nents			
Interior		20μ RA		
Exterior		32μ RA		
Volume and We	ight			
Internal Volume		0.08 CU. FT		
Empty Weight		12 lbs		
Full Weight		20 lbs		
Nozzle Schedul	e			
N1		1 1/2" Sanitary Ferrule		
N2		1/4" Hose Barb Valve		
N3		1/2" Female NPT		

Mott can assist with sizing a housing and filtration solution for your application's fluid, flow and pressure. For assistance email us at **Quest@mottcorp.com** or call us at **1-800-289-6688 (1-800-BUY-MOTT)** to speak with a High Purity Product representative.



mott corporation

