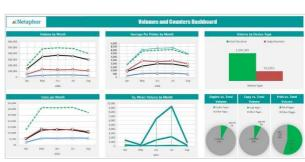
Enabling Managed Print Services

SiteAudit Analyzer – The Next-Generation Reporting Tool for MPS Fleet Managers





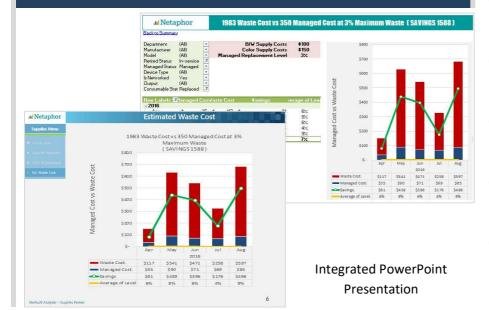
Netaphor

Software

SiteAudit Analyzer bar chart reports the optimal fleet size based on volume, age, utilization and more.

SiteAudit Analyzer v2.0

SiteAudit Analyzer[™] is the next-generation fleet analysis and reporting tool. MPS users select from single or across multiple customers and connect SiteAudit data to a set of analysis charts. Analysis filters provide chart flexibly before inclusion into reports and presentations. It uncovers cost savings opportunities such as supply waste or used to show monthly volume trends. Two capability levels are offered, the OneClick user easily works with a set standard report charts. The Designer user can create custom charts to meet any reporting requirement.



- Fleet Analysis and Reporting for Audit and Fleet Management
- Show Volume Trends in Microsoft PowerPoint or MS Word Reports
- Analyze Inventory Mix Against Fleet Age and Utilization
- Perform Single Customer Analysis or Across Multiple Customers
- Quickly Establish Optimal Fleet Sizes for Audit Proposals
- Identify and Chart Supply Replenishment Problems
- OneClick Users Easily Produce Report Analysis and Charts
- Designer Users Create Custom Analysis and Charts

Netaphor SiteAudit Analyzer The Ultimate MPS Analysis and Reporting Tool



Analyzer Reports Include:

- Inventory Analysis
- Volume Trending
- Consumable Usage
- Fleet Health Analysis
- Optimized Deployment
- MPS Snapshot Analysis

Optional Reports:

- TCO and Assessment
- Quarterly Business Review
- Security Assessment

SiteAudit Analyzer

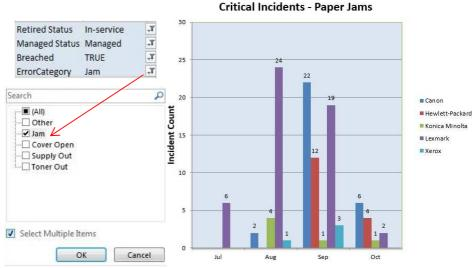
Supported Products SiteAudit OnSite SiteAudit Hosted SiteAudit Compact

Version 6.2 and later

Platforms Windows 8.1, 10; Windows Server 2012/R2/ & later

Prerequisites Microsoft Excel 2010 or 2013/2016/Office365

SiteAudit Analyzer License



OneClick users simply select an analysis filter such as Paper Jam. The corresponding Fleet Health chart adjusts their selection in the report.

User Capabilities	OneClick	Designer
• Use All Analyzer Reports	\checkmark	\checkmark
 Single or Multi-Customer Reports 	\checkmark	~
 Adjust Report Filters 	\checkmark	\checkmark
 Schedule Analyzer Reports 	\checkmark	\checkmark
o Build Custom Reports	×	\checkmark

SiteAudit Analyzer provides two-levels of capability, the OneClick user and Designer user



ISV/Software Solutions

2019 NETAPHOR SOFTWARE, INC. All trademarks, trade names, service marks and logos referenced herein belong to their respective companies. Pick Award, Buyer Laboratory LLC 20 Railroad Ave, Hackensack NJ 07601 USA 04.2017











III Netaphor

Corporate office: Irvine, California USA Contact: 1 949 470 7955 www.netaphor.com