

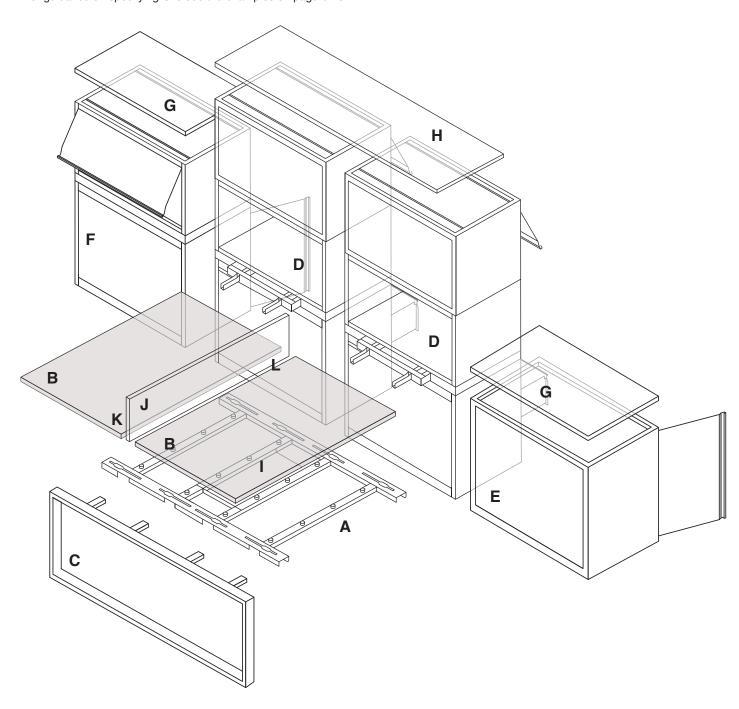




## Specifying Olio

Olio is a fully integrated desking and storage system, combining desks and various storage options into one product. Olio features shared components, multiple configurations and an innovative cable management system.

For guidance on specifying Olio see the examples on page 6-13



- A. 1x 1600mm sliding desk frame.
- B. 2x 775mm x 1600mm desk top.
- C. 1x Universal rectangular loop leg.
- D. 2x Desk connecting level 3 storage with pass through outwards facing flipper and drawers.
- E. 1x Freestanding level 1 hinged door unit.
- F. 1x Freestanding level 2 hinged door unit with desk facing flipper.

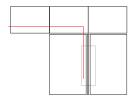
- G. 2x MFC 800mm single unit storage tops.
- H. 1x MFC 1600mm flyover storage tops.
- I. 1x back-to-back cable tray.
- J. 1x 1600mm desk mounted screen.
- K. 2x Screen end strips.
- L. 1x Screen post set.

Olio is built up from many parts, the following parts are required for the illustrated configuration. For help with specifying Olio please contact Flexiform on 01274 706206.


### PARTS & ORDERING

DIAGRAM REF.	CODE	DESCRIPTION	QTY
А	OBB1616 ***	1600mm sliding desk frame	1
В	OTOP16X775 ***	775mm x 1600mm desk top	2
С	ORLEG16 ***	Universal rectangular Loop Leg	1
D	OL308S01 *** *** ***	Desk connecting level 3 storage with pass through,	2
		outwards facing flipper and drawers	
E	OL108S02X ***	Freestanding level 1 hinged door unit	1
F	OL208S05X *** *** ***	Freestanding level 2 hinged door unit with desk facing flipper	1
G	OTPM475X800 ***	MFC 800mm single unit storage tops	2
Н	OTPM475X1600 ***	MFC 1600mm flyover storage tops	1
1	PBBTRAY1600 ***	Back-to-back cable tray	1
J	SPB Required	1600mm desk mounted screen	1
K	JSCRENDCVR405	Screen end strips	2
L	JSCRDSBKT30JOS	Screen post set	1

### **CABLE MANAGEMENT - FEED OPTIONS**



A. Power and data is fed from the walls through 33mm diameter "knock out" holes in the cabinets into cable trays – (rubber grommets supplied).



B. Power and data is fed up through central cable tower and into the underdesk cable trays.



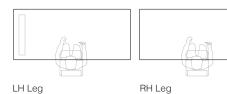
C. Power and data is fed up through the storage cabinets and into the underdesk cable trays

# Popular single & side to-side configurations



A.	OTPM475X800 ***	MFC flyover top 475mm x 800mm front to back grain	x1
B.	OL208S08 *** *** ***	Level 2 open unit and desk facing flipper	x1
C.	OTOP16X800 ***	Desktop 1600mm x 800mm x 25mm MFC	x1
D.	OSS1608 ***	1600mm single frame*	x1
E.	OGLEG08RH ***	800mm goalpost leg right handed**	x1
F.	PSTRAY1600 ***	Single cable tray	x1


Optional Extras: screen (x1), screen end strips (x2), modesty panel (x1)



<sup>\*</sup> If a screen is to be added, order OSS16PUNI\*\*\*

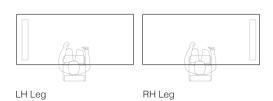
<sup>\*\*</sup> Make sure you specify correct leg

### Side-to-side Desk



A.	OTPM475X800 ***	MFC flyover top 475mm x 800mm front to back grain	x1
B.	OL208S08 *** *** ***	Level 2 open unit and desk facing flipper	x1
C.	OTOP16X800 ***	Desktop 1600mm x 800mm x 25mm MFC	x2
D.	OSS1608 ***	1600mm side-to-side frame with slide rails*	x2
E.	OGLEG08RH ***	800mm goalpost leg right handed**	x1
F.	OTWR08 ***	800mm tower	x1
G.	PSTRAY1600 ***	Single cable tray	x2


**Optional Extras:** screens (x2), screen fittings (top link (x1), bottom link (x1), end strips (x2), modesty panel (x2)



<sup>\*</sup> If a screen is to be added, order OSS16PUNI\*\*\*

<sup>\*\*</sup> Make sure you specify correct leg

# Popular back-to-back configurations

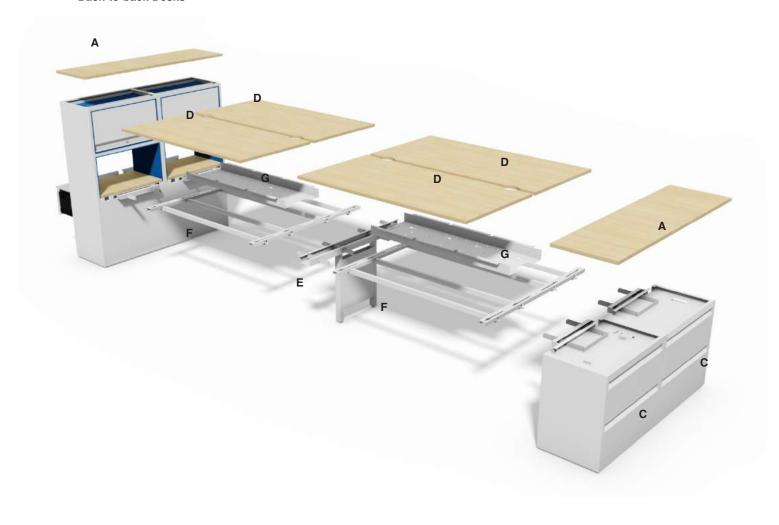


A.	OTPM475X1600 ***	MFC flyover top 475mm x 1600mm front to back grain	x1
В.	OL208S06 *** *** ***	Level 2 door unit with desk facing box	x2
C.	OTOP16X800SCOOP ***	Desktop 1600mm x 800mm x 25mm MFC *	x2
D.	OBB1616 ***	1600mm back-to-back frame with slide rails	x2
E.	OGLEG16 ***	1600mm goalpost leg	x1

Optional Extras: cable tray (x1), screens (x1), screen end strips (x2), screen posts (x1)

<sup>\*</sup> If a screen is to be added, order OTOP16X775 \*\*\*

### **Back-to-back Desks**



A.	OTPM475X1600 ***	MFC flyover top 475mm x 1600mm front to back grain	x2
B.	OL308S02 *** *** ***	Level 3 drawer unit with pass through and desk facing flipper	x2
C.	OL108S01 ***	Level 1, 2 drawer lateral unit	x2
D.	OTOP16X800SCOOP ***	Desktop 1600mm x 800mm x 25mm MFC*	x4
E.	OTWR16 ***	1600mm tower and rail	x1
F.	OBB1616 ***	1600mm back-to-back frame with slide rails	x2
G.	PBBTRAY1600***	Back-to-back cable tray	x2

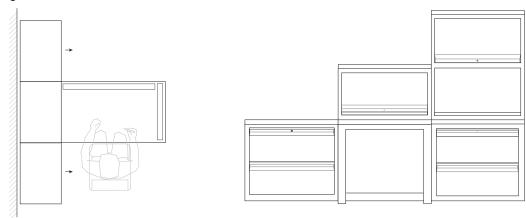
 $\textbf{Optional Extras:} \ \text{screens (x2), screen fittings (top link (x1), bottom link (x1), end strips (x2), screen posts (x2)\\$ 

 $<sup>^{\</sup>star}$  If a screen is to be added, order OTOP16X775  $^{\star\star\star}$ 

## Olio Configurations

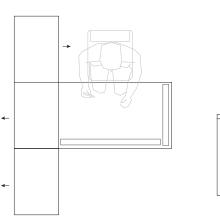
### **Configuration 1**

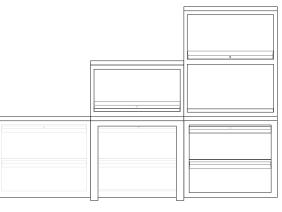
Against a wall. Plan view and side view.



OSS1608 ***	1600mm side-to-side sliding frame	x1
OTOP16X800 ***	Desktop 1600mm x 800mm x 25mm (WxDxH)	x1
JMOD1600 *** P	1600mm modesty panel	x1
OGLEG08RH ***	800mm right hand single leg	x1
PSTRAY1600 ***	1600mm side-to-side cable tray	x1
OL108S01X ***	Level 1, 2 drawer lateral filer	x1
OL208S08 *** *** ***	Level 2 open unit and flipper	x1
OL308S01X *** *** ***	Level 3, 2 drawer lateral with pass through and flipper	x1
OTPM475X800 ***	MFC top with grain running front to back	х3
FSTORBAL08	Counterbalance weight	x2

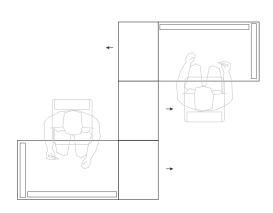
### Configuration 2

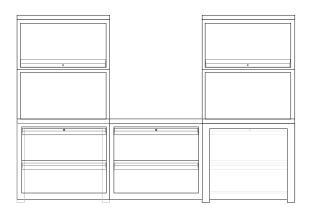




OSS1608 ***	1600mm side-to-side sliding frame	x1
OTOP16X800 ***	Desktop 1600mm x 800mm x 25mm (WxDxH)	x1
JMOD1600 *** P	1600mm modesty panel	x1
OGLEG08LH ***	800mm left hand single leg	x1
PSTRAY1600 ***	1600mm side-to-side cable tray	x1
OL108S01X ***	Level 1, 2 drawer lateral filer	x1
OL208S02 *** *** ***	Level 2, 2 drawer and flipper	x1
OL308S01X *** *** ***	Level 3, 2 drawer lateral with pass through and flipper	x1
OTPM475X800 ***	MFC top with grain running front to back	хЗ
FSTORBAL08	Counterbalance weight	x2

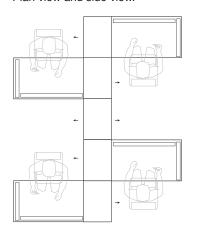
Configuration 3
Plan view and side view.

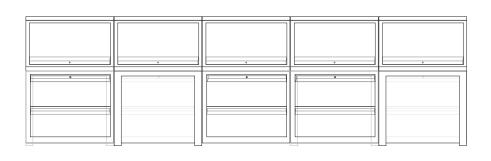




OSS1608 ***	1600mm side-to-side sliding frame	x2
OTOP16X800 ***	Desktop 1600mm x 800mm x 25mm (WxDxH)	x2
JMOD1600 *** P	1600mm modesty panel	x2
OGLEG08RH ***	800mm right hand single leg	x2
PSTRAY1600 ***	1600mm side-to-side cable tray	x2
OL108S01X ***	Level 1, 2 drawer lateral filer	x1
OL308S02 *** *** ***	Level 3, 2 drawer lateral with pass through and flipper	x2
OTPM475X800 ***	MFC top with grain running front to back	x3
FSTORBAL08	Counterbalance weight	x1

### **Configuration 4**

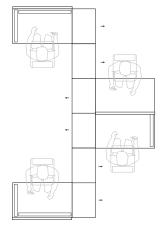


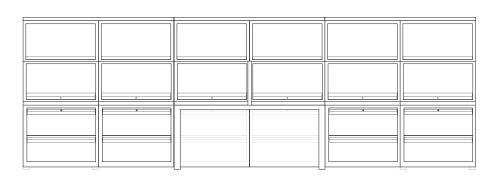


OSS1608 ***	1600mm side-to-side sliding frame	x4
OTOP16X800 ***	Desktop 1600mm x 800mm x 25mm (WxDxH)	x4
JMOD1600 *** P	1600mm modesty panel	x4
OGLEG08RH ***	800mm right hand single leg	x4
PSTRAY1600 ***	1600mm side-to-side cable tray	x4
OL208S02 *** *** ***	Level 2, 2 drawer filer with flipper	x4
OL208S02X *** *** ***	Freestanding Level 2 2 drawer filer with flipper	x1
OTPM475X1600 ***	Flyover MFC top with grain running front to back	x2
OTPM475X800 ***	MFC top with grain running front to back	x1
FSTORBAL08	Counterbalance weight	x1

## Olio Configurations

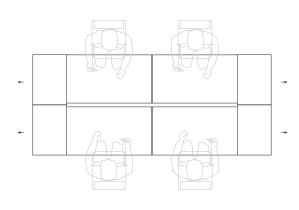
### **Configuration 5**





OBB1616 ***	1600mm back-to-back side frame	x1
OSS1608PUNI ***	1600mm side-to-side frame with PUNI rail	x2
OGLEG16 ***	1600mm universal goalpost leg	x1
OTOP16X775 ***	Desktop 1600mm x 775mm x 25mm (WxDxH)	x2
TOP16X80 ***	Desktop 1600mm x 800mm x 25mm (WxDxH)	x2
OGLEG08RH ***	800mm RH single leg	x1
OGLEG08LH ***	800mm LH single leg	x1
PBBTRAY1600 ***	1600mm back-to-back cable tray	x1
PSTRAY1600 ***	1600mm side-to-side cable tray	x1
JSCRDSBKT30	Screen posts	х3
JSCRENDCVR405	Screen end cover	х3
0L308S06 ***	Level 3, 2 drawer with flipper and pass through	x4
SPB SCREEN	1600mm screen	x3
OTPM475X1600 ***	Flyover top with grain running from front to back	x2
FSTORBAL08	Counterbalance weights	x2
0L308S06X ***	Freestanding level 3, 2 drawer with flipper and pass through	x2
JMOD1600 *** P	Modesty panels	x2

### Configuration 6





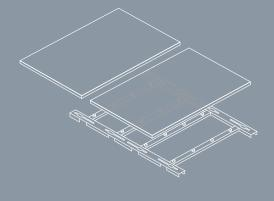
OBB1616 ***	1600mm back-to-back slide frame	x2
OTOP16X775 ***	Desktop 1600mm x 775mm x 25mm (WxDxH)	x4
OTWR16 ***	1600mm tower and rail	x1
SPB SCREEN	1600mm screen	x2
JSCRDSBKT30	Screen posts	x2
JSCREDCVR405	Screen end strips	x1
JSCRTL	Screen top link	x1
JSCRBL	Screen bottom link	x1
PBBTRAY1600 ***	1600mm back-to-back cable tray	x2
OL108S01 ***	Level 1, 2 drawer storage	x2
OL308S06 *** *** ***	Level 3, 2 drawer with flipper and pass through	x2
OTPM475X1600 ***	MFC flyover top with front to back grain	x2

Olio Checklist			
Frame (s)	Cable trays	Storage	Screen end strips
Leg (s)	Modesty panel	Screen	Screen top & bottom links
Cable tower	Desk tops	Storage tops	Screen post
Counterbalance weight			

## Olio QuickGuide

### SELECT DESK TOP

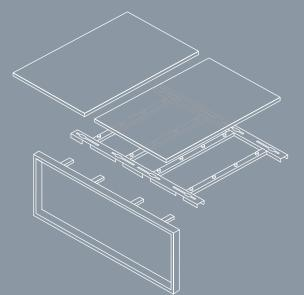
Rectangular or a scoop top. The choice of top will change depending upon choice of underframe.



### SELECT DESK FRAME(S)

The type of underframe will vary depending on the inclusion of desk mounted screens

- If a screen is required on a single sided desk select a frame with PUNI rail. See page 19.
- Choose appropriate cable tower to link desks. See page 19.
- Choice of desks: Single desk, side-to-side desk or back to-back desk See page 18 and 19.



### **DECISIONS TIME**

- Storage. The desk is supported on storage units only
- Storage and legs. The desk is supported by storage and legs.
- Storage can be included on either one side or both sides of the desk.

### PLANNING CABLE MANAGEMENT

Choose a cable feed option: wall, cable tower, or up through the storage unit.

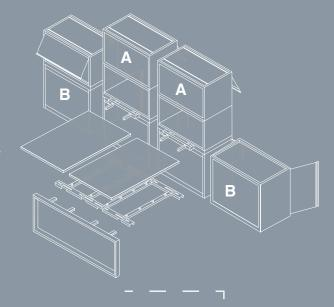
- Cables can be clamped and segregated via plastic holders inside cabinet.
- Cabinets are supplied with vertical cable tidy within lower part of carcass
- Cable entry/exit is suitable for Wieland connectors only
- Desk cable trays are at same height as cabinet cable tray allowing for easy cable routing.

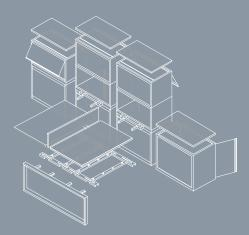
### STORAGE

Storage is available in 3 levels with various storage options – flipper, open, drawer, hinged door or tambour. One connecting unit is required per end of single or side-to-side desks. Two connecting units are required per end of a back-to-back desk configuration. (A) Freestanding units are available to extend the storage (B).

### STORAGE & LEGS

If storage is desired on only one side, legs must be specified on the opposite side (as shown on diagram).





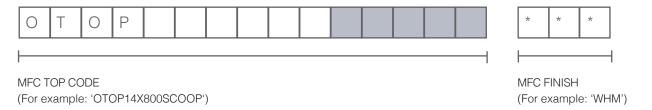
### SCREENS, TOPS & CABLE TRAYS

Storage is not supplied with MFC tops. Tops must be specified separately. Flyover MFC tops are available to cover multiple units.

## OLIO DESK TOPS



### HOW TO SPECIFY OLIO DESK TOP



Desktops are specified individually per workstation and change depending on whether a screen is to be used. For a 2 man desk with no screen, order 2 rectangular tops with a scoop edge for access to the cable tray. The code would be OTOP16X800SCOOP\*\*\* (x2).

Select a 800mm scoop top when no screen is required.

Select a 775mm deep desk top when a screen is to be fitted (back-to-back desks only). Select a 800mm top for single or side-to-side.

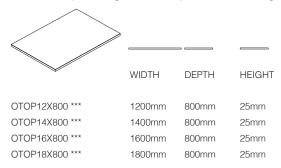
MFC Finishes/ Matching Edge MFC Finishes/ Contrasting Edge Light Oak MOK White/ oak edge WHO White WHM White/ Multiplex edge WHX Beech MOB MOM Maple Grey MOG MOW Walnut Romano Cherry **RCM** 

### **OLIO DESKING & STORAGE**

### MFC TOPS

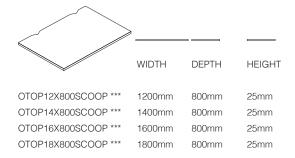
### Rectangular MFC Top Suitable for Single and Side-to-side desks,

800mm deep rectangular desk top. Suitable for single or side-to-side desks.



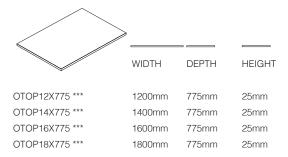
### Rectangular MFC Top with Scoop, suitable for Single and Side-to-side desks, or Back-to-back Desks (when a screen isn't fitted).

800mm deep rectangular desk top. Suitable for single or side-to-side desks. Suitable for back-to-back desks where a screen is not fitted. Order 2 for a 2 man back-to-back desk.



### Rectangular MFC Top for Back-to-back Desks (when a screen is fitted).

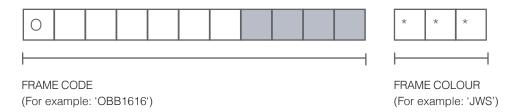
775mm deep rectangular desk top. Suitable for back-to-back desks where a screen is fitted. Order 2 for a 2 man back-to-back desk.



## OLIO DESK FRAMES



### HOW TO SPECIFY OLIO DESK FRAME



To order the 2 man back-to-back frame (pictured above) the code would be - OBB1616JWS

To join two frames together to create a 4 man bench, a back-to-back cable tower is required - OTWR16JWS

To extend the bench, a further frame and cable tower is required for every 2 man extension. OBB1616JWS and OTWR16JWS

A single desk or side-to-side desk frame will accommodate 1 person. To extend to a 2 man side-to-side desk, a single cable tower and a single desk frame is required for every 1 man extension.

#### Steel Finishes

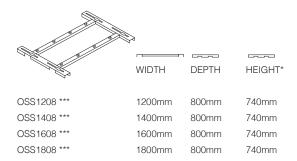
Silver	JOS	Regal Blue	RBS
Graphite	GGS	Signal Blue	SBS
Pale Grey	PGS	Ultramarine Blue	UBS
White	JWS	Tauben Blue	TGS
Black	BLS	Pastel Turquoise	PTS
Arrow Red	ARG	Pastel Mauve	PMS
Carmine Red	CRS	Khaki Green	KGS
Deep Orange	ORS		
Zinc Yellow	ZYS		
Fern Green	FGB		
Waterblue	WBS		
Sky Blue	SBB		

### **OLIO DESKING & STORAGE**

### **FRAMES**

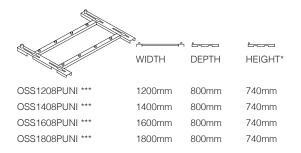
### Single Desk or Side-to-side Desk Frame.

Single desk or side-to-side desk frame. Legs and storage not included. Order top separately. \*Height measurement is final desk height.



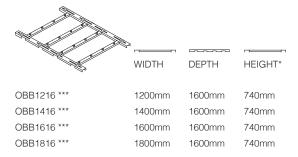
#### Single Desk or Side-to-side Desk Frame with PUNI rail for screens.

Single desk or side-to-side desk frame. Legs and storage not included. Includes PUNI rails to attach screens. Order top separately. \*Height measurement is final desk height.



### Back-to-back Desk Frame.

Back-to-back desk frame. Legs and storage not included. Order top separately. \*Height measurement is final desk height.



### Cable Tower.

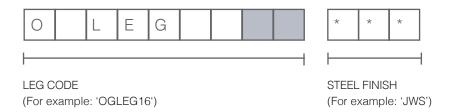
800mm cable tower (suitable for single and side-to-side desk) or 1600mm cable tower (suitable for back-to-back desks). \*Height measurement is final desk height. Includes height adjustable crank drilling.



## OLIO DESK LEGS



### **HOW TO SPECIFY OLIO DESK LEGS**



Olio has a choice of two leg frames – Goalpost or Rectangular loop.

To add a goalpost leg to the 2 man back-to-back desk previously selected with the intention of adding storage on to the other side (pictured above) the code would be OGLEG16JWS.

Single or side-to-side desks have right handed and left handed legs.

If legs are desired on both sides, see our Pico range.

Olio does not always require legs as it can be supported by storage on both sides.

### **Steel Finishes**

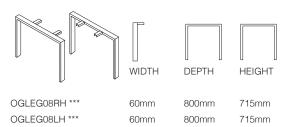
Silver	JOS	Waterblue	WBS
Graphite	GGS	Sky Blue	SBB
Pale Grey	PGS	Regal Blue	RBS
White	JWS	Signal Blue	SBS
Black	BLS	Ultramarine Blue	UBS
Arrow Red	ARG	Tauben Blue	TGS
Carmine Red	CRS	Pastel Turquoise	PTS
Deep Orange	ORS	Pastel Mauve	PMS
Zinc Yellow	ZYS	Khaki Green	KGS
Fern Green	FGB		

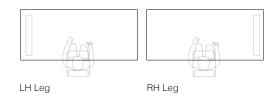
### **OLIO DESKING & STORAGE**

### **GOALPOST LEGS**

### Single or Side-to-side Desk Goalpost Leg.

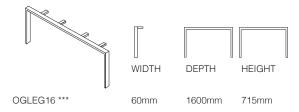
Right handed (RH) or left handed (LH). Includes height adjustable crank drilling.





### Back-to-back Desk Goalpost Leg.

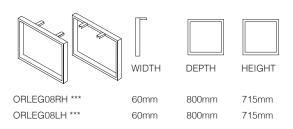
Universal leg (can be fitted on either side). Includes height adjustable crank drilling.

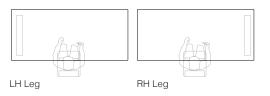


### RECTANGULAR LOOP LEGS

### Single or Side-to-side Desk Rectangular Loop Leg.

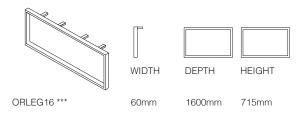
Right handed (RH) or left handed (LH). Includes height adjustable crank drilling.





### Back-to-back Desk Rectangular Loop Leg.

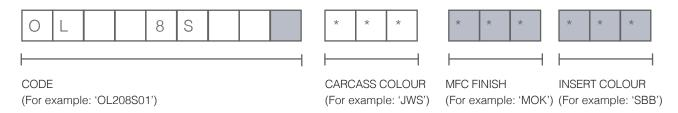
Universal leg (can be fitted on either side). Includes height adjustable crank drilling.



## OLIO STORAGE



### **HOW TO SPECIFY OLIO STORAGE**



To specify a Level 2 unit with a side filer and a pass through section with a white carcass, white MFC and a sky blue frame (pictured above) the code would be OL208S02JWSMOKSBB.

Olio storage comes in 3 levels and is available to attach to the desk (replacing legs) or as a freestanding unit. For back-to-back desks, 2 desk connecting storage units are needed per end. For single or side-to-side storage a unit is required per end.

Freestanding units have holes drilled in the side for cable management.

The first level of storage and whole units (hinged door or tambour) only requires the carcass colour.

2nd level and 3rd level units all require a carcass colour, MFC finish and a insert colour. Insert colour refers to the steel insert. The MFC finish should match the chosen desk MFC finish.

Steel Finishes				MFC Finishes/ Matc	hing Edge	MFC Finishes/ Contrasting Edge
Silver	JOS	Waterblue	WBS	Light Oak	MOK	White/ Oak edge
Graphite	GGS	Sky Blue	SBB	White	WHM	White/ Multiplex edge
Pale Grey	PGS	Regal Blue	RBS	Beech	MOB	
White	JWS	Signal Blue	SBS	Maple	MOM	
Black	BLS	Ultramarine Blue	UBS	Grey	MOG	
Arrow Red	ARG	Tauben Blue	TGS	Walnut	MOW	
Carmine Red	CRS	Pastel Turquoise	PTS	Romano Cherry	RCM	
Deep Orange	ORS	Pastel Mauve	PMS			
Zinc Yellow	ZYS	Khaki Green	KGS			
Fern Green	FGB					

### **OLIO DESKING & STORAGE**

### LEVEL 1 DESK CONNECTING STORAGE

### Level 1 Side Filer.

Connects to desk. Side filer (2 drawers). Lockable. Order top separately. \*Height measurement includes 25mm MFC top. Components not included.

# OL108S01 \*\*\*







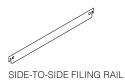
800mm 475mm 740mm

### Accessories.

You may want to order this item.



FSLATFFS08FB\*\*\*01



FSLATFFS08SS\*\*\*01

### Level 1 Hinged Door.

Connects to desk. Hinged door. Lockable. Order top separately.

\*Height measurement includes 25mm MFC top. Components not included.









800mm

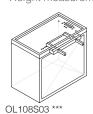
475mm

740mm

### Level 1 Open Unit.

Connects to desk. Open unit at desk side. Order top separately.

\*Height measurement includes 25mm MFC top. Components not included.











WIDTH

DEPTH

HEIGHT'

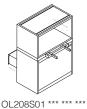
800mm

#### 475mm 740mm

### LEVEL 2 DESK CONNECTING STORAGE

### Level 2 Side Filer with pass through section.

Connects to desk. Side filer (2 drawers) with pass through. Lockable drawers. Order top separately. Height measurement doesn't include 15mm steel or 25mm MFC top. Components not included.











800mm

475mm

1150mm

### Level 2 Side Filer with desk facing Flipper.

Connects to desk. Side filer with 2 drawers with flipper facing towards the desk. Lockable. Order top separately. Height measurement doesn't include 15mm steel or 25mm MFC top. Components not included.









800mm

475mm

1150mm

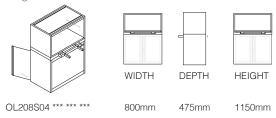
### Level 2 Side Filer with desk facing Box.

Connects to desk. Side filer with 2 drawers with box facing towards the desk. Lockable drawers. Order top separately. Height measurement doesn't include 15mm steel or 25mm MFC top. Components not included.



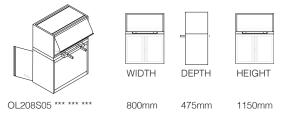
### Level 2 Hinged Door with Pass Through section.

Connects to desk. Hinged door with pass through. Lockable hinged door. Order top separately. Height measurement doesn't include 15mm steel or 25mm MFC top. Components not included.



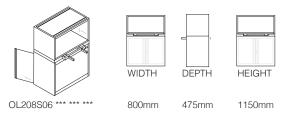
### Level 2 Hinged Door with desk facing Flipper.

Connects to desk. Hinged door with flipper facing towards the desk. Lockable. Order top separately. Height measurement doesn't include 15mm steel or 25mm MFC top. Components not included.



### Level 2 Hinged Door with desk facing Box.

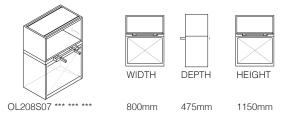
Connects to desk. Hinged door with box facing towards the desk. Lockable hinged door. Order top separately. Height measurement doesn't include 15mm steel or 25mm MFC top. Components not included.



### Level 2 Open Unit with Pass Through section.

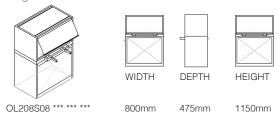
Connects to desk. Open Unit with pass through. Order top separately.

Height measurement doesn't include 15mm steel or 25mm MFC top. Components not included.



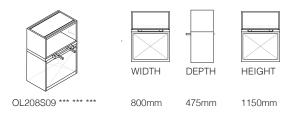
#### Level 2 Open Unit with desk facing Flipper.

Connects to desk. Open Unit with flipper facing towards the desk. Lockable flipper. Order top separately. Height measurement doesn't include 15mm steel or 25mm MFC top. Components not included.



### Level 2 Open Unit with desk facing Box.

Connects to desk. Open Unit with box facing towards the desk. Order top separately. Height measurement doesn't include 15mm steel or 25mm MFC top. Components not included.



### LEVEL 3 DESK CONNECTING STORAGE

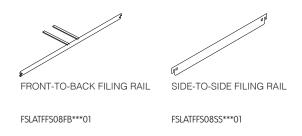
### Level 3 Side Filer with Pass Through section and outward facing Flipper.

Connects to desk. Side filer (2 drawers) with pass through and outward facing Flipper. Lockable. Order top separately. Height measurement doesn't include 15mm steel or 25mm MFC top. Components not included.



#### Accessories.

You may want to order this item.



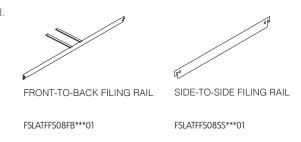
### Level 3 Side Filer with Pass Through section and desk facing Flipper.

Connects to desk. Side filer (2 drawers) with pass through and inward facing Flipper. Lockable. Order top separately. Height measurement doesn't include 15mm steel or 25mm MFC top. Components not included.



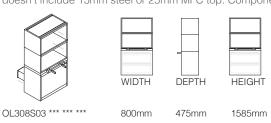
### Accessories.

You may want to order this item.



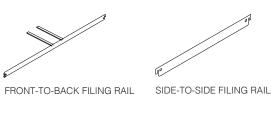
### Level 3 Side Filer with Pass Through section with desk facing box.

Connects to desk. Side filer (2 drawers) with pass through and desking facing box. Lockable drawers. Order top separately. Height measurement doesn't include 15mm steel or 25mm MFC top. Components not included.



#### Accessories.

You may want to order this item.



### Level 3 Side Filer with Pass Through section with outward box.

Connects to desk. Side filer (2 drawers) with pass through and outward facing box. Lockable drawers. Order top separately. Height measurement doesn't include 15mm steel or 25mm MFC top. Components not included.



### Level 3 Side Filer with 2 Pass Through sections.

Connects to desk. Side filer (2 drawers) with 2 pass through sections. Lockable drawers. Order top separately. Height measurement doesn't include 15mm steel or 25mm MFC top. Components not included.



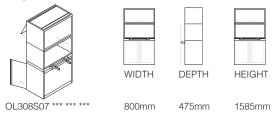
### Level 3 Side Filer with desk facing Flipper and Pass Through section.

Connects to desk. Side filer (2 drawers) with inward facing Flipper and pass through. Lockable. Order top separately. Height measurement doesn't include 15mm steel or 25mm MFC top. Components not included.



### Level 3 Hinged Door with Pass Through section and outward facing Flipper.

Connects to desk. Hinged door with pass through and outward facing Flipper. Lockable. Order top separately. Height measurement doesn't include 15mm steel or 25mm MFC top. Components not included.



### Level 3 Hinged Door with Pass Through section and desk facing Flipper.

Connects to desk. Hinged door with pass through and inward facing Flipper. Lockable. Order top separately. Height measurement doesn't include 15mm steel or 25mm MFC top. Components not included.



### Level 3 Hinged Door with Pass Through section and desk facing box.

Connects to desk. Hinged door with pass through and inward facing box. Lockable hinged door. Order top separately. Height measurement doesn't include 15mm steel or 25mm MFC top. Components not included.



### Level 3 Hinged Door with Pass Through section and outward facing box.

Connects to desk. Hinged door with pass through and outward facing box. Lockable hinged door. Order top separately. Height measurement doesn't include 15mm steel or 25mm MFC top. Components not included.



### Level 3 Hinged Door with 2 Pass Through section.

Connects to desk. Hinged door with 2 pass through sections. Lockable hinged door. Order top separately. Height measurement doesn't include 15mm steel or 25mm MFC top. Components not included.



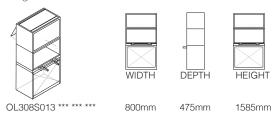
### Level 3 Hinged Door with desk facing Flipper and Pass Through.

Connects to desk. Hinged door with inward facing flipper and pass through. Lockable. Order top separately. Height measurement doesn't include 15mm steel or 25mm MFC top. Components not included.



### Level 3 Open Unit with Pass Through and outward facing Flipper.

Connects to desk. Open Unit with pass through and outward facing Flipper. Lockable Flipper. Order top separately. Height measurement doesn't include 15mm steel or 25mm MFC top. Components not included.



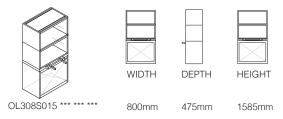
### Level 3 Open Unit with Pass Through and desk facing Flipper.

Connects to desk. Open Unit with pass through and inward facing Flipper. Lockable Flipper. Order top separately. Height measurement doesn't include 15mm steel or 25mm MFC top. Components not included.



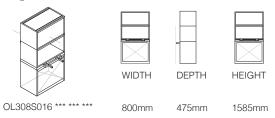
### Level 3 Open Unit with Pass Through and desk facing box.

Connects to desk. Open Unit with pass through and inward facing box. Order top separately. Height measurement doesn't include 15mm steel or 25mm MFC top. Components not included.



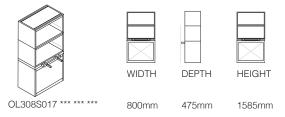
### Level 3 Open Unit with Pass Through and outward facing box.

Connects to desk. Open Unit with pass through and outward facing box. Order top separately. Height measurement doesn't include 15mm steel or 25mm MFC top. Components not included.



### Level 3 Open Unit with 2 Pass Through sections.

Connects to desk. Open Unit with 2 pass through sections. Order top separately. Height measurement doesn't include 15mm steel or 25mm MFC top. Components not included.



### Level 3 Open Unit with desk facing Flipper and Pass Through.

Connects to desk. Open Unit with inward facing Flipper and pass through. Lockable Flipper. Order top separately. Height measurement doesn't include 15mm steel or 25mm MFC top. Components not included.



### LEVEL 1 FREESTANDING STORAGE

#### Level 1 Side Filer

Freestanding. Side filer (2 drawers). Lockable. Order top separately.

\*Height measurement includes 25mm MFC top. Components not included.







WIDTH DEPTH





HEIGHT

740mm

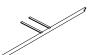
#### Accessories.

You need to order these items.



COUNTERBALANCE WFIGHT

FSTORBAL08



FRONT-TO-BACK FILING

RAII FSLATFFS08FB\*\*\*01



SIDE-TO-SIDE FILING RAII

FSLATFFS08SS\*\*\*01

### Level 1 Hinged Door

Freestanding. Hinged door. Lockable. Order top separately.

\*Height measurement includes 25mm MFC top. Components not included



WIDTH





DEPTH

HEIGHT

800mm

475mm

740mm

### Level 1 Open Unit

Freestanding. Open unit at desk side. Order top separately.

\*Height measurement includes 25mm MFC top. Components not included.



OL108S03X \*\*\*







800mm

475mm

740mm

**HEIGHT** 

### LEVEL 2 FREESTANDING STORAGE

### Level 2 Side Filer with Pass Through section.

Freestanding. Side filer (2 drawers) with pass through. Lockable drawers. Order top separately. Height measurement doesn't include 15mm steel or 25mm MFC top. Components not included.



OL208S01X \*\*\* \*\*\* \*\*\*



**WIDTH** 

800mm





475mm



**HEIGHT** 

1150mm

### Accessories

You need to order these items.

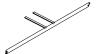


COUNTERBALANCE WEIGHT

Accessories.

You need to order these items.

FSTORBAL08



FRONT-TO-BACK FILING

FSLATFFS08FB\*\*\*01



SIDE-TO-SIDE FILING

FSLATFFS08SS\*\*\*01

### Level 2 Side Filer with desk facing Flipper.

Freestanding. Side filer with 2 drawers with flipper facing towards the desk. Lockable. Order top separately. Height measurement doesn't include 15mm steel or 25mm MFC top. Components not included.



WIDTH

800mm

DEPTH

475mm

1150mm

HEIGHT



COUNTERBALANCE WEIGHT

FSTORBAL08



FSLATFFS08FB\*\*\*01



FSLATFFS08SS\*\*\*01

### Level 2 Side Filer with desk facing Box.

Freestanding. Side filer with 2 drawers with box facing towards the desk. Lockable drawers. Order top separately. Height measurement doesn't include 15mm steel or 25mm MFC top. Components not included.





800mm



475mm



1150mm

### Accessories.

You need to order a counterbalance weight with this cabinet



COUNTERBALANCE WEIGHT FSTORBAL08

### Level 2 Hinged Door with Pass Through section.

Freestanding. Hinged door with pass through. Lockable hinged door. Order top separately. Height measurement doesn't include 15mm steel or 25mm MFC top. Components not included.









1150mm

OL208S04X \*\*\* \*\*\* \*\*\*

800mm

475mm

Level 2 Hinged Door with desk facing Flipper.

Freestanding. Hinged door with flipper facing towards the desk. Lockable. Order top separately. Height measurement doesn't include 15mm steel or 25mm MFC top. Components not included.









OL208S05X \*\*\* \*\*\* \*\*\*

800mm

475mm

1150mm

### Level 2 Hinged Door with desk facing box.

Freestanding. Hinged door with box facing towards the desk. Lockable hinged door. Order top separately. Height measurement doesn't include 15mm steel or 25mm MFC top. Components not included.













OL208S06X \*\*\* \*\*\* \*\*\*

800mm

475mm

1150mm

#### Level 2 Hinged Door.

Freestanding. Hinged door. Order top separately.

Height measurement doesn't include 15mm steel or 25mm MFC top. Components not included.



FS115008 \*\*\* 28000 FS115010 \*\*\* 28000



WIDTH











800mm

1000mm

475mm 475mm

**HEIGHT** 

1150mm 1150mm

### Level 2 Open Unit with Pass through section.

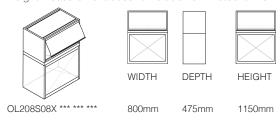
Freestanding. Open Unit with pass through. Order top separately.

Height measurement doesn't include 15mm steel or 25mm MFC top. Components not included.



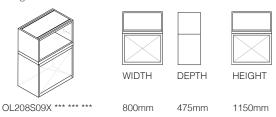
### Level 2 Open Unit with desk facing Flipper.

Freestanding. Open Unit with flipper facing towards the desk. Lockable flipper. Order top separately. Height measurement doesn't include 15mm steel or 25mm MFC top. Components not included.



### Level 2 Open Unit with desk facing Box.

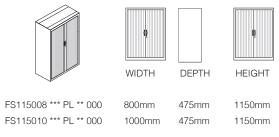
Freestanding. Open Unit with box facing towards the desk. Order top separately. Height measurement doesn't include 15mm steel or 25mm MFC top. Components not included.



### Level 2 Tambour.

Freestanding. Tambour. Order top separately.

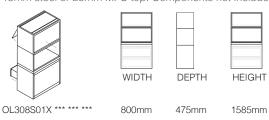
Height measurement doesn't include 15mm steel or 25mm MFC top. Components not included.



### LEVEL 3 FREESTANDING STORAGE

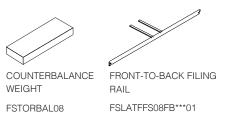
### Level 3 Side Filer with Pass Through section and outward facing Flipper.

Freestanding. Side filer (2 drawers) with pass through and outward facing Flipper. Lockable. Order top separately. Height measurement doesn't include 15mm steel or 25mm MFC top. Components not included.



### Accessories.

You need to order these items.



### Level 3 Side Filer with Pass Through section and desk facing Flipper.

Freestanding. Side filer (2 drawers) with pass through and inward facing Flipper. Lockable. Order top separately. Height measurement doesn't include 15mm steel or 25mm MFC top. Components not included.



#### Accessories.

You need to order a counterbalance weight with this cabinet



FSTORBAL08

### Level 3 Side Filer with Pass Through section with desk facing box.

Freestanding. Side filer (2 drawers) with pass through and desk facing box. Lockable drawers. Order top separately. Height measurement doesn't include 15mm steel or 25mm MFC top. Components not included.



#### Accessories.

You need to order a counterbalance weight with this cabinet



FSTORBAL08

### Level 3 Side Filer with Pass Through section with outward box.

Freestanding. Side filer (2 drawers) with pass through and outward facing box. Lockable drawers. Order top separately. Height measurement doesn't include 15mm steel or 25mm MFC top. Components not included.



#### Accessories.

You need to order a counterbalance weight with this cabinet



COUNTERBALANCE WEIGHT

FSTORBAL08

### Level 3 Side Filer with 2 Pass Through sections.

Freestanding. Side filer (2 drawers) with 2 pass through sections. Lockable drawers. Order top separately. Height measurement doesn't include 15mm steel or 25mm MFC top. Components not included.



### Accessories.

You need to order a counterbalance weight with this cabinet

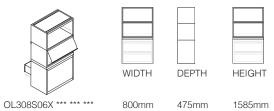


COUNTERBALANCE WEIGHT

FSTORBAL08

### Level 3 Side Filer with desk facing Flipper and Pass Through section.

Freestanding. Side filer (2 drawers) with inward facing Flipper and pass through. Lockable. Order top separately. Height measurement doesn't include 15mm steel or 25mm MFC top. Components not included.



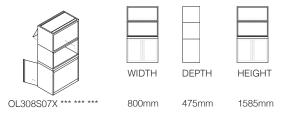
#### Accessories.

You need to order a counterbalance weight with this cabinet



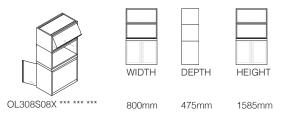
### Level 3 Hinged Door with Pass Through section and outward facing Flipper.

Freestanding. Hinged door with pass through and outward facing Flipper. Lockable. Order top separately. Height measurement doesn't include 15mm steel or 25mm MFC top. Components not included.



### Level 3 Hinged Door with Pass Through section and desk facing Flipper.

Freestanding. Hinged door with pass through and inward facing Flipper. Lockable. Order top separately. Height measurement doesn't include 15mm steel or 25mm MFC top. Components not included.



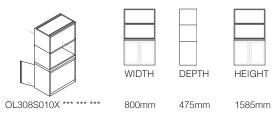
### Level 3 Hinged Door with Pass Through section and desk facing box.

Freestanding. Hinged door with pass through and inward facing box. Lockable hinged door. Order top separately. Height measurement doesn't include 15mm steel or 25mm MFC top. Components not included.



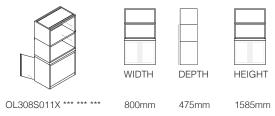
### Level 3 Hinged Door with Pass Through sections and outward facing box. $\label{eq:control}$

Freestanding. Hinged door with pass through and outward facing box. Lockable hinged door. Order top separately. Height measurement doesn't include 15mm steel or 25mm MFC top. Components not included.



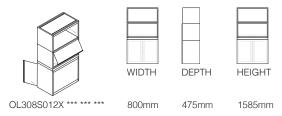
### Level 3 Hinged Door with 2 pass through sections.

Freestanding. Hinged door with 2 pass through sections. Lockable hinged door. Order top separately. Height measurement doesn't include 15mm steel or 25mm MFC top. Components not included.



### Level 3 Hinged Door with desk facing Flipper and Pass Through.

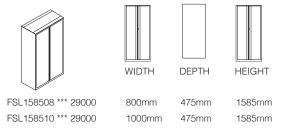
Freestanding. Hinged door with inward facing flipper and pass through. Lockable. Order top separately. Height measurement doesn't include 15mm steel or 25mm MFC top. Components not included.



### Level 3 Hinged Door.

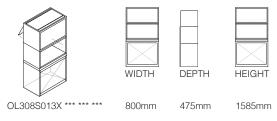
Freestanding. Hinged door. Lockable. Order top separately.

Height measurement doesn't include 15mm steel or 25mm MFC top. Components not included.



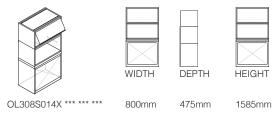
### Level 3 Open Unit with Pass Through and outward facing Flipper.

Freestanding. Open Unit with pass through and outward facing Flipper. Lockable Flipper. Order top separately. Height measurement doesn't include 15mm steel or 25mm MFC top. Components not included.



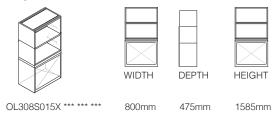
### Level 3 Open Unit with Pass Through and desk facing Flipper.

Freestanding. Open Unit with pass through and inward facing Flipper. Lockable Flipper. Order top separately. Height measurement doesn't include 15mm steel or 25mm MFC top. Components not included.



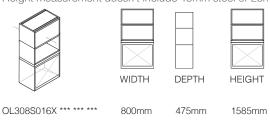
### Level 3 Open Unit with Pass Through and desk facing Box.

Freestanding. Open Unit with pass through and inward facing box. Order top separately. Height measurement doesn't include 15mm steel or 25mm MFC top. Components not included.



### Level 3 Open Unit with Pass Through and outward facing Box.

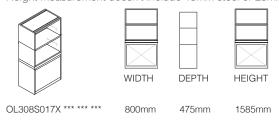
Freestanding. Open Unit with pass through and outward facing box. Order top separately. Height measurement doesn't include 15mm steel or 25mm MFC top. Components not included.



### Level 3 Open Unit with 2 Pass Through sections.

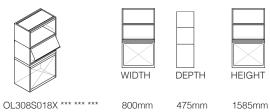
Freestanding. Open Unit with 2 pass through sections. Order top separately.

Height measurement doesn't include 15mm steel or 25mm MFC top. Components not included.




#### Level 3 Open Unit with desk facing Flipper and Pass Through.

Freestanding. Open Unit with inward facing Flipper and pass through. Lockable Flipper. Order top separately. Height measurement doesn't include 15mm steel or 25mm MFC top. Components not included.



#### Level 3 Tambour.

Freestanding. Tambour. Order top separately. Height measurement doesn't include 15mm steel or 25mm MFC top. Components not included.



## OLIO STORAGE TOPS



### **HOW TO SPECIFY OLIO STORAGE TOPS**

0	Т						*	*	*	
<del></del>							<del></del>			1

MFC STORAGE TOP CODE (For example: 'OTPM475X1600') MFC FINISH (For example: 'MOK')

To add rectangular double flyover MFC top in white to 2x 800mm wide storage unit (pictured above) the code would be OTPM475X1600MOK. When specifying MFC tops for storage the grain direction can be selected to suit desk grain.

MFC tops add 25mm to the heights stated in this document.

Overall desk height and level 1 storage is 740mm.

Steel tops add 15mm to height

Steel tops are not available for level 1 storage units.

### MFC Finishes/ Matching Edge

Light Oak MOK White WHM Beech MOB Maple MOM MOG Grey MOW Walnut Romano Cherry **RCM** 

### MFC Finishes/ Contrasting Edge


White/ Oak edge White/ Multiplex edge

### **OLIO DESKING & STORAGE**

### MFC STORAGE TOPS

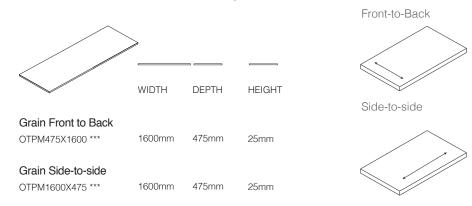
### Single Storage Top (Grain Direction Choice).

MFC top for storage unit. Width measurement references grain direction. Fits all 800mm (or 1000mm) (w) x 475mm (d) x various height units.



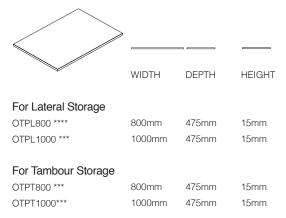
### Double Storage Top (Grain Direction Choice).

MFC top for 2x 800mm storage unit. Width measurement references grain direction. Fits all 800mm (w) x 475mm (d) x various height units.



### Single Steel Top.

Not suitable for level 1 storage. Lateral storage (side filers and hinged door) has a separate top to tambours.



## OLIO ACCESSORIES



Р		Т	R	А	Υ		0	0	*	*	*

CABLE TRAY CODE

(For example: 'PBBTRAY1400')

STEEL COLOUR (For example: 'JWS')

To add a 1400mm wide cable tray (pictured above) the code would be PBBTRAY1400JWS.

Modesty panels are only required on single and side-to-side desks.

Cable tray codes work on a similar system where the '\*\*\*' code is replaced by the desired steel colour.

#### **Steel Finishes**

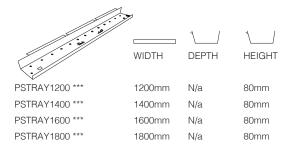
Silver	JOS	Regal Blue	RBS
Graphite	GGS	Signal Blue	SBS
Pale Grey	PGS	Ultramarine Blue	UBS
White	JWS	Tauben Blue	TGS
Black	BLS	Pastel Turquoise	PTS
Arrow Red	ARG	Pastel Mauve	PMS
Carmine Red	CRS	Khaki Green	KGS
Deep Orange	ORS		
Zinc Yellow	ZYS		
Fern Green	FGB		
Waterblue	WBS		
Sky Blue	SBB		

### **OLIO DESKING & STORAGE**

### CABLE TRAYS

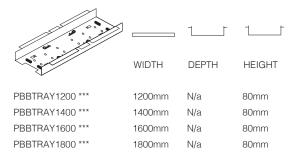
### Single Cable Trays.

Suitable for single and side-to-side desks.



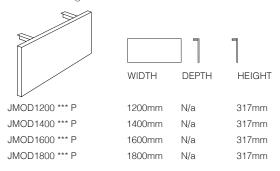
### Double Cable Trays.

Suitable for back-to-back desks.



### Suspended Modesty Panels.

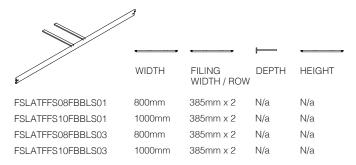
Includes fixings.



### **COMPONENTS**

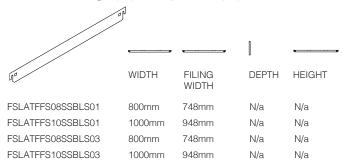
### Front-to-Back Filing Rails for Drawers.

Available as a single (01) and a pack of 3 (03).



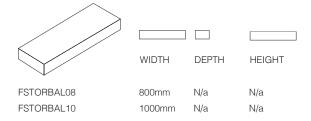
### Side-to-Side Filing Rails for Drawers.

Available as a single (01) and a pack of 3 (03).



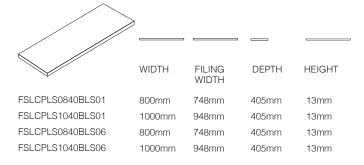
### Counterbalance Weights.

Recommended for Freestor lateral unit containing 1 or more drawers. Compulsory for freestanding storage units.



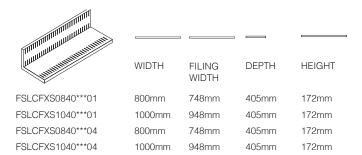
### Plain Shelf.

Available as a single (01) or a pack of 6 (06).



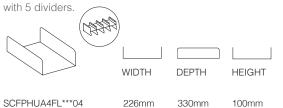
### Slotted Filing Shelf.

Available as a single (01) or a pack of 4 (04).



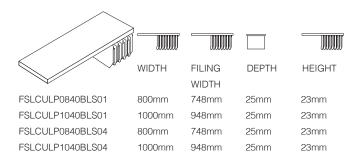
### Pigeon Holes.

Order 3 per 800mm shelf with 4 dividers and 4 per 1000mm shelf



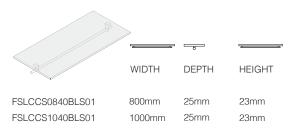
### Lateral Plain Shelf with Integral Suspension Rail.

Available as a single (01) or pack of 4 (04). Fixed position.



#### Coat Shelf.

Compatible with hinged door storage.



#### Accessories.

You may want to order this item.

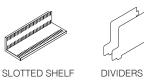


**DIVIDERS** 

FSCDIV1508\*\*\*05 FSCDIV1508\*\*\*15 FSCDIV1508\*\*\*15

### Accessories.

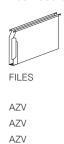
You need to order these items.



Select a Slotted Shelf FSCDIV1508\*\*\*05

#### Accessories.

You need to order this item.



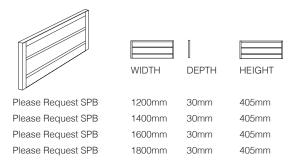
AZV

### **OLIO DESKING & STORAGE**

### FABRIC SCREENS

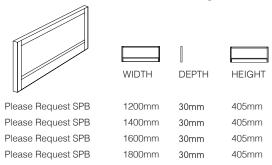
### Screen with 1 Additional Accessory Rail.

Desk mounted fabric screen. 405mm high.



### Screen with No Additional Accessory Rail.

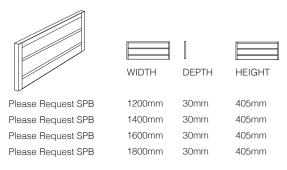
Desk mounted fabric screen. 405mm high.



### PLEXIGLASS SCREENS

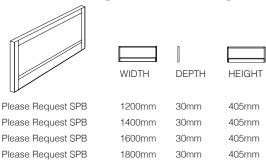
### Screen with 1 Additional Accessory Rail.

Desk mounted Plexiglass screen. 405mm high.



### Screen with No Additional Accessory Rail.

Desk mounted Plexiglass screen. 405mm high.



#### **Screen Parts**

JSCRENDCVR405 End Strip. (One) Screen Posts JSCRDSBKT30JOS Top Link **JSCRTLJOS** Bottom Link **JSCRBLJOS** 

### **FINISHES**

### MFC TOPS



WHITE MFC WHM



OAK MFC MOK



BEECH MFC MOB



GREY MFC MOG



WALNUT MFC MOW



ROMANO CHERRY MFC RCM



MAPLE MFC MOM



WHITE MFC OAK EDGE WHO



WHITE MFC MULTIPLEX EDGE WHX

### STEEL FINISHES



BLACK RAL9011 BLS



SILVER RAL9006 JOS



RAL7024 GGS



GRAPHITE GREY PALE GREY RAL7035 PGS



WHITE RAL9016 JWS



ARROW RED RAL3001 ARG



CARMINE RED RAL3002 CRS



DEEP ORANGE RAL2011 ORS



RAL1018

ZYS

ZINC YELLOW



FERN GREEN RAL6018 FGB



WATER BLUE RAL5021 WBS



SKY BLUE RAL5015 SBB



REGAL BLUE RAL5012 RBS



SIGNAL BLUE RAL5005 SBS



ULTRAMARINE BLUE RAL5002 UBS



TAUBEN BLUE RAL5014

TGS



PASTEL TURQ-UOISE RAL6034 RAL4009 PTS



PMS



PASTEL MAUVE KHAKI GREEN RAL6013 KGS

### PLEXIGLASS SCREENS (STANDARD)



MANDARIN

ORANGE 3717



CHILLI RED



ARCTIC BLUE



**ELECTRIC** BLUE 7T69



SAPPHIRE BLUE

Flexiform's standard aluminium framed screens to be upholstered in Lucia Fabric (Group 2).

Images for illustration only. Please request a sample before ordering. Call 01274 706206 or email sarahs@flexiform.co.uk.



YORKSHIRE HQ

Flexiform 1392 Leeds Road

LONDON

Flexiform EC1V 3RS

**SCOTLAND** 

Flexiform













