## BASICS TABLE OF CONTENTS

### BASICS

DASICS
The Making of the Wolves2
Front Office Directory 12
Don Levin, Chairman of the Board
Buddy Meyers
Wayne Messmer
Seth Gold, Irwin Jann
Mike Gordon
Wendell Young, General Manager
Gene Ubriaco
Bill Bentley
Mike Nardella, Norine Gillner
Rocky Thompson, Head Coach
Chris Dennis
Bob Nardella
Stan Dubicki, Jeff Conkle
Kevin Kacer, Ryan Shoufer
Courtney Mahoney, Jon Sata
Kevin Dooley, Lindsey Willhite
Jason Shaver, Bill Gardner

#### 2017-18 YEAR IN REVIEW

Regular-Season Statistics
Postseason Statistics
Regular-Season Home and Road Statistics
Wolves Leaders at a Glance
Game-by-Game Results
Game Summaries40
Player Transactions
Records in Review
AHL Standings
AHL Regular-Season Scoring Leaders53
AHL Regular-Season Goaltending Leaders
AHL Postseason Scoring Leaders
AHL Postseason Goaltending Leaders

#### RECORDS AND HISTORY

All-Time Regular-Season Team Records58
All-Time Regular-Season Individual Records
All-Time Postseason Team Records65
All-Time Postseason Individual Records
All-Time Postseason History70
All-Time Record
All-Time Year-by-Year Statistics
All-Time Regular-Season Scoring
All-Time Regular-Season Goaltending77
All-Time Postseason Scoring
All-Time Postseason Goaltending80
Year-by-Year Scoring (1994-95)82
Year-by-Year Scoring (1995-96)83
Year-by-Year Scoring (1996-97)
Year-by-Year Scoring (1997-98)85
Year-by-Year Scoring (1998-99)
Year-by-Year Scoring (1999-2000)
Year-by-Year Scoring (2000-01)
Year-by-Year Scoring (2001-02)
Year-by-Year Scoring (2002-03)90
Year-by-Year Scoring (2003-04)
Year-by-Year Scoring (2004-05)92
Year-by-Year Scoring (2005-06)93
Year-by-Year Scoring (2006-07)94
Year-by-Year Scoring (2007-08)95
Year-by-Year Scoring (2008-09)96
Year-by-Year Scoring (2009-10)
Year-by-Year Scoring (2010-11)
Year-by-Year Scoring (2011-12)
Year-by-Year Scoring (2012-13)100
Year-by-Year Scoring (2013-14)
Year-by-Year Scoring (2014-15) 102
Year-by-Year Scoring (2015-16)
Year-by-Year Scoring (2016-17)104
Year-by-Year Scoring (2017-18)
Regular-Season Year-by-Year Leaders
Game-by-Game Results (1994-95)

Game-by-Game Results (1995-96)	112
Game-by-Game Results (1996-97)	113
Game-by-Game Results (1997-98)	114
Game-by-Game Results (1998-99)	115
Game-by-Game Results (1999-2000)	116
Game-by-Game Results (2000-01)	117
Game-by-Game Results (2001-02)	118
Game-by-Game Results (2002-03)	119
Game-by-Game Results (2003-04)	. 120
Game-by-Game Results (2004-05)	121
Game-by-Game Results (2005-06)	. 122
Game-by-Game Results (2006-07).	. 123
Game-by-Game Results (2007-08)	. 124
Game-by-Game Results (2008-09)	
Game-by-Game Results (2009-10)	
Game-by-Game Results (2010-11)	
Game-by-Game Results (2011-12)	
Game-by-Game Results (2012-13)	. 129
Game-by-Game Results (2013-14).	
Game-by-Game Results (2014-15)	
Game-by-Game Results (2015-16)	
Game-by-Game Results (2016-17)	
Game-by-Game Results (2017-18)	
All-Time Attendance	
All-Time Coaching and Captains	
All-Time Goal Scorers	
All-Time Overtime Games	
All-Time Shootout Games	
All-Time Shutouts For	
All-Time Shutouts Against	
All-Time Hat Tricks For	
All-Time Hat Tricks Against	
All-Time Penalty Shots For	
All-Time Penalty Shots Against	
All-Star Game History	
Wolves League Honors	
Wolves Firsts	
Wolves Most Recents	
All-Time Skater Roster	
All-Time Goaltending Roster	
All-Time Jersey Number Register	. 172

#### OPPONENTS

The American Hockey League
Bakersfield, Belleville, Binghamton, Bridgeport
Charlotte, Cleveland, Colorado, Grand Rapids
Hartford, Hershey, Iowa, Laval
Lehigh Valley, Manitoba, Milwaukee, Ontario
Providence, Rochester, Rockford, San Antonio
San Diego, San Jose, Springfield, Stockton
Syracuse, Texas, Toronto, Tucson
Utica, Wilkes-Barre/Scranton
VEGAS GOLDEN KNIGHTS

## 

#### MEDIA

Game-Day, Practice Information and Directions	190
Contact, General and Ticket Information	192

#### JAN. 25, 1994

The International Hockey League grants franchise rights to Don Levin, Buddy Meyers and Grant Mulvey to operate a team in Chicago, called the Chicago Wolves, with home games at the Rosemont Horizon. Ex-Blackhawk Mulvey is named president/general manager and Wayne Messmer is chosen as senior vice president.

#### JAN. 28, 1994

The Wolves officially announce the franchise and name the Horizon as its home rink. The Horizon debuts plans for a \$4 million renovation project that includes a state-of-theart ice-making system.

#### FEB. 21, 1994

The Wolves receive more than 1,000 calls on the first day season tickets go on sale.

#### APRIL 27, 1994

Ground is broken on the Horizon renovation project; the first objective is to build new locker rooms.

#### JULY 14, 1994

The Wolves announce Gene Ubriaco as their first assistant general manager/head coach, which marks the eighth time the experienced architect of pro hockey teams is hired for an inaugural season.

#### JULY 15, 1994

The Wolves sign their first player: veteran IHL defenseman Kevin MacDonald. He arrives as the Phoenix Roadrunners' all-time leader in penalty minutes (855).

#### AUG. 10, 1994

The Wolves sign two Chicago-area natives: left wing Tim Breslin and center Jeff Rohlicek.

#### AUG. 12, 1994

The Wolves announce WCBR "The Bear" (92.7 FM) as the official radio home of the Wolves; the station reveals plans to carry all 81 regularseason games and playoff games live for the 1994-95 season.

#### AUG. 15, 1994

Center Brian Wiseman signs a Wolves contract. The University of Michigan product was a finalist for the 1994 Hobey Baker Memorial Award in his senior season.

#### AUG. 23, 1994

The Wolves announce their inaugural season schedule.

#### SEPT. 13, 1994

Long-time Chicago Blackhawks left wing Al Secord signs a contract to play for the Wolves.

#### SEPT. 18, 1994

The Wolves kick off their preseason schedule with a 5-3 victory over the Milwaukee Admirals in Zion.

#### OCT. 1, 1994

The Wolves begin their inaugural season with a 6-5 shootout loss against the Detroit Vipers at the Palace of Auburn Hills.

#### OCT. 14, 1994

A sellout crowd of 16,623 celebrates the Wolves' first home game and 42 victory against Detroit. The event begins with the emotional return of Wayne Messmer, who sings the national anthem publicly for the first time since being shot in a robbery attempt on April 9, 1994.

#### NOV. 23, 1994

Left wing Steve Maltais records the Wolves' first hat trick as part of a 7-4 road victory against the Cleveland Lumberjacks.

#### FEB. 10. 1995

Goaltender Ray LeBlanc registers a 1994-95 IHL season-high 51 saves during a 5-2 loss at Milwaukee.

#### MARCH 8, 1995

Goaltender Ray LeBlanc records the team's first shutout as the Wolves blank the visiting Peoria Rivermen 3-0.

#### MARCH 19, 1995

Left wing Steve Maltais collects three goals, including his 50th goal of the season, and three assists during a 7-3 victory over the Las Vegas Thunder in front of 16,144 fans. The Wolves also honor 8-year-old Paul Munda of Elmwood Park as the 400,000th fan to attend a Wolves name

#### APRIL 9, 1995

A total of 13,539 fans enjoy the final regular-season game, which wraps up the Wolves' first-place finish in IHL paid attendance for the 1994-95 season.

#### MAY 11, 1995

The Wolves and WCIU-TV Channel 26 announce a multi-year agreement that enables fans to see Wolves games on TV for free. At least 22 home and road contests, a preseason special and a weekly "Wolves TV" show are part of the first year of the deal.

#### JULY 16, 1995

The Wolves sign former National Hockey League All-Star right wing Rob Brown, the IHL's 1993-94 scoring leader and most valuable player.

#### MARCH 1, 1996

Grant Mulvey steps behind the bench for the first time as interim head coach, replacing Gene Ubriaco. The Wolves respond with a 4-3 win against the Fort Wayne Komets, their second victory in 10 games. Chicago finishes March with a then-franchise record 10-4-2 mark.

#### MARCH 3, 1996

A crowd of 17,186, the fourth-largest in team history, rocks the Horizon during the Wolves' 9-5 victory against Cleveland to snap a sixgame home winless skid.

#### MARCH 9, 1996

Right wing Rob Brown posts an assist during Chicago's 4-3 loss against Milwaukee to become the first player in club history to reach the 100-point mark in a single season.

#### MARCH 10, 1996

Left wing Steve Maltais collects his fifth hat trick of the season, which includes his 100th goal in a Wolves uniform, during Chicago's 6-5 loss at Milwaukee.

#### MARCH 24, 1996

The Wolves shell Kansas City 10-3 and set team records for most goals in a game (10); most power-play goals in a game (8); most goals in a period (6); and largest margin of victory (7). Right wing Rob Brown collects an IHL season-high and franchise-record eight points and six assists, while Steve Maltais tallies a pair of goals to become only the 12th player in IHL history to record back-to-back 50-goal seasons.

#### APRIL 9, 1996

Right wing Rob Brown scores his 49th and 50th goals during the Wolves' 6-5 loss against Las Vegas to join teammate Steve Maltais in the 50-goal category. It marks just the seventh time in the IHL's 51-year history that two players from the same team accomplish the feat in the same season.

#### APRIL 28, 1996

Chicago advances to the second round of the Turner Cup Playoffs for the first time in team history with a 2-1 overtime victory in Game 4 against the San Francisco Spiders. Defenseman Kevin Pozzo's first professional playoff goal at the 1:53 mark of overtime lifts the Wolves to the 3-1 series triumph.

#### MAY 3, 1996

Behind an IHL playoff-high and career-best 56-save performance by Wendell Young, the Wolves pull off a 5-3 upset over the IHL regular-season champion Las Vegas Thunder at the Thomas & Mack Center to take a 1-0 lead in the Western Conference Semifinal. Left wing Steve Maltais nets two goals. including the qame-winner.

#### SEPT. 4, 1996

Grant Mulvey is named head coach of the Wolves and continues to serve as the organization's president and general manager.

#### OCT. 18, 1996

The Wolves earn an 8-2 win over the Phoenix Roadrunners in their home opener, extending their record in home openers to 3-0-0 (Wendell Young was in net for all three wins). The victory also kick-starts a then-franchise-record seven-game winning streak.

#### NOV. 27, 1996

The Wolves down the defending Turner Cup Champion Utah Grizzlies 3-1 to set a team record with six straight home victories to open the season.

#### DEC. 4, 1996

For the second consecutive month, Wolves right wing Rob Brown receives recognition as IHL Player of the Month. He becomes the first player in IHL history to capture the award in back-to-back months since its inception during the 1992-93 season. Brown notched 21 points (IG, 10A) in 11 games during October and 30 points (I2G, 18A) in 15 games during November.

#### DEC. 31, 1996

The Wolves suffer a 3-0 shutout against the San Antonio Dragons, which brings right wing Rob Brown's career-best 32-game pointscoring streak to an end. Brown's run was the longest point streak in the IHL in 1996-97.

#### FEB. 18, 1997

Wolves right wing Rob Brown, left wing Steve Maltais and center Troy Murray are named to represent the Western Conference in the IHL All-Star Game at Grand Rapids' Van Andel Arena. Brown garners the third-most votes by the fans to become a starter. Maltais and Murray are selected by the coaches. Murray's first selection to an all-star team in his 16-year professional career is highlighted by being named captain.

# BASICS

### BASICS MAKING THE WOLVES

#### MARCH 7, 1997

Grant Mulvey is relieved of his duties as president, general manager and head coach. The team names Finland native Alpo Suhonen as its interim head coach. Suhonen leads the team to a 9-5-1 mark the rest of the season.

#### MARCH 8, 1997

Right wing Rob Brown eclipses the 100-point mark for the fourth consecutive season with a goal and an assist in a 6-2 victory against the Orlando Solar Bears.

#### MARCH 19, 1997

Left wing Steve Maltais nets his 50th goal of the season, becoming the fifth player in the IHL's 52-year history to record three consecutive 50-goal campaigns.

#### APRIL 12, 1997

Left wing Steve Maltais registers his franchise-record 60th goal during a 3-0 victory over the Manitoba Moose at the Rosemont Horizon.

#### APRIL 19, 1997

In Game 2 of the Turner Cup Playoffs against the San Antonio Dragons, the Wolves pull off one of the most stunning victories in franchise history. Trailing 3-0 entering the third period, Chicago rises to the occasion with three goals in the final 20 minutes to tie the game. Right wing Rob Brown wins it with a goal in overtime.

#### MAY 30, 1997

Left wing Tim Breslin is named the IHL's Amway/Nutrilite Man of the Year and receives the I. John Snider Trophy for his outstanding community service.

#### SEPT. 4, 1997

The Wolves name John Anderson as the fifth head coach in team history after Alpo Suhonen decides not to return due to personal commitments in Europe. Kevin Cheveldayoff is named general manager while Gene Ubriaco shifts his role in the organization to director of hockey operations/assistant general manager.

#### FEB. 10, 1998

Wolves left wing Steve Maltais, goaltender Wendell Young, defenseman Kevin Dahl and right wing Ravil Gusmanov are named to represent the Western Conference in the IHL All-Star Game at Orlando Arena. Maltais and Young are voted starters by the fans. It marks Maltais' fifth IHL All-Star Game – fourth straight with the Wolves – while Dahl appears in his second overall and first with the Wolves. Young and Gusmanov make their first appearances in the IHL's midseason classic.

#### MARCH 27, 1998

Chicago clinches its first Midwest Division title with a 5-3 win against Milwaukee.

#### APRIL 12, 1998

Goaltender Wendell Young collects his 100th win with the Wolves as Chicago defeats the Milwaukee Admirals 7-5 in the regular-season finale. The Wolves finish the 1997-98 regular season with franchise records in wins (55), points (113), home wins (29) and road wins (26), Chicago's 55 wins and 29 victories on home ice lead the IHL.

#### APRIL 22, 1998

Behind a 40-save performance by goaltender Wendell Young, the Wolves earn a 1-0 Game 3 victory over the Manitoba Moose 1-0 to sweep the Western Conference Quarterfinal and earn the franchise's first sweep. Chicago advances to the second round of the playoffs for the second time in team history, while the shutout is the first in franchise postseason history.

#### MAY 11, 1998

Powered by center Steve Larouche's hat trick, the Wolves defeat the Milwaukee Admirals 4-3 in Game 6 to wrap up their best-of-seven Western Conference Semifinal. Chicago advances to the Western Conference Final for the first time.

#### MAY 26, 1998

After seeing their 3-0 lead in the Western Conference Final slip to 3-2, the Wolves eliminate the Long Beach Ice Dogs with a 7-4 Game 6 victory at Long Beach Arena. With the win, Chicago captures the Ken Ullyot Trophy that goes to the IHL's Western Conference champion and earns the team's first berth in the Turner Cun Final.

#### JUNE 15, 1998

Backed by 16.701 fans, the second-largest crowd in Turner Cup Final history, the Wolves shut out the Detroit Vipers 3-0 in Game 7 to capture their first Turner Cup Championship. The triumph caps the IHL's first seven-game championship series in 13 years. Chicago wins the last two games of the series to become only the sixth team in the IHL's 53-year history to rebound from a 3-2 deficit in the Final. Wolves center Alexander Semak walks away with the N.R. "Bud" Poile Trophy as the postseason's most valuable player.

#### OCT. 10, 1998

With a regular-season franchiserecord 18,339 in attendance, the Wolves kick off their first HL season as defending Turner Cup Champions with a banner-raising earemony and a 3-2 victory against the Grand Rapids Griffins. It marks the first time in team history that Chicago opens the season on home ice.

#### DEC. 2, 1998

The Wolves record their 100th victory on home ice by defeating the Orlando Solar Bears 7-4.

#### JAN. 3, 1999

Chicago's home game against the Grand Rapids Griffins is postponed because the team is stranded in Kansas City due to severe weather conditions throughout the Great Lakes region. It marks the first time in team history that a game must be postponed. The game is rescheduled for April 14.

#### JAN. 17, 1999

Left wing Steve Maltais, right wing Niklas Andersson, defenseman Tom Tilley and goaltender Pat Jablonski are selected to represent the Western Conference in the IHL All-Star Game at Cincinnati's Firstar Center. Maltais and Jablonski, the top vote-getters, are named starters. although Jablonski does not play due to injury. Wolves center Chris Marinucci is added to the Western Conference roster after Milwaukee Admirals center Mark Mowers is recalled by the Nashville Predators, Andersson leads all Western Conference players in the game with two goals and an assist.

#### FEB. 22, 1999

The Hockey News votes Chicago's logo the best in major professional hockey (excluding the NHL) for the second year in a row. The Wolves become the first repeat winner in the history of the logo-ranking competition.

#### APRIL 10, 1999

With three goals against the Fort Wayne Komets – his team-leading second hat trick of the season – Wolves left wing Steve Maltais becomes the IHL's most prolific goal-scorer over a five-year span with 274 goals from 1994-99. He surpasses the mark of 271 registered by Muskegon Lumberjacks right wing Dave Michayluk from 1984-89.

#### APRIL 11, 1999

By defeating the Detroit Vipers 3-1 in Rosemont, the Wolves capture their second straight Midwest Division title. The victory also secures the second-best record in the Western Conference and a first-round bye in the playoffs.

#### APRIL 16, 1999

Steve Maltais scores Chicago's only tally in a 3-1 loss against the Manitoba Moose to finish the season with a league-leading 56 goals, which marks his fourth 50-goal season in five years.

#### MAY 18, 1999

Powered by goaltender Wendell Young's 30 saves and his third career playoff shutout, the Wolves beat the Houston Aeros 3-0 to even the Western Conference Semifinal at three games apiece and force a decisive Game 7. The shutout is Chicago's third in postseason historv.

#### MAY 20, 1999

The Houston Aeros score three unanswered goals in the third period to defeat the Wolves 4-1 in Game 7 and eliminate the defending Turner Cup Champions from the IHL Playoffs.

#### JUNE 3, 1999

Center Chris Marinucci is named the IHL's Man of the Year. He receives the I. John Snider II Trophy, given to the player who has distinguished himself through unselfish donation of time and other resources to charitable and educational efforts within his community.

#### SEPT. 14, 1999

Former NHL defenseman Marty Howe becomes the team's assistant coach. He replaces Matt Shaw, who was named the head coach of the United Hockey League's Quad City Mallards on July 7.

#### OCT. 16, 1999

The Wolves record the team's first shutout in a home opener as they defeat the Cincinnati Cyclones 3-0 in front of 14,032 fans, the third largest home-opening crowd at Allstate Arena. Goaltender Wendell Young stops all 25 shots he faces.

#### FEB. 9, 2000

Goaltender Wendell Young becomes the first goaltender in franchise history to record shutouts in backto-back starts. Chicago defeats the Michigan K-Wings 6-0 on Feb. 1 before blanking the Manitoba Moose 2-0 on Feb. 9.

#### FEB. 23, 2000

Captain Steve Maltais records his 300th goal in a Wolves uniform during a 3-2 home loss against the Orlando Solar Bears.

#### FEB. 26, 2000

The Wolves blank the Kansas City Blades 3-0 to give the franchise shutouts in consecutive games for the first time. Goaltender Wendell Young turns away 21 shots for his fourth shutout of the season.

#### MARCH 1, 2000

For the second time during the 1999-2000 season, goaltender Wendell Young records shutouts in back-to-back starts. The Wolves win 3-0 on Feb. 26 at Kansas City and 1-0 on March 1at Orlando. Young goes on to record six shutouts during the season for a then franchise record.

#### MARCH 17, 2000

The Wolves set a franchise-record 12-game winning streak with a 4-3 shootout win against the Kansas City Blades at Kemper Arena.

#### MARCH 30, 2000

With a 4-3 shootout win against the Houston Aeros at the Compaq Center, the Wolves set a franchiserecord nine-game road winning streak.

#### APRIL 15, 2000

Chicago earns a 3-0 victory over Milwaukee at Allstate Arena to notch its franchise-record ninth shutout of the season.

#### APRIL 16, 2000

The Wolves beat the defending Turner Cup Champion Houston Aeros 5-3 in the regular-season finale to capture their first Fred A. Huber, Jr., Memorial Trophy, which symbolizes the IHL's regular-season championship. Left wing Steve Maltais collects his first league scoring title, the Leo P. Lamoureux Trophy, with 90 points and his sixth consecutive IHL season posting 40 or more goals.

#### MAY 3, 2000

The Wolves eliminate the Long Beach Ice Dogs and goaltender Nikolai Khabibulin with a 4-1 win in Game 4 of the Western Conference Semifinal, which marks the franchise's first sweep in a best-ofseven series.

#### MAY 9, 2000

Captain Steve Maltais captures the IHL's Ironman Award to become the first member of the Wolves to receive the accolade. The award is given to the player who plays in each one of his team's regular-season games and displays outstanding offensive and defensive skills.

#### MAY 23, 2000

The Wolves advance to the Turner Cup Final for the second time in three years by defeating the defending Turner Cup champion Houston Aeros with four consecutive wins, including three on the road, in the best-of-seven series. Chicago becomes the sixth (and final) team in IHL history to win a playoff series after dropping the first two games and the third team to do it after losing the first two games at home.

#### JUNE 1, 2000

Center Steve Larouche receives the IHL's John Cullen Award as the Comeback Player of the Year. He is the first Wolves player to be honored with the award, which is annually given to the player deemed as a key contributor to his team while overcoming injury, illness or other personal obstacles. Larouche scored 13 goals and 38 points in 33 names with the Wolves during the 1998-99 season before suffering a season-ending knee injury against the Detroit Vipers on Dec. 29, 1998. He rebounded in 1999-2000 to lead the IHL with 57 assists and finish second in the league with 88 points.

#### JUNE 3, 2000

Wolves fans set an IHL playoff attendance record when 18,412 spectators crowd into the Allstate Arena for Game 5 of the Turner Cup Final. Chicago could have clinched the Turner Cup championship with a win, but suffered a 6-4 loss to the Grand Rapids Griffins.

#### JUNE 5, 2000

After the Wolves and Griffins play a scoreless first period, center Derek Plante notches two goals 26 seconds apart in the second period to set the tone for a 3-1 Game 6 victory at Van Andel Arena and the Wolves' second Turner Cup Championship in three years. With the victory, Chicago becomes the 16th team in league history to capture multiple IHL championships (1998 and 2000). Wolves goaltender Andrei Trefilov is awarded the N.R. "Bud" Poile Trophy as the Turner Cup Playoffs most valuable player. He led the league during the postseason in goals-against average (1.35) and save percentage (.950).

#### JULY 11, 2000

Wolves Chairman of the Board Don Levin is awarded the IHL's Andy Mulligan Trophy as the Executive of the Year for the first time.

#### SEPT. 26, 2000

Goaltender Rick DiPietro, the first overall pick in the 2000 NHL Entry Draft, is assigned to the Wolves by the New York Islanders. DiPietro was the first goaltender during the modern entry draft era (1969-forward) to be taken with the first pick. He was selected after compiling an 18-5-5 record, 2.45 goals-against average and .913 save percentage as a freshman at Boston University in 1999-2000.

#### OCT. 7, 2000

Sparked by right wing Mark Lawrence's hat trick, the defending Turner Cup Champion Nolves defeat the Cincinnati Cyclones 8-3 in the season opener at the Firstar Center. The Wolves set a franchise record for most goals tallied in a season-opening game, eclipsing the 8-7 shootout loss to the Fort Wayne Komets on Oct. 4, 1996.

#### NOV. 2, 2000

In the 500th game for both teams, the Detroit Vipers take advantage of home ice to edge the Wolves 6-5 at the Palace of Auburn Hills.

#### DEC. 22, 2000

Right wing Niklas Andersson notches two short-handed goals 15 seconds apart to help the Wolves past the Detroit Vipers 4-2 at the Palace of Auburn Hills. Andersson becomes the first player in Wolves history to notch two short-handed goals in one game.

#### JAN. 15, 2001

Chicago hosts the 2001 IHL All-Star Game at Alistate Arena. The Wolves defeat the IHL All-Stars 4-0 to earn the only shutout in an IHL All-Star Game. Left wing Steve Maltais notches his 11th and 12th points to set the career record for points in IHL All-Star Games.

#### MARCH 6, 2001

Goaltender Richard Shulmistra becomes the only player in IHL history to win two consecutive Goaltender of the Month awards (January and February). Shulmistra posts a 5-1-0 mark, 1.34 goalsagainst average, and. 958 save percentage in January and an 8-2-0 record, 1.50 goals-against average and. 950 save percentage in February. He collects two shutouts during that span.

#### MARCH 24, 2001

Goaltender Wendell Young posts his franchise-leading 18th career shutout in a 6-0 victory over the Detroit Vipers at Allstate Arena.

#### APRIL 5, 2001

Goaltender Wendell Young is named the IHL's Goaltender of the Month for March, the Wolves' third consecutive monthly goaltender honor. In the league's documented history dating back to 1993-94, no other team earned the Goaltender of the Month award for three straight months. Young posts a 6-10 mark, including two shutouts, a 1.29 goals-against average and .956 save percentage.

#### APRIL 15, 2001

The Wolves clinch the regularseason Western Conference title for the second consecutive year with a 3-0 shutout against the Manitoba Moose. Goaltender Richard Shulmistra remains perfect against the Moose, ending the regular season 5-0-0 against Manitoba, while head coach John Anderson collects his 200th win with the Wolves

#### APRIL 27, 2001

Center Steve Larouche records a franchise postseason-record four goals to boost the Wolves past the Admirals 5-2 in Game 5 of the Western Conference Semifinal. The win gives Chicago its fourth consecutive trip to the Western Conference Final.

# BASICS

## BASICS MAKING THE WOLVES

#### MAY 15, 2001

The Wolves rally from a three-goal deficit against the Manitoba Moose with five unanswered goals, including four in the third period, to defeat the Moose 6-4 in Game 6 of the Western Conference Final. Chicago secures its third trip in four years to the Turner Cup Final.

#### MAY 17, 2001

Goaltender Wendell Young is named the 2001 IHL Man of the Year for his outstanding community service during the 2000-01 regular season, the third time in five years a Wolves player receives the honor. On June 27, Young earns the US Airways Professional Hockey Players' Association Player of the Year, which is presented annually to the PIPA member exemplifying outstanding charitable service in his community.

#### MAY 23, 2001

The Wolves defeat the Orlando Solar Bears 3-1 in Game 3 of the Final to pull within one game. The Wolves eventually lose the series in five games.

#### JUNE 4, 2001

After seven years in the IHL and two Turner Cup Championships in the last four, the Wolves join the American Hockey League. The Wolves sign a multi-year agreement to become the primary affiliate of the Atlanta Thrashers of the National Hockey League. Left wing Steve Maltais, right wing Rob Brown and defenseman Bob Nardella all agree to terms for another season with the Wolves.

#### JUNE 18, 2001

The new divisional alignment of the AHL is announced, which finds the Wolves assigned to the West Division of the Western Conference. They join the Grand Rapids Griffins, Houston Aeros, Milwaukee Admirals and Utah Grizzlies.

#### AUG. 2, 2001

The Wolves release the schedule for their inaugural AHL season. They're slated to take on eight new opponents during the 80game regular season.

#### AUG. 21, 2001

Goaltender Wendell Young retires after 18 professional seasons, including seven with the Wolves. Young, who has been with the team since its inception, caps his career as the franchise leader in games played by a goaltender (322), wins (169), saves (8,467) and shutouts (18). He joins the front office staff as the executive director of team relations.

#### OCT. 6, 2001

The Wolves make their AHL debut with a 4-2 victory against the Utah Grizzlies at Allstate Arena. It is only the second time in franchise history the Wolves open at home.

#### DEC. 1, 2001

The Wolves retire former goaltender Wendell Young's jersey, the first time in Wolves history that a number is retired.

#### JAN. 17, 2002

Defenseman Kurtis Foster and center Kamil Piros score within 10 seconds of each other to set a since-broken franchise record, as the Wolves tally three unanswered goals in the third period to defeat the Utha frizzlies 4-2.

#### FEB. 23, 2002

Right wing Rob Brown plays in his 1,000th professional game – a 3-0 shutout against the Utah Grizzlies.

#### MARCH 27, 2002

Chicago defeats the Hartford Wolf Pack 4-1 at Allstate Arena to clinch its eighth consecutive playoff berth and first in the AHL.

#### APRIL 6, 2002

Left wing Steve Maltais notches a goal in his 1,000th professional game, a 3-2 loss against the Grand Rapids Griffins at Allstate Arena.

#### APRIL 10, 2002

The Wolves, who enter the postseason as the No. 7 seed in the Western Conference, earn a 3-2 double-overtime Game 2 win over the Cincinnati Mighty Ducks to tie the Western Conference Qualifying Series at one game apiece.

#### APRIL 11, 2002

Left wing Zdenek Blatny registers his second consecutive gamewinning goal against Cincinnati as the Wolves advance to the Western Conference Quarterfinal against the Grand Rapids Griffins.

#### MAY 7, 2002

The Wolves become the second team in the AHL's 66-year history to play three winner-take-all games – and the first to win all three decisive games – with a 6-2 victory against the top-seeded Syracuse Crunch in Game 7 of the Western Conference Semifinal. With the win, Chicago advances to the conference final for the fifth consecutive year.

#### MAY 11, 2002

Goaltender Pasi Nurminen registers a franchise-record 58 saves as the Wolves pull off a 4-3 double-overtime victory against the Houston Aeros in Game 2 of the Western Conference Final at the Compaq Center. Center Dan Snyder records his fourth gamewinning goal in six contests.

#### MAY 19, 2002

The Wolves set the franchise record for most decisive postseason victory with a 7-0 shutout against Houston in Game 5 of the Western Conference Final to earn a spot in the Calder Cup Final.

#### MAY 30, 2002

Center Dan Snyder matches an all-time league-high with his fifth game-winning goal of the playoffs during Chicago's 4-0 shutout over the top-ranked Bridgeport Sound Tigers in Game 3 of the Calder Cup Final.

#### JUNE 3, 2002

The Wolves clinch their third championship in five years when center Yuri Butsayev scores 2:05 into the second overtime of Game 5 to defeat Bridgeport 4-3 and capture the Calder Cup championship at Allstate Arena. The Wolves, who played a league-high 105 games during the course of the season (including a league-record 25 playoff games), become the sixth team in AHI history to win the championship in their inaugural season. Goaltender Pasi Nurminen is awarded the Jack A. Butterfield Trophy as the playoff MVP as he posts a leagueleading and franchise-high 15 wins, Right wing Rob Brown, who notches three assists in the Game 5 victory, leads the league during the nostseason with a thenfranchise record 33 points and ties an AHL and team record with 26 assists. Left wing Steve Maltais sets a franchise record with his second hat trick of the postseason and leads the league with 12 goals during the playoffs.

#### JUNE 5, 2002

With the addition of two new teams, the AHL realigns its six divisions. The Wolves continue to play in the West Division, where they're joined by three traditional rivias – the Houston Aeros, Milwaukee Admirals and Utah Grizzlies – as well as the expansion San Antonio Rampade.

#### MARCH 8, 2003

Center Ben Simon tallies his sixth short-handed goal of the season to eclipse the record set by right wing Niklas Andersson in 2000-01. Simon would go on to register a league-leading seven shorties during the season.

#### MARCH 21, 2003

Right wing J.P. Vigier registers Chicago's ninth overtime goal of the year against the visiting Rochester Americans. The Wolves end the season with a franchise record 11 overtime victories.

#### MARCH 26, 2003

With a 7-4 victory against the Houston Aeros at Allstate Arena, the Wolves match a franchise record nine consecutive home wins.

#### APRIL 4, 2003

Defenseman Kurtis Foster collects his 14th goal of the season to eclipse the team's single-season record for goals by a defenseman – breaking the mark established by Bob Nardella in 1997-98. Foster ends the season with 15 goals.

#### APRIL 6, 2003

Left wing Steve Maltais records a season-high four points (36, A) to snag the league scoring title on the final day of the regular season. Maltais edges the runnerup, Houston's Jean-Guy Trudel, by just one point. He records an assist on right wing J.P. Vigier's goal with six seconds remaining in regulation to claim the title.

#### APRIL 20, 2003

The Wolves shut out the Hershey Bears 6-0 in Game 4 of the Western Conference Ouarterfinal at the Giant Center, which sets a franchise record for the most decisive playoff victory on the road.

#### APRIL 22, 2003

Chicago scores in overtime of the decisive Game 5 to defeat the Hershey Bears in the Western Conference Quarterfinal. The Wolves register 16 goals against the Bears during the series to set a since-broken franchise record for most goals in a five-game series. The two teams combine for 28 goals to record a since-broken franchise high for goals by both teams in a five-game series.

#### MAY 2, 2003

Right wing Rob Brown plays his final professional hockey game. The 21-year veteran finishes his career ranked second in Wolves history in points (483) and assists (326) during 369 regular-season games spanning five seasons.

#### JULY 10, 2003

The AHL realigns into two conferences composed of two divisions each. The Wolves remain in the West Division and are joined by the Cincinnati Mighty Ducks, Grand Rapids Griffins, Houston Aeros, Milwaukee Admirals, San Antonio Rampage and Utah Grizzlies.

#### SEPT. 23, 2003

The Wolves and Comcast announce that all 80 regular-season and playoff games will be broadcast. It marks the first TV package of its size and scope in AHL annals.

#### OCT. 5, 2003

Six days after suffering major head injuries in a car accident, former Wolves center Dan Snyder passes away. Snyder was an integral member of the 2002 Calder Cup championship team and devoted himself to community work throughout the Chicago area during his two seasons with the franchise.

#### OCT. 18, 2003

Goaltender Kari Lehtonen, making his first North American start, stops 43 shots en route to a 3-2 overtime victory over the Utah Grizzlies at E Center.

#### JAN. 8, 2004

Goaltender Kari Lehtonen is named the starting netminder for the PlanetUSA All-Star Team in the 2004 Pepsi AHL All-Star Classic at Van Andel Arena in Grand Rapids, Michigan. Lehtonen is unable to play in the game due to injury.

#### FEB. 17, 2004

The Hockey News names Wolves goaltender Kari Lehtonen as the top NHL prospect in the world for the second consecutive year.

#### MARCH 27, 2004

The Wolves organization honors Dan Snyder with warm-up jerseys featuring his No. 19, raising a banner in the Allstate Arena rafters and hosting a special pregame ceremony celebrating his life. Center Derek MacKenzie tallies his first professional hat trick in the 4-2 win against the Milwaukee Admirals.

#### MARCH 29, 2004

Chairman of the Board Don Levin and the Wolves are featured on the ESPN series "Outside the Lines."

#### APRIL 23, 2004

The Wolves set a franchise postseason record for goals during an 8-2 victory over the Grand Rapids Griffins in Game 4 of the West Division Semifinal at Allstate Arena. The Wolves sweep the bestof-seven series and set a franchise record for win-loss percentage in April with a 9-1 record.

#### MAY 14, 2004

The Wolves lose to the Milwaukee Admirals 4-3 in the longest game in franchise history – 95 minutes, 54 seconds. The double-overtime defeat in Game 6 of the West Division Final eliminates the Wolves from the playoffs.

#### JUNE 3, 2004

Wolves defenseman Kurtis Foster is named the AHL's Man of the Year. It is the fourth time a Wolves player has won the award. No other team in the NHL, IHL or AHL was recognized as many times for a player's community service from 1995 to 2004.

#### JUNE 30, 2004

The Wolves and Comcast Cable are named the 2003-04 recipient of the AHL's James H. Ellery Memorial Award for their outstanding coverage of the AHL in the category of television media.

#### JULY 15, 2004

The Hockey News names Wolves goaltender Kari Lehtonen minor pro prospect of the year.

#### SEPT. 22, 2004

Left wing Steve Maltais re-signs for his 11th and final season with the Wolves. Maltais is the only player to skate in each of the Wolves' first 11 seasons.

#### DEC. 28, 2004

Goaltender Kari Lehtonen is recognized as the No. 1 AHL Prospect by The Hockey News.

#### JAN. 4, 2005

Goaltender Kari Lehtonen is named the Goaltender of the Month for December, the first time a Wolves netminder is recognized with that award in the AHL. He compiled a 9-10 mark, a 1.70 goals against average, a .948 save percentage and two shutouts.

#### JAN. 17, 2005

The Hockey News names goaltender Kari Lehtonen the first-half MVP of the AHL.

#### JAN. 19, 2005

Left wing Steve Maltais nets his 600th career professional goal during a 6-3 loss to the Hamilton Bulldogs at the Allstate Arena. Maltais earns the AHL's January Milestone of the Month award for the feat.

#### JAN. 27, 2005

Goaltender Kari Lehtonen is named the starting netminder for the PlanetUSA All-Star Team for the second consecutive year as part of the 2005 AHL All-Star Classic at the Verizon Wireless Arena in Manchester, New Hampshire. Lehtonen joins defenseman Travis Roche, who was selected to the Canadian All-Star Team the day before.

#### JAN. 30, 2005

The Wolves and the Hoffman Estates Park District hold a grand opening celebration of the team's new practice facility and the Hoffman Estates Park District Community Center and Ice Arena. The facility opened its doors in November after undergoing a \$12.5 million renovation and expansion.

#### FEB. 4, 2005

Center Derek MacKenzie notches his 13th career short-handed goal in the Wolves' 3-2 loss against the Cleveland Barons at Allstate Arena to become the team's franchise leader in shorties. MacKenzie finishes the year with 15 career short-handed goals and his Wolves tenure with 21.

#### FEB. 10, 2005

Former left wing Tim Breslin, one of the first three players signed by the team in 1994, passes away due to complications from appendiceal cancer. The Wolves honor Breslin the rest of the season by wearing shamrock-shaped helmet stickers bearing his initials.

#### FEB. 28, 2005

Right wing J.P. Vigier is named the AHL Player of the Week, the first time a Wolves player receives the honor since joining the league in 2001.

#### MARCH 11, 2005

The Wolves come from behind to defeat the Hamilton Bulldogs 4-3 at the Copps Coliseum in the franchise's 1,000th game – regular season and playoffs.

#### MARCH 16, 2005

Goaltender Kari Lehtonen earns his 33rd win of the season during a 3-2 victory against the Edmonton Roadrunners at Allstate Arena, surpassing Wendell Young's franchise-best mark of 32 wins. Lehtonen finishes the year with 38 wins, second-most in the AHL.

#### APRIL 7, 2005

Defenseman Travis Roche is named to the 2004-05 AHL First All-Star team, while right wing J.P Vigier and goaltender Kari Lehtonen are selected to the Second All-Star team. The Wolves top all teams with three All-Star representatives, marking the first time since the 1998-99 season Chicago has three players garner regular-season All-Star selections.

#### APRIL 16, 2005

Chicago defeats the Utah Grizzlies 5-1 at Allstate Arena in the regularseason finale to claim the West Division title, its first AHL division crown.

#### APRIL 17, 2005

The regular season ends with the Wolves averaging an AHL-high 9,209 fans per home game, marking the second time in franchise history the team leads a league in attendance.

#### MAY 25, 2005

The Wolves defeat the Manitoba Moose 4-1 in Game 4 of the Western Conference Final at the MTS Centre to earn their fifth postseason sweep in franchise history and reach their fifth league final in eight seasons.

#### JUNE 10, 2005

Members of the Wolves alumni and the Chicago Blackhawks alumni face off in "The Breslin Cup." The landmark event showcases legendary Chicago hockey players to benefit the Tim Breslin Family Trust.

#### JUNE 28, 2005

The Wolves stay in the AHL's West Division after the 27-learn league realigns its two-conference, fourdivision format for the 2005-06 season. Chicago will compete against three new rivals: the Iowa Stars, Omaha Ak-Sar-Ben Knights and Peoria Rivermen.

#### OCT. 7, 2005

Prior to the 12th season opener, center Derek MacKenzie is named the fourth captain in team history. He enters the year as the franchise's active leader in games (289), goals (59), assists (66) and points (125).

#### NOV. 18, 2005

The Wolves establish a franchise record by not allowing any shots in the third period against the Peoria Rivermen during a 4-3 shootout victory at Carver Arena.

#### DEC. 30, 2005

The Wolves establish a franchise record with 11 goals – an AHL season-high – as they pound the Peoria Rivermen 11-5 at Allstate Arena. Chicago also shatters team marks for goals at home, goals in a period (seven in the second frame) and player points (28).

#### JAN. 18, 2006

Chicago earns its 500th all-time regular-season victory with a 7-3 win against the Omaha Ak-Sar-Ben Knights at Allstate Arena. Captain Derek MacKenzie leads the way with three goals, the 51st regularseason hat trick in Wolves annals.

#### FEB. 25, 2006

The Wolves earn their largest margin of victory in franchise history with an 8-0 win against the Cleveland Barons at Allstate Arena. The event is witnessed by 16,607 fans, the 10th-largest crowd in team history.

#### APRIL 20, 2006

Defenseman Bob Nardella announces his retirement from professional hockey. Nardella, a member of the inaugural Wolves squad in 1994-95, finishes his career ranket third in club history with 239 assists and 298 points. His 553 regular-season games hold second al-time.

#### AUG. 25, 2006

The Wolves name Todd Nelson, who guided the UHL's Muskegon Fury to back-to-back Colonial Cups in 2004 and 2005, as the team's new assistant coach. Nelson replaces Marty Howe, who left to re-join his family business.

#### SEPT. 12, 2006

The Wolves hold a news conference to name Chicago native and former National Hockey League broadcaster Pat Foley the team's play-by-play announcer. He replaces Judd Sirott, who departs the team to become the play-byplay announcer for the NHL on HDNet. Sirott had been the voice of the Wolves since the team's inception in 1994, which included serving as the team's lead TV announcer for the past 10 seasons. Foley, a member of the Chicago Sports Hall of Fame, brings more than 25 years of professional hockey experience behind the microphone

#### NOV. 4, 2006

The Wolves establish a franchise record for goals on the road and match an AHL-season high when they defeat the Peoria Rivermen 10-5 at Carver Arena. Center Jason Krog leads the way with an AHL-season best seven points (3G. 4A), the most by a Wolves player in nearly 10 years and one point shy of matching the single-game franchise record. Krog's night earns him the league's Milestone of the Month award as the first AHL player in nearly eight years to register seven points in a game. Left wing Brett Sterling sets a single-game franchise record for a rookie with five points (2G, 3A) in the tilt

#### DEC. 1, 2006

Left wing Brett Sterling is named AHL Rookie of the Month for November, becoming the first Wolves player to earn that league honor. Sterling netted 14 goals, 10 assists and 24 points in 12 contests during November, which included shattering the franchise's single-season record for goals by a rookie in just 19 outlings.

#### DEC. 8, 2006

Right wing Darren Haydar establishes a franchise record when he tallies an assist in his 14th consecutive outing.

#### DEC. 15, 2006

In the franchise's 500th regularseason game at Allstate Arena, Chicago defeats the Omaha Ak-Sar-Ben Knights 9-1 to match club records for the largest margin of victory and most decisive win on home ice. The Wolves equal a franchise record with six markers in the second period.

#### DEC. 26, 2006

Right wing Darren Haydar establishes a franchise record by collecting a point in his 33rd consecutive game during Chicago's 5-4 overtime victory at the Milwaukee Admirals.

#### JAN. 3, 2007

Left wing Brett Sterling earns his second consecutive league Rookie of the Month award after tallying 16 goals and 22 points in 14 games during December, which includes a franchise-record nine-game goal streak from Dec. 12-29.

#### JAN. 9, 2007

Right wing Darren Haydar is held scoreless for the first time all season in the team's 40th outing of the year, a 2-1 loss to the Peoria Rivermen. Haydar tallied 24 goals and 55 assists during his 39-game point streak, which finished as the longest in the AHL's 71-year existence and matched Wayne Gretzky's 1985-86 stretch with the Edmonton Oilers as the fourthlongest streak in professional hockey history.

#### JAN. 12, 2007

The Wolves welcome the franchise's 5 millionth fan, Glenview resident Stephanie Pappas, to Allstate Arena.

#### JAN. 29, 2007

Rookie left wing Brett Sterling records four points (2G, ZA) and a +3 plus/minus rating to lead the PlanetUSA Allstars to a 7-6 victory in the 2007 AHL All-Star Game at Ricoh Colliseum in Toronto and is named the game's MVP, becoming the first Chicago player to earn that honor since joining the AHL in 2001. Darren Haydar and Nathan Oystrick also represent the Wolves as part of the Canadian Team.

#### FEB. 18, 2007

The Wolves establish a club record for most decisive road win and match the largest margin of victory in team history with an 8-0 victory at the Houston Aeros.

#### MARCH 16, 2007

Right wing Darren Haydar records his 100th point of the season and left wing Brett Sterling nets his 50th goal as the Wolves defeat Omaha 5-4 in overtime at the Omaha Civic Auditorium. Haydar becomes the third player in franchise history – and the first since 1998-99 – to crack the 100-point mark. Sterling becomes the third player in team history, and only the fifth rookie in league history, to tally 50 goals in a season to the AHL'S Milestone of the Month Award for March.

#### APRIL 4, 2007

Defenseman Nathan Oystrick and left wing Brett Sterling are named to the AHL's All Rookie Team, becoming the first Wolves to earn the honor. Later, Sterling and right wing Darren Haydar are named to the AHL's First All-Star Team, while Oystrick earns Second All-Star Team honors.

#### APRIL 12, 2007

Left wing Brett Sterling is honored with the franchise's first Dudley "Red" Garrett Memorial Award as the AHL's outstanding rookie. He finishes his first professional campaign with an AHL-leading 55 goals, which earns the Willie Marshall Award as the league's top goal scorer. His total represents the most by a Wolves player in eight years and the fourth-highest total in franchise history.

#### APRIL 13, 2007

Right wing Darren Haydar is named the recipient of the Les Cunningham Award as the American Hockey League's most valuable player for the 2006-07 season. That night, Haydar tallies two points (G, A) to help Chicago tie a league and franchise record with 27 road wins as they earn a 4-3 shootout win over Milwaukee at Bradlev Center. Haydar goes to finish the regular season with a career-high and AHL-best 122 points to earn the John B. Sollenberger Trophy as the league's scoring leader. The 27-year-old forward also paces the league with a career-high 81 assists and shares third with a career-best 41 goals.

#### APRIL 25, 2007

Chicago earns a 3-2 overtime win over Milwaukee in Game 4 of the West Division Semifinal at Bradley Center to register the franchise's sixth postseason sweep.

#### MAY 2, 2007

Left wing Colin Stuart matches the franchise's single-game postseason record with four points (G, 3A) to lead the Wolves to a 7-0 victory over the lowa Stars in Game 1 of the West Division Final at Allstate Arena. Two days later, center Jason Krog and right wing Darren Haydar tie that record with four points each in Game 2.

#### MAY 30, 2007

The Wolves stay in the AHL's West Division after the league realigns its two-conference, four-division format to expand to 29 teams for the 2007-08 season. The Wolves will compete against two new rivals in the eight-team division: Ouad City and Rockford.

#### OCT. 5, 2007

On the eve of the 14th season opener, right wing Darren Haydar is named the fifth captain in franchise history.

#### DEC. 15, 2007

Center Kevin Doell scores three goals in a span of 77 seconds to register the fastest hat trick in Wolves history. His spree includes a converted penalty shot as Chicago ties franchise records for goals scored on the road and margin of defeat during a 10-2 dispatching of the Iowa Stars at Wells Fargo Arena.

#### JAN. 28, 2008

Center Jason Krog and defenseman Joel Kwiatkowski are named to the Canadian All-Star team and fan balloting elevates Brett Sterling to the starting lineup for PlanetUSA in the 2008 AHL All-Star Game in Binghamton, New York. It's the second consecutive year the Wolves send three players to the midseason classic.

#### FEB. 16, 2008

Goaltender Ondrej Pavelec stops 33 of 34 shots in a 4-1 victory over the Rockford (ceHogs to pick up his 21st win of the season and surpass Kari Lehtonen's previous franchise rookie record of 20 wins.

#### MARCH 3, 2008

Ondrej Pavelec is named the AHL Goaltender of the Month for February – the first Chicago netminder in three years to earn the monthly honor – after leading the league with nine wins (9-2-1) and posting a 1.49 goals-against average and .949 save percentage in 12 outings that month.

#### MARCH 22, 2008

Head Coach John Anderson records his 500th regular-season victory behind the Wolves bench with a 3-1 win over the San Antonio Rampage at AT&T Center. The victory also marks his 300th AHL win.

#### APRIL 1, 2008

The Wolves clinch their fourth division title and claim the AHL's West Division crown for the second time with a 5-4 win over the Manitoba Moose at the MTS Centre.

#### APRIL 3, 2008

Center Jason Krog is named to the AHL's 2007-08 First All-Star Team while left wing Brett Sterling and defenseman Joel Kwiatkowski earn Second All-Star Team honors. It marks the second straight season and the fifth time in franchise history Chicago has three or more players garner All-Star Team honors.

#### **APRIL 5, 2008**

The Wolves earn their 50th win of the season with a 6-4 victory over the Peoria Rivermen at Carver Arena, marking the third time in franchise history the squad reaches that plateau and the first since joining the AHL.

#### APRIL 11, 2008

Center Jason Krog is honored with the Les Cunningham Award as the AHL's most valuable player for the 2007-08 season, which represents the second straight year the honor is bestowed upon a member of the Wolves. Two days later, Krog finishes the regular season as the third player in the AHL's 72-year to earn the offensive "triple crown" as he tops the league in goals (39), assists (73) and points (112).

#### APRIL 13, 2008

With a 5-3 victory over Peoria at Alistate Arena, the Wolves complete their 14th regular season and earn the best record in the Western Conference. Jason Krog's empty-net goal with 24 seconds remaining, his 39th of the season, earns him the Willie Marshall Award as the regularseason goal-scoring leader and the John D. Sollenberger Trophy as the AHL's regular-season scoring leader.

#### MAY 23, 2008

The Wolves advance to their third Calder Cup Final and sixth league championship series in 11 years with a 4-2 victory over the Toronto Marlies in Game 5 of the Western Conference Final at Allstate Arena.

#### JUNE 1, 2008

Captain Darren Haydar scores three points (2G, A) in Game 2 of the Calder Cup Final to become the most prolific scorer in Calder Cup history with 53 goals and 68 assists. He surpasses Jody Gage's AHL record for postseason goals (51) and Willie Marshall's all-time mark for points (119). That same night, blueliner Joel Kwiatkowski ties the AHL's all-time record for a defenseman by scoring a goal in is seventh consecutive game.

#### JUNE 4, 2008

Trailing 1-0 after the opening period, Chicago lights the lamp six straight times – including a postseason-record five goals in the second period – to run away with a 6-1 victory over the Wilkes Barre/Scranton Penguins at Wachowia Arena at Casey Plaza and open a 3-0 lead in the Calder Cup Final.

#### JUNE 10, 2008

The Wolves collect their fourth league title in 11 seasons and second Calder Cup championship with a 5-2 Game 6 victory over the Wilkes-Barre/Scranton Penguins in front of 9.808 fans at Allstate Arena. Center Jason Krog posts a hat trick as part of a four-point night and earns the Jack A Butterfield Trophy as the MVP of the 2008 Calder Cup Playoffs. Rookie goaltender Ondrej Pavelec registers his 16th postseason win, the most in club history and tied for the most in AHL history for one postseason

#### JUNE 16, 2008

Play-by-play announcer Pat Foley departs the Wolves broadcast booth to return to the NHL after calling every game for two seasons – including his first championship clincher.

#### JUNE 20, 2008

Wolves head coach John Anderson is named head coach of the Atlant Thrashers, the team's National Hockey League affiliate. After 11 years and four league titles, Anderson leaves as the winningest coach in Wolves history with 506 victories in 808 regular-season contests and 105 postseason wins.

#### JULY 24, 2008

Assistant Coach Todd Nelson departs the Wolves after two seasons behind the bench to join John Anderson in the NHL as an assistant coach for the Atlanta Thrashers.

#### JULY 30, 2008

The Wolves hold a press conference to name Downers Grove native Don Granato as the sixth head coach in franchise history.

#### AUG. 14, 2008

Jason Shaver is named play-byplay announcer, becoming just the third person to hold that title; Shaver comes to the Wolves after serving in the same role for the AHL's Houston Aeros and lowa Stars.

#### SEPT. 3, 2008

The Wolves name Jason Christie as the assistant coach.

#### NOV. 3, 2008

Ondrej Pavelec earns AHL Goaltender of the Month honors for October after posting a 1.54 goals-against average and a .947 save percentage in nine straight starts (5-3-1) to open the club's 15th campaign.

#### JAN. 14, 2009

The Wolves snap a seven-game losing skid with a 3-2 shootout win over the Toronto Marlies at Allstate Arena, which halts the club's longest losing streak since 2001.

#### JAN. 26, 2009

The Wolves coaching staff, trainers and right wing Joe Motzko represent the franchise as part of the PlanetUSA All-Stars at the 2009 AHL All-Star Classic in Worcester, Massachusetts.

#### FEB. 11, 2009

Defenseman Jamie Rivers is named the sixth captain in Wolves history.

#### MARCH 6, 2009

The Wolves go without a penalty for the first time in franchise history during a 4-2 loss to the Peoria Rivermen.

#### MARCH 11, 2009

The Wolves play the franchise's 1,200th game, a 2-1 loss to the lowa Chops at Allstate Arena.

#### APRIL 5, 2009

The Wolves are eliminated from postseason contention for just the second time in franchise history when they drop a 3-2 decision to the Milwaukee Admirals at Bradley Center.

#### JULY 7, 2009

Chicago remains in the AHL's West Division after the league realigns its two-conference, four-division format for the 2009-10 season. The Wolves will face one new division rival, the Texas Stars, along with five traditional foes: the Houston Aeros, Milwaukee Admirals, Peoria Rivermen, Rockford IceHogs and San Antonio Rampage.

#### AUG. 3, 2009

Kevin Cheveldayoff departs the team after 12 seasons and four championships to become the assistant general manager for the NHL's Chicago Blackhawks.

#### AUG. 6, 2009

Wendell Young is named general manager after 15 seasons with the organization as a player, coach and executive.

#### AUG. 11, 2009

Vice President of Operations Courtney Mahoney is honored with the AHL's 2009 Ken McKenzie Award for outstanding promotion of the team.

#### AUG. 12, 2009

Bill Bentley is named assistant general manager and Gene Ubriaco assumes the role of senior advisor while continuing to serve as director of hockey operations.

#### OCT. 3, 2009

Center Jason Krog is named the seventh captain in franchise history prior to the club's 16th season opener at Allstate Arena.

#### OCT. 19, 2009

Head coach Don Granato and assistant coach Jason Christie are relieved of their duties in the wake of the team's 1-5-0-0 start.

#### OCT. 20, 2009

The Wolves announce the signing of 25-year NHL veteran Chris Chelios.

#### OCT. 21, 2009

The Wolves name Don Lever as the seventh head coach in franchise history while Ron Wilson is named assistant coach.

#### OCT. 24, 2009

Defenseman Arturs Kulda sets a single-game franchise record with a +6 plus/minus rating during a 7-1 victory over the Abbotsford Heat at Allstate Arena.

#### JAN. 4, 2010

Goaltender Peter Mannino earns the AHL's Player of the Week award after backstopping Chicago to three straight wins with 100 saves on 104 shots.

#### JAN. 19, 2010

Left wing Brett Sterling represents the Wolves as a member of the PlanetUSA squad in the 2010 AHL All-Star Classic in Portland, Maine.

#### FEB. 1, 2010

Goaltender Peter Mannino is named the AHL's Goaltender of the Month for January after picking up six wins in seven starts (6-1-0) and allowing only nine goals on 212 shots (.958 save percentage).

#### FEB. 12, 2010

When he scores the gamewinning goal against the Texas Stars at Cedar Park Center in Austin, center Jason Krog becomes the 79th player in AHL history to reach the 500-point mark.

#### FEB. 20, 2010

The Wolves host a banner-raising ceremony in recognition of longtime head coach John Anderson, who captured four league titles in 11 years behind the bench, prior to their game against the Houston Aeros at Allstate Arena.

#### FEB. 22, 2010

Rookie defenseman Paul Postma is named the AHL's Player of the Week after posting six points (4G, 2A) and a +6 plus/minus rating in four games.

#### APRIL 9, 2010

The Wolves clinch their fifth division title as they claim the West Division crown despite a loss to the Milwaukee Admirals at Bradley Center.

#### MAY 11, 2010

The Wolves play two seven-game series in the same postseason for the first time. They fall 6-5 in overtime to the Texas Stars in Game 7 of the West Division Final at Allstate Arena, which marks the first time the club loses a Game 7 on home ice.

#### JUNE 16, 2010

The Wolves remain in the AHL's West Division after the league re-aligns its two-conference, four-division format for the 2010-11 season. The Wolves will face one new division rival, the Oklahoma City Barons, along with six traditional foes: the Houston Aeros, Milwaukee Admirals, Peoria Rivermen, Rockford IceHogs, San Antonio Rampage and Texas Stars.

#### JULY 8, 2010

The Wolves are named the recipient of the AHL's "President's Award," given annually to a team in honor of excellence in all areas off the ice. The club also wins the Sponsorship Sales Department of the Year award.

#### JULY 28, 2010

Chicago announces the signing of former captain and league MVP Darren Haydar, who returns to the team after a two-year hiatus. He enters the 2010-11 season 10th on the Wolves' alltime scoring list with 180 points (606, 120A) in 124 games.

#### DEC. 18, 2010

Center Jason Krog records his 300th career point as a member of the Wolves, becoming just the third player in franchise history (Steve Maltais, Rob Brown) to do so.

#### JAN. 5, 2011

Left wing Nigel Dawes becomes the third player in Wolves history to score four goals in a game during a 9-3 defeat of the Toronto Marlies at Allstate Arena, which doubled as the team's largest margin of victory for the season.

#### MARCH 11, 2011

Forward Tim Miller matches Tim Stapleton's franchise record for fastest goal to start a game when he scores nine seconds into a home game against Peoria.

#### APRIL 2, 2011

Right wing Darren Haydar becomes the 41st player in the AHL's 75-year history to record 250 career goals.

#### JUNE 27, 2011

The Wolves hold a press conference to announce a twoyear affiliation agreement with the NHL's Vancouver Canucks. The Atlanta Thrashers, the Wolves' affiliate for their first 10 years in the AHL, were sold and relocated to Winnipeg.

#### JULY 5, 2011

The Wolves are moved into the newly created Midwest Division after the AHL realigns its twoconference format to expand from four to six divisions; the Wolves will compete against one new rival in the five-team Midwest Division – the Charlotte Checkers – and three traditional foes: the Milwaukee Admirals, Peoria Rivermen and Rockford IceHogs.

#### JULY 7, 2011

The Wolves are awarded the AHL's Sponsorship Sales Department of the Year award for the second straight season.

#### AUG. 1, 2011

Craig MacTavish is named the eighth head coach in franchise history after the contracts of Don Lever and Ron Wilson are not renewed; Karl Taylor is named assistant coach 10 days later.

#### OCT. 21, 2011

Defenseman Nolan Baumgartner is named the eighth captain in franchise history.

#### DEC. 10, 2011

Darren Haydar becomes the 22nd player in AHL history to record 700 career points when he records a first-period assist against the Milwaukee Admirals.

#### JAN. 30, 2012

Right wing Darren Haydar serves as the playing captain for the Western Conference team at the 2012 AHL All-Star Classic in Atlantic City, New Jersey. Haydar is joined on the Western team by defenseman Kevin Connauton, who wins the Hardest Shot Event during the skills competition the day before.

#### FEB. 18, 2012

Goaltender Eddie Lack backstops the Wolves to the franchise's first 1-0 shootout win over the Charlotte Checkers at Allstate Arena.

#### MARCH 4, 2012

Right wing Darren Haydar records his 100th career goal as a member of the Wolves, joining Steve Maltais, Rob Brown and Brett Sterling as the only players to do so. Eighteen days later, Haydar becomes the fourth player in team history to join the 300-point club.

#### APRIL 13, 2012

The Wolves clinch their sixth division title – and claim the AHL's Midwest Division crown for the first time – with a 7-5 win over the Grand Rapids Griffins at Van Andel Arena. Right wing Mark Mancari ties a franchise record by bagging his 10th gamewinning qoal of the season.

#### APRIL 15, 2012

The Wolves complete their 18th regular season with a 4-2 win over the Peoria Rivermen at Allstate Arena. Chicago sets a then-franchise record for fewest goals allowed in a season by surrendering just 193 during its 76-game slate.

#### APRIL 19, 2012

Darren Haydar collects two assists during Game 1 of the Western Conference Quarterfinal at San Antonio to move into sole possession of first place on the AHL's all-time postseason assist list.

#### JUNE 26, 2012

Scott Arniel is named the ninth head coach in franchise history after Craig MacTavish departs the organization 15 days earlier.

#### JUNE 28, 2012

Chicago remains in the AHL's Midwest Division after the AHL realigns its two conference, six-division format for the 2012-13 season. The Wolves will face one new divisional rival, Grand Rapids, along with three traditional focs: Milwaukee, Peoria and Rockford.

#### JULY 6, 2012

Nolan Baumgartner, who served as the Wolves captain during the 2011-12 season, retires after 16 years of professional hockey and is hired as an assistant coach. Mike Foligno rounds out the Wolves coaching staff when he's named assistant coach 14 days later.

#### JULY 10, 2012

The Wolves announce the re-signing of former captain and league MVP Darren Haydar for his fifth season with Chicago. Haydar ranks fourth on the team all-time scoring register with 311 points (108G, 203A) in 271 games entering the 2012-13 campaign. Two days later. Chicago announces the signing of former Rookie of the Year and AHL goal-scoring leader Brett Sterling, who returns after a two-year hiatus. Sterling enters the 2012-13 season third on the Wolves' all-time goal scoring list with 143 and sixth in franchise history with 263 points in 254 outings

#### JAN. 16, 2013

Goaltender Matt Climie establishes a franchise record for longest shutout streak at 173:57. His streak spans three contests and surpasses Kari Lehtonen's streak of 170:54 that occurred in November 2004.

#### JAN. 27, 2013

Wolves chairman of the board Don Levin and former players Bob Nardella and Tim Breslin are inducted into the Illinois Hockey Hall of Fame.

#### FEB. 16, 2013

The Wolves host a banner-raising ceremony in recognition of longtime general manager Kevin Cheveldayoff, who captured four league titles in 12 years as the head of Chicago's hockey operations.

#### FEB. 23, 2013

The Wolves become the secondfastest franchise – and 22nd overall – in the 77-year history of the AHL to reach the 500-win plateau with their 3-0 shutout victory over Peoria at Carver Arena. Chicago needed just 925 regular-season tilts to earn its 500th win. Only the Hartford Wolf Pack (915 games) reached the mark sooner.

#### APRIL 23, 2013

The Wolves announce a partnership with the NHL's St. Louis through the 2015-16 season. The team's previous affiliate, Vancouver, purchased and relocated the Peoria.

#### JULY 11, 2013

President of Business Operations Mike Gordon earns the AHL's James C. Hendy Memorial Award as the league's outstanding executive for the 2012-13 season. The Wolves organization also receives an award for providing the most outstanding fan experience in the Western Conference. The league also announces a realignment of its two-conference, six-division format for 2013-14. The Wolves will face one new division rival, the Iowa Wild, along with three traditional foes: the Grand Rapids Griffins Milwaukee Admirals and Rockford IceHogs.

#### JULY 15, 2013

The Wolves hold a press conference to announce the return of John Anderson as the team's head coach. Chicago also announces that Dave Allison and Scott Allen will join Anderson on the bench as his assistants.

#### SEPT. 29, 2013

The Wolves reveal the team's specialty 20th-anniversary jersey via social media. The throwback sweater features a cream and burgundy palette, reverse nameplate, and varsity jacket striping.

#### OCT. 1, 2013

The Wolves announce a broadcast partnership with WCIU and The U-Too that allows 72 regularseason games to be available in high definition for the first time.

#### DEC. 18, 2013

Defenseman Taylor Chorney is named the ninth captain in franchise history.

#### JAN. 4, 2014

Wolves center Keith Aucoin collects two points against Iowa to surpass Harry Pidhirny for seventh place on the AHL's alltime points leaderboard with 830.

#### JAN. 26, 2014

Wolves vice chairman Buddy Meyers is inducted into the Illinois Hockey Hall of Fame.

#### FEB. 12, 2014

Netminder Jake Allen is named the starting goaltender in the 2014 AHL All-Star Classic in St. John's, Newfoundland. He stops all 14 shots he faces in 28:28 of action as the AHL All-Stars defeat Färjestad BK 7-2.

#### APRIL 10, 2014

Jake Allen becomes the first Wolves goaltender to be named to the AHL First All-Star Team.

#### APRIL 16, 2014

With a 4-3 shootout victory over lowa, Wolves head coach John Anderson achieves his 700th regular-season win since starting his coaching career at Winston-Salem (SHL) in 1995-96.

#### APRIL 17, 2014

Jake Allen receives the 2013-14 Aldege "Baz" Bastien Memorial Award as the league's most outstanding goaltender and becoming the first Wolves netminder to win the honor. Allen finishes the regular season as the league leader in wins (33), goals-against average (203) and save percentage (.928). He is the second AHL goaltender since 1984-85 to achieve the "Triple Crown."

#### APRIL 19, 2014

The Wolves cruise past Milwaukee 6-0 on the final night of the regular season to leapfrog Grand Rapids to win the Midwest Division title by one point. Going into the game. Chicago was tied with the Griffins in the standings but did not hold the tiebreaker. The Wolves needed a win of their own and a Griffins loss (they fell in a shootout) to clinch their ninth division crown and claim the No. 2 seed in the Western Conference playoffs. On the same night, Jake Allen sets the single-season franchise record for goaltenders with his seventh shutout of 2013-14 and Ty Rattie becomes the first Wolves rookie to lead the team in scoring during the regular season.

#### AUG. 25, 2014

Mark Hardy and Brad Tapper are named assistant coaches for the upcoming season.

#### NOV. 19, 2014

Former Wolves goaltender Frederic Cassivi is inducted into the AHL Hall of Fame. The netminder spent three seasons with Chicago, backstopping the team to its first Calder Cup championship in 2002.

#### NOV. 28, 2014

Head coach John Anderson leads the Wolves to his 363rd regularseason AHL win to take over sole possession of fifth place among the league's all-time winningest coaches, passing Terry Reardon.

#### JAN. 7, 2015

Defenseman Brent Regner is named the 10th captain in Wolves history after unofficially serving in the position since October. He is the second-youngest captain in team history (Derek MacKenzie).

#### JAN. 10, 2015

Head coach John Anderson is behind the bench for his 1,000th regular-season game with the Wolves. He went 569-318-24-89 in the first 1,000.

#### JAN. 26, 2015

Right wing Ty Rattie and head coach John Anderson represent the Wolves at the 2015 AHL All-Star Classic in Utica, New York. Rattie ties a franchise record with four points (G, 3A) while Anderson retained a perfect coaching record in All-Star Games in the Western Conference's 14-12 victory.

#### FEB. 21, 2015

Goaltender Jordan Binnington sets a franchise record with his 14th consecutive start, breaking the mark of 13 set by Michael Garnett (2005-06) and tied by Matt Climie (2012-13). The rookie went on to start 18 straight games, posting a 9-6-3 record, 2.39 goals-against average, 918 save percentage and one shutout in the stretch.

#### MARCH 30, 2015

Right wing Ty Rattie is named the CCM/AHL Player of the Week for the period ending March 29 after posting seven points (2G, 5A), a +4 plus/minus rating, and nine shots on goal in three games, all wins.

#### APRIL 10, 2015

Right wing Shane Harper scores twice in the third period at Milwaukee, including his 10th game-winning goal of the season. The mark tied a franchise record, shared with Mark Mancari (2011-12), Brett Sterling (2007-08) and Chris Marinucci (1998-99).

#### MAY 12, 2015

The Wolves remain in the AHL's Midwest Division after the league realigns to two conferences and four divisions for the 2015-16 season. Joining the Wolves in the division are the Charlottle Checkers, Grand Rapids Griffins, Iowa Wild, Lake Erie Monsters, Manitoba Moose, Milwaukee Admirals and Rockford IceHogs.

#### NOV. 1, 2015

Goaltender Pheonix Copley rejects all 26 shots, helping the Wolves to a 2-0 victory over the Manitoba Moose. Copley, who blanked Charlotte on Oct. 25 in his last appearance, becomes first Wolves goaltender to produce shutouts in consecutive starts since Kari Lehtonen (Nov. 20 and 24, 2004). Pasi Nurminen and Wendell Young are the only other Wolves goaltenders to post back-to-back shutouts.

#### NOV. 12, 2015

Head coach John Anderson earns his 750th head coaching victory as the Wolves knock off the Manitoba Moose 5-3 at MTS Centre. The win also serves as Anderson's 599th with Chicago and his 399th in the AHL while leading the team.

#### NOV. 22, 2015

Head coach John Anderson reaches 600 victories with Chicago and 400 AHL victories as the Wolves edge the Iowa Wild 2-1 at Allstate Arena.

#### JAN. 18, 2016

The AHL announces Wolves center Pat Cannone is named CCM/AHL Player of the Week for the period ending Jan. 17. The captain had a hand in seven of the team's 11 goals during the week with five goals and two assists, which included a pair of game-winning goals. Cannone finished the week with three goals on Jan. 17 at Grand Rapids. He capped his second career hat trick with the game-winner 2:29 into overtime to snap the Griffins' 14-game home winning streak

#### JAN. 26, 2016

For the second time in 10 days, Pat Cannone scores three goals in a game to lead the Wolves to a 4-3 triumph at Iowa. Just as in his previous hat trick (Jan. 17 vs. Grand Rapids), Cannone capped his night by scoring the game-winner in overtime. In the process, Cannone became the second-fastest player in Wolves history to repeat a hat trick. Only Steve Maltais recorded two hat tricks in a shorter span. Maltais, the Wolves' all-time leading scorer, lit up the Kansas City Blades for three goals on Oct. 14. 1995, and again the next night against the Las Vegas Thunder.

#### FEB. 1, 2016

Captain Pat Cannone scores three goals to lead the Central Division to the inaugural AHL All-Star Challenge title at Onondaga County War Memorial Arena in Syracuse, New York. Cannone received the MVP trophy after the Central Division's 4-0 title-game win over the Atlantic Division. The AHL's new All-Star format featured the league's four divisions playing a roundrobin to determine which teams advanced to the finals. The nine-minute games featured four minutes, 20 seconds of 4-on-4 action before shifting to 3-on-3 play. Wolves defenseman Andre Benoit added a goal and two assists for the Central Division.

#### APRIL 2, 2016

Prior to the Wolves' home game against the Lake Erie Monsters, defenseman Andre Benoit receives the Tim Bresiin Unsung Hero Award for best exemplifying Bresiin's on-ice spirit, teamfirst attitude and community involvement.

#### APRIL 9, 2016

Wolves captain Pat Cannone is presented with the Dan Snyder Man of the Year Award in front of more than 10,000 fans at Allstate Arena prior to the team's 4-3 win over Grand Rapids. Cannone earned the honor for his allencompassing commitment to charitable work throughout the Chicago area.

#### JUNE 29, 2016

The Wolves announce Craig Berube as the ninth head coach in team annals. Berube joins the Wolves after spending 11 seasons as a coach in the Philadelphia Flyers organization, including two years as the Flyers' head coach. Four weeks later, Darryl Sydor and Daniel Tkaczuk are announced as Berube's assistants.

#### DEC. 31, 2016

Kenny Agostino becomes the fourth Wolves player to produce four goals in a game. Agostino also earns an assist to become the only AHL player during the 2016/17 season to score five points in a game as Chicago picks up a 5-2 victory at Iowa.

#### JAN. 2, 2017

Kenny Agostino wins the CCM/ AHL Player of the Month award for December after amassing seven goals and 18 assists in 14 games. Agostino's 25 points ranks as the highest monthly total in the AHL since January 2010.

#### JAN. 7, 2017

Led by center Wade Megan's goal and two assists, the Wolves knock off the Charlotte Checkers 52 before 132/4 fans at Allstate Arena to run their winning streak to eight games. It's the franchise's longest such streak since the 2005-06 season.

#### APRIL 6, 2017

Left wing Kenny Agostino and center Wade Megan are named to the AHL's First All-Star Team – marking the first time since the 2006-07 season that the Wolves earn two spots on the top unit.

#### APRIL 14, 2017

Kenny Agostino earns the Les Cunningham Award as the AHL's Most Valuable Player during the regular season. The 24-year-old forward receives the honor as the league leader in points (83) and assists (55).

#### APRIL 15, 2017

On the final day of the regular season, the Wolves seize their fourth division title in the last eight years as they deliver a 4-3 overtime victory over the Charlotte Checkers at Allstate Arena. The Wolves finish the year with 101 points, one ahead of the Grand Rapids Griffins in the Central Division race.

#### APRIL 16, 2017

Wade Megan collects the Willie Marshall Award as the AHL's leading goal-scorer (33) while Kenny Agostino claims the John B. Sollenberger Trophy as the league's top point-producer (83). It's the first time the Wolves pick up both honors since Jason Krog earned both in 2007-08.

#### MAY 16, 2017

The Wolves sign a multi-year agreement to be partners with the Vegas Golden Knights, the new National Hockey League franchise that begins play during the 2017-18 season.

#### JUNE 7, 2017

The Wolves and Vegas Golden Knights announce Rocky Thompson as the 10th head coach in Wolves franchise history. Thompson joins Chicago after guiding the Ontario Hockey League's Windsor Spitfires to the 2017 Memorial Cup. Hired as assistants a month later, Chris Dennis and Bob Nardella complete the coaching staff for the 2017 He Campaign.

#### DEC. 27, 2017

The Wolves rack up the 1,000th regular-season win in franchise history with a 3-2 overtime triumph at Milwaukee. Defenseman Jake Walman scores 65 seconds into the extra session to earn the victory while goaltender Max Lagace posts 26 saves.

#### JAN. 6, 2018

The Wolves tie the franchise record for point streak as a 2-0 win over Grand Rapids at Allstate Arena extends their run to 14 games – equaling the mark set by the 2008 Calder Cup champions at the outset of the 2007-08 season. Paul Thompson tallies both goals while Kasimir Kaskisuo stops 32 shots to deliver his second shutout against the Griffins this season.

#### FEB. 11, 2018

On a sunny but chilly afternoon in Rosemont's Entertainment District, the Wolves host their first outdoor practice. After watching the team zip through some drills, a crowd of fans young and old joins the Wolves on the ice for a free skate.

#### FEB. 15, 2018

The Wolves push their franchiserecord home winning streak to 13 games with a 4-3 triumph over the Cleveland Monsters at Allstate Arena. Teemu Pulkkinen, Tomas Hyka and T.J. Tynan produce power-play goals as the squad continues to eclipse the previous record of 9 games most recently accomplished in March 2003.

#### APRIL 12, 2018

The AHL announces that Wolves forward Scooler Vaughan has been selected as the winner of the Yanick Dupre Memorial Award that goes to the league's Man of the Year. Vaughan receives the honor for his outstanding contributions to Chicago-area community and charitable organizations.

#### APRIL 13, 2018

The Wolves become the only AHL team during the 2017-18 Season to repeat as division champs with a 6-4 victory at Rockford. Teemu Pulkkinen and T.J. Tynan produce two goals apiece and Beau Bennett hands out two assists as the Wolves clinch the Central Division crown.

11

# WOLVES STAFF DIRECTORY

## OWNERSHIP

Chairman of the Board/Governor: Don Levin Vice Chairman: Buddy Meyers Directors: Seth Gold, Irwin Jann

# **BUSINESS OPERATIONS**

President: Mike Gordon Sr. Executive Vice President: Wayne Messmer Executive Assistant: Dana Wildman

# HOCKEY OPERATIONS

General Manager: Wendell Young Sr. Advisor/Director of Hockey Operations: Gene Ubriaco Assistant General Manager: Bill Bentley Head Coach: Rocky Thompson Assistant Coaches: Chris Dennis, Bob Nardella Goaltending Coach: Stan Dubicki Strength & Conditioning Coach: Jeff Conkle Hockey Operations: Mike Nardella Hockey Operations Assistant: Norine Gillner Statistical Analyst: David Rogowski

# MEDICAL/EQUIPMENT STAFF

Head Athletic Trainer: Kevin Kacer, ATC Head Equipment Manager: Ryan Shoufer Assistant Equipment Manager: Eric Rivard Team Physican/Orthopedics: Scott Logue, MD Team Dentist: A.J. Acierno, DDS Physical Therapist: Jessica Soros, DPT Emergency/Sports Medicine: Jolie Holschen Caravello, MD

# MEDIA AND PUBLIC RELATIONS

Director of Public Relations: Lindsey Willhite Media Relations Coordinator: Spencer Natzke Social Media Coordinator: Jen Jordan Game-Day Staff: Jeff Mladic

## BROADCAST

Play-By-Play Announcer: Jason Shaver Color Analyst: Bill Gardner Executive Producer: Ron Storto Producer: Cameron Most Production Assistant: Jack Sullivan

## PARTNERSHIPS AND BUSINESS DEVELOPMENT

Sr. V.P., Partnerships and Business Development: Jon Sata Director of Partnerships: Greg Sprott Sr. Manager of Partnerships and Media Sales: Timothy Weaver Partnerships Sales Executive: Doug Ferguson Client Services Mgr., Partnerships: Katie Anstandig Client Services Coordinator, Partnerships: Brett Bennick Sr. Director of Program Development: Stefanie Evans Youth Hockey Coordinator: Rob Newburg B2B and Group Event Specialist: Leslie Metcalf Group Account Executives: Michelle Alcazar, John Brooks, Ann Pacione, Becky Pettersen, Dan Velarde Marketing Coordinator: Katherine Damisch

# TICKET SALES AND SERVICES

Sr. Executive Director of Ticket Sales: Kevin Dooley Sr. Director of Ticket Retention and Services: Jackie Schroeder Executive Director of Ticket Sales: Eric Zavilla E-Business Specialist:

Sales Development Managers: Anthony Krzyzak, Pawel Sienko Account Representatives: Brian Cyganek, Trevor Deimel Inside Sales Representatives: Mike DiGioia, Evan Puppolo, Marko Stojic, Alysia Zaucha

Sales and Services Coordinator: Kendall Hutchinson

## COMMUNITY RELATIONS AND GAME OPERATIONS

Sr. Vice President of Operations: Courtney Mahoney Creative Services Director: Dan Harris Community Relations Assistants: Anthony Domalewski, Kylie Thomas

Game Operations Assistant: Joe Muting

# **CREATIVE SERVICES**

Digital Content Manager: Imran Javed Senior Graphic Designer: Troy Mueller Graphic Designer: Joshua Villanueva Photographer: Ross Dettman

# 2018-19 CHICAGO WOLVES MEDIA GUIDE /

Team Photographer: Ross Dettman

Photographers: Dale Woltman, Steve Woltmann Editor/Layout: Spencer Natzke

Assistant Editors: Lindsey Willhite Jen Jordan Cover Design: Troy Mueller

All articles and Chicago Wolves logos contained in the Chicago Wolves Media Guide are copyright and property of Rosemont Hockey Partners, L.P. 2018.



# **DON LEVIN**

Donald R. Levin (luh-VIN) founded DRL Enterprises, Inc., in 1969. The Glenview-based company has holdings in many industries including tobacco processing, aircraft and medical equipment leasing, licensed sports product manufacturing and distribution, and motion picture production and distribution.

Levin's film company has made nearly 20 motion pictures distributed in the U.S. and overseas. His films have featured such stars as Emilio Estevez, Charlie Sheen, Sharon Stone, Rodney Dangerfield, and Chuck Norris.

Levin founded the Chicago Wolves with Buddy Meyers and Grant Mulvey in January 1994 and has served as the team's chairman of the board since the franchise's inception. Levin donates his time and serves on the board of directors for several charitable organizations.

Levin dedicates a good portion of his time and energy to helping dogs find forever homes. The Wolves host Adopt-a-Dog Night one Saturday each month during the season and make it easy for fans to adopt homeless dogs. The Adopt-A-Dog program has found homes for 1,418 dogs in its first 18 seasons. In 2003, Levin purchased and donated the Animobile – a mobile adoption unit and a modern clinic staffed by Chicago of Animal Care and Control veterinarians and adoption specialists. In 2014, he pledged a \$2 million donation to CACC to spur an \$8.2 million renovation.

The Chicago native was recognized at the Boy Scouts of America's Northwest Suburban Council's Distinguished Citizens Banquet as its 2005 Honoree. Under Levin's direction, the Wolves organization has held a scout night for the Northwest Suburban Council at a home game for the last 20 seasons.

Levin was inducted into the Illinois Hockey Hall of Fame on Jan. 27, 2013. He was honored as the International Hockey League's Executive of the Year for the 1999-2000 season, which concluded with the franchise's second of four championships.

Before beginning his business career, Levin served in the United States Marine Corps, from which he was honorably discharged.

Levin and his wife, Kathleen Ann, have a son, Robert, and live in the northern suburbs.



# BUDDY MEYERS

### ∕ VICE CHAIRMAN

Buddy Meyers, a principal owner of the Wolves who founded the franchise with Don Levin and Grant Mulvey in January 1994, has been involved in the world of hockey for more than 45 years. He is a former certified agent of the National Hockey League Players' Association and is past attorney for the Soviet Red Army Hockey Team (CSKA).

He is a practicing attorney and the principal in the law firm of William Buddy Meyers, Ltd. His concentration is in the areas of worker's compensation and personal injury litigation. Additionally, he is a member of the Illinois Bar

Association, Illinois Trial Lawyers Association, and Illinois Workers Compensation Lawyers Association; a former director of the Better Boys Foundation and River North Association; and a recipient of the Shomrim Society of Illinois' Man of the Year Award in 2006. He also supports numerous charitable and environmental organizations.

Meyers, who was inducted into the Illinois Hockey Hall of Fame on Jan. 26, 2014, is a graduate of the University of Illinois at Urbana-Champaign and holds a juris doctor degree from the Illinois Institute of Technology/Chicago Kent. He and Jill live in the River North area of Chicago and have five children between them: Justin, Lindsey, Zak, Brad and Leslie.



# WAYNE MESSMER

/ SENIOR EXECUTIVE VICE PRESIDENT

Best known for his stirring rendition of the National Anthem, Wayne Messmer sings the anthem prior to almost every Wolves home game. The Senior Executive Vice President also plays a crucial role in the team's business operations and promotional work in the community.

Messmer's association with sports began as the announcer/ soloist with the Chicago Sting soccer team. From 1982-85, the Chicago native served as field announcer and soloist for the Chicago White Sox and he has maintained a professional association with the Chicago Cubs since 1985. Messmer also

spent 13 seasons as the celebrated soloist for the Chicago Blackhawks. His performance prior to the 1991 NHL All-Star Game at Chicago Stadium continues to be recognized by fans as one of the greatest moments in hockey.

During the Wolves historic home opener on Oct. 14, 1994, Messmer made an emotional return to his craft. Before a sellout crowd at Allstate Arena, he sang the anthem publicly for the first time since he suffered a gunshot wound to the throat six months earlier.

Messmer is the founder of Wayne Messmer & Associates, a nationally recognized financial services firm. He is a graduate of Illinois Wesleyan University in Bloomington, where he received a bachelor's degree in music education, and Loyola University of Chicago, where he earned a master's degree in counseling. Messmer also earned his Ph.D. in psychology from La Salle University. He is a member of the National Speakers Association (NSA) and the Screen Actors Guild-American Federation of Television and Radio Artists (SAG-AFTRA). In July 2015, he received the Certified Speaking Professional designation from the National Speakers Association, which is the NSA's highest award.

Messmer and his wife, Kathleen, who often accompanies Wayne when singing the anthem, have two daughters – Jennifer and Stephanie – and live in Glenview.



# SETH GOLD

### / DIRECTOR

Seth Gold was named director of the Wolves in 1997 after joining the team's parent company, DRL Enterprises, Inc., as a vice president.

Gold has more than 30 years of experience in entertainment and sports law. In addition to the Wolves, his clients have included the Chicago Bulls, the Chicago White Sox, Dino De Laurentiis Productions, and Roger Corman.

Gold graduated from the University of Michigan in 1977 with a bachelor's degree in philosophy and earned his

juris doctor degree in 1981 from Harvard University Law School. He is active in many community organizations, including Lawyers for the Creative Arts and the Nature Conservancy.

Gold and his wife, Marcy, have a son, Jacob, and a daughter, Rebecca, and live in the northern suburbs.





Irwin Jann has been a director of the Chicago Wolves since 2000.

A graduate of DePaul University College of Law (J.D.), Jann has practiced law for more than 40 years. Jann's interests include food service, long-term care, and motorsports. He has an extensive background in sports, including ownership of J&S Racing Stables; a six-year term as a director of the Illinois Racing Board; 17 years as an active professional and amateur race car driver; and 27 years as a pit board man at

the Indianapolis 500. The latter includes being a member of Hemelgarn Racing's 2000 Indianapolis Racing League Championship Team.

He currently serves as a member of Illinois Motorsports Council. A former member of the executive committee of the Chicago City Ballet, he has served on numerous civic and charity boards including the Illinois Juvenile Justice Commission and two Illinois Gubernatorial Transition Teams. Jann, a Chicago resident, is the father of three children, and is married to Norma Finley Jann, a retired justice of the Illinois Court of Claims.



# MIKE GORDON

Mike Gordon is in his ninth season as the Wolves president of business operations after joining the organization as vice president of partnerships in February 2009.

During Gordon's tenure, the team perennially has ranked among the top American Hockey League franchises in sponsorships and ticket sales. The front office won the 2010 President's Award given annually to one AHL organization to reward excellence in all areas off the ice. The Wolves won Sponsorship Sales Department of the Year awards in 2010, 2011, 2012 and 2015 and were recognized for excellence in

community service in 2012 and fan experience in 2013.

Gordon received the James C. Hendy Memorial Award, which honors the executive who has made the most outstanding contribution to the AHL, following the 2012-13 season. He currently serves on the league's sales and marketing committee, as well as other strategic initiatives.

Prior to joining the Wolves, Gordon served as the vice president of sales for the Arena Football League's Chicago Rush and oversaw all of the team's corporate sponsorship initiatives. Under Gordon's direction, the Rush ranked among the AFL's top three teams in corporate sponsorship revenue for five consecutive years (2004-08). In addition to his sponsorship duties, he oversaw ticket sales during his first three seasons with the Rush. Attendance increased 56 percent during that time and the franchise drew its first sellout crowd. During his tenure, the Rush won the AFL Commissioner's award for Organization of the Year three times.

The 48-year-old Gordon also spent seven years in the athletic department at DePaul University. He concluded his run at the Lincoln Park school as Assistant Athletic Director for External Relations, where he oversaw the licensing, marketing, ticket sales and sponsorships for the athletic department. In addition to his departmental duties, he taught undergraduate classes in sports marketing.

A graduate of Knox College in Galesburg, Illinois, Gordon received his MBA in Marketing at DePaul. He also performed consulting work for the Chicago Blackhawks, the 1994 World Cup and several minor league baseball teams.

Gordon and his wife, Susan, have a daughter, Katie, and a son, Alex, and live in Arlington Heights, where he coaches various youth sports. He serves on the Arlington Heights Park District Foundation and sits on the DePaul University Marketing Advisory Board.



# WENDELL YOUNG

### / GENERAL MANAGER

Wendell Young has completed nine seasons as the Chicago Wolves general manager. Since being hired as GM in August 2009, the Wolves have compiled a .596 winning percentage during the regular season and captured five division titles: the 2010 West, 2012 Midwest, 2014 Midwest, 2017 Central and 2018 Central.

Young has been a member of the Wolves organization in virtually every capacity – including player, coach, and executive – since the team's inaugural campaign in 1994. He served as assistant coach and executive director of team

relations for six seasons before transitioning into the general manager role.

The 54-year-old stands as the Wolves' all-time leader among goaltenders in games (322), wins (169), saves (8,467), minutes (17,912), and shutouts (16), and was a member of Chicago's 1998 and 2000 Turner Cup championship squads. His jersey number "1" was retired on Dec. 1, 2001 – becoming the first Wolves player to receive the honor.

The Halifax, Nova Scotia, native, who was inducted into the Nova Scotia Sport Hall of Fame in 2007, is the only man in hockey history to have won all four North American championships: the Stanley Cup, Turner Cup, Calder Cup, and Memorial Cup. He captured the Stanley Cup in 1991 and 1992 as a member of the Pittsburgh Penguins, the 1988 Calder Cup with the Hershey Bears, the 1982 Memorial Cup with the Kitchener Rangers, and the 1998 and 2000 Turner Cups with the Wolves. He also was behind the bench as a coach for the Wolves' 2008 Calder Cup victory.

Young played 18 seasons of professional hockey, including 10 in the National Hockey League. He compiled a 59-86-12 record in 187 games with the Vancouver Canucks, Philadelphia Flyers, Tampa Bay Lightning and Penguins. He also served as goaltending coach for the Calgary Flames from 2001-03.

PLAYOFFS REGULAR SEASON SEASON CLUB LEAGUE RECORD GP OT/SOL PTS PCT RESULT T 42 2003-04 Chicago\* AHL 80 96 .600 Lost Division Final 26 12 6-4 2004-05 49 Chicago\* ΔHI 80 24 105 .656 12-6 Lost Calder Cup Final 2005-06 AHL 80 36 32 \_ 12 84 .525 Chicado\* Did Not Qualify 2006-07 Chicago\* AHL 80 46 25 9 101 .631 9-6 Lost Conference Final 53 22 \_ 2007-08 Chicago\* AHI 80 5 111 694 16-8 Won Calder Cun 2008-09 Chicago\* AHL 80 38 37 \_ 5 81 .506 Did Not Qualify Chicago\*\* 2009-10 49 24 \_ 7 7-7 Lost Division Final ΔHI 80 105 .656 Chicago\*\* \_ 2010-11 AHL 80 39 30 11 89 .556 Did Not Qualify 2011-12 Chicago\*\* ΔHI 76 42 27 \_ 7 91 599 2-3 Lost Conference QFs Chicago\*\* 2012-13 ΔHI 76 37 30 9 83 .546 Did Not Qualify Chicago\*\* 2013-14 AHL 76 45 21 10 100 .658 3-6 Lost Conference SFs 2014-15 Chicago\*\* AHL 76 40 29 \_ 7 87 .572 2-3 Lost Conference QFs 2015-16 Chicado\*\* AHL 74 .487 76 33 35 8 Did Not Qualify Chicago\*\* 2016-17 ΔHI 44 19 \_ 13 101 4-6 Lost Divison Final 76 .664 Chicago\*\* 2017-18 AHI 76 42 23 11 95 .625 0-3 Lost Division SFs \* assistant coach \*\* general manager 480 264 166 692 371 238 .602 AHL TOTALS \* 50 83 43-24 AHL TOTALS \*\* 596 18-28

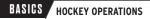
Young and his wife, Paula, reside in the northwest suburbs and have one daughter, Gabrielle, and two sons, Matt and Jack.


# YOUNG'S HOCKEY OPERATIONS CAREER

# YOUNG'S PLAYING CAREER

			I	וטט	U	J	LATI	NU	U A I	neen							
REGUL	AR SEASON										PL	AY0	FFS				/
SEASON	CLUB	LEAGUE	GP	W	L	T/SOL	MIN	GA	SO	AVG.	GP	W	L	MIN	GA	SO	AVG.
1980-81	Kitchener	OHL	42	19	15	0	2,215	164	1	4.44	14	9	1	800	42	1	3.15
1981-82	Kitchener	OHL	60	38	17	2	3,470	195	1	3.37	15	12	1	900	35	1	2.33
1982-83	Kitchener	OHL	61	41	19	0		231	1	3.84	12	6	5	720	43	0	3.58
1983-84	Fredericton	AHL	11	7	3	0	569	39	1	4.11	-	-	-	-	-	-	-
	Milwaukee	IHL	6	4	1	1	339	17	0	3.01	-	-	-	-	-	-	-
	Salt Lake	CHL	20	11	6	0	1,094	80	0	4.39	4	0	2	122	11	0	5.42
1984-85	Fredericton	AHL	22	7	11	3	1,242	83	0	4.01	-	-	-	-	-	-	-
1985-86	Vancouver	NHL	22	4	9	3	1,023	61	0	3.58	-	-	-	-	-	-	-
	Fredericton	AHL	24	12	8	4	1,457	78	0	3.21	-	-	-	-	-	-	-
1986-87	Vancouver	NHL	8	1	6	1	420	35	0	5.00	-	-	-	-	-	-	-
	Fredericton	AHL	30	11	16	0	1,676	118	0	4.22	-	-	-	-	-	-	-
1987-88	Philadelphia	NHL	6	3	2	0	320	20	0	3.75	-	-	-	-	-	-	-
	Hershey	AHL	51	33	15	1	2,922	135	1	2.77	12	12	0	767	28	1	2.19
1988-89	Pittsburgh	NHL	22	12	9	0	1,150	92	0	4.80	1	0	0	39	1	0	1.54
	Muskegon	IHL	2	1	0	1	125	7	0	3.36	-	-	-	-	-	-	-
1989-90	Pittsburgh	NHL	43	16	20	3	2,318	161	1	4.17	-	-	-	-	-	-	-
1990-91	Pittsburgh	NHL	18	4	6	2	773	52	0	4.04	-	-	-	-	-	-	-
1991-92	Pittsburgh	NHL	18	7	6	9	838	53	0	3.79	-	-	-	-	-	-	-
1992-93	Tampa Bay	NHL	31	7	19	2	1,591	97	0	3.66	-	-	-	-	-	-	-
	Atlanta	IHL	3	3	0	0	183	8	0	2.62	-	-	-	-	-	-	-
1993-94	Tampa Bay	NHL	9	2	3	1	480	20	1	2.50	-	-	-	-	-	-	-
	Atlanta	IHL	2	2	0	0	120	6	0	3.00	-	-	-	-	-	-	-
1994-95	Pittsburgh	NHL	10	3	6	0	496	27	0	3.26	-	-	-	-	-	-	-
	Chicago	IHL	37	14	11	7	1,882	112	0	3.57	-	-	-	-	-	-	-
1995-96	Chicago	IHL	61	30	20	6	3,285	199	1	3.63	9	4	5	540	30	0	3.33
1996-97	Chicago	IHL	52	25	21	4	2,931	170	1	3.48	4	1	3	256	13	0	3.04
1997-98	Chicago	IHL	51	31	14	3	2,912	149	2	3.07	9	5	3	515	24	1	2.79
1998-99	Chicago	IHL	35	20	10	4	2,047	84	3	2.46	7	4	3	421	19	1	2.70
1999-2000	Chicago	IHL	48	32	12	4	2,781	128	6	2.76	9	5	3	488	27	0	3.32
2000-01	Chicago	IHL	38	17	16	3	2,074	109	3	3.15	7	2	4	373	21	0	3.38
	NHL TOTALS		187	59	86	12	9,409	618	2	3.94	2	0	1	99	6	0	3.64
	AHL TOTALS		138	70	53	8	7,866	453	2	3.46	12	12	0	767	28	1	2.19
	IHL TOTALS		335	179	105	33	18,679	989	16	3.18	45	21	21	2,593	134	2	3.10
	CHL TOTALS		20	11	6	0	1,094	80	0	4.39	4	0	2	122	11	0	5.42
	OHL TOTALS		163	98	51	2	9,296	590	3	3.81	41	27	7	2,420	120	2	2.98

Selected by the Vancouver Canucks with their third choice, 73rd overall, in the 1981 NHL Entry Draft.





Ubriaco began his career with the Chicago Wolves as the team's first head coach. Since then, Ubriaco has spent time with the Wolves in all facets of operations including director and senior advisor.



# GENE UBRIACO

### / SENIOR ADVISOR / DIRECTOR OF HOCKEY OPERATIONS

Gene Ubriaco, who has been with the Wolves since the franchise's inception in 1994, has served for 21 seasons as the team's director of hockey operations and nine as senior advisor.

Ubriaco served as the Wolves' first head coach and guided the expansion team to a 34-33-14 record and a berth in the 1995 Turner Cup playoffs. He compiled a 61-61-20 record with the Wolves during a three-year span, which included a two-game interim stint during the 1996-97 season.

"Ubie" began his coaching career at Lake Superior State University in 1972-73. Four years later, he led the Milwaukee Admirals to the Turner Cup playoffs to become the first International Hockey League coach to lead an expansion team into the postseason.

In 1988-89, Ubriaco moved on to the National Hockey League to coach the Pittsburgh Penguins. Under his tutelage, the Penguins shattered several team records and advanced to the Stanley Cup Playoffs after a seven-year absence. He posted a 50-47-9 record with Pittsburgh. Ubriaco gained international coaching experience by heading up the Italian Olympic Team during the 1992 Winter Games in Albertville, France.

During his 26 years as a coach in the professional ranks, Ubriaco was honored as Coach of the Year in the United States Hockey League (1973-74), Eastern Hockey League (1979-80), Central Hockey League (1982-83), and American Hockey League (1983-84).

The Sault Ste. Marie, Ontario, native also played professional hockey for 10 years. He recorded 162 goals, 258 assists, and 420 points in 456 AHL games spanning nine seasons, which included a career-high 42 goals and 86 points during the 1965-66 season with the Hershey Bears.

Ubriaco spent his final three years as a player in the NHL with the Penguins (1967-68), the Oakland Seals (1968-69) and the Chicago Blackhawks (1969-70). He posted 39 goals, 35 assists, and 74 points in 177 regular-season games.

He dedicates himself to numerous charitable causes, including the American Hearing Impaired Hockey Association with which he has been involved since 1974. Ubriaco and his wife, Nella, have a daughter, Francine, and a son, Gene, and live in the western suburbs.



# BILL BENTLEY

### ASSISTANT GENERAL MANAGER

Bill Bentley has served as the Chicago Wolves assistant general manager for the last nine seasons and stands as one of a handful of people who has been with the organization since the team's inception in 1994.


Bentley has been instrumental in the hockey operations department for more than 15 years, which includes all four seasons that ended with a championship.

The Chicago native joined the organization as a statistician in 1994 and was promoted to team services manager a year

later. The 48-year-old spent 12 seasons as the director of hockey administration – handling team travel, immigration, and accounting for the hockey operations department – before assuming the assistant general manager role in August 2009.

A graduate of Quincy College, Bentley served as the Director of Media Relations for the Chicago Cheetahs of the now-defunct Roller Hockey International during the 1993-94 season.

Bentley and his wife, Jennifer, live in Chicago.



# MIKE NARDELLA

## / HOCKEY OPERATIONS

Mike Nardella has been a Chicago hockey institution since the 1930s, when he was caught pilfering some sticks during a Black Hawks game and forced to perform restitution by working for the team's equipment manager.

Hired as the Wolves hockey operations advisor upon the team's inception in 1994, Nardella has helped the franchise in numerous ways over the years. Among other projects, Nardella worked with Mayor Richard M. Daley to have championship banners placed at City Hall and O'Hare Airport after the Wolves won their first Turner Cup in 1998.

Nardella earned a Purple Heart while serving in Patton's Third Army during World War II. He was part of the mechanized cavalry, which served as the advance group that defused and secured bridges to help Patton's men march through Europe. As part of his tour of duty, Nardella landed on Omaha Beach in Normandy on D-Day Plus 15.



# NORINE GILLNER

### HOCKEY OPERATIONS ASSISTANT

Norine Gillner has completed 23 seasons in the Chicago Wolves' hockey operations department.

Gillner joined the club in September 1995 as the hockey operations assistant. She works at the Hoffman Estates practice facility and assists with all aspects of the hockey operations department.

Gillner resides in Chicago with her daughters, Michaela and Meaghan, and son, Carl.

### BASICS COACHING STAFF



# ROCKY THOMPSON

### HEAD COACH

Rocky Thompson directed the Chicago Wolves to the 2018 Central Division title during his first season as head coach.

The 2017-18 campaign marked Thompson's 11th season as a coach, which included two seasons as the head coach for the Ontario Hockey League's Windsor Spitfires. His tenure with the Spitfires culminated with a Memorial Cup on May 28, 2017, and he was hired as the Wolves head coach on June 7.

The 40-year-old spent five years as a coach in the Edmonton organization prior to joining Windsor. Under the same ownership

as the Oilers, Thompson began his career during the 2007-08 season as an assistant coach for the Edmonton Oil Kings of the Western Hockey League.

After three seasons (2007-10) with the Oil Kings, Thompson joined the American Hockey League's Oklahoma City Barons for four seasons (2010-14). Prior to the 2014-15 season he was elevated to an assistant for the NHL parent club, where he was behind the bench with former Wolves Dallas Eakins and Todd Nelson.

Prior to coaching, Thompson played professional hockey - split between the NHL and AHL - for parts of 11 seasons from 1995 to 2007. Selected in the third round of the 1995 NHL Entry Draft by the Calgary Flames, the 6-foot-2, 200-pound right wing made his NHL debut on Jan. 28, 1998, and went on to appear in 25 games between the Flames and the Florida Panthers and racked up 117 penalty minutes.

In AHL competition, Thompson appeared in 566 regular-season games and compiled 69 points (176, 52A). His 1,919 penalty minutes rank 10th on the AHL's all-time penalty-minute list. The Calgary, Alberta, native skated for the Edmonton Road Runners, Hershey Bears, Louisville Panthers, Peoria Rivermen, Saint John Flames, San Antonio Rampage and Toronto Roadrunners.

Thompson and his wife, Elizabeth, have four children: sons Tyr and Tyme and daughters Taze and True.

Ι

# THOMPSON'S COACHING CAREER

REGUL	AR SEASON							PLAYOFFS										
SEASON	CLUB	LEAGUE	GP	W	L	T	OT/SOL	PTS	PCT	RECORD	RESULT							
2007-08	Edmonton*	WHL	72	22	39	0	11	55	.382	-	Did Not Qualify							
2008-09	Edmonton*	WHL	72	29	34	0	9	67	.465	0-4	Lost Conference QF							
2009-10	Edmonton*	WHL	72	16	43	0	13	45	.313	-	Did Not Qualify							
2010-11	Oklahoma City*	AHL	80	40	29	0	11	91	.638	2-4	Lost Division Semifinal							
2011-12	Oklahoma City*	AHL	76	45	22	0	9	99	.651	8-6	Lost Conference Final							
2012-13	Oklahoma City*	AHL	76	40	25	0	11	91	.599	10-7	Lost Conference Final							
2013-14	Oklahoma City*	AHL	76	36	29	0	11	83	.546	0-3	Lost Conference QF							
2014-15	Edmonton*	NHL	82	24	44	0	14	62	.378	-	Did Not Qualify							
2015-16	Windsor	OHL	68	40	21	0	7	87	.640	1-4	Lost 1st Round							
2016-17	Windsor	OHL	68	41	19	0	8	90	.662	3-4	Lost 1st Round**							
2017-18	Chicago	AHL	76	42	23	0	11	95	.625	0-3	Lost Division SFs							
* assistant coac	h																	
** earned Memo	rial Cup bid as host; 4-0	record to win cha	mpionship															
	NHL TOTALS*		82	24	44	0	14		.378	-								
	AHL TOTALS		76	42	23	0	11		.625	0-3								
	AHL TOTALS*		308	161	105	0	42		.591	20-20								
	OHL TOTALS		136	81	40	0	15		.651	4-8								
	WHL TOTALS*		216	67	116	0	33		.387	0-4								

# THOMPSON'S PLAYING CAREER

R SEASON							PLA	YOFF	S		
CLUB	LEAGUE	GP	G	A	PTS	PIM	GP	G	A	PTS	PIM
Medicine Hat	WHL	68	1	4	5	166	3	0	0	0	2
Medicine Hat	WHL	63	1	6	7	220	5	0	0	0	17
Saint John	AHL	4	0	0	0	33	-	-	-	-	-
Medicine Hat	WHL	71	9	20	29	260	5	2	3	5	26
Medicine Hat	WHL	47	6	9	15	170	-	-	-	-	-
Swift Current	WHL	22	3	5	8	90	10	1	2	3	22
Calgary	NHL	12	0	0	0	61	-	-	-	-	-
Saint John	AHL	51	3	0	3	187	18	1	1	2	47
Calgary	NHL	3	0	0	0	25	-	-	-	-	-
Saint John	AHL	27	2	2	4	108	-	-	-	-	-
Saint John	AHL	53	2	8	10	125	-	-	-	-	-
Louisville	AHL	3	0	1	1	54	4	0	0	0	4
Florida	NHL	4	0	0	0	19	-	-	-	-	-
Louisville	AHL	55	3	5	8	193	-	-	-	-	-
Florida	NHL	6	0	0	0	12	-	-	-	-	-
Hershey	AHL	42	0	3	3	143	8	1	0	1	19
San Antonio	AHL	79	1	11	12	275	3	0	0	0	4
Toronto	AHL	69	1	8	9	196	3	1	1	2	0
Edmonton	AHL	69	3	3	6	231	-	-	-	-	-
Peoria	AHL	59	1	4	5	247	3	0	0	0	19
Peoria	AHL	55	1	7	8	127	-	-	-	-	-
NHI TOTAIS		25	0	0	0	117	_	_	_	_	_
			-	-	•		39	3	2	5	93
											53 67
	CLUB Medicine Hat Medicine Hat Saint John Medicine Hat Swift Current Calgary Saint John Calgary Saint John Louisville Florida Louisville Florida Hershey San Antonio Toronto Edmonton Peoria	CLUBLEAGUEMedicine HatWHLMedicine HatWHLSaint JohnAHLMedicine HatWHLSwift CurrentWHLSwift CurrentWHLCalgaryNHLSaint JohnAHLCalgaryNHLSaint JohnAHLCalgaryNHLSaint JohnAHLCalgaryNHLSaint JohnAHLFloridaNHLLouisvilleAHLFloridaNHLSan AntonioAHLFloridaAHLPeoriaAHLPeoriaAHLPeoriaAHLPeoriaAHLNHL TOTALSAHL	CLUBLEAGUEGPMedicine HatWHL68Medicine HatWHL63Saint JohnAHL4Medicine HatWHL71Medicine HatWHL71Medicine HatWHL47Swift CurrentWHL22CalgaryNHL12Saint JohnAHL51CalgaryNHL3Saint JohnAHL27Saint JohnAHL53LouisvilleAHL33FloridaNHL4LouisvilleAHL55FloridaNHL42San AntonioAHL79TorontoAHL69PeoriaAHL55FloridaAHL55NHL TOTALS25AHL TOTALS25AHL TOTALS566	CLUB         LEAGUE         GP         G           Medicine Hat         WHL         68         1           Medicine Hat         WHL         63         1           Saint John         AHL         4         0           Medicine Hat         WHL         71         9           Medicine Hat         WHL         47         6           Swift Current         WHL         23         3           Calgary         NHL         12         0           Saint John         AHL         51         3           Calgary         NHL         3         0           Saint John         AHL         53         2           Louisville         AHL         3         0           Florida         NHL         4         0           Louisville         AHL         55         3           Florida         NHL         4         0           San Antonio         AHL         69         1	CLUB         LEAGUE         GP         G         A           Medicine Hat         WHL         68         1         4           Medicine Hat         WHL         63         1         6           Saint John         AHL         4         0         0           Medicine Hat         WHL         71         9         20           Medicine Hat         WHL         71         9         20           Medicine Hat         WHL         47         6         9           Swift Current         WHL         22         3         5           Calgary         NHL         12         0         0           Saint John         AHL         51         3         0           Calgary         NHL         3         0         1           Saint John         AHL         53         2         8           Louisville         AHL         3         0         1           Florida         NHL         4         0         0           Louisville         AHL         55         3         5           Florida         NHL         42         0         3           San Antonio	CLUB         LEAGUE         GP         G         A         PTS           Medicine Hat         WHL         68         1         4         5           Medicine Hat         WHL         63         1         6         7           Saint John         AHL         4         0         0         0           Medicine Hat         WHL         71         9         20         29           Medicine Hat         WHL         47         6         9         15           Swift Current         WHL         22         3         5         8           Calgary         NHL         12         0         0         0           Saint John         AHL         51         3         0         3           Calgary         NHL         3         0         0         0           Saint John         AHL         53         2         8         10           Louisville         AHL         53         2         8         10           Louisville         AHL         55         3         5         8           Florida         NHL         4         0         0         0	CLUB         LEAGUE         GP         G         A         PTS         PIM           Medicine Hat         WHL         68         1         4         5         166           Medicine Hat         WHL         63         1         6         7         220           Saint John         AHL         4         0         0         0         33           Medicine Hat         WHL         71         9         20         29         260           Medicine Hat         WHL         47         6         9         15         170           Swift Current         WHL         22         3         5         8         90           Calgary         NHL         12         0         0         0         61           Saint John         AHL         51         3         0         3         187           Calgary         NHL         3         0         0         0         25           Saint John         AHL         53         2         8         10         125           Louisville         AHL         55         3         5         8         193           Florida         NHL<	CLUB         LEAGUE         GP         G         A         PTS         PIM         GP           Medicine Hat         WHL         68         1         4         5         166         3           Medicine Hat         WHL         63         1         6         7         220         5           Saint John         AHL         4         0         0         0         33         -           Medicine Hat         WHL         71         9         20         29         260         5           Medicine Hat         WHL         47         6         9         15         170         -           Swift Current         WHL         22         3         5         8         90         10           Calgary         NHL         12         0         0         61         -           Saint John         AHL         51         3         0         3         187         18           Calgary         NHL         12         0         0         125         -           Louisville         AHL         53         2         8         10         125         -           Louisville	CLUB         LEAGUE         GP         G         A         PTS         PIM         GP         G           Medicine Hat         WHL         68         1         4         5         166         3         0           Medicine Hat         WHL         63         1         6         7         220         5         0           Saint John         AHL         4         0         0         0         33         -         -           Medicine Hat         WHL         71         9         20         29         260         5         2           Medicine Hat         WHL         47         6         9         15         170         -         -           Swift Current         WHL         22         3         5         8         90         10         1           Calgary         NHL         12         0         0         61         -         -           Saint John         AHL         51         3         0         11         54         4         0           Calgary         NHL         3         0         1         1         54         4         0 <td< td=""><td>CLUB         LEAGUE         GP         G         A         PTS         PIM         GP         G         A           Medicine Hat         WHL         68         1         4         5         166         3         0         0           Medicine Hat         WHL         63         1         6         7         220         5         0         0           Saint John         AHL         4         0         0         0         33         -         -         -           Medicine Hat         WHL         71         9         20         29         260         5         2         3           Medicine Hat         WHL         47         6         9         15         170         -         -         -         -         -         Sixif Current         WHL         22         3         5         8         90         10         1         2         Calgary         NHL         13         0         3         187         18         1         1         Calgary         NHL         3         0         0         125         -         -         -         -         -         Sint John         AHL</td><td>CLUB         LEAGUE         GP         G         A         PTS         PIM         GP         G         A         PTS           Medicine Hat         WHL         63         1         4         5         166         3         0         0         0           Saint John         AHL         4         0         0         0         33         -<!--</td--></td></td<>	CLUB         LEAGUE         GP         G         A         PTS         PIM         GP         G         A           Medicine Hat         WHL         68         1         4         5         166         3         0         0           Medicine Hat         WHL         63         1         6         7         220         5         0         0           Saint John         AHL         4         0         0         0         33         -         -         -           Medicine Hat         WHL         71         9         20         29         260         5         2         3           Medicine Hat         WHL         47         6         9         15         170         -         -         -         -         -         Sixif Current         WHL         22         3         5         8         90         10         1         2         Calgary         NHL         13         0         3         187         18         1         1         Calgary         NHL         3         0         0         125         -         -         -         -         -         Sint John         AHL	CLUB         LEAGUE         GP         G         A         PTS         PIM         GP         G         A         PTS           Medicine Hat         WHL         63         1         4         5         166         3         0         0         0           Saint John         AHL         4         0         0         0         33         - </td

Selected by the Calgary Flames in the third round, 72nd overall, of the 1995 NHL Entry Draft.



# **CHRIS DENNIS**

### ASSISTANT COACH

In his first year as a Chicago Wolves assistant coach, Chris Dennis helped to guide the Wolves to the 2018 Central Division title.

Dennis, who focuses on the team's blue liners, was named a Wolves assistant coach on June 30, 2017.

The 38-year-old spent the previous two seasons as the head coach for York University in Toronto, where he took over a lastplace program and transformed it into the champions of the 20team Ontario University Athletics conference. The Lions captured the 2017 Queen's Cup with a dramatic 4-3 victory on March 11.

Prior to taking the job at York, Dennis spent 10 years in the Maple Leafs organization in a variety of roles spanning the head-coaching tenures of Hall of Famer Pat Quinn, Paul Maurice, Ron Wilson and Randy Carlyle. Dennis served as a Maple Leafs assistant coach from 2013-15 and worked as an assistant for the American Hockey League's Toronto Marlies when they reached the Calder Cup Finals in 2012.

Thompson and Dennis built a relationship while coaching one of Hockey Canada's under-17 teams at the 2017 World U17 Hockey Challenge.

Dennis and his wife, Melissa, have two sons, Luke and Ryan.



# **BOB NARDELLA**

## ASSISTANT COACH

One of the most accomplished players in Chicago Wolves history, Bob Nardella was promoted to assistant coach on July 12, 2017, after serving for two seasons as skills development coach and three seasons as a part-time assistant for the franchise. During his first year as a full-time assistant, Nardella helped lead the Wolves to the 2018 Central Division crown.

Nardella ranks second on the team's all-time regular-season list for games (476), fifth in assists (239) and sixth in points (298) after spending six full and three partial seasons with the Wolves. He was a key player when Chicago captured the 1998 and 2000

Turner Cups as well as the 2002 Calder Cup.

The 50-year-old Melrose Park native made his Wolves debut during the team's inaugural season in 1994-95. After spending one season in Italy and another in Germany – punctuated by his first of two appearances in the Winter Olympics with Italy's national team – Nardella returned to the Wolves from 1997 to 2002.

The defenseman posted 48 points in 65 regular-season games and 18 points in 22 playoff games during the run to the 1998 Turner Cup. Nardella provided 46 points in 77 regular-season games and 13 points in 16 postseason games in 2000 while earning Second All-Star Team recognition in the International Hockey League. He added 26 points in 52 regular-season games and 14 points in 24 games during the 2002 Calder Cup playoffs.

Nardella ranks second on the Wolves' all-time postseason list in games (101), fourth in points (61), fourth in assists (44), and seventh in goals (17).

Nardella lives in Rosemont with his wife, Alicia, and their sons, Bobby and Nicholas.

### BASICS COACHING STAFF



Leyden High School.

# STAN DUBICKI

### GOALTENDING COACH

Stan Dubicki has served as the Wolves goaltending coach for the last nine seasons. Prior to joining the organization, he worked for five years at Wendell Young's Goaltending Academy.

In addition to his duties with the Wolves, the 54-year-old is general manager of ice operations at Triphahn Center - the Wolves' practice facility in Hoffman Estates. In that role, he oversees the hockey and skating programs and fulfills other duties throughout the building.

Dubicki has also been a head or goaltending coach for several Chicago-area high schools. Currently, he is the goalie coach for

Dubicki and his wife, Carla, and daughter, Nicole, live in Schiller Park.



# JEFF CONKLE

## STRENGTH AND CONDITIONING COACH

Jeff Conkle has completed one season as the Wolves strength and conditioning coach.

Prior to arriving in Chicago, Conkle spent four seasons serving as the strength and conditioning coach for the Columbus Blue Jackets' primary American Hockey League affiliate. His tenure was split evenly between the Springfield Falcons (2013-15) and the Cleveland Monsters (2015-17).

The 29-year-old Columbus, Ohio, native earned his bachelor's and master's degrees from The Ohio State University.



# KEVIN KACER

## HEAD ATHLETIC TRAINER

Kevin Kacer, ATC, became the Wolves head athletic trainer in 1995 after being an assistant athletic trainer with the Detroit Pistons from 1993-95. Before that, he served as the head athletic trainer for the Continental Basketball Association's Fort Wayne Fury (1991-93); the International Hockey League's Fort Wayne Komets (1990-91); and the National Professional Soccer League's Fort Wayne Flames (1988-90).

Kacer earned a Bachelor of Science degree from the University of Indianapolis, where he served as the head student trainer from 1983-87. He gained experience as a volunteer trainer at

Carroll High School in Fort Wayne from 1983-87 and at the 1986 Pan American Games in Indianapolis.

The 53-year-old is a member of the Professional Hockey Athletic Trainers Society, National Athletic Trainers' Association and American College of Sports Medicine.

Kacer and his wife, Jill, have a daughter, Madison, and two sons, Cameron and Nolan, and reside in the western suburbs.



# RYAN SHOUFER

### /HEAD EQUIPMENT MANAGER

Ryan Shoufer enters his fifth season with the Chicago Wolves and his first as head equipment manager. In his first four seasons, the 28-year-old served as the team's assistant equipment manager.

Prior to joining the Wolves, the Schiller Park native spent three seasons as an assistant equipment manager for the United States Hockey League's Chicago Steel.



# COURTNEY MAHONEY

### SR. VICE PRESIDENT OF OPERATIONS

Courtney Mahoney is in her 23rd season with the Wolves and ninth as the senior vice president of operations.

The Western Springs native and Lyons Township High School graduate joined the Wolves' community relations department in 1996 and moved into the leadership role before the 1997-98 season. She assumed control of game operations prior to the 2000-01 season before being named director of operations in 2004.

The 42-year-old Mahoney, who earned the AHL's Ken McKenzie

Award in 2009 for outstanding promotion of the team, has spearheaded some of the club's most successful community endeavors, including the Read to Succeed and Adopt-A-Dog programs. Under her supervision, more than \$4 million has been raised for Chicago Wolves Charities.

Mahoney and her staff were honored with the AHL Community Service Award for their community relations efforts during the 2011-12 season. The following year, Mahoney and the team earned the AHL's award for providing the most outstanding fan experience in the Western Conference.

A 1996 graduate of the University of Wisconsin, Mahoney resides in Chicago with her dog, Mick.



# JON SATA

SR. VICE PRESIDENT, PARTNERSHIPS & BUSINESS DEVELOPMENT

Jon Sata is in his third full season as senior vice president of partnerships and business development. Prior to being elevated to his current role in December 2016, Sata spent six seasons as the vice president of partnerships. The Purdue graduate came to the Wolves after one season as sponsorship executive for the Professional Bull Riders (PBR).

Before that, the 40-year-old worked as director of corporate partnerships for NASCAR's Phoenix International Raceway and director of national sales/regional sales manager for Live Nation Motor Sports (currently Feld Entertainment).

Under Sata's direction, the Wolves have won the American Hockey League's Sponsorship Sales Department of the Year award three times (2010-11, 2011-12 and 2014-15).

Sata and his wife, Sarah, reside in Elmhurst with their two sons, Justin and Jeremy, daughter, Sonya, and dog, Chile.

BASICS DIRECTORS



# KEVIN DOOLEY

SR. EXECUTIVE DIRECTOR OF TICKET SALES

Kevin Dooley, who joined the Wolves in January 2011 as the team's e-business specialist, is in his sixth season as the team's Senior Executive Director of Ticket Sales.

Before joining the Wolves, Kevin served as corporate partnerships manager for the Lake County Fielders, consulted for Chicago's 2016 Olympic bid, and got his start in the sports industry as an account executive for the Chicago Rush arena football team.

Prior to his transition to sports, Dooley served as business

development analyst for NorthShore University HealthSystem. Dooley is a University of Dayton alum and received his Master's of Sports Administration from Northwestern University in 2012.

He resides in the north suburbs with his wife and their daughter.



# LINDSEY WILLHITE

### / DIRECTOR OF PUBLIC RELATIONS

Lindsey Willhite is in his eighth season as the Wolves' director of public relations.

Prior to joining the organization, the 50-year-old spent 22 years as a Daily Herald sports writer, where he covered everything from high school sports to the pros. He focused on college football and basketball, but helped with the paper's coverage of the Bears, the 2005 World Series champion White Sox and the 2010 Stanley Cup champion Blackhawks.

The Champaign native was graduated from Illinois State University, where he earned a B.S. degree in Finance. In his spare time, he serves as the parent volunteer president of the Maverick Swim Club. Willhite, his wife, Christie, and their children - Kellie, Katie, and Michael - live in Naperville.

BASICS





# JASON SHAVER

### / PLAY-BY-PLAY ANNOUNCER

Jason Shaver has served as the voice of the Wolves for the last 10 seasons after being named the team's play-by-play announcer in August 2008. Prior to joining the organization, the 45-year-old Shaver served as the director of broadcasting for the American Hockey League's Houston Aeros during the 2007-08 season and worked as the director of corporate sales and broadcasting for the AHL's Iowa Stars during the 2005-06 and 2006-07 seasons.

The Apple Valley, Minnesota, native is the third generation of hockey broadcasters in his family. His father, Wally Shaver, has

been the voice of the University of Minnesota hockey team since 2001 while his grandfather, Al Shaver, a 1993 Hockey Hall of Fame inductee, was the radio voice of the Minnesota North Stars for 26 seasons.

Prior to his AHL career, Shaver spent two seasons as the play-by-play announcer for the ECHL's Texas Wildcatters. The former college hockey player began his broadcasting career with stints as the radio announcer for the United States Hockey League's Waterloo Black Hawks and Northwoods Baseball League's Waterloo Bucks.

Shaver and his wife, Karin, reside in Chicago.



# BILL GARDNER

### COLOR ANALYST

Bill Gardner has served as the Chicago Wolves' color analyst since 2002.

Gardner spent six years as a color analyst in the National Hockey League, including four years alongside Pat Foley with the Chicago Blackhawks from 1998-2002. The Toronto native returned to the Blackhawks, where he played parts of eight seasons, after a two-year stint as the TV color analyst with the Carolina Hurricanes (1997-98) and the Hartford Whalers (1996-97). Gardner began his broadcasting career as a studio analyst for the Blackhawks on SportsChannel Chicago from 1993-96.

A nine-year NHL veteran, Gardner was drafted 49th overall by the Blackhawks in 1979. The former center notched 70 goals and 175 points in six seasons with the Blackhawks – which included an NHL-career-high 51 points in 1984-85 – before being traded to Hartford during the 1985-86 season. The Blackhawks resigned Gardner as a free agent in 1987 and he played in Chicago's organization for the next two seasons before retiring in 1989. He finished his NHL career with 73 goals and 188 points in 380 games. Gardner also played two seasons in the American Hockey League with the New Brunswick Hawks (1980-81) and Binghamton Whalers (1986-87) and posted 36 goals and 109 points in 98 games.

## 2017-18 YEAR IN REVIEW



PLAYER I	POS	GP	G	A PT	5 +/-	PIM	PP	PPA	SH	SHA	GW	FG	IG	от	UA	EN	SOG	SOA S	OGW	<b>S0</b> %	PT/G	PIM/G	SHT	SH%
Teemu Pulkkinen	LW	75	29 3	6 65	12	44	12	17	0	0	3	4	0	2	2	0	0	6	0	0.0	0.87	0.59	212	13.7
T.J. Tynan	С	70	15 4	5 60	19	30	4	10	5	2	4	2	3	1	3	2	1	2	1	50.0	0.86	0.43	113	13.3
Beau Bennett	RW	60	12 4	5 57	9	30	5	19	0	0	2	2	0	0	0	0	0	1	0	0.0	0.95	0.50	134	9.0
Brandon Pirri	С	57	29 2	3 52	8	28	12	10	1	0	4	9	2	0	1	0	4	6	1	66.7	0.91	0.49	185	15.7
	RW		15 3		0	8	5	14	0	0	5	2	0	0	1	0	1	5	0	20.0	0.96	0.16	110	13.6
	RW		24 1		1	108	7	1	1	0	3	3	4	0	1	4	0	0	0	0.0	0.50	1.42	183	13.1
Philip Holm	D		1 8		-2	16	0	5	0	0	0	0	0	0	0	0	1	1		1.000		0.76	27	3.7
(TOTAL)			12 2		-8	44	7	13	0	0	4	1	1	1	1	0	2	4	1	50.0	0.60	0.70	124	9.7
Wade Megan	С		11 2		7	52	1	5	0	3	0	1	3	0	0	5	0	0	0	0.0	0.52	0.83	177	6.2
Jason Garrison	D	58	82		8	26	2	8	0	1	0	1	1	0	0	2	0	0	0	0.0	0.48	0.45	96	8.3
Stefan Matteau	C		15 1		6	57	5	2	0	0 0	2 4	3	2 0	0	1	1	0 0	1	0 0	0.0	0.45	0.95	112	13.4
, , ,	LW RW		15 1 10 1		10 8	46 30	2 0	3 3	0 2	0	4	0 2	0 4	0 0	0 0	0 0	0	0 0	0	0.0 0.0	0.56 0.36	1.02 0.47	84 104	17.9 9.6
Tobias Lindberg Jake Bischoff*	D	69	7 1		0 23	30 34	1	2	0	0	3	1	4	0	1	0	0	0	0	0.0	0.30	0.47	104	9.0 6.9
Zac Leslie	D	27	51		4	54 12	2	4	0	0	3	0	1	0	0	0	0	0	0	0.0	0.55	0.49	38	13.2
(TOTAL)	υ	53	61		2	22	3	4	0	0	3	0	1	0	0	0	0	0	0	0.0	0.03	0.44	87	6.9
	RW	44	5 8		2	46	0	0	0	1	0	1	0	0	1	1	0	0	0	0.0	0.30	1.05	38	13.2
Jake Walman*	D	40	2 1		-5	14	0	2	0	0	1	0	0	1	0	0	0	0	0	0.0	0.33	0.35	95	2.1
Scooter Vaughan	F	46	2 1		1	33	0	0	0	1	0	1	0	0	0	0	0	0	0	0.0	0.26	0.72	46	4.3
Griffin Reinhart	D	60	2 1		20	30	0	1	0	1	0	1	0	0	0	0	0	Ő	Õ	0.0	0.20	0.50	59	3.4
Shea Theodore	D	8	5 (		-4	2	1	5	0	0	1	1	0	0	0	0	0	0	0	0.0	1.38	0.25	35	14.3
Mackenzie MacEachern	LW	46	6 4	1 10	-4	25	0	0	1	1	2	1	1	0	1	0	0	0	0	0.0	0.22	0.54	63	9.5
Ivan Barbashev	С	20	5 !	5 10	-1	6	1	0	0	0	0	0	1	0	0	0	0	0	0	0.0	0.50	0.30	39	12.8
Kevin Lough*	D	45	3	7 10	3	17	0	2	0	0	0	3	0	0	0	0	0	0	0	0.0	0.22	0.38	43	7.0
Chris Casto	D	61	1 8	39	-6	29	0	0	0	1	0	0	1	0	0	0	0	0	0	0.0	0.15	0.48	67	1.5
Tyler Wong*	RW	54	3 4	17	-11	32	0	0	0	0	0	1	0	0	0	0	0	0	0	0.0	0.13	0.59	45	6.7
Bryce Gervais	F	36	5 (		1	14	0	0	0	0	1	2	0	0	1	0	0	0	0	0.0	0.14	0.39	40	12.5
	RW	3	4	-	2	0	2	0	0	0	0	1	0	0	0	0	0	0	0	0.0	1.67	0.00	9	44.4
Petteri Lindbohm	D	23	1 2		2	21	0	0	0	0	0	1	0	0	0	0	0	0	0	0.0	0.13	0.91	32	3.1
Kenney Morrison	D	10		3 3	-3	8	0	0	0	0	0	0	0	0	0	0	0	0	0	0.0	0.30	0.80	5	0.0
Vince Dunn	D	2	1		0	2	0	0	0	0	0	0	0	0	0	0	0	0	0	0.0	1.00	1.00	4	25.0
Oscar Dansk*	G	20	0		0	0	0	1	0	0	0	0	0	0	0	0	0	0	0	0.0	0.10	0.00	0	0.0
Brock Trotter	С	4	0		-4	0	0	0	0	0	0	0	0	0	0	0	0	0	0	0.0	0.25	0.00	1	0.0
Nicolas Hague Conner Bleackley	D C	5 7	0		1 4	7 2	0 0	0.0 0.0	0.20 0.14	1.40 0.29	2 15	0.0 0.0												
Ryan Wagner*	F	7	0		-2	0	0	0	0	0	0	0	0	0	0	0	0	0	0	0.0	0.14	0.29	2	0.0
Dmitry Osipov	D	11	0		6	6	0	0	0	0	0	0	0	0	0	0	0	0	0	0.0	0.09	0.55	4	0.0
Max Lagace	G	23	0		0	2	0	0	0	0	0	0	0	0	0	0	0	0	0	0.0	0.07	0.09	0	0.0
Dawson Cook*	F	2	0 (		Ő	0	Ő	0	Ő	Ő	0	0	0	0	0	0	0	0	0	0.0	0.00	0.00	2	0.0
	LW	2	0 (		Õ	5	Ő	Ő	Ő	Õ	Ő	0	0	0	0	0	Ő	Ő	Õ	0.0	0.00	2.50	0	0.0
C.J. Motte	G	3	0 (		0	0	0	0	0	0	0	0	0	0	0	0	0	0	0	0.0	0.00	0.00	0	0.0
	LW	4	0 (		0	0	0	0	0	0	0	0	0	0	0	0	0	0	0	0.0	0.00	0.00	1	0.0
Michael Leighton	G	5	0 (	0 (	0	0	0	0	0	0	0	0	0	0	0	0	0	0	0	0.0	0.00	0.00	0	0.0
Nolan Valleau	D	7	0 (	0 (	0	2	0	0	0	0	0	0	0	0	0	0	0	0	0	0.0	0.00	0.29	10	0.0
Keith Aulie	D	11	0 (	0 (	0	6	0	0	0	0	0	0	0	0	0	0	0	0	0	0.0	0.00	0.55	8	0.0
Reid Duke*	С	14	0 (	0 (	-6	4	0	0	0	0	0	0	0	0	0	0	0	0	0	0.0	0.00	0.29	13	0.0
Kasimir Kaskisuo	G	28	0 (	0 (	0	0	0	0	0	0	0	0	0	0	0	0	0	0	0	0.0	0.00	0.00	0	0.0
(TOTAL)		29	0 (	0 (	0	0	0	0	0	0	0	0	0	0	0	0	0	0	0	0.0	0.00	0.00	0	0.0
GOALTENDER		GP	М	INS	w	L 0'	T S	0 EI	NG	A G	AA	S0	GP	S	SOW	I S	0L	SOGA	SOA	so	%	SA S	svs	SV%
C.J. Motte		3	1	83	1	1 1		) (			.30		1		0		1	2	3	0.3			83	0.922
Kasimir Kaskisuo*		28		613	13 1			2 3			.38		)		0		0	0	0	0.0			681	0.914
(TOTAL)		29		573	14 1			2 3			.33		)		0		0	0	0	0.0			707	0.916
Oscar Dansk*		20		179		34		1 1			.44		5		3		2	5	16	0.6			536	0.918
Max Lagace		23		350		52		) 2	-		.84		1		0		1	2	3	0.3			509	0.905
Michael Leighton		5	2	47	1	1 2		1 1	1	4 3	.40	(	)		0		0	0	0	0.0	00	107	93	0.869

\* denotes rookie

PLAYER	POS	GP	GΑ	PTS	5+/	- PIM	PP	PPA	SH	SHA	GW	FG	GIG	ОТ	UA	EN	SOG	SOA	SOGW	S0%	PT/G	PIM/G	SHT	SH%
Zac Leslie	D	3	12	3	0	4	1	1	0	0	0	0	0	0	0	0	0	0	0	0.0	1.00	1.33	10	10.0
Wade Megan	С	3	20	2	0	2	0	0	0	0	0	1	0	0	0	0	0	0	0	0.0	0.67	0.67	7	28.6
Philip Holm	D	3	11	2	-1	4	0	0	0	0	0	1	0	0	0	0	0	0	0	0.0	0.67	1.33	9	11.1
Jason Garrison	D	3	02	2	1	0	0	0	0	0	0	0	0	0	0	0	0	0	0	0.0	0.67	0.00	5	0.0
T.J. Tynan	С	3	02	2	0	2	0	2	0	0	0	0	0	0	0	0	0	0	0	0.0	0.67	0.67	7	0.0
Keegan Kolesar*	RW	3	10	1	1	0	0	0	0	0	0	0	0	0	0	0	0	0	0	0.0	0.33	0.00	4	25.0
Teemu Pulkkinen	LW	3	10	1	0	4	1	0	0	0	0	0	0	0	0	0	0	0	0	0.0	0.33	1.33	11	9.1
Oscar Dansk*	G	2	0 1	1	0	0	0	1	0	0	0	0	0	0	0	0	0	0	0	0.0	0.50	0.00	0	0.0
Tobias Lindberg	RW	2	0 1	1	1	0	0	0	0	0	0	0	0	0	0	0	0	0	0	0.0	0.50	0.00	2	0.0
Tomas Hyka	RW	3	0 1	1	0	2	0	0	0	0	0	0	0	0	0	0	0	0	0	0.0	0.33	0.67	10	0.0
Stefan Matteau	С	3	01	1	-1	4	0	0	0	0	0	0	0	0	0	0	0	0	0	0.0	0.33	1.33	4	0.0
Griffin Reinhart	D	3	0 1	1	1	4	0	0	0	0	0	0	0	0	0	0	0	0	0	0.0	0.33	1.33	4	0.0
Beau Bennett	RW	1	0 0	0	0	2	0	0	0	0	0	0	0	0	0	0	0	0	0	0.0	0.00	2.00	1	0.0
Bryce Gervais	F	1	0 0	0	2	0	0	0	0	0	0	0	0	0	0	0	0	0	0	0.0	0.00	0.00	1	0.0
Max Lagace	G	1	0 0	0	0	0	0	0	0	0	0	0	0	0	0	0	0	0	0	0.0	0.00	0.00	0	0.0
Nick Suzuki*	С	1	0 0	0	0	0	0	0	0	0	0	0	0	0	0	0	0	0	0	0.0	0.00	0.00	0	0.0
Reid Duke*	С	2	0 0	0	0	0	0	0	0	0	0	0	0	0	0	0	0	0	0	0.0	0.00	0.00	0	0.0
Brett Sterling	LW	2	0 0	0	0	2	0	0	0	0	0	0	0	0	0	0	0	0	0	0.0	0.00	1.00	6	0.0
Jake Bischoff*	D	3	0 0	0	-1	0	0	0	0	0	0	0	0	0	0	0	0	0	0	0.0	0.00	0.00	4	0.0
Nicolas Hague*	D	3	0 0	0	1	4	0	0	0	0	0	0	0	0	0	0	0	0	0	0.0	0.00	1.33	3	0.0
Brandon Pirri	С	3	0 0	0	-1	2	0	0	0	0	0	0	0	0	0	0	0	0	0	0.0	0.00	0.67	15	0.0
Paul Thompson	RW	3	0 0	0	-3	2	0	0	0	0	0	0	0	0	0	0	0	0	0	0.0	0.00	0.67	8	0.0
Scooter Vaughan	F	3	0 0	0	-1	0	0	0	0	0	0	0	0	0	0	0	0	0	0	0.0	0.00	0.00	6	0.0
GOALTENDER	GP	М	INS	w	L	SOL	S0	EN	GA	G/	A	S0	GP	SC	W	SOI	_ so	)GA	SOA	S0%	5 S	AS	svs	SV%
Max Lagace	1		117	0	1	0	0	0	4	2.0	)4	0	)	(	)	0		0	0	0.00	) 7	6	72	0.947
Oscar Dansk*	2		117	0	2	0	0	1	6	3.0	)8	C	)	(	)	0		0	0	0.00	) 5	7	51	0.895

\* denotes rookie

		Т	ΟΤΑ	L				I	номі		ROAD							
PLAYER	GP	G	Α	PTS	+/-		GP	G	Α	PTS	+/-		GP	G	Α	PTS	+/-	
Teemu Pulkkinen	75	29	36	65	12		38	16	19	35	15		37	13	17	30	-3	
T.J. Tynan	70	15	45	60	19		32	8	24	32	4		38	7	21	28	15	
Beau Bennett	60	12	45	57	9		29	6	21	27	4		31	6	24	30	5	
Brandon Pirri	57	29	23	52	8		26	15	10	25	8		31	14	13	27	0	
Tomas Hyka	50	15	33	48	0		29	9	19	28	5		21	6	14	20	-5	
Paul Thompson	76	24	14	38	1		38	14	6	20	3		38	10	8	18	-2	
Wade Megan	63	11	22	33	7		32	8	13	21	18		31	3	9	12	-11	
Jason Garrison	58	8	20	28	8		27	4	10	14	11		31	4	10	14	-3	
Stefan Matteau	60	15	12	27	6		30	6	7	13	7		30	9	5	14	-1	
Brett Sterling	45	15	10	25	10		27	8	6	14	8		18	7	4	11	2	
Tobias Lindberg	64	10	13	23	8		33	3	7	10	4		31	7	6	13	4	
Jake Bischoff*	69	7	16	23	23		34	3	9	12	13		35	4	7	11	10	
Zac Leslie	27	5	12	17	4		14	2	6	8	2		13	3	6	9	2	
Keegan Kolesar*	44	5	8	13	2		20	2	5	7	2		24	3	3	6	0	
Jake Walman	40	2	11	13	-5		18	0	5	5	5		22	2	6	8	-10	
Scooter Vaughan	46	2	10	12	1		23	2	5	7	3		23	0	5	5	-2	
Griffin Reinhart	60 8	2	10	12 11	20 -4		28 5	1	4 3	5 5	12 -1		32	1	6 3	7	8	
Shea Theodore	-	5 6	6 4	10	-4 -4		5 23	2 3	3 2	э 5	1		3 23	3 3		6 5	-3 -5	
Mackenzie MacEachern Ivan Barbashev	46 20	о 5	4 5	10	-4 -1		23 9	3 2	2	э 5	3		23 11	3 3	2 2	э 5	-5 -4	
Kevin Lough*	45	3	7	10	3		23	2	5	8	0		22	0	2	2	3	
Philip Holm	21	1	8	9	-2		12	1	5	6	-1		9	0	3	3	-1	
Chris Casto	61	1	8	9	-6		32	1	4	5	6		29	0	4	4	-12	
Tyler Wong*	54	3	4	7	-11		30	2	2	4	0		24	2	1	3	-11	
Bryce Gervais	36	5	0	5	1		18	3	0	3	5		18	2	0	2	-4	
Alex Tuch	3	4	1	5	2		1	0	1	1	0		2	3	1	4	2	
Petteri Lindbohm	23	1	2	3	2		12	1	2	3	1		11	0	0	0	1	
Kenney Morrison	10	0	3	3	-3		5	0	2	2	-1		5	0	1	1	-2	
Vince Dunn	2	1	1	2	0		0	0	0	0	0		2	1	1	2	0	
Oscar Dansk*	20	0	2	2	0		11	0	0	0	0		9	0	2	2	0	
Brock Trotter	4	0	1	1	-4		2	0	0	0	-1		2	0	1	1	-3	
Nicolas Hague*	5	0	1	1	1		3	0	1	1	1		2	0	0	0	0	
Conner Bleackley	7	0	1	1	4		1	0	0	0	1		6	0	1	1	3	
Ryan Wagner*	7	0	1	1	-2		6	0	0	0	-2		1	0	1	1	0	
Dmitry Osipov*	11	0	1	1	6		8	0	1	1	6		3	0	0	0	0	
Max Lagace	23	0	1	1	0		9	0	1	1	0		14	0	0	0	0	
Dawson Cook*	2	0	0	0	0		2	0	0	0	0		0	0	0	0	0	
Brandon McNally	2	0	0	0	0		1	0	0	0	0		1	0	0	0	0	
C.J. Motte*	3	0	0	0	0		1	0	0	0	0		2	0	0	0	0	
Christian Hilbrich*	4	0	0	0	0		1	0	0	0	0		3	0	0	0	0	
Michael Leighton	5	0	0	0	0		2	0	0	0	0		3	0	0	0	0	
Nolan Valleau	7	0	0	0	0		4	0	0	0	0		3	0	0	0	0	
Keith Aulie	11	0	0 0	0	0		5	0	0 0	0	1 -2		6	0	0	0	-1	
Reid Duke* Kasimir Kaskisuo*	14 28	0 0	0	0 0	-6 0		7 15	0 0	0	0 0	-2		7 13	0 0	0 0	0 0	-4 0	
NdSIIIIII NdSKISUU	20	0	0	0	0		15	0	0	0	0		13	0	0	0	0	
	MIN		TAL	~ • •	CV0/	~		-	IOME	-	CV0/			-	ROAD		·V0/	
GOALTENDER GP C.J. Motte* 3	MIN 182:34		EC -1-1	<b>GAA</b> 2.30	<b>SV%</b> .922	GF	• MI 117::			<b>GAA</b> 2.03		GP 2				GAA S		
	1672:34				.922	1 15				2.03		13				2.11		
Oscar Dansk* 20	1072.3				.916	15			9-5-1 6-2-3		.915	9	519		4-0-1 7-1-1	2.19		
	1350:3				.905	9				2.20						2.82		
Michael Leighton 5	247:00		·1-2	3.40	.869	2	63:			6.56		3				2.30		
menuer Leignton J	21.00	. 1		J.TU	.007	2	05.	51	010	0.00	.100	J	105		102	2.50		

\* denotes rookie

# REGULAR SEASON

### GOALS

<ol> <li>Teemu Pulkkinen Brandon Pirri</li> <li>Paul Thompson</li> </ol>	29 29 24		in AHL in AHL
ASSISTS 1. Beau Bennett	45	T-Eth	in AHL
	45 45		in AHL
T.J. Tynan			=
3. Teemu Pulkkinen	36	1-20th	in AHL
POINTS			
<b>POINTS</b> 1. Teemu Pulkkinen	65	T-5th	in AHL
	65 60		in AHL in AHL
1. Teemu Pulkkinen		13th	=
1. Teemu Pulkkinen 2. T.J. Tynan 3. Beau Bennett	60 57	13th T-17th	in AHL in AHL
1. Teemu Pulkkinen 2. T.J. Tynan	60	13th	in AHL
1. Teemu Pulkkinen 2. T.J. Tynan 3. Beau Bennett	60 57	13th T-17th	in AHL in AHL
<ol> <li>Teemu Pulkkinen</li> <li>T.J. Tynan</li> <li>Beau Bennett</li> </ol> GOALTENDERS	60 57 AVG.	13th T-17th <b>W-L-SOL</b>	in AHL in AHL SV%

### POWER-PLAY GOALS

<ol> <li>Brandon Pirri Teemu Pulkkinen</li> <li>Paul Thompson</li> </ol>	12 12 7	T-5th in AHL T-5th in AHL
<b>SHORT-HANDED GOALS</b> 1. T.J. Tynan	5	2nd in AHL

1 1

1.	T.J. Tynan	5
2.	Tobias Lindberg	2
3.	Mackenzie MacEachern	1
	Brandon Pirri	1
	Paul Thompson	1
PL	.US/MINUS	
1.	Jake Bischoff*	23
2.	Griffin Reinhart	20
3.	T.J. Tynan	19

### PENALTY MINUTES

1.	Paul Thompson	108
2.	Stefan Matteau	57
3.	Wade Megan	52

# YEAR IN REVIEW

T-19th in AHL

T-20th in AHL

# POSTSEASON

GOALS				POWER-PLAY GOALS
1. Wade Megan	2			1. Zac Leslie
2. Zac Leslie	1			Teemu Pulkkinen
Philip Holm	1			
Keegan Kolesar*	1			SHORT-HANDED GOALS
Teemu Pulkkinen	1			None
ASSISTS				PLUS/MINUS
1. Jason Garrison	2			1. Bryce Gervais
Zac Leslie	2			2. Tobias Lindberg
T.J. Tynan	2			Jason Garrison
				Nicolas Hague*
POINTS				Keegan Kolesar*
1. Zac Leslie	3			Griffin Reinhart
2. Wade Megan	2			
Philip Holm	2			PENALTY MINUTES
Jason Garrison	2			<ol> <li>Nicolas Hague*</li> </ol>
T.J. Tynan	2			Philip Holm
				Zac Leslie
GOALTENDERS	AVG.	W-L	SV%	Stefan Matteau
<ol> <li>Max Lagace</li> </ol>	2.04	0-1	0.947	Teemu Pulkkinen
<ol><li>Oscar Dansk*</li></ol>	3.08	0-2	0.895	Griffin Reinhart

\* denotes rookie

# 2017-18 YEAR IN REVIEW GAME-BY-GAME RESULTS

No.	Date	Opponent	Result	Score	Record	CHI Goal	OPP Goal	SF-SA	PP/PK
1.	0ct. 6	at Texas	L	5-6	0-1-0-0	Lagace	McKenna	33-27	2-5/4-4
2.	0ct. 7	at Texas	OTL	5-6	0-1-1-0	Dansk	McKenna	40-36	1-5/1-2
3.	0CT. 14	ONTARIO	W	5-2	1-1-1-0	LAGACE	CAMPBELL	38-36	3-5/4-4
4.	OCT. 21	TUCSON	L	3-4	1-2-1-0	LAGACE	MISKA	29-29	1-5/7-8
5.	OCT. 22	TUCSON	W (OT)	2-1	2-2-1-0	LAGACE	LANGHAMER	30-24	0-5/4-4
6.	OCT. 25	MANITOBA	L	1-3	2-3-1-0	KASKISUO	COMRIE	37-26	0-7/3-4
7.	Oct. 27	at Grand Rapids	L	3-5	2-4-1-0	Kaskisuo	Coreau	36-41	2-4/4-5
8.	OCT. 28	MILWAUKEE	W	2-1	3-4-1-0	MOTTE	LINDBACK	23-28	0-4/5-5
9.	Nov. 3	at Grand Rapids	W	2-0	4-4-1-0	Kaskisuo	Coreau	26-33	0-6/4-4
10.	Nov. 8	at Milwaukee	L	0-3	4-5-1-0	Kaskisuo	Lindback	29-37	0-5/6-7
11.	NOV. 11	SAN ANTONIO	L	1-2	4-6-1-0	KASKISUO	MARTIN	35-20	0-3/3-3
12.	NOV. 12	MILWAUKEE	L	2-3	4-7-1-0	MOTTE	LINDBACK	29-23	1-6/3-4
13.	Nov. 15	at Manitoba	L	2-3	4-8-1-0	Kaskisuo	Hutchinson	44-31	0-5/4-5
14.	Nov. 17	at Manitoba	L	4-6	4-9-1-0	Kaskisuo	Comrie	41-31	2-7/3-5
15.	Nov. 19	at Rockford	SOL	3-4	4-9-1-1	Motte	Glass	37-40	0-3/4-4
16.	NOV. 21	TEXAS	OTL	1-2	4-9-2-1	KASKISUO	BOW	32-20	1-4/2-2
17.	Nov. 24	at Milwaukee	OTL	2-3	4-9-3-1	Leighton	Lindback	33-27	0-3/2-3
18.	NOV. 25	ROCKFORD	W	4-3	5-9-3-1	KASKISUO	BERUBE	38-33	0-2/5-6
19.	NOV. 26	IOWA	L	4-6	5-10-3-1	LEIGHTON	SVEDBERG	29-23	1-7/2-4
20.	Dec. 1	at Rockford	OTL	3-4	5-10-4-1	Leighton	Glass	35-32	1-3/3-3
21.	DEC. 2	GRAND RAPIDS	L	2-5	5-11-4-1	LEIGHTON/KASKISUO (L)		37-22	1-7/2-4
22.	DEC. 6	SAN DIEGO	W	3-1	6-11-4-1	KASKISUO	BOYLE	31-16	0-4/1-1
23. 24.	Dec. 8 Dec. 9	at Cleveland	LW	2-3 3-0	6-12-4-1	Kaskisuo	Kivlenieks	38-26 32-24	0-4/5-6
24. 25.	Dec. 9 Dec. 12	at Cleveland at Rockford	W	3-0 2-1	7-12-4-1 8-12-4-1	Leighton	Kulbakov	32-24 32-35	0-6/2-2
25. 26.	Dec. 12 Dec. 15	at Grand Rapids	W	6-3	9-12-4-1	Lagace Lagace	Glass Coreau	25-32	0-3/3-3 2-6/3-4
20.	DEC. 15 DEC. 16	IOWA	W	6-3	10-12-4-1	KASKISUO	VAY	43-18	1-7/6-9
28.	DEC. 10 DEC. 17	MILWAUKEE	W	4-2	11-12-4-1	LAGACE	PATERSON	38-35	0-5/2-2
29.	DEC. 21	GRAND RAPIDS	Ŵ	5-4	12-12-4-1	LAGACE	MCCOLLUM	27-34	1-6/3-5
30.	Dec. 22	at Rockford	OTL	2-3	12-12-5-1	Lagace	Glass	25-31	0-4/3-3
31.	Dec. 27	at Milwaukee	W (OT)	3-2	13-12-5-1	Lagace	Lindback	24-28	0-5/3-3
32.	Dec. 29	at Milwaukee	SOL	2-3	13-12-5-2	Lagace	Lindback	34-23	0-2/4-4
33.	DEC. 30	ROCKFORD	W	6-2	14-12-5-2	KASKISUO	TOMKINS	31-31	2-5/4-5
34.	Jan. 1	at Iowa	W	2-1	15-12-5-2	Lagace	Michalek	29-26	0-3/6-6
35.	JAN. 3	CLEVELAND	W	5-3	16-12-5-2	LAGACE	KIVLENIEKS/KULBAKOV(L)		1-5/0-1
36.	JAN. 5	MANITOBA	W (OT)	4-3	17-12-5-2	LAGACE	HUTCHINSON	34-24	2-9/3-4
37.	JAN. 6	GRAND RAPIDS	W	2-0	18-12-5-2	KASKISUO	COREAU	29-32	0-2/2-2
38.	Jan. 10	at San Diego	L	1-2	18-13-5-2	Lagace	Berra	31-29	1-5/3-3
39.	Jan. 12	at Bakersfield	W	4-3	19-13-5-2	Lagace	Brossoit	36-33	2-3/3-4
40.	Jan. 13	at Ontario	L	2-4	19-14-5-2	Kaskisuo	Petersen	32-26	0-3/0-1
41.	Jan. 17	at Iowa	L	2-5	19-15-5-2	Lagace/Kaskisuo (L)	Svedberg	34-22	0-2/0-0
42.	JAN 20	BAKERSFIELD	W	6-1	20-15-5-2	KASKISUO	ELLIS	38-23	0-5/4-4
43.	JAN. 21	CLEVELAND	W	3-1	21-15-5-2	KASKISUO	KIVLENIEKS	26-26	0-4/2-2
44.	Jan. 26	at Tucson	OTL	1-2	21-15-6-2	Kaskisuo	Miska	23-28	0-4/4-4
45.	Jan. 27	at Tucson	W	4-3	22-15-6-2	Kaskisuo	Hill	26-28	2-7/4-4
46.	FEB. 2	MILWAUKEE	W	4-1	23-15-6-2	KASKISUO	LINDBACK	33-20	2-7/4-4
47.	FEB. 3	ROCKFORD	W	7-4	24-15-6-2	KASKISUO	DELIA (L)/TOMKINS	20-25	2-3/1-2
48.	Feb. 9	at lowa	L	1-4	24-16-6-2	Lagace	Svedberg	30-26	0-3/3-3
49.	FEB. 15	CLEVELAND	W	4-3	25-16-6-2	DANSK	KIVLENIEKS	33-35	3-5/4-7
50.	FEB. 17	SAN ANTONIO	L	1-2 5-3	25-17-6-2	KASKISUO	HUSSO	31-22	0-5/4-5
51.	FEB. 18 Feb. 21	CLEVELAND	W	5-3 5-2	26-17-6-2 27-17-6-2	DANSK	KIVLENIEKS	23-22	1-2/4-5
52.		at Grand Rapids	W			Dansk	McCollum (L)/Machovsky		3-4/3-4
53. 54.	Feb. 24	at Manitoba at Manitoba	L W	0-2 5-2	27-18-6-2	Kaskisuo	Comrie	33-39 33-38	0-3/3-3 2-6/6-7
54. 55.	Feb. 25 FEB. 27	at Manitoba TEXAS	w W (SO)	5-2 4-3	28-18-6-2 29-18-6-2	Kaskisuo DANSK	Comrie BOW	33-38 45-23	2-6/6-7 0-5/1-1
55. 56.	March 2	at San Antonio	W (SU)	4-3 3-0	29-18-6-2 30-18-6-2	Dansk	Husso	45-23 24-28	0-5/1-1 1-3/4-4
56. 57.	March 3	at Texas	W	3-0 4-1	31-18-6-2	Kaskisuo	Bow	24-28	1-4/1-1
58.	March 6	at San Antonio	W	5-2	32-18-6-2	Dansk	Husso	32-31	1-3/2-2
50. 59.	March 9	at Milwaukee	W	4-3	33-18-6-2	Dansk	Grosenick	28-33	1-2/1-1
60.		MANITOBA	L	4 J 1-2	33-19-6-2	KASKISUO	COMRIE	23-22	1-6/1-2
61.		ROCKFORD	OTL	1-2	33-19-7-2	DANSK	GLASS	24-39	1-5/4-5
									,

# 2017-18 YEAR IN REVIEW GAME-BY-GAME RESULTS

62.	MARCH 17	ROCKFORD	L	2-3	33-20-7-2	DANSK	GLASS	29-36	0-5/4-5
63.	MARCH 18	IOWA	W	7-3	34-20-7-2	LAGACE	MICHALEK	26-28	2-5/5-5
64.	March 20	at Cleveland	W (OT)	3-2	35-20-7-2	Dansk	Kivlenieks	28-21	1-4/3-4
65.	March 22	at Cleveland	W	5-1	36-20-7-2	Lagace	Zatkoff	31-40	1-2/4-4
66.	March 24	at Rockford	L	3-5	36-21-7-2	Lagace	Delia	36-38	1-4/3-4
67.	MARCH 25	GRAND RAPIDS	W (SO)	3-2	37-21-7-2	DANSK	MACHOVSKY	29-32	0-1/6-6
68.	MARCH 28	IOWA	W	3-1	38-21-7-2	DANSK	SVEDBERG	24-28	1-4/6-6
69.	MARCH 31	TEXAS	SOL	1-2	38-21-7-3	DANSK	BOW	30-26	0-3/2-2
70.	APRIL 3	MILWAUKEE	SOL	3-4	38-21-7-4	DANSK	LINDBACK	32-34	0-2/3-3
71.	April 6	at Iowa	L	3-7	38-22-7-4	Lagace/Dansk (L)	Michalek	30-25	0-3/2-5
72.	APRIL 7	MILWAUKEE	W	5-1	39-22-7-4	DANSK	LINDBACK	34-26	1-2/2-2
73.	April 10	at Milwaukee	W (SO)	4-3	40-22-7-4	Dansk	Lindback	26-27	1-4/3-5
74.	April 13	at Rockford	W	6-4	41-22-7-4	Dansk	Glass	30-36	2-7/1-3
75.	APRIL 14	ROCKFORD	W	5-4	42-22-7-4	LAGACE	DELIA	23-41	2-6/5-7
76.	APRIL 15	MANITOBA	L	1-3	42-23-7-1	DANSK	COMRIE	24-30	1-5/5-6

# **CENTRAL DIVISION SEMIFINALS**

No.	Date	Opponent	Result	Score	Record	CHI Goal	OPP Goal	SF-SA	PP/PK
1.	APRIL 21	ROCKFORD	L	1-2	0-1	DANSK	DELIA	32-29	1-5/4-6
2.	April 22	at Rockford	L	2-5	0-2	Dansk	Delia	30-29	1-5/3-6
3.	APRIL 26	ROCKFORD	L (30T)	3-4	0-3	LAGACE	DELIA	55-76	0-4/4-6

### Friday, Oct. 6

### (at) Texas 6, Chicago 5

- The Wolves netted five goals but fell to the Stars in their 24th season opener.
- Right wing Alex Tuch scored three goals while left wing Teemu Pulkkinen and defenseman Shea Theodore each registered a goal and two assists.
- Chicago nearly erased a three-goal deficit in the third period but fell short.
- Facing his former team, goaltender Max Lagace made 21 saves in the loss.

### Saturday, Oct. 7 (at) Texas 6, Chicago 5 (OT)

- Chicago again collected five goals, including three in the third period, but still fell to the Stars.
- Defenseman Shea Theodore registered two tallies while rookie Tyler Wong recorded his first professional goal and newcomer Tomas Hyka notched his first North American professional marker.
- The Wolves rallied from a 4-2 deficit with three consecutive goals in the third, but the Stars tied the game and eventually won in the bonus frame.
- Rookie netminder Oscar Dansk turned aside 30 shots in his first American Hockey League contest since the 2014-15 campaign.

### Saturday, Oct. 14 (at) Chicago 5, Ontario 2

- Chicago collected its first win of the season on Ontario's first visit to Allstate Arena.
- Forward Teemu Pulkkinen recorded a goal and three assists to help the Wolves weather the Reign.
- Forwards Tomas Hyka, Brandon Pirri, Paul Thompson and Alex Tuch also scored for the Wolves.
- Goaltender Max Lagace earned his first victory with a 34save performance.

### Saturday, Oct. 21

### Tucson 4, (at) Chicago 3

- The Wolves fell to the Roadrunners in the visitors' Allstate Arena debut.
- Defenseman Shea Theodore registered a goal and an assist while center Wade Megan collected two assists in his 2017-18 Wolves debut.
- Forwards Tomas Hyka and Paul Thompson also scored for Chicago.
- Goaltender Max Lagace turned aside 25 shots in the loss.

### Sunday, Oct. 22

# (at) Chicago 2, Tucson 1 (OT)

- Chicago rebounded during overtime of a tight defensive game to split a two-game set with Tucson.
- Forward Teemu Pulkkinen netted both Wolves goals for his first multi-goal game of the season.
- The Roadrunners' lone goal was their second short-handed marker in as many games against the Wolves.
- Goaltender Max Lagace earned his second victory of the year with a 23-save performance.

### Wednesday, Oct. 25

### Manitoba 3, (at) Chicago 1

- The Moose netted three straight goals en route to victory over the Wolves.
- Center Ivan Barbashev collected Chicago's lone goal in his first contest of the season.
- In his Wolves debut, goaltender Kasimir Kaskisuo made 23 saves.

### Friday, Oct. 27

### (at) Grand Rapids 5, Chicago 3

- The Wolves collected their fourth regulation loss.
- Forward Ivan Barbashev netted his second goal in as many games while veteran Brett Sterling registered his first tally of the year and Teemu Pulkkinen scored against his former team.
- Goaltender Kasimir Kaskisuo turned aside 36 shots in his second game for the Wolves.

### Saturday, Oct. 28

### (at) Chicago 2, Milwaukee 1

- Chicago rallied in the third period with two goals 1:58 apart to capsize Milwaukee.
- Forward **Teemu Pulkkinen** and defenseman **Shea Theodore** tallied for the Wolves.
- Goaltender **C.J. Motte** made 27 saves for his first victory in a Wolves sweater.

### Friday, Nov. 3

### Chicago 2, (at) Grand Rapids 0

- The Wolves shut out the Griffins for the first time since Jan. 29, 2010, for the club's first road victory of the season.
- Michigan native Mackenzie MacEachern's first-period goal served as the game-winner while perennial 40-point scorer
   T.J. Tynan collected his first goal on the season with an empty-net marker late in the third period.
- Goaltender Kasimir Kaskisuo posted 33 saves for his first victory with the Wolves.

### Wednesday, Nov. 8

### (at) Milwaukee 3, Chicago 0

- The Admirals sailed to victory over the Wolves with three first-period goals.
- Chicago's best scoring chance came with 1:31 left in the game when defenseman Jason Garrison blasted a point shot that Paul Thompson tipped in but the goal was waved off due to a high stick.
- Goaltender Kasimir Kaskisuo made 34 saves in the loss.

### Saturday, Nov. 11

### San Antonio 2, (at) Chicago 1

- San Antonio ended its Central demolition with its third victory in five road games against Central Division opponents.
- Center Brandon Pirri netted his first goal in his second game back from injury to end the Wolves' 71-minute, 24-second scoreless streak.
- Former Wolves forwards Andrew Agozzino and Adam Musil both scored for the victory.
- · Chicago netminder Kasimir Kaskisuo made 18 saves.

### Sunday, Nov. 12

### Milwaukee 3, (at) Chicago 2

- Milwaukee edged Chicago for the second time in as many head-to-head games.
- Forwards Brandon Pirri and Paul Thompson scored for the Wolves.
- Right wing Pontus Åberg netted two tallies while Petter Granberg collected the game-winner.
- Wolves goaltender **C.J. Motte** turned aside 20 shots while Anders Lindback made 27 saves in the win.

### Wednesday, Nov. 15

### (at) Manitoba 3, Chicago 2

- The Wolves fell to Manitoba for the second time this season.
- Forward Stefan Matteau netted both Chicago goals while three players tallied for the Moose.
- Wolves goaltender Kasimir Kaskisuo made 28 saves in the loss and Manitoba's Michael Hutchinson stopped 42 shots.

### Friday, Nov. 17

### (at) Manitoba 6, Chicago 4

- · Chicago dropped the second of two games against Manitoba at Bell MTS Place.
- Center Beau Bennett collected three assists while defenseman Jason Garrison and center Brandon Pirri each posted a goal and an assist.
- Veteran Brett Sterling scored and forward Stefan Matteau netted his third goal in two games.
- · Goaltender Kasimir Kaskisuo made 25 saves in the loss.

#### Sunday, Nov. 19 (at) Rockford 4, Chicago 3 (SO)

- The Wolves rallied in the third period to force overtime, but fell to Rockford during the shootout in the first Illinois Lottery Cup contest.
- · Defenseman Jake Walman netted his first goal of the season and captain Paul Thompson scored on a short-handed breakaway in the final seven minutes of regulation.
- · Center Ivan Barbashev collected Chicago's first goal in the first period.
- Goaltender C.J. Motte made 36 saves in the loss.

### Tuesday, Nov. 21

### Texas 2, (at) Chicago 1 (OT)

- The Wolves earned another point as they fell to the Stars in overtime
- Center Brandon Pirri netted Chicago's lone goal of the game – the 1-1 equalizer – on the power play at 8:13 of the third period.
- Stars center Jason Dickinson collected the game-winning tally just 21 seconds into the extra frame.
- · Goaltender Kasimir Kaskisuo made 18 saves in the loss.

#### (at) Milwaukee 3, Chicago 2 (OT) Friday, Nov. 24

- Chicago earned its third straight point in its third consecutive extra-time game, but fell for the third time to the Admirals
- Wolves wing Mackenzie MacEachern and captain Paul Thompson scored.
- Harry Zolnierczyk netted two third-period goals and Bobby Butler delivered during overtime for the Milwaukee win.
- · Goaltender Michael Leighton made 24 saves in his Wolves debut.

### Saturday, Nov. 25

### (at) Chicago 4, Rockford 3

- · The Wolves stopped a winless streak at eight games with an Illinois Lottery Cup victory against the IceHogs.
- Veteran left wing Brett Sterling netted the 238th tally of his AHL career to break the 3-3 tie and become one of the league's all-time top 50 goal-scorers.
- · Defensemen Jason Garrison and Petteri Lindbohm along with forward Stefan Matteau scored the first three goals for Chicago
- Goaltender Kasimir Kaskisuo turned aside 30 shots in the victory.

### Sunday, Nov. 26

### · Chicago fell in its first game of the season against lowa.

- Center Wade Megan netted his first two goals of the season while Brandon Pirri collected three assists.
- Forward Teemu Pulkkinen snapped a 10-game goal drought and T.J. Tynan registered his second goal of the year.
- · Goaltender Michael Leighton made 17 saves in the loss.

### Friday, Dec. 1

### (at) Rockford 4, Chicago 3 (OT)

- The Wolves' three-goal rally fell short as the IceHogs earned their second Illinois Lottery Cup win.
- Left wing Brett Sterling collected his 239th career American Hockey League goal to move into the No. 48 spot on the league's all-time goal-scoring list.
- Forwards Brandon Pirri and Teemu Pulkkinen each recorded one goal and one assist.
- · Goaltender Michael Leighton made 28 saves in the loss.

#### Saturday, Dec. 2 Grand Rapids 5, (at) Chicago 2

- Grand Rapids scored three straight goals and never looked back en route to victory over Chicago.
- Forwards Beau Bennett and Paul Thompson scored for the Wolves
- · With an assist, left wing Brett Sterling earned a point to tie former teammate Jason Krog for fourth all-time in franchise scoring with 382 points.
- Goaltender Michael Leighton was relieved just 5:48 into the contest after allowing two goals on as many shots; Kasimir Kaskisuo stopped 17 of 20 shots thereafter for the loss.

### Wednesday, Dec. 6

### (at) Chicago 3, San Diego 1

- · The Wolves netted three consecutive goals for their first victory against San Diego since 1995.
- Forwards Ivan Barbashev, Beau Bennett and Tyler Wong scored in the win.
- Rookie defenseman Kevin Lough earned his first two AHL points in his Wolves debut.
- Goaltender Kasimir Kaskisuo made 15 saves for his fourth victory of the season.

### Friday, Dec. 8

### (at) Cleveland 3, Chicago 2 The Wolves' rally fell short against the Monsters at Quicken Loans Arena

- Defenseman Griffin Reinhart netted his first goal of the season and center Brandon Pirri registered the other score.
- · Goaltender Kasimir Kaskisuo posted 23 saves.

### Saturday, Dec. 9

### Chicago 3, (at) Cleveland 0

- · Chicago bested Cleveland in the second of back-to-back games at Quicken Loans Arena.
- Goaltender Michael Leighton made 24 saves for his AHL milestone 50th career shutout and his first win in a Wolves sweater.
- Forward Tobias Lindberg netted his first goal of the season while center Wade Megan and captain Paul Thompson also tallied

Iowa 6, (at) Chicago 4

### Tuesday, Dec. 12

### Chicago 2, (at) Rockford 1

- · Chicago topped the IceHogs for its third win in four games.
- · Forward Brandon Pirri scored early in the first period and Chicago held the lead for over 40 minutes before Rockford tied the game in the third.
- With just 1.8 seconds on the clock, captain Paul Thompson netted the game-winning goal.
- In his first game with Chicago since Oct. 22, goaltender Max Lagace made 34 saves for the win.

#### Friday, Dec. 15 Chicago 6, (at) Grand Rapids 3

- The Wolves earned their second victory over Griffins in as many games at Van Andel Arena.
- Returning from injury, forward Tomas Hyka registered four points - two goals and two assists.
- Forward Brett Sterling netted two goals en route taking sole possession of the No. 4 spot on the Wolves franchise scoring list.
- Defenseman Jason Garrison earned a goal and two assists while forward Tobias Lindberg collected his third point, a goal, in as many games.
- In his second consecutive start, goaltender Max Lagace made 29 saves for his fourth Wolves win.

### Saturday, Dec. 16

# (at) Chicago 6, Iowa 3

- The Wolves rattled off three consecutive third-period goals en route to victory over the Wild.
- Forward T.J. Tynan netted his first career hat trick that included two short-handed tallies.
- Forward Tomas Hyka registered his fifth point in two games with a goal, center Wade Megan collected three points (G, 2A) and Teemu Pulkkinen ended a six-game goal drought.
- · Goaltender Kasimir Kaskisuo made 15 saves for the victory.

### Sunday, Dec. 17

### (at) Chicago 4, Milwaukee 2

- Chicago earned its fifth consecutive win.
- Forward Tobias Lindberg (G. A) and defenseman Jake Walman (2A) recorded two points apiece.
- Forwards Beau Bennett, Brett Sterling and Paul Thompson also scored.
- Goaltender Max Lagace made 33 saves for his fourth straight victory.

### Thursday, Dec. 21

### (at) Chicago 5, Grand Rapids 4

- The Wolves reeled off five consecutive goals to rally from a 3-0 deficit and extend the club's winning streak to six games.
- · Forwards Brett Sterling, Paul Thompson, T.J. Tynan and Scooter Vaughan and defenseman Jason Garrison tallied.
- · Goaltender Max Lagace made 30 saves for his fifth straight victory in a Wolves sweater.

#### Friday, Dec. 22 (at) Rockford 3, Chicago 2 (OT)

- Chicago fell to Rockford to end its winning streak, but earned its 13th point in seven games.
- · Centers Tobias Lindberg and Brandon Pirri tallied for the Wolves
- Rockford's Darren Raddysh scored with 25 seconds left in overtime for the victory.
- Goaltender Max Lagace stopped 28 of 31 shots in his first loss in six starts.

#### Wednesday, Dec. 27 Chicago 3, (at) Milwaukee 2 (OT)

- · Chicago pushed its point streak to 15 points in eight games.
- Defenseman Jake Walman sealed the victory 1:05 in overtime with a one-time blast.
- Forwards Tomas Hyka and Brandon Pirri earned two points (G, A) apiece.
- · Goaltender Max Lagace made 26 saves in the win.

### Friday, Dec. 29

### (at) Milwaukee 3, Chicago 2 (SO)

- The Wolves fell in a shootout to Milwaukee but earned their 16th point in nine games.
- Center Brandon Pirri tallied in regulation and the shootout while Tobias Lindberg scored in the first period for Chicago.
- Two Admirals skaters scored in the shootout but only Pirri could solve Anders Lindback.
- Wolves netminder Max Lagace made 20 saves in the loss.

### Saturday, Dec. 30

### (at) Chicago 6, Rockford 2

- Chicago stretched its point streak to 10 games with an Illinois Lottery Cup victory over Rockford.
- Forward Tomas Hyka netted two goals, including the gamewinner, while Wade Megan collected three points (G. 2A).
- · Former IceHogs player Brandon Pirri opened scoring at 7:20 of the first frame.
- Forward T.J. Tynan collected his third shortie of the year while defenseman Chris Casto earned his first goal.
- Goaltender Kasimir Kaskisuo made his first start in six games and stopped 29 shots.

### Monday, Jan. 1

# Chicago 2, (at) Iowa 1

(at) Chicago 5, Cleveland 3

- Chicago extended its point streak to 11 contests in its first game of the year at Wells Fargo Arena.
- Forward T.J. Tynan assisted on both Wolves goals for his second and third points in two games.
- Forward Tobias Lindberg netted the team's fifth shorthanded marker and Mackenzie MacEachern scored Chicago's second tally.
- Goaltender Max Lagace made 25 saves for his eighth victory of the season.

### Wednesday, Jan. 3

- The Wolves pushed their point streak to 12 games with a win over the Monsters
- Forward Tomas Hyka collected three points (G, 2A) while Tobias Lindberg collected two (G, A).
- · Cleveland rallied with three straight goals to tie the game before Chicago netted two third-period tallies for the win.
- Forwards Beau Bennett, Bryce Gervais (GWG), and T.J. Tynan also scored.
- Goaltender Max Lagace made 21 saves for his ninth win of the season.

### Friday, Jan. 5

### (at) Chicago 4, Manitoba 3 (OT) Chicago extended its point streak to 13 games with an

- overtime win over the league leaders. · Forward Teemu Pulkkinen scored the game-winning goal
- iust 49 seconds into the extra frame. 2018 All-Star selection Brandon Pirri nettted his second career three-goal performance.
- Manitoba's Buddy Robinson also collected a hat trick.
- · Goaltender Max Lagace made 21 saves in the victory.

### Saturday, Jan. 6

### (at) Chicago 2, Grand Rapids 0

- · The Wolves matched a franchise record 14-game point streak that was set in 2007.
- Captain Paul Thompson netted both Chicago goals.
- · Goaltender Kasimir Kaskisuo posted a 32-save shutout, his second of the season against the Griffins.

### Wednesday, Jan. 10

### (at) San Diego 2, Chicago 1

- · Chicago ended its franchise-best 14-game point streak. Forward Stefan Matteau scored his fourth road goal of the season to spark a third-period rally.
- · Goaltender Max Lagace stopped 27 shots during his first regulation loss in 11 starts.

### Friday, Jan. 12

### Chicago 4, (at) Bakersfield 3

- The Wolves got back in the win column with their first victory in California since May 2000.
- Forwards Stefan Matteau and Paul Thompson scored 22 seconds apart in the third period to rally the Wolves in the final five minutes
- Defenseman Vince Dunn on conditioning loan from St. Louis – netted a goal in his 2017-18 Wolves debut and veteran forward Teemu Pulkkinen also scored.
- · Goaltender Max Lagace made 30 saves for his 11th win of the season.

### Saturday, Jan. 13

### (at) Ontario 4, Chicago 2

- Chicago fell to Ontario to finish its first California road trip in 18 seasons with a 1-2-0-0 record.
- Forwards Ivan Barbashev and Tomas Hyka scored to rally the Wolves from a 2-0 deficit in the second period.
- · In the third frame, Ontario netted two early goals and held the lead for the win.
- Goaltender Kasimir Kaskisuo made 22 saves.

### Wednesday, Jan. 17

### (at) Iowa 5, Chicago 2

- The Wolves fell to the Wild for just the second time in regulation at Wells Fargo Arena since the teams began competing during the 2013-14 campaign.
- Veteran forward Brett Sterling netted both Chicago goals to give him 350 career points while wearing a Wolves sweater.
- Goaltender Max Lagace (9 saves) left the game near the end of the second period and Kasimir Kaskisuo (8 saves) replaced him and picked up the loss.

### Saturday, Jan. 20

### (at) Chicago 6, Bakersfield 1

- · Chicago swept the two-game season series with Bakersfield. · Forward T.J. Tynan collected a career-high four assists while
- Tomas Hyka registered two helpers. · Center Brandon Pirri netted two goals while fellow forwards Stefan Matteau, Wade Megan and Mackenzie MacEachern (SHG) also scored.
- Defenseman Kevin Lough opened the scoring with his first AHL goal.
- Goaltender Kasimir Kaskisuo made 22 saves for his eighth victory of the season.

### Sunday, Jan. 21

### (at) Chicago 3, Cleveland 1

- · Chicago set a franchise record with its 10th consecutive home victory.
- Rookie defenseman Jake Bischoff and forward Tomas Hyka each registered a goal and an assist.
- · Center Wade Megan netted the empty-net insurance marker.
- Goaltender Kasimir Kaskisuo made 25 saves in his second consecutive start.

### Friday, Jan. 26

### (at) Tucson 2, Chicago 1 (OT)

- Chicago fell to Tucson in the third game of their four-game season series
- Illinois native Dakota Mermis scored with seven seconds left in overtime to earn the win.
- Center Brandon Pirri scored Chicago's only goal.
- · Goaltender Kasimir Kaskisuo turned aside 26 shots, including the first 24 he faced.

### Saturday, Jan. 27

### Chicago 4, (at) Tucson 3

- · The Wolves edged the Roadrunners to split the four-game season series.
- Forward Tobias Lindberg netted Chicago's eighth shorthanded goal of the season while Bryce Gervais scored his second goal of the year.
- · Forwards T.J. Tynan and Stefan Matteau scored on a fiveminute power play to break a 2-2 tie.
- Goaltender Kasimir Kaskisuo stopped 25 shots in his fourth consecutive start.

### Friday, Feb. 2

### Chicago beat Milwaukee for its fourth victory in the 12-game season series.

- Forward Stefan Matteau's three consecutive goals were his first professional hat trick.
- · Captain Paul Thompson scored an empty-net tally for Chicago's fourth goal.
- Goaltender Kasimir Kaskisuo made 19 saves in his fifth consecutive start.

- The Wolves roasted the IceHogs for their fourth Illinois Lottery Cup victory of the season.
- Seven players scored: forwards Bryce Gervais, Mackenzie MacEachern, Teemu Pulkkinen, Brett Sterling and Tyler Wong as well as defensemen Jake Bischoff and Kevin Lough.
- · Forward T.J. Tynan collected three assists to become the team's top scorer (9-29-38).
- Veteran Sterling also registered three points (G, 2A) to reach 701 points as a professional.
- Goaltender Kasimir Kaskisuo made 21 saves for his third consecutive victory.

### Friday, Feb. 9

- The Wolves suffered just their fourth regulation loss in two months
- Forward Bryce Gervais scored Chicago's lone goal, his fourth of the season, just 37 seconds into the second period to give the Wolves a 1-0 lead.
- Making his first start since Jan. 17, goaltender Max Lagace made 22 saves in the loss.

# Saturday, Feb. 3

(at) Iowa 4, Chicago 1

(at) Chicago 7, Rockford 4

(at) Chicago 4, Milwaukee 1

### Thursday, Feb. 15

### (at) Chicago 4, Cleveland 3

- Chicago stretched its franchise-record home win streak to 13 games.
- Forwards Tomas Hyka, Mackenzie MacEachern, Teemu Pulkkinen and T.J. Tynan scored.
- Goaltender **Oscar Dansk** made 32 saves in his first game with the Wolves since Oct. 7.

### Saturday, Feb. 17

### San Antonio 2, (at) Chicago 1

- The Wolves' franchise-record home win streak ended at 13 games with a loss to the Rampage.
- Defenseman Griffin Reinhart was Chicago's lone scorer.
- Goaltender Ville Husso made 30 saves en route to victory over his former squad while former Wolves Andrew Agozzino and Samuel Blais teamed up for San Antonio's first goal.
- · Goaltender Kasimir Kaskisuo stopped 20 shots in the loss.

### Sunday, Feb. 18

### (at) Chicago 5, Cleveland 3

- Chicago pushed its win streak to five consecutive games against Cleveland.
- Defenseman Zac Leslie netted his first goal as a member of the Wolves.
- Forwards Beau Bennett, Wade Megan and Brett Sterling and blueliner Kevin Lough also scored.
- Goaltender Oscar Dansk earned his second win in as many starts with a 19-save performance.

### Wednesday, Feb. 21 Chicago 5, (at) Grand Rapids 2

- The Wolves won their fourth consecutive game over the Griffins to take the season series for the first time since the 2011-12 season.
- Rookie Keegan Kolesar netted his first two AHL goals while Chicago's leading scorer, veteran Brandon Pirri, also collected a pair of goals to reach 20 on the season.
- Forward **Beau Bennett** accounted for the Wolves' fifth goal as they converted their first three power plays.
- Goaltender Oscar Dansk made 39 saves to set a season-high for team netminders and earn his third victory in as many starts.

### Saturday, Feb. 24

### (at) Manitoba 2, Chicago 0 out setback against Manitoba

- Chicago suffered its first shutout setback against Manitoba in nine years.
- Wolves goaltender Kasimir Kaskisuo stopped 37 shots, including 19 of 21 in the second period.
- Moose netminder Eric Comrie made 33 saves in the win.
- Forwards Francis Beauvillier and Cam Maclise scored for Manitoba.

### Sunday, Feb. 25

### (at) Chicago 5, Manitoba 2

- The Wolves upended the Moose for the second time this season and the first at Bell MTS Place.
- Forwards Beau Bennett (G, 2A) and Teemu Pulkkinen (2G, A) recorded three-point efforts while T.J. Tynan netted his league-leading fourth short-handed goal.
- Defenseman Zac Leslie accounted for the fifth goal, his second since being acquired by Chicago.
- Goaltender Kasimir Kaskisuo made 36 saves for the win.

### Tuesday, Feb. 27

### (at) Chicago 4, Texas 3 (SO)

- Chicago won its 15th of 16 games on home ice with its first shootout victory of the season.
- The team's top scorer, T.J. Tynan, delivered the winning shootout goal while netminder Oscar Dansk clinched the victory when he stopped former Wolves captain Brent Regner's attempt.
- Center Brandon Pirri scored in regulation and the shootout while Bryce Gervais and Keegan Kolesar accounted for Chicago's other two goals in regulation.
- Dansk made 20 saves during 65 minutes of game action and stopped two of three attempts in the shootout.

### Friday, March 2 Chicago 3, (at) San Antonio 0

- The Wolves shut out the Rampage for their first win of the season series.
- Goaltender Oscar Dansk stopped 28 shots for his first career AHL shutout.
- Forward T.J. Tynan and defensemen Jake Bischoff and Jason Garrison scored the goals.

### Saturday, March 3

### Chicago 4, (at) Texas 1

- Chicago earned its fourth consecutive victory with its second straight win over Texas.
- Center Brandon Pirri netted two goals while Jason Garrison and Stefan Matteau added empty-netters to ensure the victory.
- Goaltender Kasimir Kaskisuo made 24 saves en route to the victory.

### Tuesday, March 6

### Chicago 5, (at) San Antonio 2

- The Wolves upended the Rampage to finish the season series in a tie for the fourth time in five seasons while extending their winning streak at AT&T Center to seven games.
- Center Beau Bennett registered four points (26, 2A) for the second time in his pro career while T.J. Tynan tabbed two assists for the first 50-point season of his career.
- Forward Teemu Pulkkinen also collected two points (G, A), and Jake Bischoff and Tobias Lindberg accounted for Chicago's other two goals.
- Goaltender Oscar Dansk made 29 saves en route to his sixth win in as many starts.

### Friday, March 9

### Chicago 4, (at) Milwaukee 3 ed its win streak to six games, the longest

Manitoba 2, (at) Chicago 1

- Chicago stretched its win streak to six games, the longest active streak in the American Hockey League.
- Captain Paul Thompson collected two goals while defenseman Zac Leslie netted the game-winner with just 1:47 to play.
- Center Wade Megan accounted for the Wolves' fourth goal.
- Goaltender Oscar Dansk made 30 saves en route to his seventh consecutive win.

### Saturday, March 10

- Chicago fell to Manitoba and halted its win streak at six games.
- · Center Brandon Pirri was the lone scorer for Chicago.
- · Goaltender Kasimir Kaskisuo made 20 saves in the loss.

### Sunday, March 11

### Rockford 2, (at) Chicago 1 (OT)

- · Chicago suffered its first home loss to Rockford; it also marked its fourth extra-time setback versus the IceHogs.
- Forward Teemu Pulkkinen was the Wolves' lone scorer.
- Goaltender Oscar Dansk made 37 saves in his first loss since Oct 7

### Saturday, March 17

### Rockford 3, (at) Chicago 2

- · Chicago fell to Rockford in back-to-back games for the first time this season.
- Captains Brandon Pirri and Paul Thompson scored for the Wolves
- Goaltender Oscar Dansk made 33 saves as he suffered his first regulation loss with Chicago.

### Sunday, March 18

### (at) Chicago 7, Iowa 3

- · Chicago avoided a three-game skid in the season series against Iowa.
- Forward Teemu Pulkkinen accounted for two goals and earned three points while Beau Bennett and Zac Leslie collected three assists apiece.
- · Forwards Tomas Hyka, Keegan Kolesar and Stefan Matteau and defenseman Jason Garrison all contributed a goal and assist for two points each.
- Center Tobias Lindberg accounted for the seventh marker.
- In his first appearance since Feb. 9, Max Lagace made 25 saves in the win.

#### Tuesday, March 20 Chicago 3, (at) Cleveland 2 (OT)

- The Wolves extended their series win streak against the Monsters to six games.
- · Center T.J. Tynan netted the game-winner 1:05 into overtime.
- · Forwards Stefan Matteau and Wade Megan accounted for Chicago's regulation goals.
- Goaltender Oscar Dansk made 19 saves for the victory.

### Thursday, March 22

### Chicago 5, (at) Cleveland 1

- Chicago extended its road win streak to seven games to match the longest such stint in the AHL for the season.
- · Captain Paul Thompson netted two goals while Jake Bischoff, Tomas Hyka and Brandon Pirri also scored.
- In just his second game since returning to the Wolves, Max Lagace made a season-high 39 saves for the win.

### Saturday, March 24

### (at) Rockford 5, Chicago 3

- · The Wolves fell to the IceHogs for the third straight Illinois Lottery Cup contest.
- Forward Teemu Pulkkinen netted two goals while Brandon Pirri accounted for the third.
- · Goaltender Max Lagace made 33 saves in his second straight start.

#### Sunday, March 25 (at) Chicago 3, Grand Rapids 2 (SO)

- · Chicago rallied to cap the season series with a shootout victory.
- Forward Teemu Pulkkinen kicked off the rally just 3:32 into the third frame.
- With 31 seconds to play, defenseman Zac Leslie netted the game-tying goal.
- Center Brandon Pirri was the lone scorer in the shootout.
- · Goaltender Oscar Dansk made 30 saves and stopped all three shootout attempts for the win.

### Wednesday, March 28

- · The Wolves beat the Wild for the second time this season at Allstate Arena.
- · Forwards Beau Bennett, Brandon Pirri and captain Paul Thompson scored for Chicago.
- · Goaltender Oscar Dansk made 27 saves in his 10th victory of the season.

### Saturday, March 31

### Texas 2, (at) Chicago 1 (SO)

- · Chicago dropped the season series with Texas for the fifth time in 10 seasons.
- Center Brandon Pirri was the Wolves' lone regulation scorer while Tomas Hyka recorded Chicago's only successful shootout attempt.
- · Center Jake Dowling scored in regulation while Brian Flynn and Travis Morin tallied in the shootout for the Stars victory.
- · Goaltender Oscar Dansk made 24 saves and stopped one attempt in the shootout.

#### Tuesday, April 3 Milwaukee 4, (at) Chicago 3 (SO)

- The Wolves suffered their third extra time and second shootout loss against the Admirals.
- Forwards Teemu Pulkkinen, Brett Sterling and Paul Thompson scored for Chicago.
- · Milwaukee's Trevor Smith was the sole scorer in the shootout to give the Admirals the win.
- Goaltender Oscar Dansk made 30 saves and stopped one of two shootout attempts in the loss.

### Friday, April 6

### (at) Iowa 7, Chicago 3

- Chicago missed a chance to clinch a playoff berth as Iowa scored five goals in the first period.
- Forwards Stefan Matteau, Teemu Pulkkinen and Beau Bennett scored the goals while Brett Sterling handed out two assists.
- Goaltender Max Lagace (17 saves) started and finished the game, but Oscar Dansk (1 save) took the loss as he allowed two goals while playing the final 10 minutes of the first period.

### Saturday, April 7

- (at) Chicago 5, Milwaukee 1 The Wolves defeated the Admirals to clinch the franchise's 19th postseason berth in 24 years.
- Forwards Wade Megan, Brett Sterling and Scooter Vaughan as well as defensemen Jake Bischoff and Jason Garrison scored goals.
- Goaltender Oscar Dansk made 25 saves in the win.

#### Tuesday, April 10 Chicago 4, (at) Milwaukee 3 (SO)

- Chicago scored twice in a five-round shootout to finish 7-2-1-2 versus Milwaukee this season.
- Defenseman Jake Bischoff and forwards Teemu Pulkkinen and Paul Thompson accounted for the Wolves' regulation goals.
- Birthday boy Brandon Pirri and defenseman Philip Holm scored in the shootout
- Goaltender Oscar Dansk made 24 saves through 65 minutes and stopped four of five shootout attempts in the victory.

### (at) Chicago 3, Iowa 1

### Friday, April 13

### Chicago 6, (at) Rockford 4

- The Wolves secured back-to-back Central Division titles with a victory over the IceHogs.
- Forwards Teemu Pulkkinen and T.J. Tynan each netted two goals while Keegan Kolesar and Zac Leslie accounted for Chicago's other two tallies.
- Goaltender Oscar Dansk earned an assist on the gamewinning goal and made 32 saves.

### Saturday, April 14

### (at) Chicago 4, Rockford 3

- Chicago rallied in the third period to claim its second consecutive Illinois Lottery Cup.
- Forward Teemu Pulkkinen led the offense with his second two-goal effort in as many games.
- Veteran Brett Sterling netted his 250th AHL goal, which leads all active scorers, and defenseman Philip Holm registered his first goal in a Wolves sweater.
- Captain Paul Thompson accounted for Chicago's fifth goal and Max Lagace made 37 saves.

### Sunday, April 15 Manitoba 3, (at) Chicago 1

- The Wolves finished their season series with the Moose with a 2-6-0-0 record.
- · Captain Paul Thompson scored Chicago's goal.
- Goaltender Oscar Dansk made 27 saves.

# CENTRAL DIVISION SEMIFINALS

### Saturday, April 21

- Chicago fell to Rockford in Game 1 of the Central Division Semifinals.
- Forward Teemu Pulkkinen scored Chicago's goal and Oscar Dansk made 27 saves in his Calder Cup debut.

### Sunday, April 22

### (at) Rockford 5, Chicago 2

Rockford 2, (at) Chicago 1

- After entering the first intermission with a 2-2 tie, the Wolves allowed two power-play goals in the second period and an empty-net goal in the final minute.
- Center Wade Megan and defenseman Zac Leslie scored for the Wolves.
- Goaltender Oscar Dansk made 24 saves in his second Calder Cup Playoff game.

### Thursday, April 26 Rockford 4, (at) Chicago 3 (30T)

- Defenseman Philip Holm and rookie Keegan Kolesar scored the game's first two goals to give Chicago a 2-0 lead in a do-or-die Game 3 of the Central Division Semifinals
- In the second period, Rockford tallied three consecutive goals to take a 3-2 advantage into the third.
- Early in the third period, Wade Megan netted the game-tying goal for Chicago.
- The IceHogs' Victor Ejdsell ended the longest game in Wolves history with 2:38 to play in the third overtime frame to send Rockford to the Central Division Finals.
- In his 2018 Calder Cup debut, Max Lagace recorded a franchise-record 72 saves while Collin Delia turned aside 52 Chicago shots.

46

05/17/17	Add	Tyler Wong (RW) signed to SPC by Chicago (AHL)
07/25/17	Add	Scooter Vaughan (F) signed to SPC by Chicago (AHL)
07/27/17	Add	Kenney Morrison (D) signed to SPC by Chicago (AHL)
09/20/17	Add	Brock Trotter (C) signed to PTO by Chicago (AHL)
09/24/17	Add	Dmitry Osipov (D) signed to SPC by Chicago (AHL)
09/25/17	Add	Jake Bischoff (D) loaned from Vegas (NHL)
09/25/17	Add	Oscar Dansk (G) loaned from Vegas (NHL)
09/25/17	Add	Max Lagace (G) loaned from Vegas (NHL)
09/25/17	Add	Keegan Kolesar (RW) loaned from Vegas (NHL)
09/26/17	Add	Paul Thompson (RW) loaned from Vegas (NHL)
09/26/17	Add	<b>T.J. Tynan</b> (C) loaned from Vegas (NHL)
09/27/17	Add	Conner Bleackley (C) loaned from St. Louis (NHL)
09/27/17	Add	Mackenzie MacEachern (RW) loaned from St. Louis (NHL)
09/28/17	Add	Beau Bennett (RW) loaned from St. Louis (NHL)
09/28/17	Add	Petteri Lindbohm (D) loaned from St. Louis (NHL)
09/28/17	Add	Stefan Matteau (C) loaned from Vegas (NHL)
10/02/17	Add	Jake Walman (D) loaned from St. Louis (NHL)
10/02/17	Add	Tomas Hyka (RW) loaned from Vegas (NHL)
10/03/17	Add	Teemu Pulkkinen (LW) loaned from Vegas (NHL)
10/03/17	Add	Vadim Shipachyov (F) loaned from Vegas (NHL)
10/03/17	Add	Shea Theodore (D) loaned from Vegas (NHL)
10/03/17	Add	Alex Tuch (RW) loaned from Vegas (NHL)
10/04/17	Add	Jordan Binnington (G) loaned from St. Louis (NHL)
10/04/17	Add	Brandon Pirri (C) loaned from Vegas (NHL)
10/05/17	Add	Brett Sterling (LW) signed to PTO by Chicago (AHL)
10/05/17	Add	Curtis Leonard (D) signed to PTO by Chicago (AHL)
10/06/17	Add	Calvin Pickard (G) loaned from Vegas (NHL)
10/06/17	Delete	Calvin Pickard (G) recalled from loan by Vegas (NHL)
10/06/17	Add	Tobias Lindberg (RW) loaned from Vegas (NHL)
10/09/17	Delete	Curtis Leonard (D) released from PTO by Chicago (AHL)
10/09/17	Delete	Keegan Kolesar (RW) reassigned by Vegas (NHL) to Quad City (ECHL)
10/09/17	Delete	Jordan Binnington (G) reassigned by St. Louis (NHL) to Providence (AHL)
10/10/17	Delete	Conner Bleackley (C) reassigned by St. Louis (NHL) to Tulsa (ECHL)
10/14/17	Delete	Alex Tuch (RW) recalled from loan by Vegas (NHL)
10/14/17	Delete	Max Lagace (G) recalled from loan by Vegas (NHL)
10/14/17	Delete	Vadim Shipachyov (C) recalled from loan by Vegas (NHL)
10/18/17	Add	Keith Aulie (D) signed to PTO by Chicago (AHL)
10/19/17	Add	C.J. Motte (G) signed to PTO by Chicago (AHL)
10/19/17	Add	Keegan Kolesar (RW) reassigned by Vegas (NHL) to Chicago (AHL)
10/19/17	Add	Max Lagace (G) returned on loan from Vegas (NHL)
10/19/17	Delete	Oscar Dansk (G) recalled from loan by Vegas (NHL)
10/19/17	Add	Wade Megan (C) loaned from St. Louis (NHL)
10/22/17	Add	Ivan Barbashev (C) Ioaned from St. Louis (NHL)
10/22/17	Delete	Max Lagace (G) recalled from loan by Vegas (NHL)
10/23/17	Delete	Beau Bennett (RW) recalled from Ioan by St. Louis (NHL)
10/23/17	Add	Kasimir Kaskisuo (G) loaned from Toronto (NHL)
10/24/17	Add	Vadim Shipachyov (F) returned on Ioan by Vegas (NHL)
10/25/17	Delete	Brock Trotter (C) released from PTO by Chicago (AHL)

# 2017-18 Y

D17-18 YEAR II	N REVIEW	PLAYER TRANSACTIONS
10/26/17	Delete	Vadim Shipachyov (C) recalled from loan by Vegas (NHL)
10/26/17	Add	Griffin Reinhart (D) loaned from Vegas (NHL) for conditioning
10/28/17	Add	Jason Garrison (D) loaned from Vegas (NHL)
10/30/17	Delete	Griffin Reinhart (D) recalled from loan by Vegas (NHL)
10/30/17	Add	Griffin Reinhart (D) returned on loan from Vegas (NHL)
10/30/17	Delete	Shea Theodore (D) recalled from loan by Vegas (NHL)
11/01/17	Delete	Dmitry Osipov (D) loaned to Quad City (ECHL)
11/09/17	Delete	Tyler Wong (RW) loaned to Quad City (ECHL)
11/14/17	Add	Beau Bennett (RW) returned on loan by St. Louis (NHL)
11/17/17	Delete	Wade Megan (C) recalled from loan by St. Louis (NHL)
11/19/17	Add	Wade Megan (C) returned on loan by St. Louis (NHL)
11/20/17	Add	Tyler Wong (RW) returned from loan to Quad City (ECHL)
11/21/17	Add	Michael Leighton (G) loaned from Arizona (NHL)
11/21/17	Delete	C.J. Motte (G) released from PTO by Chicago (AHL)
11/26/17	Delete	Keith Aulie (D) released from PTO by Chicago (AHL)
11/27/17	Delete	<b>Stefan Matteau</b> (C) recalled from Joan by Vegas (NHL)

11/20/17	Add	<b>Iyler wong</b> (RW) returned from Ioan to Quad City (ECHL)
11/21/17	Add	Michael Leighton (G) loaned from Arizona (NHL)
11/21/17	Delete	C.J. Motte (G) released from PTO by Chicago (AHL)
11/26/17	Delete	Keith Aulie (D) released from PTO by Chicago (AHL)
11/27/17	Delete	Stefan Matteau (C) recalled from loan by Vegas (NHL)
12/02/17	Add	Dmitry Osipov (D) recalled from loan by Chicago (AHL)
12/05/17	Add	Kevin Lough (D) signed to PTO by Chicago (AHL)
12/06/16	Add	<b>Conner Bleackley</b> (C) reassigned by St. Louis (NHL) to Chicago (AHL)
12/10/17	Add	Ivan Barbashev (C) recalled from loan by St. Louis (NHL)
12/10/17	Add	Max Lagace (G) returned on loan by Vegas (NHL)
12/10/17	Delete	Michael Leighton (G) recalled from loan by Arizona (NHL)
12/13/17	Delete	Kenney Morrison (D) loaned to Quad City (ECHL)
12/13/17	Add	Stefan Matteau (C) returned on Ioan by Vegas (NHL)
12/13/17	Add	Brett Sterling (LW) re-signed to PTO by Chicago (AHL)
12/18/17	Delete	Tomas Hyka (RW) recalled from loan by Vegas (NHL)
12/19/17	Add	Tomas Hyka (RW) returned on loan by Vegas (NHL)
12/30/17	Add	Kenney Morrison (D) recalled from loan by Chicago (AHL)
12/30/17	Delete	Kenney Morrison (D) released from SPC
01/03/18	Delete	Conner Bleackley (C) reassigned by St. Louis (NHL) to Tulsa (ECHL)
01/06/18	Delete	Jake Walman (D) recalled from loan by St. Louis (NHL)
01/08/18	Add	Jake Walman (D) returned on loan by St. Louis (NHL)
01/09/18	Add	Ivan Barbashev (C) returned on loan by St. Louis (NHL)
01/09/18	Add	Vince Dunn (D) loaned from St. Louis (NHL)
01/14/18	Delete	Vince Dunn (D) recalled from loan by St. Louis (NHL)
01/14/18	Delete	Ivan Barbashev (C) recalled from loan by St. Louis (NHL)
01/16/18	Delete	Jason Garrison (D) recalled from loan by Vegas (NHL)
01/17/18	Delete	Keegan Kolesar (RW) reassigned by Vegas (NHL) to Quad City (ECHL)
01/18/18	Delete	Kevin Lough (D) released from PTO by Chicago (AHL)
01/18/18	Add	Kevin Lough (D) signed to SPC by Chicago (AHL)
01/19/18	Add	C.J. Motte (G) signed to PTO by Chicago (AHL)
01/20/18	Add	Jason Garrison (D) returned on loan by Vegas (NHL)
01/24/18	Delete	Jason Garrison (D) recalled from loan by Vegas (NHL)
01/24/18	Add	Oscar Dansk (G) returned on loan by Vegas (NHL)
01/26/18	Add	Jason Garrison (D) returned on loan by Vegas (NHL)
01/27/18	Delete	C.J. Motte (G) released from PTO by Chicago (AHL)
01/29/18	Delete	Jason Garrison (D) recalled from loan by Vegas (NHL)
01/31/18	Delete	Jake Walman (D) reassigned by St. Louis (NHL) to Binghamton (AHL)

01/31/18 02/05/18 02/10/18 02/11/18 02/12/18 02/12/18 02/15/18 02/15/18 02/15/18 02/15/18 02/16/18 02/19/18 02/19/18 02/21/18 02/24/18 02/24/18 02/24/18 02/24/18 02/24/18 02/24/18 02/26/18 02/26/18 02/26/18 02/26/18 02/27/18 02/27/18 03/01/18 03/01/18 03/01/18 03/08/18 03/08/18 03/08/18 03/08/18 03/08/18 03/08/18 03/08/18 03/05/18 03/15/18 03/21/18 03/23/18 03/23/18 04/02/18 04/03/18 04/03/18 04/03/18 04/03/18 04/03/18 04/03/18 04/07/18 04/07/18 04/15/18 04/17/18 04/17/18	Add Add Add Delete Delete Add Add Add Add Add Add Add Add Add Ad	Nolan Valleau (D) signed to PTO by Chicago (AHL) Zac Leslie (D) loaned from Vegas (NHL) Max Lagace (G) recalled from loan by Vegas (NHL) Paul Thompson (RW) recalled from loan by Vegas (NHL) Paul Thompson (RW) returned on loan by Vegas (NHL) Dmitry Osipov (D) returned on loan to Quad City (ECHL) Reid Duke (C) loaned from Vegas (NHL) Brett Sterling (LW) signed to SPC by Chicago (AHL) Stefan Matteau (C) recalled from loan by Vegas (NHL) Tomas Hyka (RW) recalled from loan by Vegas (NHL) Keegan Kolesar (RW) reassigned by Vegas (NHL) to Chicago (AHL) Christian Hilbrich (F) signed to PTO by Chicago (AHL) Stefan Matteau (C) returned on loan by Vegas (NHL) Tomas Hyka (RW) returned on loan by Vegas (NHL) Stefan Matteau (C) returned on loan by Vegas (NHL) Tomas Hyka (RW) returned on loan by Vegas (NHL) Brandon McNally (F) signed to PTO by Chicago (AHL) Max Lagace (G) returned on loan from Vegas (NHL) Philip Holm (D) loaned from Vegas (NHL) Max Lagace (G) recalled from loan by Vegas (NHL) Philip Holm (D) loaned from Vegas (NHL) Tomas Hyka (RW) recalled from loan by Vegas (NHL) Brandon McNally (F) released from PTO Nolan Valleau (D) recalled from loan by Vegas (NHL) Tomas Hyka (RW) recalled from loan by Vegas (NHL) Tomas Hyka (RW) recalled from loan by Vegas (NHL) Tomas Hyka (RW) recalled from loan by Vegas (NHL) Nax Lagace (G) returned on loan by Vegas (NHL) Max Lagace (G) returned on loan by Vegas (NHL) Dimitry Osipov (D) recalled from loan to Quad City (ECHL) Brandon Pirri (C) recalled from loan to Quad City (ECHL) Brandon Pirri (C) returned on loan to Quad City (ECHL) Brandon Pirri (C) returned on loan to Quad City (ECHL) Dmitry Osipov (D) recalled from loan to Quad City (ECHL) Dawson Cook (F) signed to PTO by Chicago (AHL) Dwitry Osipov (D
04/15/18	Delete	Dawson Cook (F) released from PTO by Chicago (AHL)
04/21/18	Add	Etienne Marcoux (G) signed to PTO by Chicago (AHL)

			R	EGULA	R SEAS	SON				
GOALS BY	PERIOD									
		1	2	3	OT	S0	-	TOTAL		RANK
Wolves		67	82	88	4	3		14 (3.21 AV	- /	6th
Opposition		63	66	68	7	4	20	)8 (2.74 A\	/G)	6th
SHOTS BY	PERIOD									
		1	2	3	OT	S0		TOTAL		RANK
Wolves		758	841	714	42	3	2,3	58 (31.03 <i>A</i>	AVG)	8th
Opposition		716	748	707	35	4	2,21	0 (29.08 /	AVG)	10th
POWER PL	AY.				PENALT	( KILLING				
	GF	ADV	PCT	RANK		GA		TSH	PCT	RANK
Overall	62	3334	18.6	11th	Overall	49		295	83.4	12th
Home	32	178	18.0	12th	Home	28		156	82.1	T-20th
Road	30	156	19.2	10th	Road	21		139	84.9	6th
SHORT-HA	NDED SCO	DRING			PENALTY	( MINUTES	5			
10 Short-H	anded Goa	Is Scored (T-	7th)				GP	MIN	AVG	RANK
7 Short-Ha	nded Goal	s Allowed (T-	Bth)		Regular	Season	76	848	11.16	25th

# POSTSEASON

			1	2	3	ОТ	S0		TOTAL		RANK
Wolves			3	1	2	0	0		6 (2.00 AV	G)	T-14th
Opposition			3	6	1	1	0		11 (3.67 AV	G)	12th
SHOTS BY	PERIOD										
			1	2	3	0T	S0		TOTAL		RANK
Wolves			39	25	23	30	0	1	17 (39.00 A	VG)	3rd
Opposition			41	37	22	34	0	13	34 (44.67 A	VG)	16th
POWER PL	AY					PENALT	Y KILLING	i			
	GF	ADV		РСТ	RANK		GA		TSH	PCT	RANK
Overall	2	14		14.3	T-13th	Overall	7		18	61.1	16th
Home	1	9		11.1	14th	Home	4		12	66.7	14th
Road	1	5		20.0	T-7th	Road	3		6	50.0	16th
SHORT-HA	NDED SC	ORING				PENALT	Y MINUTE	s			
0 Short-Ha	nded Goa	Is Scored	l (T-9th	1)				GP	MIN	AVG	RANK
0 Short-Ha						Postseas	on	3	38	12.67	9th

**GOALS BY PERIOD** 

Overall Record:	42-23-7-4	Scoring 0 Goals:	0-2-0-0	vs. Central Division:	32-17-4-3
Home Record:	24-10-2-2	Scoring 1 Goal:	0-7-3-1	vs. Cleveland	7-1-0-0
Road Record:	18-13-5-2	Scoring 2 Goals:	6-7-2-1	vs. Grand Rapids	6-2-0-0
		Scoring 3 Goals:	8-4-1-2	vs. Iowa	4-4-0-0
Overtime Record:	4-7	Scoring 4 Goals:	11-2-0-0	vs. Manitoba	2-6-0-0
Shootout Record:	3-4	Scoring 5 Goals:	10-1-1-0	vs. Milwaukee	7-2-1-2
		Scoring 6 Goals:	5-0-0-0	vs. Rockford	6-2-3-1
Scoring First:	32-7-3-1	Scoring 7 Goals:	2-0-0-0		
Opponent Scoring First:	10-16-4-3			vs. Pacific Division:	10-6-3-1
Leading After 1 Period:	21-3-1-1	Allowing 0 Goals:	4-0-0-0	vs. Bakersfield	2-0-0-0
Leading After 2 Periods:	29-1-2-0	Allowing 1 Goal:	12-0-0-0	vs. Ontario	1-1-0-0
Tied after 1 Period:	14-9-5-1	Allowing 2 Goals:	9-5-3-1	vs. San Antonio	2-2-0-0
Tied after 2 Periods:	8-8-1-3	Allowing 3 Goals:	13-7-2-1	vs. San Diego	1-1-0-0
Trailing after 1 Period:	7-11-1-2	Allowing 4 Goals:	4-3-1-2	vs. Texas	2-1-2-1
Trailing after 2 Periods:	5-14-4-1	Allowing 5 Goals:	0-4-0-0	vs. Tucson	2-1-1-0
Outshooting Opponent:	18-16-4-2	Allowing 6 Goals:	0-3-1-0		
Outshot by Opponent:	22-6-3-2	Allowing 7 Goals:	0-1-0-0	Record By Month:	
Shots Even:	2-1-0-0			October:	3-4-1-0
		First-Half Record:	18-13-5-2	November:	2-6-2-1
1-Goal Games:	17-10-7-4	Home:	12-6-1-0	December:	9-2-2-1
2-Goal Games:	9-8-0-0	Road:	6-7-4-2	January:	8-3-1-0
3-Goal Games:	11-4-0-0			February:	7-3-0-0
4-Goal Games	4-1-0-0	Second-Half Record:	24-10-2-2	March:	9-3-1-1
5-Goal Games:	1-0-0-0	Home:	12-4-1-2	April:	4-2-0-1
6-Goal Games:	0-0-0-0	Road:	12-6-1-0		

# **REGULAR SEASON**

# POSTSEASON

### **Overall Record:**

Home Record: Road Record: Scoring First: Opponent Scoring First: Leading After 1 Period: Leading After 2 Periods: Tied after 1 Period: Trailing after 2 Periods: Trailing after 2 Periods: Outshooting Opponent: Outshot by Opponent: Shots Even:

0-1

0-3

0-2

0-1

0-0

	0-3	1-Goal Games:	0-2	Allowing 1 Goal:	0-0
	0-2	2-Goal Games:	0-0	Allowing 2 Goals:	0-1
	0-1	3-Goal Games:	0-1	Allowing 3 Goals:	0-0
		4-Goal Games	0-0	Allowing 4 Goals:	0-1
	0-2			Allowing 5 Goals:	0-1
First:	0-1	Scoring 1 Goal:	0-1		
riod:	0-1	Scoring 2 Goals:	0-1		
eriods:	0-0	Scoring 3 Goals:	0-1		
:	0-1				
ls:	0-0				

# **WESTERN CONFERENCE**

	HOME ROAD													
CENTRAL	GP	W	L	0TL	SOL	PTS	PCT	GF	GA	PIM	W-L-OTL-SOL	W-L-OTL-SOL		
Chicago	76	42	23	7	4	95	.625	244	208	848	24-10-2-2	18-13-5-2		
Grand Rapids	76	42	25	2	7	93	.612	237	210	914	20-15-1-2	22-10-1-5		
Manitoba	76	42	26	4	4	92	.605	253	198	1,120	17-17-2-2	25-9-2-2		
Rockford	76	40	28	4	4	88	.579	239	234	785	22-13-2-1	18-15-2-3		
lowa	76	33	27	10	6	82	.539	232	246	846	18-15-3-2	15-12-7-4		
Milwaukee	76	38	32	4	2	82	.539	216	235	948	19-15-2-2	19-17-2-0		
Cleveland	76	25	41	7	3	60	.395	190	258	994	14-20-4-0	11-21-3-3		
											HOME	ROAD		
PACIFIC	GP	W	L	OTL	SOL	PTS	РСТ	GF	GA	PIM	HOME W-L-OTL-SOL	ROAD W-L-OTL-SOL		
<b>PACIFIC</b> Tucson	<b>GP</b> 68	<b>W</b> 42	<b>L</b> 20	<b>0TL</b> 5	<b>SOL</b>	<b>PTS</b> 90	<b>PCT</b> .662	<b>GF</b> 214	<b>GA</b> 173	<b>PIM</b> 815				
			-	• • • •	<b>SOL</b> 1 6						W-L-OTL-SOL	W-L-OTL-SOL		
Tucson	68	42	20	5	1	90	.662	214	173	815	W-L-OTL-SOL 18-13-3-0	<b>W-L-OTL-SOL</b> 24-7-2-1		
Tucson Texas	68 76	42 38	20 24	5 8	1 6	90 90	.662 .592	214 223	173 231	815 912	<b>W-L-OTL-SOL</b> 18-13-3-0 21-10-4-3	<b>W-L-OTL-SOL</b> 24-7-2-1 17-14-4-3		
Tucson Texas Ontario	68 76 68	42 38 36	20 24 25	5 8 4	1 6 3	90 90 79	.662 .592 .581	214 223 200	173 231 194	815 912 949	<b>W-L-OTL-SOL</b> 18-13-3-0 21-10-4-3 21-11-1-1	<b>W-L-OTL-SOL</b> 24-7-2-1 17-14-4-3 15-14-3-2		
Tucson Texas Ontario San Jose	68 76 68 68	42 38 36 34	20 24 25 26	5 8 4 4	1 6 3	90 90 79 76	.662 .592 .581 .559	214 223 200 186	173 231 194 198	815 912 949 854	<b>W-L-OTL-SOL</b> 18-13-3-0 21-10-4-3 21-11-1-1 20-12-1-1	<b>W-L-OTL-SOL</b> 24-7-2-1 17-14-4-3 15-14-3-2 14-14-3-3		
Tucson Texas Ontario San Jose San Diego	68 76 68 68 68	42 38 36 34 36	20 24 25 26 28	5 8 4 4 3	1 6 3 4 1	90 90 79 76 76	.662 .592 .581 .559 .559	214 223 200 186 202	173 231 194 198 197	815 912 949 854 1,075	<b>W-L-OTL-SOL</b> 18-13-3-0 21-10-4-3 21-11-1-1 20-12-1-1 20-13-1-0	W-L-OTL-SOL 24-7-2-1 17-14-4-3 15-14-3-2 14-14-3-3 16-15-2-1		

# EASTERN CONFERENCE

											HOME	ROAD
ATLANTIC	GP	W	L	0TL	SOL	PTS	РСТ	GF	GA	PIM	W-L-OTL-SOL	W-L-OTL-SOL
Lehigh Valley	76	47	19	5	5	104	.684	260	218	840	27-6-3-2	20-13-2-3
W-B/Scranton	76	45	22	6	3	99	.651	252	223	1,161	26-10-1-1	19-12-5-2
Charlotte	76	46	26	1	3	96	.632	262	212	902	26-11-0-1	20-15-1-2
Providence	76	45	26	3	2	95	.625	231	187	923	25-12-0-1	20-14-3-1
Bridgeport	76	36	32	5	3	80	.526	206	214	1,115	20-15-1-2	16-17-4-1
Hartford	76	34	33	6	3	77	.507	208	252	877	19-16-3-0	15-17-3-3
Springfield	76	32	37	5	2	71	.467	210	233	1,088	19-15-3-1	13-22-2-1
Hershey	76	30	37	4	5	69	.454	201	249	1,073	17-14-4-3	13-23-0-2
											HOME	ROAD
NORTH	GP	W	L	0TL	SOL	PTS	PCT	GF	GA	PIM	W-L-OTL-SOL	W-L-OTL-SOL
Toronto	76	54	18	2	2	112	.737	254	170	808	25-13-1-0	30-5-1-2
Syracuse	76	46	22	3	5	100	.658	234	189	1,225	24-11-2-1	22-11-1-4
Rochester	76	37	22	11	6	91	.599	234	221	828	18-14-3-3	19-8-8-3
Rochester Utica	76 76	37 38	22 26	11 8	6 4	91 88	.599 .579	234 211	221 216	828 1,164	18-14-3-3 17-14-4-3	19-8-8-3 21-12-4-1
		0.			-							
Utica	76	38	26	8	4	88	.579	211	216	1,164	17-14-4-3	21-12-4-1
Utica Binghamton	76 76	38 25	26 38	8 9	4 4	88 63	.579 .414	211 193	216 247	1,164 1,066	17-14-4-3 13-19-4-2	21-12-4-1 12-19-5-2

POINTS	TEAM	GP	G	Α	PTS	GOALS	TEAM	GP	G
Chris Terry	LAV	62	32	39	71	Valentin Zykov	CHA	63	33
Phil Varone	LV	74	23	47	70	Chris Terry	LAV	62	32
Austin Czarnik	PRO	64	25	44	69	Daniel Sprong*	WBS	65	32
Mason Appleton*	MB	76	22	44	66	Eric Tangradi	GR	74	31
Daniel Sprong*	WBS	65	32	33	65	Nick Lappen	BNG	65	31
Teemu Pulkkinen	CHI	75	29	36	65	Greg Carey	LV	72	31
Ben Street	GR	73	21	44	65				
Eric Tangradi	GR	74	31	33	64	ASSISTS	TEAM	GP	Α
Cal O'Reilly	IA	75	15	49	64	Travis Morin	TEX	75	51
Curtis Valk	SPR	73	20	42	62	Cal O'Reilly	IA	75	49
						Matt Taormina	LAV	63	48
POWER-PLAY GOALS	TEAM		GP		PPG	Phil Varone	LV	74	47
Valentin Zykov	CHA		63		17	Beau Bennett	CHI	60	45
Curtis McKenzie	TEX		51		14	Carter Camper	TUC	68	45
Chris Terry	LAV		62		14	T.J. Tynan	CHI	70	45
Austin Czarnik	PRO		64		13				
Brandon Pirri	CHI		57		12	PLUS/MINUS	TEAM	GP	+/-
Matthew Ford	GR		72		12	Philip Samuelsson	CHA	76	44
Teemu Pulkkinen	CHI		75		12	Martin Marincin	TOR	52	35
						Roland McKeown	CHA	65	34
SHORT-HANDED GOALS	TEAM		GP		SHG	Mat Bodie	SYR	74	32
Anthony Grego	SPR		75		6	several tied at			30
T.J. Tynan	CHI		70		5				
several tied at					4	SHOTS	TEAM	GP	SHOTS
						Anthony Greco	SPR	75	252
GAME-WINNING GOALS	TEAM		GP		GWG	Eric Tangradi	GR	74	237
Warren Foegele	CHA		73		9	Chris Terry	LAV	62	217
Ben Smith	TOR		73		8	Daniel Sprong*	WBS	65	214
several tied at					7	Teemu Pulkkinen	СНІ	75	212
PENALTY MINUTES	TEAM		GP		PIM				
Alex Gallant	SYR		38		194			* de	notes rookie
Brandon Lemieux	MB		51		170				
Tyler Lewington	HER		71		149				
Andrew Nielsen	TOR		65		143				
Garrett Wilson	WBS		69		139				

#### 2017-18 YEAR IN REVIEW AHL REGULAR-SEASON GOALTENDING LEADERS

GOALTENDER	TEAM	GP	MIN	GAA	W	L	OT/SOL	<b>S</b> 0	GA	SVS	SV%
Garret Sparks	TOR	43	2,507	1.79	31	9	2	6	75	1,106	.936
Jordan Binnington	PRO	28	1,606	2.05	17	9	1	1	55	689	.926
Michael Hutchinson	MB	26	1,561	2.08	17	5	4	2	54	777	.935
Eddie Pasquale	SYR	31	1,782	2.19	16	6	7	2	65	777	.923
Adin Hill	TUC	36	1,950	2.28	19	11	4	5	74	789	.914
Harri Sateri	SPR	29	1,670	2.30	14	9	3	4	64	814	.927
Calvin Pickard	TOR	33	1,923	2.31	21	9	2	1	74	827	.918
Connor Ingram*	SYR	35	1,983	2.33	20	11	2	4	77	814	.914
Kasimir Kaskisuo*	CHI	29	1,673	2.33	14	13	2	2	65	707	.916
Antoine Bibeau	SJ	43	2,406	2.37	23	14	4	5	95	1,078	.919
Christopher Gibson	BRI	37	2,131	2.42	19	14	3	4	86	833	.906
Ville Husso*	SA	38	2,130	2.44	15	14	5	4	86	1,016	.922
Thatcher Demko	UTI	46	2,781	2.44	25	13	7	1	113	1,340	.922
Linus Ullmark	RCH	44	2,579	2.44	21	12	10	2	105	1,242	.922
Jared Coreau	GR	38	2,214	2.52	21	10	5	2	93	979	.913
Zane McIntyre	PRO	47	2,734	2.52	26	15	4	7	115	1,223	.914
Jon Gillies	STK	39	2,231	2.53	17	16	5	4	94	1,036	.917
Alex Nedeljkovic	CHA	49	2,726	2.55	31	12	3	5	116	1,075	.903
Cal Petersen*	ONT	41	2,330	2.58	23	14	2	4	100	1,010	.910
Eric Comrie	MB	34	2,025	2.58	18	13	3	2	87	947	.916

WINS	TEAM	W	LOSSES	TEA	М		L
Garret Sparks	TOR	31	Samuel Montembeault	SPF	{		23
Alex Nedeljkovic	СНА	31	Matiss Kivlenieks	CLE			21
Anders Lindback	MIL	31	Anders Lindback	MIL			20
Zane McIntyre	PRO	26	Charlie Lindgren	LAV	1		19
Thatcher Demko	UTI	25	Niklas Svedberg	IA			18
MINUTES	TEAM	MIN	SHUTOUTS	TEA	М		S0
Anders Lindback	MIL	3,383	Zane McIntyre	PRC	)		7
Thatcher Demko	UTI	2,781	Garret Sparks	TOF	{		6
Zane McIntyre	PRO	2,734	several tied at				5
Alex Nedeljkovic	СНА	2,726					
Landon Bow*	TEX	2,685	SAVE PERCENTAGE	TEAM	GA	SVS	SV%
			Garret Sparks	TOR	75	1,106	.936
SAVES	TEAM	SVS	Michael Hutchinson	MB	54	777	.935
Anders Lineback	MIL	1,577	Harri Sateri	SPR	64	814	.927
Thatcher Demko	UTI	1,340	Jordan Binnington	PRO	55	689	.926
Linus Ullmark	RCH	1,242	Eddie Pasquale	SYR	65	777	.923
Zane McIntyre	PRO	1,223					
Landon Bow*	TEX	1,194	SHOOTOUT PERCENTAG	E TEAM	SVS	SOA	SV%
			Filip Gustavsson*	BEL	5	5	1.000
SHOOTOUT WINS	TEAM	SHOW	Adam Werner	SA	5	5	1.000
Anders Lindback	MIL	10	Jeff Glass	RFD	11	12	.917
Thatcher Demko	UTI	5	Casey DeSmith	WBS	10	11	.909
Spencer Martin	SA	4	Marek Mazanec	HFD	8	9	.889
Alexandar Georgiev	HFD	4					
Several tied at		3					

\* denotes rookie (statistics based on 1,440 or more minutes)

### AHL POSTSEASON SCORING LEADERS

POINTS	TEAM	GP	G	A	PTS	GOALS	TEAM	GP	G
Andreas Johnsson	TOR	16	10	14	24	Curtis McKenzie	TEX	22	11
Curtis McKenzie	TEX	22	11	9	20	Andreas Johnsson	TOR	16	10
Chris DiDomenico	RFD	13	7	11	18	Sheldon Dries*	TEX	22	10
Trevor Moore	TOR	20	6	11	17	Carl Grundstrom*	TOR	20	8
Justin Dowling	TEX	22	4	13	17	several tied at			7
Ben Smith	TOR	20	7	9	16				
Chris Mueller	TOR	20	4	12	16	ASSISTS	TEAM	GP	Α
Travis Morin	TEX	22	7	8	15	Andreas Johnsson	TOR	16	14
Brian Flynn	TEX	22	6	9	15	Adam Clendening	RFD	13	13
Carl Grundstrom*	TOR	20	8	6	14	Justin Dowling	TEX	22	13
Adam Clendening	RFD	13	1	13	14	Chris Mueller	TOR	20	12
Cody Franson	RFD	13	6	7	13	several tied at			11
Miro Aaltonen	TOR	20	4	9	13				
Victor Ejdsell*	RFD	13	7	5	12	PENALTY MINUTES	TEAM	GP	PIM
Dmytro Timashov	TOR	20	6	6	12	Patrice Cormier	MB	9	38
Roope Hintz*	TEX	22	4	8	12	Cole Bardreau	LV	13	34
Calle Rosen*	TOR	16	5	6	11	Andreas Martinsen	RFD	13	32
Brent Regner	TEX	22	1	10	11	Emerson Clark	SJ	4	31
several tied at					10	Sheldon Dries*	TEX	22	30
POWER-PLAY GOALS	TEAM		GP		PPG	SHORT-HANDED GOALS	TEAM	GP	SHG
Curtis McKenzie	TEX		22		5	several tied at			1
Cody Franson	RFD		13		4				
Dmytro Timashov	TOR		20		4	PLUS/MINUS	TEAM	GP	+/-
several tied at					3	Vincent LoVerde	TOR	20	19
						Andreas Johnsson	TOR	16	13
GAME-WINNING GOALS	TEAM		GP		GWG	Carl Grundstrom*	TOR	20	12
Victor Ejdsell*	RFD		13		4	Miro Aaltonen	TOR	20	9
Curtis McKenzie	TEX		22		4	several tied at			8
Carl Grundstrom*	TOR		20		3				
several tied at					2	SHOTS	TEAM	GP	SHOTS
						Justin Dowling	TEX	22	60
						Sheldon Dries*	TEX	22	57
						Colin Greening	TOR	20	56
						Curtis McKenzie	TEX	22	55

Trevor Moore

\* denotes rookie

52

20


TOR

#### 2017-18 YEAR IN REVIEW AHL POSTSEASON GOALTENDING LEADERS

GOALIE	TEAM	GP	MIN	GAA	w	L	S0	GA	SVS	SV%
Calvin Pickard	TOR	3	119:48	1.00	1	0	0	2	43	.956
Jeff Glass	RFD	3	202:07	1.48	2	1	0	5	106	.955
Jared Coreau	GR	3	156:24	1.92	1	2	1	5	61	.924
Alex Lyon	LV	11	757:59	1.98	6	5	0	25	424	.944
Max Lagace	CHI	1	117:22	2.04	0	1	0	4	72	.947
Zane McIntyre	PRO	2	117:04	2.05	0	2	0	4	34	.895
Alex Nedeljkovic	CHA	8	540:44	2.11	4	4	1	19	215	.919
Adin Hill	TUC	9	566:04	2.12	4	5	2	20	238	.922
Garret Sparks	TOR	19	1134:30	2.22	14	5	2	42	455	.915
Collin Delia*	RFD	10	666:42	2.34	7	3	0	26	314	.924
Cal Petersen*	ONT	4	277:01	2.38	1	3	0	11	118	.915
Mike McKenna	TEX	22	1371:00	2.41	14	8	2	55	697	.927
Thatcher Demko	UTI	5	312:23	2.69	2	3	0	14	177	.927
Tom McCollum	GR	3	140:00	3.00	1	1	0	7	57	.891
Connor Ingram*	SYR	4	273:32	3.07	1	3	0	14	132	.904
Oscar Dansk*	CHI	2	116:55	3.08	0	2	0	6	51	.895
Eric Comrie	MB	9	510:00	3.18	3	6	0	27	265	.908
Tristan Jarry	WBS	3	181:04	3.31	0	3	0	10	84	.894
Antoine Bibeau	SJ	4	212:10	3.68	1	3	0	13	83	.865
Eddie Pasquale	SYR	3	175:51	4.09	2	1	0	12	63	.840

WINS	TEAM	W	LOSSES	TEA	M		L		
Garret Sparks	TOR	14	14 Mike McKenna TEX						
Mike McKenna	TEX	14	14 Eric Comrie MB						
Collin Delia*	RFD	7	5						
Alex Lyon	LV	6	5						
several tied at		4	4 Adin Hill TUC						
MINUTES	TEAM	MIN	MIN SHUTOUTS TEAM						
Mike McKenna	TEX	1371:00	Adin Hill	TU	С	2			
Garret Sparks	TOR	1134:20	Garret Sparks	TO	R		2		
Alex Lyon	LV	757:59	Mike McKenna	TE	Х		2		
Collin Delia*	RFD	666:42	Jared Coreau	GI		1			
Adin Hill	TUC	566:04	Alex Nedeljkovic	СН	A		1		
SAVES	TEAM	SVS	SAVE PERCENTAGE	TEAM	GA	svs	SV%		
Mike McKenna	TEX	697	Calvin Pickard	TOR	2	43	.956		
Garret Sparks	TOR	455	Jeff Glass	RFD	5	106	.955		
Alex Lyon	LV	424	Max Lagace	CHI	4	72	.947		
Collin Delia*	RFD	314	Alex Lyon	LV	25	424	.944		
Eric Comrie	MB	265	several tied at				.927		

\* denotes rookie (statistics based on 60 or more minutes)



# **STREAKS**

WINS 12 games (Feb. 25 to March 17, 2000) WINS AT HOME

13 games (Dec. 6, 2017 to Feb. 15, 2018)

WINS ON ROAD 9 games (Feb. 25 to March 30, 2000) WINS VS. SINGLE TEAM

10 games (twice) most recent: vs. San Antonio Rampage (March 31, 2004 to Jan. 8, 2005)

WINS VS. SINGLE TEAM AT HOME 10 games vs. San Antonio Rampage (Dec. 14. 2005 to Oct. 26. 2007)

WINS VS. SINGLE TEAM ON ROAD 12 games at Iowa Wild

(April 11, 2014 to April 15, 2016) LOSSES

9 games (Nov. 13-29, 1995) LOSSES AT HOME

11 games (Nov. 24, 2000 to Jan. 7, 2001) LOSSES ON ROAD

8 games (twice) most recent: Dec. 15, 2015 to Jan. 12, 2016

CONSECUTIVE SHUTOUTS 2 (four times) most recent: March 11-15, 2017 (Jordan Binnington) CONSECUTIVE SHUTOUTS AGAINST

CONSECUTIVE GAMES WITHOUT BEING SHUT OUT 87 (Dec. 11, 2003 to Dec. 31, 2004) CONSECUTIVE GAMES WITHOUT SHUTTING OUT OPPONENT 75 (April 2, 2010 to March 19, 2011) CONSECUTIVE GAMES SCORING A POWER-PLAY GOAL 13 (Dec. 9, 2006 to Jan. 5, 2007) CONSECUTIVE GAMES WITHOUT ALLOWING A POWER-PLAY GOAL

6 (five times) most recent: Jan. 17 to Feb. 2, 2018

# SEASON – MOST

GOALS 331 (2006-07) ASSISTS 562 (2006-07) POINTS 893 (2006-07) PENALTY MINUTES 2,423 (1995-96)

### **SEASON** — **MOST (CONTINUED)** GOALS AT HOME

159 (1998-99) GOALS ON ROAD 186 (2006-07) GOALS AGAINST 310 (1995-96) **GOALS AGAINST AT HOME** 144 (1995-96) **GOALS AGAINST ON ROAD** 169 (1994-95) WINS 55 (1997-98) WINS AT HOME 29 (four times) (1997-98, 1998-99, 2007-08, 2009-10) WINS ON ROAD 27 (twice) (1999-2000, 2006-07) LOSSES 37 (2008-09) LOSSES AT HOME 17 (twice) (2005-06, 2006-07) LOSSES ON ROAD 22 (2008-09) **OVERTIME WINS** 11 (2002-03) OVERTIME WINS AT HOME 8 (2002-03) OVERTIME WINS ON ROAD 8 (2015-16) **OVERTIME LOSSES** 8 (2016-17) **OVERTIME LOSSES AT HOME** 3 (four times) (2001-02, 2013-14, 2014-15, 2016-17) **OVERTIME LOSSES ON ROAD** 5 (twice) (2016-17, 2017-18) SHOOTOUT WINS 17 (1999-2000) SHOOTOUT WINS AT HOME 5 (five times) (1995-96, 1997-98, 1999-2000, 2009-10, 2013-14) SHOOTOUT WINS ON ROAD 12 (1999-2000) SHOOTOUT LOSSES 14 (1994-95) SHOOTOUT LOSSES AT HOME 8 (1994-95) SHOOTOUT LOSSES ON ROAD 7 (1998-99) MINOR PENALTIES 674 (2005-06)

### **SEASON** — **MOST (CONTINUED)** Major penalties

123 (1994-95) MISCONDUCTS 37 (1998-99) GAME MISCONDUCTS 25 (1995-96) **GROSS MISCONDUCTS** 3 (twice) (2002-03, 2005-06) MATCH PENALTIES 3 (2003-04) **POWER-PLAY GOALS** 112 (2006-07) **POWER-PLAY GOALS AT HOME** 59 (2007-08) POWER-PLAY GOALS ON ROAD 59 (2006-07) **POWER-PLAY GOALS VS. ONE TEAM** 22 vs. Rockford IceHoas (2007-08) **POWER-PLAY GOALS AGAINST** 106 (2005-06) SHORT-HANDED GOALS 22 (2005-06) SHORT-HANDED GOALS AGAINST 25 (1995-96) SHUTOUTS 9 (1999-2000) SHUTOUTS AT HOME 6 (1999-2000) SHUTOUTS ON ROAD 5 (twice) (2009-10, 2012-13) SHUTOUTS AGAINST 8 (2014-15) SHUTOUTS AGAINST AT HOME 6 (2014-15) SHUTOUTS AGAINST ON ROAD 4 (2001-02) POINTS IN STANDINGS 114 (1999-2000) POINTS IN STANDINGS AT HOME 63 (1998-99) POINTS IN STANDINGS ON ROAD 59 (2006-07)

# SEASON - FEWEST

GOALS 194 (2015-16) ASSISTS 336 (2015-16)

### **SEASON** — **FEWEST (CONTINUED)** Points

530 (2015-16) PENALTY MINUTES 848 (2017-18) **GOALS AT HOME** 87 (2014-15) GOALS ON ROAD 90 (2015-16) GOALS AGAINST 191 (2013-14) GOALS AGAINST AT HOME 86 (2003-04) **GOALS AGAINST ON ROAD** 94 (2014-15) WINS 33 (2015-16) WINS AT HOME 19 (five times) (1994-95, 2001-02, 2006-07, 2010-11, 2014-15) WINS ON ROAD 13 (2015-16) LOSSES 19 (2016-17) LOSSES AT HOME 7 (three times) (1998-99, 2004-05, 2016-17) LOSSES ON ROAD 8 (2006-07) POWER-PLAY GOALS 43 (2013-14) **POWER-PLAY GOALS AGAINST** 44 (2011-12) SHORT-HANDED GOALS 4 (2015-16) SHORT-HANDED GOALS AGAINST 4 (2016-17) SHUTOUTS 1 (twice) (1995-96, 2010-11) SHUTOUTS AT HOME 0 (1994-95) SHUTOUTS ON ROAD 0 (three times) (1995-96, 2010-11, 2015-16) POINTS IN STANDINGS 74 (2015-16) POINTS IN STANDINGS AT HOME 42 (four times) (2001-02, 2006-07, 2014-15, 2015-16) POINTS IN STANDINGS ON ROAD 32 (2015-16)

# GAME – MOST

GOALS 11 vs. Peoria Rivermen (Dec. 30, 2005)

ASSISTS 17 (three times) most recent: at Peoria Rivermen (Nov. 4, 2006)

POINTS 28 vs. Peoria Rivermen (Dec. 30, 2005)

GOALS AT HOME 11 vs. Peoria Rivermen (Dec. 30, 2005)

**GOALS ON ROAD** 10 (twice) most recent: at Iowa Stars (Dec. 15, 2007)

GOALS AGAINST 13 at Las Vegas Thunder

(March 15, 1996) GOALS AGAINST AT HOME

10 vs. Grand Rapids Griffins (Nov. 27, 2010)

GOALS AGAINST ON ROAD 13 at Las Vegas Thunder

(March 15, 1996) GOALS, BOTH TEAMS 19 at Las Vegas Thunder (Chicago 6, Las Vegas 13) (March 15, 1996)

**PENALTY MINUTES** 123 at Peoria Rivermen (Oct 9 1994)

PENALTY MINUTES AGAINST 144 vs. Cleveland Barons (Jan. 12, 2002)

PENALTY MINUTES, BOTH TEAMS 198 vs. Cleveland Barons

(Jan. 12, 2002) PENALTIES

27 vs. Rockford IceHogs (April 12, 2008)

PENALTIES, BOTH TEAMS 49 vs. Rockford IceHogs (Chicago 27, Rockford 22) (April 12, 2008)

**POWER-PLAY GOALS** 8 vs. Kansas City Blades (March 24, 1996)

(Oct. 21, 1995)

POWER-PLAY GOALS AGAINST 5 (four times) most recent: at Texas Stars (Nov. 16, 2010) POWER-PLAY ATTEMPTS 17 at Cleveland Lumberjacks GAME - MOST (CONTINUED) SHORT-HANDED GOALS 2 (17 times) most recent: vs. Iowa Wild (Dec. 16, 2017) SHORT-HANDED GOALS AGAINST 3 (three times) most recent: at Lake Erie (Feb. 11, 2016) PENALTY KILL ATTEMPTS 14 (twice) most recent: at Iowa Stars (Dec. 16, 2005) SHOTS 60 vs. San Antonio Rampage (Dec. 2, 2006) SHOTS AGAINST 58 at Rockford IceHogs (April 12, 2013) SHOOTOUT ROUNDS 13 (two times) most recent: at Fort Wayne Komets (Nov. 9, 1996) **DECISIVE WIN** 8 goals (four times) most recent: 10-2 at Iowa Stars (Dec. 15, 2007) DECISIVE WIN AT HOME 8 goals (twice) most recent: 9-1 vs. Omaha Ak-Sar-Ben Knights (Dec. 15, 2006) DECISIVE WIN ON ROAD 8 goals (twice) most recent: 10-2 at Iowa Stars (Dec. 15, 2007) DECISIVE SHUTOUT WIN 8 goals (twice) most recent: 8-0 at Houston Aeros (Feb. 18, 2007) DECISIVE LOSS 7 goals (eight times) most recent: 8-1 at Milwaukee Admirals (April 9, 2010) DECISIVE LOSS AT HOME 7 goals vs. Detroit Vipers (8-1, Feb. 15, 1997) DECISIVE LOSS ON ROAD 7 goals (seven times) most recent: 8-1 at Milwaukee Admirals (April 9, 2010) DECISIVE SHUTOUT LOSS 7 goals at Fort Wayne Komets (7-0, April 2, 1995)

### **GAME – FEWEST** PENALTY MINUTES

0 (four times) most recent: at Hamilton Bulldogs (April 2, 2015) **PENALTY MINUTES AGAINST** 0 vs. Oklahoma City Barons (Feb. 13, 2015) **PENALTY MINUTES, BOTH TEAMS** 2 (six times) most recent: at Hamilton Bulldogs (April 2, 2015)

# **GAME** – **FEWEST** (CONTINUED)

13 vs. Abbotsford Heat (Oct. 20, 2010) **SHOTS AGAINST** 15 (seven times) most recent: vs. Charlotte Checkers (Oct. 11, 2014)

# GAME – FASTEST

OPENING GOAL 0:09 (twice) most recent: Tim Miller vs. Peoria Rivermen (March 11, 2011)

### OPENING GOAL AGAINST

0:15 Greg Pankewicz vs. Manitoba Moose (Jan. 7, 1998)

### OPENING GOAL, PERIOD

0:07 Steve Maltais, second period vs. Utah Grizzlies (Oct. 6, 2001)

### TIME BETWEEN TWO GOALS 0:06 Joe Motzko, Colin Stuart vs. Rockford IceHogs

U:06 Joe Motzko, Colin Stuart vs. Rockford IceHogs (Dec. 6, 2008)

### TIME BETWEEN TWO GOALS AGAINST

0:07 (twice) most recent: Mikko Koivu, Marius Holtet vs. Houston Aeros (Feb. 12, 2005)

### THREE GOALS FOR

0:59, Steve Maltais, Scott Pearson, Doug Barrault vs. Quebec Rafales (March 15, 1998)

### THREE GOALS AGAINST 1:01 Manny Malhotra, Nick Moutrey, Trent Vogelhuber at Lake Erie Monsters (Feb. 11, 2016)

### PERIOD – MOST goals

6 (four times) most recent: first period vs. Houston Aeros (Feb. 20, 2010)

GOALS AGAINST 7 second period vs. Grand Rapids Griffins (Nov. 27, 2010)

### GOALS, BOTH TEAMS 10 second period vs. Grand Rapids Griffins (Nov. 27, 2010)

PENALTY MINUTES 91 third period vs. Rockford IceHogs (April 12, 2008) PENALTY MINUTES AGAINST 112 third period vs. Cleveland Barons (Jan. 12, 2002)

# PERIOD – MOST (CONTINUED)

PENALTY MINUTES, BOTH TEAMS 160 third period vs. Rockford IceHogs (April 12, 2008) **POWER-PLAY GOALS** 4 (twice) most recent: second period vs. Peoria Rivermen (Dec. 30, 2006) **POWER-PLAY GOALS AGAINST** 5 second period at Texas Stars (Nov. 16, 2010) SHORT-HANDED GOALS 2 (seven times) most recent: first period vs. Iowa Wild (Dec. 16, 2017) SHORT-HANDED GOALS AGAINST 3 third period at Lake Erie Monsters (Feb. 11, 2016) SHOTS 27 second period at Manitoba Moose (Dec. 19, 1997) SHOTS AGAINST 29 second period vs. Kansas City Blades (March 24, 1996)

### **PERIOD** — **FEWEST** Shots

0 (three times) most recent: third period vs. Manitoba Moose (March 12, 2005) SHOTS AGAINST

0 third period at Peoria Rivermen (Nov. 18, 2005)

2018-19 MEDIA GUIDE | RECORDS AND HISTORY

# WOLVES CAREER

GOALS 454 Steve Maltais ASSISTS 497 Steve Maltais POINTS 951 Steve Maltais PENALTY MINUTES 1,061 Steve Maltais HAT TRICKS 18 Steve Maltais **POWER-PLAY GOALS** 195 Steve Maltais SHORT-HANDED GOALS 21 Derek MacKenzie GAME-WINNING GOALS 67 Steve Maltais

# STREAKS

9 games (13 goals) Brett Sterling (Dec. 12-29, 2006) ASSISTS 14 games (23 assists) Darren Haydar (Nov. 4 to Dec. 8, 2006) POINTS 39 games (24-55-79) Darren Haydar (Oct. 7, 2006 to Jan. 6, 2007) CONSECUTIVE STARTS BY A GOALTENDER 18 Jordan Binnington (Jan. 17 to March 1, 2015) LONGEST SHUTOUT STREAK BY A GOALTENDER (MINUTES) 173:57 Matt Climie (Jan. 11-16, 2013) WINNING STREAK BY A GOALTENDER 16 Wendell Young (Nov. 15, 1997 to Jan. 7, 1998)

# SEASON – MOST

GOALS 60 Steve Maltais (1996-97) ASSISTS 91 Rob Brown (1995-96) POINTS 143 Rob Brown (1995-96) PENALTY MINUTES 390 Kevin MacDonald (1994-95) HAT TRICKS 5 Steve Maltais (1995-96)

# SEASON – MOST (CONTINUED)

**GOALS, CENTER** 39 Jason Krog (2007-08) GOALS, LEFT WING 60 Steve Maltais (1996-97) **GOALS, RIGHT WING** 52 Rob Brown (1995-96) GOALS, DEFENSEMAN 21 Joel Kwiatkowski (2007-08) **GOALS, ROOKIE** 55 Brett Sterling (2006-07) ASSISTS, CENTER 73 Jason Krog (2007-08) ASSISTS, LEFT WING 66 Steve Maltais (1995-96) ASSISTS, RIGHT WING 91 Rob Brown (1995-96) ASSISTS, DEFENSEMAN 55 Tom Tilley (1998-99) ASSISTS, ROOKIE 55 Brian Wiseman (1994-95) POINTS, CENTER 112 Jason Krog (2007-08) POINTS. LEFT WING 122 Steve Maltais (1995-96) POINTS, RIGHT WING 143 Rob Brown (1995-96) POINTS. DEFENSEMAN 60 Tom Tilley (1998-99) POINTS. GOALTENDER 4 (twice) Wendell Young (1995-96), Matt Climie (2011-12) POINTS, ROOKIE 97 Brett Sterling (2006-07) **GOALS VS. ONE TEAM** 10 (four times) Steve Maltais vs. Cleveland Barons (1994-95) Chris Marinucci vs. Utah Grizzlies (1999-2000) Brett Sterling vs. Peoria Rivermen (2007-08) Joe Motzko vs. Rockford IceHogs (2008-09) ASSISTS VS. ONE TEAM 17 Darren Haydar vs. Iowa Stars (2006-07) POINTS VS. ONE TEAM 23 Darren Haydar vs. Iowa Stars (2006-07) PENALTY MINUTES. CENTER 194 (twice) Danny Lacroix (1999-2000) Andre Deveaux (2010-11) PENALTY MINUTES, LEFT WING 267 Kip Brennan (2004-05) PENALTY MINUTES, RIGHT WING 249 Billy Tibbetts (2005-06) PENALTY MINUTES, DEFENSEMAN 390 Kevin MacDonald (1994-95)

# SEASON – MOST (CONTINUED)

PENALTY MINUTES, GOALTENDER 66 Wendell Young (1999-2000) PENALTY MINUTES, ROOKIE 257 Garnet Exelby (2001-02) MINOR PENALTIES 68 Karl Stewart (2004-05) MAJOR PENALTIES 32 Kevin MacDonald (1994-95) MISCONDUCTS 7 Billy Tibbetts (2005-06) GAME MISCONDUCTS 5 Kevin MacDonald (1994-95) GROSS MISCONDUCTS 2 Wendell Young (1997-98) MATCH PENALTIES 1 (14 times) most recent: Andrew Agozzino (Feb. 12, 2017) **POWER-PLAY GOALS** 27 (twice) Steve Maltais (1995-96, 1996-97) SHORT-HANDED GOALS 7 Ben Simon (2002-03) **OVERTIME GOALS** 4 (twice) Brett Sterling (2007-08) Danny Kristo (2015-16) GAME-WINNING GOALS 10 (four times) Chris Marinucci (1998-99) Brett Sterling (2007-08) Mark Mancari (2011-12) Shane Harper (2014-15) SHOTS 415 Steve Maltais (1995-96) PLUS/MINUS RATING +47 Arturs Kulda (2009-10) WINS BY A GOALTENDER 38 Kari Lehtonen (2004-05) SHUTOUTS 7 Jake Allen (2013-14)

### **GAME** – **MOST** goals

4 (four times) Dan Currie vs. Los Angeles Ice Dogs (Dec. 29, 1995) Dan Currie vs. Kansas City Blades (March 24, 1996) Nigel Dawes vs. Toronto Marlies (Jan. 5, 2011) Kenny Agostino at Iowa Wild (Dec. 31, 2016) **ASSISTS** 

6 Rob Brown vs. Kansas City Blades (March 24, 1996)

# **GAME – MOST (CONTINUED)**

8 Rob Brown (2G, 6A) vs. Kansas City Blades (March 24, 1996) PENALTY MINUTES 47 Billy Tibbetts at Milwaukee Admirals (April 14, 2006) PENALTIES 8 Chris LiPuma (5 minor penalties, 3 10-min. misconducts) vs. Orlando Solar Bears (Feb. 14, 1999) MINOR PENALTIES 5 (four times) most recent: Cody Beach vs. Rochester Americans (Feb. 28, 2014) MAJOR PENALTIES 3 Marc Potvin at Long Beach Ice Dogs (Oct. 5, 1997) **POWER-PLAY GOALS** 4 Dan Currie vs. Kansas City Blades (March 24, 1996) SHORT-HANDED GOALS 2 (four times) Niklas Andersson vs. Detroit Vipers (Dec. 22, 2000) Dan Snyder vs. Cincinnati Mighty Ducks (Dec. 13, 2002) Jeremy Welsh at Milwaukee Admirals (March 27, 2015) T.J. Tynan vs. Iowa Wild (Dec. 16, 2017) PLUS/MINUS RATING +6 Arturs Kulda vs. Abbotsford Heat (Oct. 24, 2009) SAVES 51 Ray LeBlanc at Milwaukee Admirals (Feb. 10, 1995) **GOALS AGAINST** 4 (six times) most recent: Patrick Rissmiller Lake Frie Monsters (Dec. 3, 2010) **ASSISTS AGAINST** 5 (five times) most recent: Brandon Pirri, Rockford IceHogs (April 12, 2013) POINTS AGAINST 7 (twice) John Cullen (2G, 5A), Cleveland Lumberjacks (Nov. 7, 1999) Tomas Tatar (2G, 5A), Grand Rapids Griffins (Nov. 27, 2010)

### PERIOD – MOST goals

(Dec. 12, 2006)

3 (nine times) most recent: Brett Sterling, third period vs. Lake Erie Monsters (March 29, 2013) ASSISTS 4 Darren Haydar, second period at Iowa Stars

# PERIOD – MOST (CONTINUED)

### POINTS

4 (six times)

most recent: Jason Krog (2G, 2A), second period vs. Peoria Rivermen (Dec. 19, 2007)

### PENALTY MINUTES

37 Francis Lessard, third period vs. Houston Aeros (April 15, 2006)

### PENALTIES

6 (twice)

Scott Pearson, third period at Long Beach Ice Dogs (Oct. 5, 1997)

Mark Potvin, first period vs. Cleveland Lumberjacks (Feb. 28, 1998)

### MINOR PENALTIES

4 (twice)

Steve Gosselin, second period vs. San Francisco Spiders (Oct. 25, 1995)

Joel Edmundson, second period at Rockford IceHogs (Nov. 30, 2013)

### SAVES

27 Wendell Young, second period vs. Kansas City Blades (March 24, 1996)

### GOALS AGAINST

3 (five times) most recent: Austin Watson, second period vs. Milwaukee Admirals (April 12, 2014)

### ASSISTS AGAINST

4 Patrice Lefebvre, first period at Las Vegas Thunder (March 15, 1996)

### POINTS AGAINST

4 (four times) Patrice Lefebvre (4A) and Ken Quinney (2G, 2A), first period at Las Vegas Thunder (March 15, 1996) Tomas Tatar (G, 3A), second period vs. Grand Rapids Griffins (Nov. 27, 2010) Matthew Ford (G, 3A), first period vs. Oklahoma City Barons (April 11, 2015)

# STREAKS

6 (twice) vs. Houston Aeros and Grand Rapids Griffins (May 16-28, 2000) vs. Houston Aeros and Cincinnati Mighty Ducks (April 23 to May 9, 2005)

WINS AT HOME 10 vs. Syracuse Crunch, Houston Aeros, Bridgeport Sound Tigers and Hershey Bears

(April 29, 2002, to April 13, 2003)

WINS ON ROAD 5 at Long Beach Ice Dogs and Houston Aeros (May 1-23, 2000)

LOSSES 4 (four times)

most recent: vs. Toronto Marlies (May 9-16, 2014)

LOSSES AT HOME

3 vs. Las Vegas Thunder (May 8 to 12, 1996) LOSSES ON ROAD

3 at Rochester Americans and Toronto Marlies (April 26 to May 16, 2014)

# POSTSEASON – MOST

17 (2002) WINS AT HOME 12 (2002) WINS ON ROAD 7 (2000) LOSSES 8 (twice) (2002, 2008) LOSSES AT HOME 4 (eight times) (1996, 2000, 2003, 2005, 2007, 2010, 2014, 2017) LOSSES ON ROAD 6 (twice) (2002, 2008)GOALS 80 (2008) ASSISTS 135 (2008) PENALTY MINUTES 491 (2002) **GOALS AGAINST** 63 (1998) **POWER-PLAY GOALS** 34 (2008)

### **POSTSEASON** — **MOST (CONTINUED)** short-handed goals

4 (twice) (2000, 2008) SHUTOUTS 3 (2010) GAMES PLAYED 25 (2002)

## SERIES — MOST GOALS, 3-GAME SERIES

8 vs. Cincinnati Mighty Ducks (2002 Western Conference Qualifying Series) **GOALS, 5-GAME SERIES** 16 (twice) vs. Hershey Bears (2003 Western Conference Quarterfinal) vs. Rochester Americans (2014 Western Conference Quarterfinal) **GOALS, 7-GAME SERIES** 28 vs. Iowa Stars (2007 West Division Final) **GOALS, BOTH TEAMS, 3-GAME SERIES** 15 vs. Cincinnati Mighty Ducks (2002 Western Conference Qualifying Series) **GOALS, BOTH TEAMS, 5-GAME SERIES** 31 vs. Rochester Americans (2014 Western Conference Quarterfinal) **GOALS, BOTH TEAMS, 7-GAME SERIES** 48 vs. Texas Stars (2010 West Division Final) PENALTIES 79 vs. Milwaukee Admirals (2004 West Division Final) PENALTIES AGAINST 65 vs. Houston Aeros (2005 West Division Semifinal) PENALTIES, BOTH TEAMS 127 vs. Milwaukee Admirals (2004 West Division Final) PENALTY MINUTES 279 vs. Milwaukee Admirals (2004 West Division Final) PENALTY MINUTES AGAINST 185 vs. Houston Aeros (2005 West Division Semifinal) PENALTY MINUTES, BOTH TEAMS 433 vs. Milwaukee Admirals (2004 West Division Final) **POWER-PLAY GOALS** 13 vs. Rockford IceHogs (2008 West Division Final) **POWER-PLAY GOALS AGAINST** 11 vs. Wilkes/Barre-Scranton Penguins (2008 Calder Cup Final) **POWER-PLAY GOALS. BOTH TEAMS** 20 vs. Rockford IceHogs (2008 West Division Final)

### **SERIES** — **MOST (CONTINUED)** SHORT-HANDED GOALS

2 (four times) most recent: vs. Rochester Americans (2014 Western Conference Quarterfinal)

### SHORT-HANDED GOALS AGAINST

3 vs. Las Vegas Thunder (1996 Eastern Conference Semifinal) **SHUTOUTS** 

### 2 (twice)

most recent: Peter Mannino vs. Milwaukee Admirals (2010 West Division Semifinal)

# SHUTOUTS AGAINST

2 J.F. Labbe vs. Syracuse Crunch (2002 Western Conference Semifinal)

# GAME – MOST

GOALS 8 vs. Grand Rapids Griffins (April 23, 2004) GOALS AT HOME 8 vs. Grand Rapids Griffins (April 23, 2004) GOALS ON ROAD 7 at Long Beach Ice Dogs (May 26, 1998) GOALS AGAINST 9 vs. Kalamazoo Wings (April 22, 1995) GOALS AGAINST AT HOME 9 vs. Kalamazoo Wings (April 22, 1995) GOALS AGAINST ON ROAD 7 at Orlando Solar Bears (May 19, 2001) **GOALS, BOTH TEAMS** 14 vs. Kalamazoo Wings (April 22, 1995) PENALTY MINUTES 112 vs. Milwaukee Admirals (May 7, 2004) PENALTY MINUTES AGAINST 85 vs. Milwaukee Admirals (May 7, 2004) PENALTY MINUTES. BOTH TEAMS 197 vs. Milwaukee Admirals (May 7, 2004) PENALTIES 27 (twice) vs. Milwaukee Admirals (May 8, 2004) vs. Manitoba Moose (May 21, 2005) PENALTIES AGAINST 24 vs. Manitoba Moose (May 21, 2005) PENALTIES, BOTH TEAMS 51 vs. Manitoba Moose (May 21, 2005) **POWER-PLAY GOALS** 4 (four times) most recent: vs. Toronto Marlies (May 20, 2008) **POWER-PLAY GOALS AGAINST** 4 (four times) most recent: at Milwaukee Admirals (April 17, 2010)

# GAME – MOST (CONTINUED)

**POWER-PLAY GOALS, BOTH TEAMS** 6 (twice) vs. Iowa Stars (May 4, 2007) vs. Rockford IceHogs (May 11, 2008) SHOTS 55 vs. Rockford IceHogs (April 26, 2018) SHOTS AGAINST 76 vs. Rockford IceHogs (April 26, 2018) SHOTS, BOTH TEAMS 131 vs. Rockford IceHoas (April 26, 2018) DECISIVE WIN 7 (twice) 7-0 vs. Houston Aeros (May 19, 2002) 7-0 vs. Iowa Stars (May 4, 2007) DECISIVE WIN AT HOME 7 (twice) 7-0 vs. Houston Aeros (May 19, 2002) 7-0 vs. Iowa Stars (May 4, 2007) DECISIVE WIN ON ROAD 6 at Hershev Bears (6-0, April 20, 2003) DECISIVE LOSS 6 (twice) 6-0 at Syracuse Crunch (May 5, 2002) 6-0 at Milwaukee Admirals (April 17, 2010) DECISIVE LOSS AT HOME 5 (three times) most recent: 7-2 vs. Rochester Americans (May 2, 2014) DECISIVE LOSS ON ROAD 6 (twice) 6-0 at Syracuse Crunch (May 5, 2002) 6-0 at Milwaukee Admirals (April 17, 2010) LONGEST GAME 117:22 vs. Rockford IceHoas (April 26, 2018) LONGEST OVERTIME WIN 34:00 Dan Snyder at Houston Aeros (May 11, 2002) LONGEST OVERTIME LOSS 57:22 Max Lagace vs. Rockford IceHogs (April 26, 2018) FASTEST OVERTIME WIN 0:58 Derek MacKenzie (SH) at Grand Rapids (April 16, 2004) FASTEST OVERTIME LOSS 1:11 Greg Hawgood vs. Las Vegas Thunder (May 10, 1996) FASTEST OPENING GOAL 0:25 Jason Krog vs. Toronto Marlies (May 18, 2008) FASTEST OPENING GOAL, AGAINST 0:08 Loui Eriksson, Iowa Stars (May 10, 2007)

# PERIOD – MOST

GOALS 5 second period vs. Wilkes-Barre/Scranton Penguins (June 4, 2008) **GOALS AGAINST** 5 third period vs. Kalamazoo Wings (April 22, 1995) **GOALS, BOTH TEAMS** 6 third period at Milwaukee Admirals (May 9, 1998) PENALTY MINUTES 94 third period at Milwaukee Admirals (May 7, 2004) PENALTY MINUTES AGAINST 71 third period at Milwaukee Admirals (May 7, 2004) PENALTY MINUTES, BOTH TEAMS 165 third period at Milwaukee Admirals (May 7, 2004) POWER-PLAY GOALS 4 second period at Rockford IceHogs (May 11, 2008) **POWER-PLAY GOALS AGAINST** 3 second period at Iowa Stars (May 10, 2007) SHOTS 20 (four times) most recent: second period at Texas Stars (May 7, 2010) SHOTS AGAINST 25 first period at Las Vegas Thunder (May 3, 1996)

# PERIOD – FEWEST

### SHOTS

2 (twice) first period at Iowa Stars (May 6, 2007) third period at Hamilton Bulldogs (May 25, 2007)

### SHOTS AGAINST

2 (four times) most recent: second period at Texas Stars (May 7, 2010)

67

# WOLVES PLAYOFF CAREER

63 Steve Maltais ASSISTS 65 Steve Maltais POINTS 128 Steve Maltais PENALTY MINUTES 128 Scott Pearson HAT TRICKS 2 (three times) Jason Krog, Steve Larouche, Steve Maltais

# POSTSEASON — MOST

GOALS 12 (five times) most recent: Jason Krog and Darren Haydar (2008) ASSISTS 26 (twice) Rob Brown (2002) Jason Krog (2008) POINTS 38 Jason Krog (2008) PENALTY MINUTES 105 Kip Brennan (2005) **GOALS, CENTER** 12 (twice) Steve Larouche (2001) Jason Krog (2008) GOALS, LEFT WING 12 (twice) Scott Pearson (1998) Steve Maltais (2002) **GOALS, RIGHT WING** 12 Darren Havdar (2008) GOALS. DEFENSEMAN 10 Joel Kwiatkowski (2008) **GOALS, ROOKIE** 8 Bryan Little (2008) HAT TRICKS 2 (twice) Steve Maltais (2002) Jason Krog (2008) POWER-PLAY GOALS 10 Darren Havdar (2008) SHORT-HANDED GOALS 2 (twice) Chris Marinucci (1998)

### **POSTSEASON** — **MOST (CONTINUED)** GAME-WINNING GOALS

5 (three times) most recent: Jason Krog (2008) PLUS/MINUS RATING +13 (three times) Rob Brown (2002) Jason Krog (2008) Joel Kwiatkowski (2008) SHUTOUTS 2 (six times) most recent: Peter Mannino (2010) MINUTES PLAYED, GOALTENDER 1,438:04 Ondrej Pavelec (2008)

# STREAKS

GUALS 7 games (7 goals) Joel Kwiatkowski (May 18 to June 4, 2008) ASSISTS 11 games (15 assists) Darren Haydar (May 9 to June 4, 2008) POINTS

13 games (23 points) Jason Krog (May 7 to June 6, 2008)

# SERIES – MOST

GOALS 7 Steve Larouche vs. Manitoba Moose (2001 Western Conference Final) ASSISTS 10 Darren Haydar vs. Iowa Stars (2007 West Division Final) POINTS 13 Darren Haydar vs. Iowa Stars (2007 West Division Final) PENALTY MINUTES 46 Scott Pearson vs. Houston Aeros

46 Scott Pearson vs. Houston Aeros (1999 Western Conference Final) POWER-PLAY GOALS

### 4 (three times)

Steve Larouche vs. Manitoba Moose (2001 Western Conference Final) Joel Kwiatkowski vs. Toronto Marlies (2008 Western Conference Final) Anthony Stewart vs. Texas Stars (2010 West Division Final)

Niklas Andersson (2000)

### **SERIES** — **MOST** (**CONTINUED**) SHORT-HANDED GOALS

2 Niklas Andersson vs. Long Beach Ice Dogs (2000 Western Conference Semifinal) GAME-WINNING GOALS

3 (twice) Steve Larouche vs. Manitoba Moose (2001 Western Conference Final) Dan Snyder vs. Syracuse Crunch (2002 Western Conference Semifinal)

### SHUTOUTS

2 (twice) Richard Shulmistra vs. Manitoba Moose (2001 Western Conference Final) Peter Mannino vs. Milwaukee Admirals (2010 West Division Semifinal)

### GOALS AGAINST

5 (five times) most recent: Jamie Benn, Texas Stars (2010 West Division Final)

ASSISTS AGAINST 8 Martin St. Pierre, Rockford IceHogs (2008 West Division Final)

POINTS AGAINST 9 (three times) most recent: Jon Matsumoto, San Antonio Rampage (2012 Western Conference Quarterfinal)

PENALTY MINUTES AGAINST 39 Dennis Maxwell, San Antonio Dragons (1997 Western Conference Quarterfinal)

### POWER-PLAY GOALS AGAINST

3 (three times) most recent: Joel Lundqvist, Iowa Stars (2007 West Division Final)

### SHORT-HANDED GOALS AGAINST

2 (twice) Patrice Lefebvre, Las Vegas Thunder (1996 Western Conference Semifinal) Ben Simon, Orlando Solar Bears (2001 Turner Cup Final)

### SHUTOUTS AGAINST

2 J.F. Labbe, Syracuse Crunch (2002 Western Conference Semifinal)

# GAME – MOST

GOALS 4 Steve Larouche vs. Milwaukee Admirals (April 27, 2001) ASSISTS 4 (three times) most recent: Darren Haydar vs. Iowa Stars (May 4, 2007) POINTS 4 (nine times) most recent: Jason Krog vs. Wilkes-Barre/Scranton Penguins (June 10, 2008) PENALTY MINUTES 27 Dallas Eakins vs. Grand Rapids Griffins (April 19, 2002) SAVES 72 Max Lagace vs. Rockford IceHogs (April 26, 2018) **GOALS AGAINST** 

3 (four times) most recent: Jamie Benn, Texas Stars (May 7, 2010)

POINTS AGAINST 5 Jamie Benn (3G, 2A), Texas Stars (May 7, 2010)

PENALTY MINUTES AGAINST 39 Dennis Maxwell, San Antonio Dragons (April 18, 1997)

SAVES AGAINST 52 Collin Delia, Rockford IceHogs (April 26, 2018)

# ALL-TIME POSTSEASON HISTORY (128-96)

### 1994-95

• Eastern Conference Quarterfinal, lost to Kalamazoo Wings, 0-3

### 1995-96

- Western Conference Quarterfinal, defeated San Francisco Spiders, 3-1
- Western Conference Semifinal, lost to Las Vegas Thunder, 1-4

### 1996-97

 Western Conference Quarterfinal, lost to San Antonio Dragons, 1-3

### 1997-98

- Western Conference Quarterfinal, defeated Manitoba Moose, 3-0
- Western Conference Semifinal, defeated Milwaukee Admirals, 4-2
- Western Conference Final, defeated Long Beach Ice Dogs, 4-2
- Turner Cup Final, defeated Detroit Vipers, 4-3

### 1998-99

- Western Conference Quarterfinal, received first-round bye
- Western Conference Semifinal, defeated Manitoba Moose, 3-0
- Western Conference Final, lost to Houston Aeros, 3-4

### 1999-2000

- Western Conference Quarterfinal, received first-round bye
- Western Conference Semifinal, defeated Long Beach Ice Dogs, 4-0
- Western Conference Final, defeated Houston Aeros, 4-2
- Turner Cup Final, defeated Grand Rapids Griffins, 4-2

### 2000-01

- Western Conference Quarterfinal, received first-round bye
- Western Conference Semifinal, defeated Milwaukee Admirals, 4-1
- Western Conference Final, defeated Manitoba Moose, 4-2
   Turner Cup Final,
- lost to Orlando Solar Bears, 1-4

### 2001-02

- Western Conference Qualifying Series, defeated Cincinnati Mighty Ducks, 2-1
- Western Conference Quarterfinal, defeated Grand Rapids Griffins, 3-2
- Western Conference Semifinal, defeated Syracuse Crunch, 4-3
- Western Conference Final, defeated Houston Aeros, 4-1
- Calder Cup Final, defeated Bridgeport Sound Tigers, 4-1

### 2002-03

- Western Conference Quarterfinal, defeated Hershey Bears, 3-2
- Western Conference Semifinal, lost to Grand Rapids Griffins, 0-4

### 2003-04

- West Division Semifinal, defeated Grand Rapids Griffins, 4-0
- West Division Final, lost to Milwaukee Admirals, 2-4

### 2004-05

- West Division Semifinal, defeated Houston Aeros, 4-1
- West Division Final, defeated Cincinnati Mighty Ducks, 4-1
- Western Conference Final, defeated Manitoba Moose, 4-0
- Calder Cup Final, lost to Philadelphia Phantoms, 0-4

### 2006-07

- West Division Semifinal, defeated Milwaukee Admirals, 4-0
- West Division Final, defeated Iowa Stars, 4-2
- Western Conference Final, lost to Hamilton Bulldogs, 1-4

### 2007-08

- West Division Semifinal, defeated Milwaukee Admirals, 4-2
- West Division Final, defeated Rockford IceHogs, 4-3
- Western Conference Final, defeated Toronto Marlies, 4-1
- Calder Cup Final, defeated Wilkes-Barre/Scranton Penguins, 4-2

### 2009-10

- West Division Semifinal, defeated Milwaukee Admirals, 4-3
- West Division Final, lost to Texas Stars, 3-4

### 2011-12

• Western Conference Quarterfinal, lost to San Antonio Rampage, 2-3

### 2013-14

- Western Conference Quarterfinal, defeated Rochester Americans, 3-2
- Western Conference Semifinal, lost to Toronto Marlies, 0-4

### 2014-15

• Western Conference Quarterfinal, lost to Utica Comets, 2-3

### 2016-17

- Central Division Semifinal, defeated Charlotte Checkers, 3-2
- Central Division Final, lost to Grand Rapids Griffins, 1-4

### 2017-18

Central Division Semifinal, lost to Rockford 0-3

71

### HISTORY AND RECORDS ALL-TIME RECORD

SEASON	GP	W	L	т	OTL	SOL	PTS	W%	FINISH	POSTSEASON
1994-95	81	34	33	0	0	14	82	.506	3rd Northern Division	Lost Eastern Conference Quarterfinal (0-3)
1995-96	82	40	34	0	0	8	88	.537	2nd Midwest Division	Lost Western Conference Semifinal (4-5)
1996-97	82	40	36	0	0	6	86	.524	3rd Midwest Division	Lost Western Conference Quarterfinal (1-3)
1997-98	82	55	24	0	0	3	113	.689	1st Midwest Division	Won Turner Cup Final (15-7)
1998-99	82	49	21	0	0	12	110	.671	1st Midwest Division	Lost Western Conference Final (6-4)
1999-2000	82	53	21	0	0	8	114	.695	1st League	Won Turner Cup Final (12-4)
2000-01	82	43	32	0	2	5	93	.567	1st Western Conference	Lost Turner Cup Final (9-7)
2001-02	80	37	31	7	5	0	86	.538	4th West Division	Won Calder Cup Final (17-8)
2002-03	80	43	25	8	4	0	98	.613	2nd West Division	Lost Western Conference Semifinal (3-6)
2003-04	80	42	26	9	3	0	96	.600	3rd West Division	Lost West Division Final (6-4)
2004-05	80	49	24	0	5	2	105	.656	1st West Division	Lost Calder Cup Final (12-6)
2005-06	80	36	32	0	4	8	84	.525	5th West Division	Did Not Qualify
2006-07	80	46	25	0	3	6	101	.631	2nd West Division	Lost Western Conference Final (9-6)
2007-08	80	53	22	0	2	3	111	.694	1st West Division	Won Calder Cup Final (16-8)
2008-09	80	38	37	0	3	2	81	.506	6th West Division	Did Not Qualify
2009-10	80	49	24	0	1	6	105	.656	1st West Division	Lost West Division Final (7-7)
2010-11	80	39	30	0	5	6	89	.556	6th West Division	Did Not Qualify
2011-12	76	42	27	0	4	3	91	.599	1st Midwest Division	Lost Western Conference Quarterfinal (2-3)
2012-13	76	37	30	0	5	4	83	.546	4th Midwest Division	Did Not Qualify
2013-14	76	45	21	0	5	5	100	.658	1st Midwest Division	Lost Western Conference Semifinal (3-6)
2014-15	76	40	29	0	6	1	87	.572	3rd Midwest Division	Lost Western Conference Quarterfinal (2-3)
2015-16	76	33	35	0	5	3	74	.487	6th Central Division	Did Not Qualify
2016-17	76	44	19	0	8	5	101	.664	1st Central Division	Lost Central Divison Final (4-6)
2017-18	76	42	23	0	7	4	95	.625	1st Central Division	Lost Central Division Semifinal (0-3)
TOTALS	TOTALS 1,905 (1,029-661-24-77-114) .						-114)	.597		19 Postseason Berths (128-99)

HOME

ROAD

SEASON	GP	W	L	T	OTL	SOL	PTS	W%	SEASON	GP	w	L	T	OTL	SOL	PTS	W%
1994-95	41	19	14	0	0	8	46	.561	1994-95	40	15	19	0	0	6	36	.450
1995-96	41	21	14	0	0	6	48	.585	1995-96	41	19	20	0	Õ	2	40	.488
1996-97	41	23	15	0	Ő	3	49	.597	1996-97	41	17	21	0	Õ	3	37	.451
1997-98	41	29	11	0	0	1	59	.720	1997-98	41	26	13	0	0	2	54	.659
1998-99	41	29	7	0	Ő	5	63	.768	1998-99	41	20	14	0	Õ	7	47	.573
1999-2000		26	10	0	0	5	57	.695	1999-2000		27	11	0	0	3	57	.695
2000-01	41	21	16	0	1	3	46	.561	2000-01	41	22	16	0	1	2	47	.573
2001-02	40	19	14	4	3	0	45	.563	2001-02	40	18	17	3	2	0	41	.513
2002-03	40	28	8	2	2	0	60	.750	2002-03	40	15	17	6	2	0	38	.575
2003-04	40	26	10	3	1	0	56	.700	2003-04	40	16	16	6	2	0	40	.500
2004-05	40	28	7	0	4	1	61	.763	2004-05	40	21	17	0	1	1	44	.550
2005-06	40	20	17	0	2	1	43	.538	2005-06	40	16	15	0	2	7	41	.513
2006-07	40	19	17	0	1	3	42	.525	2006-07	40	27	8	0	2	3	59	.738
2007-08	40	29	9	0	1	1	60	.750	2007-08	40	24	13	0	1	2	51	.637
2008-09	40	23	15	0	0	2	48	.600	2008-09	40	15	22	0	3	0	33	.413
2009-10	40	29	8	0	0	3	61	.762	2009-10	40	20	16	0	1	3	44	.550
2010-11	40	19	15	0	1	5	44	.550	2010-11	40	20	15	0	4	1	45	.563
2011-12	38	21	14	0	1	2	45	.592	2011-12	38	21	13	0	3	1	46	.605
2012-13	38	20	12	0	2	4	46	.605	2012-13	38	17	18	0	3	0	37	.487
2013-14	38	25	8	0	3	2	55	.724	2013-14	38	20	13	0	2	3	45	.592
2014-15	38	19	15	0	3	1	42	.553	2014-15	38	21	14	0	3	0	45	.592
2015-16	38	20	16	0	1	1	42	.553	2015-16	38	13	19	0	4	2	32	.421
2016-17	38	27	7	0	3	1	58	.763	2016-17	38	17	12	0	5	4	43	.566
2017-18	38	24	10	0	2	2	52	. 684	2017-18	38	18	13	0	5	2	43	.566
TOTALS	953	(56	54-28	89-9	9-31-6	0)		.644	TOTALS	952	(46	5-37	2-15	-46-5	4)		.549

### HISTORY AND RECORDS ALL-TIME YEAR-BY-YEAR STATISTICS

POWER I	PLAYS			PENALTY	KILLING		
SEASON	G-OPP	PP%	RANK	SEASON	PK-OPP	PK%	RANK
1994-95	67-335	20.0%	(No. 5 of 18)	1994-95	275-351	78.3%	(No. 15 of 18)
1995-96	93-478	19.5%	(6 of 19)	1995-96	414-513	80.7%	(15 of 19)
1996-97	69-403	17.1%	(T-11 of 19)	1996-97	317-402	78.8%	(17 of 19)
1997-98	90-476	18.9%	(T-3 of 18)	1997-98	346-418	82.8%	(10 of 18)
1998-99	76-441	17.2%	(7 of 16)	1998-99	381-453	84.1%	(T-5 of 16)
1999-2000	70-392	17.9%	(2 of 13)	1999-2000	354-414	85.5%	(5 of 13)
2000-01	65-370	17.6%	(5 of 11)	2000-01	329-384	85.7%	(3 of 11)
2001-02	69-418	16.5%	(13 of 27)	2001-02	313-374	83.7%	(11 of 27)
2002-03	98-498	19.7%	(1 of 28)	2002-03	409-502	81.5%	(22 of 28)
2003-04	76-424	17.9%	(2 of 28)	2003-04	341-396	86.1%	(12 of 28)
2004-05	76-472	16.1%	(10 of 28)	2004-05	394-466	84.5%	(14 of 28)
2005-06	92-553	16.6%	(18 of 27)	2005-06	471-577	81.6%	(17 of 27)
2006-07	112-548	20.4%	(3 of 27)	2006-07	394-481	81.9%	(19 of 27)
2007-08	107-515	20.8%	(T-3 of 29)	2007-08	428-507	84.4%	(T-6 of 29)
2008-09	69-459	15.0%	(25 of 29)	2008-09	331-405	81.7%	(23 of 29)
2009-10	56-324	17.3%	(16 of 29)	2009-10	263-309	85.1%	(7 of 29)
2010-11	76-369	20.6%	(5 of 30)	2010-11	290-373	77.7%	(29 of 30)
2011-12	50-324	15.4%	(T-23 of 30)	2011-12	235-279	84.2%	(6 of 30)
2012-13	51-298	17.1%	(14 of 30)	2012-13	232-289	80.3%	(28 of 30)
2013-14	43-342	12.6%	(30 of 30)	2013-14	292-341	85.6%	(T-4 of 30)
2014-15	50-290	17.2%	(T-13 of 30)	2014-15	223-270	82.6%	(19 of 30)
2015-16	48-302	15.9%	(21 of 30)	2015-16	250-314	79.6%	(29 of 30)
2016-17	61-301	20.3%	(8 of 30)	2016-17	238-288	82.6%	(13 of 30)
2017-18	62-334	18.6%	(11 of 30)	2017-18	246-295	83.4%	(12 of 30)

### SHORT-HANDED GOALS

### TEAM PENALTY MINUTES

	FOR	AGAINST		
1994-95	6 (No. 16 of 18)	7 (No. 3 of 18)	1994-95	2,223 (No. 4 of 18)
1995-96	12 (T-13 of 19)	25 (19 of 19)	1995-96	2,423 (2 of 19)
1996-97	6 (18 of 19)	15 (T-17 of 19)	1996-97	1,508 (17 of 19)
1997-98	13 (T-4 of 18)	12 (T-12 of 18)	1997-98	1,751 (14 of 18)
1998-99	16 (2 of 16)	6 (T-4 of 16)	1998-99	2,044 (7 of 16)
1999-2000	13 (2 of 13)	10 (T-8 of 13)	1999-2000	1,695 (10 of 13)
2000-01	14 (2 of 11)	7 (2 of 11)	2000-01	1,563 (8 of 11)
2001-02	14 (T-5 of 27)	15 (24 of 27)	2001-02	1,695 (13 of 27)
2002-03	19 (1 of 28)	12 (T-17 of 28)	2002-03	1,905 (5 of 28)
2003-04	8 (T-17 of 28)	9 (T-14 of 28)	2003-04	1,658 (9 of 28)
2004-05	13 (T-5 of 28)	10 (T-17 of 28)	2004-05	1,954 (11 of 28)
2005-06	22 (T-1 of 27)	14 (T-18 of 27)	2005-06	2,013 (6 of 27)
2006-07	19 (T-3 of 27)	13 (T-15 of 27)	2006-07	1,852 (6 of 27)
2007-08	19 (T-2 of 29)	6 (T-4 of 29)	2007-08	1,859 (T-3 of 29)
2008-09	12 (T-7 of 29)	13 (25 of 29)	2008-09	1,288 (24 of 29)
2009-10	14 (5 of 29)	7 (T-8 of 29)	2009-10	1,112 (27 of 29)
2010-11	10 (T-9 of 30)	10 (T-19 of 30)	2010-11	1,402 (15 of 30)
2011-12	11 (6 of 30)	5 (T-5 of 30)	2011-12	1,065 (25 of 30)
2012-13	5 (T-27 of 30)	8 (T-12 of 30)	2012-13	1,090 (22 of 30)
2013-14	12 (3 of 30)	6 (T-7 of 30)	2013-14	1,026 (26 of 30)
2014-15	8 (T-8 of 30)	7 (T-14 of 30)	2014-15	1,076 (24 of 30)
2015-16	4 (28 of 30)	8 (13 of 30)	2015-16	1,230 (7 of 30)
2016-17	8 (T-13 of 30)	4 (T-2 of 30)	2016-17	947 (21 of 30)
2017-18	10 (T-7 of 30)	7 (T-8 of 30)	2017-18	848 (23 of 30)

# SHUTOUTS

011010010		
	FOR	AGAINST
1994-95	1 (T-10 of 18)	2 (T-No. 9 of 18)
1995-96	1 (T-13 of 19)	2 (T-8 of 19)
1996-97	4 (T-6 of 19)	4 (T-10 of 19)
1997-98	3 (T-7 of 18)	2 (T-2 of 18)
1998-99	4 (T-4 of 16)	3 (T-7 of 16)
1999-2000	9 (T-1 of 13)	2 (2 of 13)
2000-01	8 (T-4 of 11)	2 (2 of 11)
2001-02	5 (T-12 of 27)	5 (T-15 of 27)
2002-03	3 (T-18 of 28)	3 (T-4 of 28)
2003-04	4 (T-22 of 28)	2 (2 of 28)
2004-05	6 (T-14 of 28)	2 (T-2 of 28)
2005-06	2 (T-22 of 27)	2 (T-3 of 27)
2006-07	4 (T-13 of 28)	2 (T-3 of 28)
2007-08	4 (T-14 of 28)	4 (T-11 of 28)
2008-09	5 (T-8 of 27)	3 (T-8 of 27)
2009-10	6 (T-6 of 29)	5 (T-15 of 29)
2010-11	1 (T-29 of 30)	2 (T-3 of 30)
2011-12	5 (T-8 of 30)	5 (T-20 of 30)
2012-13	7 (T-6 of 30)	5 (T-16 of 30)
2013-14	7 (T-5 of 30)	3 (T-8 of 30)
2014-15	5 (T-17 of 30)	8 (28 of 30)
2015-16	4 (T-13 of 30)	6 (T-18 of 30)
2016-17	4 (T-16 of 30)	1 (T-1 of 30)
2017-18	4 (T-12 of 30)	2 (T-5 of 30)

74

SHOTS FOR			GOALS FOR		
011010101	SHOTS	AVERAGE	UUALUTUN	GOALS	AVERAGE
1994-95	2,446	30.20 (No. 14 of 18)	1994-95	261	3.22 (No. 17 of 18)
1995-96	2,531	30.87 (13 of 19)	1995-96	288	3.51 (T-11 of 19)
1996-97	2,439	29.74 (15 of 19)	1996-97	276	3.37 (T-7 of 19)
1997-98	2,727	33.26 (2 of 18)	1997-98	301	3.67 (1 of 18)
1998-99	2,841	34.65 (1 of 16)	1998-99	285	3.48 (2 of 16)
1999-2000	2,503	30.52 (4 of 13)	1999-2000	270	3.29 (1 of 13)
2000-01	2,602	31.73 (2 of 11)	2000-01	287	3.26 (T-3 of 11)
2000-01	2,002	30.98 (13 of 27)	2000-01	250	3.13 (4 of 27)
2002-03	2,478	31.64 (7 of 28)	2001-02	230	3.45 (2 of 28)
2002-03	2,331	30.10 (T-15 of 28)	2002-03	246	3.08 (2 of 28)
2003 04 2004-05	2,400	30.76 (T-13 of 28)	2003 04 2004-05	240	3.06 (2 of 28)
2004 05 2005-06	2,401	31.64 (10 of 27)	2004 05 2005-06	278	3.48 (5 of 27)
2005-08	2,648			331	4.14 (1 of 27)
2008-07		33.10 (4 of 27)	2006-07 2007-08	300	3.75 (1 of 29)
	2,343	29.29 (20 of 29)			
2008-09	2,449 2,394	30.61 (12 of 29)	2008-09	226 264	2.83 (16 of 29)
2009-10	•	29.93 (15 of 29)	2009-10		3.30 (4 of 29)
2010-11	2,427	30.34 (14 of 30)	2010-11	260	3.25 (5 of 30)
2011-12	2,202	28.97 (27 of 30)	2011-12	213	2.80 (T-14 of 30)
2012-13	2,218	29.18 (23 of 30)	2012-13	204	2.68 (T-18 of 30)
2013-14	2,354	30.97 (11 of 30)	2013-14	239	3.14 (6 of 30)
2014-15	2,300	30.26 (12 of 30)	2014-15	210	2.76 (17 of 30)
2015-16	2,194	28.87 (25 of 30)	2015-16	194	2.55 (T-27 of 30)
2016-17	2,226	29.29 (19 of 30)	2016-17	251	3.30 (T-4 of 30)
2017-18	2,358	31.03 (8 of 30)	2017-18	244	3.21 (6 of 30)
SHOTS AGAI	NST		GNAIS AGAII	VST	
SHOTS AGAI	NST SHOTS	AVERAGE	GOALS AGAII	<b>VST</b> goals	AVERAGE
<b>SHOTS AGAI</b> 1994-95		<b>AVERAGE</b> 34.64 (No. 16 of 18)	<b>GOALS AGAII</b> 1994-95		<b>AVERAGE</b> 3.78 (No. 12 of 18)
	SHOTS			GOALS	
1994-95	<b>SHOTS</b> 2,806	34.64 (No. 16 of 18)	1994-95	<b>GOALS</b> 306	3.78 (No. 12 of 18)
1994-95 1995-96	<b>SHOTS</b> 2,806 2,948 2,605	34.64 (No. 16 of 18) 35.95 (19 of 19) 31.77 (11 of 19)	1994-95 1995-96	<b>GOALS</b> 306 310	3.78 (No. 12 of 18) 3.78 (13 of 19)
1994-95 1995-96 1996-97	<b>SHOTS</b> 2,806 2,948	34.64 (No. 16 of 18) 35.95 (19 of 19)	1994-95 1995-96 1996-97	<b>GOALS</b> 306 310 290	3.78 (No. 12 of 18) 3.78 (13 of 19) 3.54 (14 of 19)
1994-95 1995-96 1996-97 1997-98	<b>SHOTS</b> 2,806 2,948 2,605 2,361	34.64 (No. 16 of 18) 35.95 (19 of 19) 31.77 (11 of 19) 28.79 (6 of 18)	1994-95 1995-96 1996-97 1997-98	<b>GOALS</b> 306 310 290 258	3.78 (No. 12 of 18) 3.78 (13 of 19) 3.54 (14 of 19) 3.15 (T-10 of 18)
1994-95 1995-96 1996-97 1997-98 1998-99	<b>SHOTS</b> 2,806 2,948 2,605 2,361 2,398	34.64 (No. 16 of 18) 35.95 (19 of 19) 31.77 (11 of 19) 28.79 (6 of 18) 29.24 (6 of 16)	1994-95 1995-96 1996-97 1997-98 1998-99	<b>GOALS</b> 306 310 290 258 246	3.78 (No. 12 of 18) 3.78 (13 of 19) 3.54 (14 of 19) 3.15 (T-10 of 18) 3.00 (5 of 16)
1994-95 1995-96 1996-97 1997-98 1998-99 1999-2000	<b>SHOTS</b> 2,806 2,948 2,605 2,361 2,398 2,351	34.64 (No. 16 of 18) 35.95 (19 of 19) 31.77 (11 of 19) 28.79 (6 of 18) 29.24 (6 of 16) 28.79 (6 of 13)	1994-95 1995-96 1996-97 1997-98 1998-99 1999-2000	<b>GOALS</b> 306 310 290 258 246 228	3.78 (No. 12 of 18) 3.78 (13 of 19) 3.54 (14 of 19) 3.15 (T-10 of 18) 3.00 (5 of 16) 2.78 (7 of 13)
1994-95 1995-96 1996-97 1997-98 1998-99 1999-2000 2000-01	SHOTS 2,806 2,948 2,605 2,361 2,398 2,351 2,544	34.64 (No. 16 of 18) 35.95 (19 of 19) 31.77 (11 of 19) 28.79 (6 of 18) 29.24 (6 of 16) 28.79 (6 of 13) 31.02 (7 of 11)	1994-95 1995-96 1996-97 1997-98 1998-99 1999-2000 2000-01	GOALS 306 310 290 258 246 228 249	3.78 (No. 12 of 18) 3.78 (13 of 19) 3.54 (14 of 19) 3.15 (T-10 of 18) 3.00 (5 of 16) 2.78 (7 of 13) 3.04 (7 of 11)
1994-95 1995-96 1996-97 1997-98 1998-99 1999-2000 2000-01 2001-02	SHOTS 2,806 2,948 2,605 2,361 2,398 2,351 2,544 2,496	34.64 (No. 16 of 18) 35.95 (19 of 19) 31.77 (11 of 19) 28.79 (6 of 18) 29.24 (6 of 16) 28.79 (6 of 13) 31.02 (7 of 11) 31.20 (16 of 27)	1994-95 1995-96 1996-97 1997-98 1998-99 1999-2000 2000-01 2001-02	GOALS 306 310 290 258 246 228 249 236	3.78 (No. 12 of 18) 3.78 (13 of 19) 3.54 (14 of 19) 3.15 (T-10 of 18) 3.00 (5 of 16) 2.78 (7 of 13) 3.04 (7 of 11) 2.95 (19 of 27)
1994-95 1995-96 1996-97 1997-98 1998-99 1999-2000 2000-01 2001-02 2002-03	SHOTS 2,806 2,948 2,605 2,361 2,398 2,351 2,544 2,496 2,446	34.64 (No. 16 of 18) 35.95 (19 of 19) 31.77 (11 of 19) 28.79 (6 of 18) 29.24 (6 of 16) 28.79 (6 of 13) 31.02 (7 of 11) 31.20 (16 of 27) 30.58 (15 of 28)	1994-95 1995-96 1996-97 1997-98 1998-99 1999-2000 2000-01 2001-02 2002-03	GOALS 306 310 290 258 246 228 249 236 237	3.78 (No. 12 of 18) 3.78 (13 of 19) 3.54 (14 of 19) 3.15 (T-10 of 18) 3.00 (5 of 16) 2.78 (7 of 13) 3.04 (7 of 11) 2.95 (19 of 27) 2.96 (19 of 28)
1994-95 1995-96 1996-97 1997-98 1998-99 1999-2000 2000-01 2001-02 2002-03 2003-04	SHOTS 2,806 2,948 2,605 2,361 2,398 2,351 2,544 2,496 2,446 2,596	34.64 (No. 16 of 18) 35.95 (19 of 19) 31.77 (11 of 19) 28.79 (6 of 18) 29.24 (6 of 16) 28.79 (6 of 13) 31.02 (7 of 11) 31.20 (16 of 27) 30.58 (15 of 28) 32.45 (22 of 28)	1994-95 1995-96 1996-97 1997-98 1998-99 1999-2000 2000-01 2001-02 2002-03 2003-04	GOALS 306 310 290 258 246 228 249 236 237 208	3.78 (No. 12 of 18) 3.78 (13 of 19) 3.54 (14 of 19) 3.15 (T-10 of 18) 3.00 (5 of 16) 2.78 (7 of 13) 3.04 (7 of 11) 2.95 (19 of 27) 2.96 (19 of 28) 2.60 (14 of 28)
1994-95 1995-96 1996-97 1997-98 1998-99 1999-2000 2000-01 2001-02 2002-03 2003-04 2003-04	SHOTS 2,806 2,948 2,605 2,361 2,398 2,351 2,544 2,496 2,446 2,596 2,579	34.64 (No. 16 of 18) 35.95 (19 of 19) 31.77 (11 of 19) 28.79 (6 of 18) 29.24 (6 of 16) 28.79 (6 of 13) 31.02 (7 of 11) 31.20 (16 of 27) 30.58 (15 of 28) 32.45 (22 of 28) 32.24 (21 of 28)	1994-95 1995-96 1996-97 1997-98 1998-99 1999-2000 2000-01 2001-02 2002-03 2003-04 2004-05	GOALS 306 310 290 258 246 228 249 236 237 208 211	3.78 (No. 12 of 18) 3.78 (13 of 19) 3.54 (14 of 19) 3.15 (T-10 of 18) 3.00 (5 of 16) 2.78 (7 of 13) 3.04 (7 of 11) 2.95 (19 of 27) 2.96 (19 of 28) 2.60 (14 of 28) 2.64 (14 of 28)
1994-95 1995-96 1996-97 1997-98 1998-99 1999-2000 2000-01 2001-02 2002-03 2003-04 2003-04 2004-05 2005-06	SHOTS 2,806 2,948 2,605 2,361 2,398 2,351 2,544 2,496 2,446 2,596 2,579 2,257	34.64 (No. 16 of 18) 35.95 (19 of 19) 31.77 (11 of 19) 28.79 (6 of 18) 29.24 (6 of 16) 28.79 (6 of 13) 31.02 (7 of 11) 31.20 (16 of 27) 30.58 (15 of 28) 32.45 (22 of 28) 32.24 (21 of 28) 28.21 (3 of 27)	1994-95 1995-96 1996-97 1997-98 1998-99 1999-2000 2000-01 2001-02 2002-03 2003-04 2003-04 2004-05 2005-06	GOALS 306 310 290 258 246 228 249 236 237 208 211 275	3.78 (No. 12 of 18) 3.78 (13 of 19) 3.54 (14 of 19) 3.15 (T-10 of 18) 3.00 (5 of 16) 2.78 (7 of 13) 3.04 (7 of 11) 2.95 (19 of 27) 2.96 (19 of 28) 2.60 (14 of 28) 2.64 (14 of 28) 3.44 (23 of 27)
1994-95 1995-96 1996-97 1997-98 1998-99 1999-2000 2000-01 2001-02 2002-03 2003-04 2003-04 2004-05 2005-06 2006-07	SHOTS 2,806 2,948 2,605 2,361 2,398 2,351 2,544 2,496 2,446 2,596 2,579 2,257 2,341	34.64 (No. 16 of 18) 35.95 (19 of 19) 31.77 (11 of 19) 28.79 (6 of 18) 29.24 (6 of 16) 28.79 (6 of 13) 31.02 (7 of 11) 31.20 (16 of 27) 30.58 (15 of 28) 32.45 (22 of 28) 32.24 (21 of 28) 28.21 (3 of 27) 29.26 (9 of 27)	1994-95 1995-96 1996-97 1997-98 1998-99 1999-2000 2000-01 2001-02 2002-03 2003-04 2003-04 2004-05 2005-06 2006-07	GOALS 306 310 290 258 246 228 249 236 237 208 211 275 252	3.78 (No. 12 of 18) 3.78 (13 of 19) 3.54 (14 of 19) 3.15 (T-10 of 18) 3.00 (5 of 16) 2.78 (7 of 13) 3.04 (7 of 11) 2.95 (19 of 27) 2.96 (19 of 28) 2.60 (14 of 28) 2.64 (14 of 28) 3.44 (23 of 27) 3.15 (18 of 27)
1994-95 1995-96 1996-97 1997-98 1998-99 1999-2000 2000-01 2001-02 2002-03 2003-04 2004-05 2005-06 2006-07 2007-08	SHOTS 2,806 2,948 2,605 2,361 2,398 2,351 2,544 2,496 2,446 2,576 2,579 2,257 2,257 2,241 2,483 2,299	34.64 (No. 16 of 18) 35.95 (19 of 19) 31.77 (11 of 19) 28.79 (6 of 18) 29.24 (6 of 16) 28.79 (6 of 13) 31.02 (7 of 11) 31.20 (16 of 27) 30.58 (15 of 28) 32.45 (22 of 28) 32.24 (21 of 28) 28.21 (3 of 27) 29.26 (9 of 27) 31.04 (21 of 29) 28.74 (10 of 29)	1994-95 1995-96 1996-97 1997-98 1998-99 1999-2000 2000-01 2001-02 2002-03 2003-04 2004-05 2005-06 2006-07 2007-08	GOALS 306 310 290 258 246 228 249 236 237 208 211 275 252 226	3.78 (No. 12 of 18) 3.78 (13 of 19) 3.54 (14 of 19) 3.15 (T-10 of 18) 3.00 (5 of 16) 2.78 (7 of 13) 3.04 (7 of 11) 2.95 (19 of 27) 2.96 (19 of 28) 2.60 (14 of 28) 2.64 (14 of 28) 3.44 (23 of 27) 3.15 (18 of 27) 2.83 (14 of 29) 2.78 (12 of 29)
1994-95 1995-96 1996-97 1997-98 1998-99 1999-2000 2000-01 2001-02 2002-03 2003-04 2004-05 2005-06 2006-07 2007-08 2008-09	SHOTS 2,806 2,948 2,605 2,361 2,398 2,351 2,544 2,496 2,446 2,596 2,579 2,257 2,341 2,483 2,299 2,426	34.64 (No. 16 of 18) 35.95 (19 of 19) 31.77 (11 of 19) 28.79 (6 of 18) 29.24 (6 of 16) 28.79 (6 of 13) 31.02 (7 of 11) 31.20 (16 of 27) 30.58 (15 of 28) 32.45 (22 of 28) 32.24 (21 of 28) 28.21 (3 of 27) 29.26 (9 of 27) 31.04 (21 of 29) 28.74 (10 of 29) 30.33 (16 of 29)	1994-95 1995-96 1996-97 1997-98 1998-99 1999-2000 2000-01 2001-02 2002-03 2003-04 2004-05 2005-06 2006-07 2007-08 2008-09	GOALS 306 310 290 258 246 228 249 236 237 208 211 275 252 252 252 226 222 214	3.78 (No. 12 of 18) 3.78 (13 of 19) 3.54 (14 of 19) 3.15 (T-10 of 18) 3.00 (5 of 16) 2.78 (7 of 13) 3.04 (7 of 11) 2.95 (19 of 27) 2.96 (19 of 28) 2.60 (14 of 28) 3.44 (23 of 27) 3.15 (18 of 27) 2.83 (14 of 29) 2.78 (12 of 29) 2.68 (T5 of 29)
1994-95 1995-96 1996-97 1997-98 1998-99 1999-2000 2000-01 2001-02 2002-03 2003-04 2003-04 2003-04 2005-06 2005-06 2006-07 2007-08 2008-09 2009-10	SHOTS 2,806 2,948 2,605 2,361 2,398 2,351 2,544 2,496 2,544 2,546 2,579 2,257 2,257 2,341 2,483 2,299 2,426 2,392	34.64 (No. 16 of 18) 35.95 (19 of 19) 31.77 (11 of 19) 28.79 (6 of 18) 29.24 (6 of 16) 28.79 (6 of 13) 31.02 (7 of 11) 31.20 (16 of 27) 30.58 (15 of 28) 32.45 (22 of 28) 32.24 (21 of 28) 28.21 (3 of 27) 29.26 (9 of 27) 31.04 (21 of 29) 28.74 (10 of 29)	1994-95 1995-96 1996-97 1997-98 1998-99 1999-2000 2000-01 2001-02 2002-03 2003-04 2004-05 2005-06 2006-07 2007-08 2008-09 2009-10	GOALS 306 310 290 258 246 228 249 236 237 208 211 275 252 252 226 222	3.78 (No. 12 of 18) 3.78 (13 of 19) 3.54 (14 of 19) 3.15 (T-10 of 18) 3.00 (5 of 16) 2.78 (7 of 13) 3.04 (7 of 11) 2.95 (19 of 27) 2.96 (19 of 28) 2.60 (14 of 28) 2.64 (14 of 28) 3.44 (23 of 27) 3.15 (18 of 27) 2.83 (14 of 29) 2.78 (12 of 29)
1994-95 1995-96 1996-97 1997-98 1998-99 1999-2000 2000-01 2001-02 2002-03 2003-04 2004-05 2005-06 2006-07 2007-08 2008-09 2009-10 2010-11	SHOTS 2,806 2,948 2,605 2,361 2,398 2,351 2,544 2,496 2,446 2,596 2,579 2,257 2,341 2,483 2,299 2,426	34.64 (No. 16 of 18) 35.95 (19 of 19) 31.77 (11 of 19) 28.79 (6 of 18) 29.24 (6 of 16) 28.79 (6 of 13) 31.02 (7 of 11) 31.02 (16 of 27) 30.58 (15 of 28) 32.45 (22 of 28) 32.24 (21 of 28) 28.21 (3 of 27) 29.26 (9 of 27) 31.04 (21 of 29) 28.74 (10 of 29) 29.90 (T-13 of 30)	1994-95 1995-96 1996-97 1997-98 1998-99 1999-2000 2000-01 2001-02 2002-03 2003-04 2004-05 2005-06 2006-07 2007-08 2008-09 2009-10 2010-11	GOALS 306 310 290 258 246 228 249 236 237 208 211 275 252 252 226 222 214 262	3.78 (No. 12 of 18) 3.78 (13 of 19) 3.54 (14 of 19) 3.15 (T-10 of 18) 3.00 (5 of 16) 2.78 (7 of 13) 3.04 (7 of 11) 2.95 (19 of 27) 2.96 (19 of 28) 2.60 (14 of 28) 3.44 (23 of 27) 3.15 (18 of 27) 2.83 (14 of 29) 2.78 (12 of 29) 2.68 (T5 of 29) 3.28 (27 of 30)
1994-95 1995-96 1996-97 1997-98 1998-99 1999-2000 2000-01 2001-02 2002-03 2003-04 2004-05 2005-06 2006-07 2007-08 2008-09 2009-10 2010-11 2011-12	SHOTS 2,806 2,948 2,605 2,361 2,398 2,351 2,544 2,496 2,446 2,596 2,579 2,257 2,341 2,483 2,299 2,426 2,392 2,391	34.64 (No. 16 of 18) 35.95 (19 of 19) 31.77 (11 of 19) 28.79 (6 of 18) 29.24 (6 of 16) 28.79 (6 of 13) 31.02 (7 of 11) 31.20 (16 of 27) 30.58 (15 of 28) 32.45 (22 of 28) 32.24 (21 of 28) 28.21 (3 of 27) 29.26 (9 of 27) 31.04 (21 of 29) 28.74 (10 of 29) 29.90 (T-13 of 30) 31.46 (22 of 30)	1994-95 1995-96 1996-97 1997-98 1998-99 1999-2000 2000-01 2001-02 2002-03 2003-04 2004-05 2005-06 2006-07 2007-08 2008-09 2009-10 2010-11 2011-12	GOALS 306 310 290 258 246 228 249 236 237 208 211 275 252 226 222 214 262 193	3.78 (No. 12 of 18) 3.78 (13 of 19) 3.54 (14 of 19) 3.15 (T-10 of 18) 3.00 (5 of 16) 2.78 (7 of 13) 3.04 (7 of 11) 2.95 (19 of 27) 2.96 (19 of 28) 2.60 (14 of 28) 3.44 (23 of 27) 3.15 (18 of 27) 2.83 (14 of 29) 2.78 (12 of 29) 2.68 (T5 of 29) 3.28 (27 of 30) 2.54 (5 of 30)
1994-95 1995-96 1996-97 1997-98 1998-99 1999-2000 2000-01 2001-02 2002-03 2003-04 2004-05 2005-06 2006-07 2007-08 2008-09 2009-10 2010-11 2011-12 2012-13	SHOTS 2,806 2,948 2,605 2,361 2,398 2,351 2,544 2,496 2,546 2,579 2,257 2,341 2,483 2,299 2,426 2,392 2,391 2,341	34.64 (No. 16 of 18) 35.95 (19 of 19) 31.77 (11 of 19) 28.79 (6 of 18) 29.24 (6 of 16) 28.79 (6 of 13) 31.02 (7 of 11) 31.20 (16 of 27) 30.58 (15 of 28) 32.45 (22 of 28) 32.24 (21 of 28) 28.24 (21 of 28) 28.24 (21 of 28) 28.24 (21 of 29) 28.74 (10 of 29) 30.33 (16 of 29) 29.90 (T-13 of 30) 31.46 (22 of 30) 30.80 (18 of 30)	1994-95 1995-96 1996-97 1997-98 1998-99 1999-2000 2000-01 2001-02 2002-03 2003-04 2004-05 2005-06 2006-07 2007-08 2008-09 2009-10 2010-11 2011-12 2012-13	GOALS 306 310 290 258 246 228 249 236 237 208 211 275 252 252 252 226 222 214 262 193 207	3.78 (No. 12 of 18) 3.78 (13 of 19) 3.54 (14 of 19) 3.15 (T-10 of 18) 3.00 (5 of 16) 2.78 (7 of 13) 3.04 (7 of 11) 2.95 (19 of 27) 2.96 (19 of 28) 2.60 (14 of 28) 3.44 (23 of 27) 3.15 (18 of 27) 2.83 (14 of 29) 2.78 (12 of 29) 2.68 (T5 of 29) 3.28 (27 of 30) 2.74 (T-14 of 30)
1994-95 1995-96 1996-97 1997-98 1998-99 1999-2000 2000-01 2001-02 2002-03 2003-04 2004-05 2005-06 2006-07 2007-08 2009-10 2010-11 2011-12 2012-13 2013-14	SHOTS 2,806 2,948 2,605 2,361 2,398 2,351 2,544 2,496 2,446 2,596 2,579 2,257 2,341 2,483 2,299 2,426 2,392 2,391 2,341 2,183	34.64 (No. 16 of 18) 35.95 (19 of 19) 31.77 (11 of 19) 28.79 (6 of 18) 29.24 (6 of 16) 28.79 (6 of 13) 31.02 (7 of 11) 31.20 (16 of 27) 30.58 (15 of 28) 32.45 (22 of 28) 32.24 (21 of 28) 28.21 (3 of 27) 29.26 (9 of 27) 31.04 (21 of 29) 28.74 (10 of 29) 29.90 (T-13 of 30) 31.46 (22 of 30) 30.80 (18 of 30) 28.72 (7 of 30)	1994-95 1995-96 1996-97 1997-98 1998-99 1999-2000 2000-01 2001-02 2002-03 2003-04 2003-04 2003-04 2003-04 2005-06 2006-07 2007-08 2009-10 2010-11 2011-12 2012-13 2013-14	GOALS 306 310 290 258 246 228 249 236 237 208 211 275 252 226 222 214 262 193 207 191	3.78 (No. 12 of 18) 3.78 (13 of 19) 3.54 (14 of 19) 3.15 (T-10 of 18) 3.00 (5 of 16) 2.78 (7 of 13) 3.04 (7 of 11) 2.95 (19 of 27) 2.96 (19 of 28) 2.60 (14 of 28) 3.44 (23 of 27) 3.15 (18 of 27) 2.83 (14 of 29) 2.78 (12 of 29) 2.68 (T5 of 29) 3.28 (27 of 30) 2.54 (5 of 30) 2.51 (4 of 30)
1994-95 1995-96 1996-97 1997-98 1998-99 1999-2000 2000-01 2001-02 2002-03 2003-04 2004-05 2005-06 2006-07 2007-08 2009-10 2010-11 2011-12 2012-13 2013-14 2014-15	SHOTS 2,806 2,948 2,605 2,361 2,398 2,351 2,544 2,496 2,446 2,596 2,579 2,257 2,341 2,483 2,299 2,426 2,392 2,391 2,341 2,183 2,123	34.64 (No. 16 of 18) 35.95 (19 of 19) 31.77 (11 of 19) 28.79 (6 of 18) 29.24 (6 of 16) 28.79 (6 of 13) 31.02 (7 of 11) 31.20 (16 of 27) 30.58 (15 of 28) 32.45 (22 of 28) 32.24 (21 of 28) 28.21 (3 of 27) 29.26 (9 of 27) 31.04 (21 of 29) 28.74 (10 of 29) 29.90 (T-13 of 30) 31.46 (22 of 30) 30.80 (18 of 30) 28.72 (7 of 30) 27.93 (3 of 30)	1994-95 1995-96 1996-97 1997-98 1998-99 1999-2000 2000-01 2001-02 2002-03 2003-04 2003-04 2003-04 2004-05 2005-06 2006-07 2007-08 2009-10 2010-11 2011-12 2012-13 2013-14 2014-15	GOALS 306 310 290 258 246 228 249 236 237 208 211 275 252 226 222 214 262 193 207 191 198	3.78 (No. 12 of 18) 3.78 (13 of 19) 3.54 (14 of 19) 3.15 (T-10 of 18) 3.00 (5 of 16) 2.78 (7 of 13) 3.04 (7 of 11) 2.95 (19 of 27) 2.96 (19 of 28) 2.60 (14 of 28) 2.60 (14 of 28) 3.44 (23 of 27) 3.15 (18 of 27) 2.83 (14 of 29) 2.78 (12 of 29) 2.68 (T5 of 29) 3.28 (27 of 30) 2.54 (5 of 30) 2.51 (4 of 30) 2.51 (4 of 30) 2.61 (T-9 of 30)
1994-95 1995-96 1996-97 1997-98 1998-99 1999-2000 2000-01 2001-02 2002-03 2003-04 2004-05 2005-06 2006-07 2007-08 2009-10 2010-11 2011-12 2012-13 2013-14 2014-15 2015-16	SHOTS 2,806 2,948 2,605 2,361 2,398 2,351 2,544 2,496 2,446 2,596 2,579 2,257 2,341 2,483 2,299 2,426 2,392 2,391 2,341 2,183 2,123 2,339	34.64 (No. 16 of 18) 35.95 (19 of 19) 31.77 (11 of 19) 28.79 (6 of 18) 29.24 (6 of 16) 28.79 (6 of 13) 31.02 (7 of 11) 31.20 (16 of 27) 30.58 (15 of 28) 32.45 (22 of 28) 32.24 (21 of 28) 28.21 (3 of 27) 29.26 (9 of 27) 31.04 (21 of 29) 28.74 (10 of 29) 29.90 (T-13 of 30) 31.46 (22 of 30) 30.80 (18 of 30) 28.72 (7 of 30) 27.93 (3 of 30) 30.78 (16 of 30)	1994-95 1995-96 1996-97 1997-98 1998-99 1999-2000 2000-01 2001-02 2002-03 2003-04 2004-05 2005-06 2006-07 2007-08 2009-10 2010-11 2011-12 2012-13 2013-14 2014-15 2015-16	GOALS 306 310 290 258 246 228 249 236 237 208 211 275 252 226 222 214 262 193 207 191 198 228	3.78 (No. 12 of 18) 3.78 (13 of 19) 3.54 (14 of 19) 3.15 (T-10 of 18) 3.00 (5 of 16) 2.78 (7 of 13) 3.04 (7 of 11) 2.95 (19 of 27) 2.96 (19 of 28) 2.60 (14 of 28) 2.60 (14 of 28) 3.44 (23 of 27) 3.15 (18 of 27) 2.83 (14 of 29) 2.78 (12 of 29) 2.68 (T5 of 29) 3.28 (27 of 30) 2.54 (5 of 30) 2.51 (4 of 30) 2.51 (4 of 30) 2.61 (T-9 of 30) 3.00 (19 of 30)

# WOLVES TOP 35 ALL-TIME SCORERS

PLAYER	GP	G	Α	PTS	PIM
1. Steve Maltais	839	454	497	951	1,061
2. Rob Brown	369	157	326	483	483
3. Darren Haydar	342	128	240	368	257
4. Brett Sterling	408	193	169	362	470
5. Jason Krog	282	98	244	342	106
6. Bob Nardella	476	59	239	298	331
7. Steve Larouche	203	84	144	228	168
8. Chris Marinucci	240	99	121	220	77
9. Steve Martins	262	64	129	193	307
10. Derek MacKenzie	377	83	101	184	441
11. Niklas Andersson	183	70	107	177	189
12. Kevin Doell	375	69	106	175	414
13. J.P. Vigier	201	83	84	167	136
14. Brian Wiseman	148	50	110	160	169
15. Tom Tilley	231	17	141	158	123
16. Spencer Machacek	223	64	86	150	136
17. Cory Larose	143	48	98	146	119
18. Ty Rattie	215	71	70	141	79
19. Joey Crabb	256	55	84	139	224
20. Tim Bergland	361	53	81	134	187
21. Pat Cannone	196	50	83	133	72
22. Scott Pearson	217	76	44	120	503
23. Tim Breslin	330	37	82	119	298
24. Guy Larose	251	44	71	115	256
25. Brian Noonan	162	51	64	115	183
26. Nathan Oystrick	205	37	77	114	317
27. Kip Miller	110	30	81	111	80
28. Jared Ross	169	32	75	107	89
29. Jordan LaVallee	219	55	52	107	257
30. Dan Plante	306	58	49	107	292
31. Karl Stewart	207	48	58	106	596
32. Dan Currie	134	57	44	101	71
33. Wade Megan	136	44	55	99	109
34. Michael Davies	208	47	52	99	74
35. Kamil Piros	165	39	59	98	52

### TOP IO IN GOALS

1.	Steve Maltais	454
2.	Brett Sterling	193
3.	Rob Brown	157
4.	Darren Haydar	128
5.	Chris Marinucci	99
6.	Jason Krog	98
7.	Steve Larouche	84
8.	J.P. Vigier	83
9.	Derek MacKenzie	83
10.	Scott Pearson	76

### **TOP IO IN ASSISTS**

1. Steve Maltais	497
2. Rob Brown	326
3. Jason Krog	244
4. Darren Haydar	240
5. Bob Nardella	239
6. Brett Sterling	169
7. Steve Larouche	144
8. Tom Tilley	141
9. Steve Martins	129
10. Chris Marinucci	121

### TOP IO IN PENALTY MINUTES

1.	Steve Maltais	1,061
2.	Kevin MacDonald	664
3.	Boris Valabik	609
4.	Karl Stewart	596
5.	Andre Deveaux	531
6.	Scott Pearson	503
7.	Rob Brown	483
8.	Brett Sterling	470
9.	Chris LiPuma	468
10.	Glen Featherstone	452

### TOP IO IN GAMES PLAYED (SEASONS)

1.	Steve Maltais	839 (11)
2.	Bob Nardella	476 (9)
3.	Brett Sterling	408 (7)
4.	Derek MacKenzie	377 (7)
5.	Kevin Doell	375 (7)
6.	Rob Brown	369 (5)
7.	Brian Sipotz	369 (6)
8.	Tim Bergland	361 (5)
9.	Darren Haydar	342 (5)
10	The Development	220 (5)

10. Tim Breslin 330 (5)

### TOP IO IN WINS

1.	Wendell Young	169
2.	Matt Climie	70
3.	Kari Lehtonen	61
4.	Jordan Binnington	59
5.	Michael Garnett	56
6.	Ray LeBlanc	53
7.	Ondrej Pavelec	51
8.	Norm Maracle	43
9.	Peter Mannino	42
10.	Jake Allen	33

### TOP IO IN GAMES PLAYED

1.	Wendell Young	322
2.	Matt Climie	145
3.	Ray LeBlanc	127
4.	Jordan Binnington	119
5.	Michael Garnett	116
6.	Kari Lehtonen	102
7.	Norm Maracle	100
8.	Ondrej Pavelec	93
9.	Peter Mannino	80
10.	Frederic Cassivi	67

### TOP IO IN SHUTOUTS

1.	Wendell Young*	18
2.	Matt Climie	9
3.	Kari Lehtonen	8
4.	Jake Allen	7
5.	Jordan Binnington	6
6.	Eddie Lack	5
	Norm Maracle	5
	Ondrej Pavelec	5
9.	Pheonix Copley	4
	Michael Garnett	4
	Ray LeBlanc**	4
	Richard Shulmistra	4

\* one shared with LeBlanc, one shared with Rick DiPietro

#### \*\* one shared with Young

### TOP IO IN SAVES

1.	Wendell Young	8,467
2.	Matt Climie	3,753
3.	Ray LeBlanc	3,327
4.	Jordan Binnington	3,079
5.	Kari Lehtonen	2,923
6.	Michael Garnett	2,848
7.	Norm Maracle	2,649
8.	Ondrej Pavelec	2,548
9.	Peter Mannino	1,872
10.	Frederic Cassivi	1,758

### TOP 10 IN MINUTES

1.	Wendell Young	17,912
2.	Matt Climie	8,341
3.	Jordan Binnington	6,839
4.	Ray LeBlanc	6,628
5.	Michael Garnett	6,357
6.	Kari Lehtonen	5,941
7.	Ondrej Pavelec	5,508
8.	Peter Mannino	4,258
9.	Norm Maracle	4,152
10.	Frederic Cassivi	3,707

### TOP IO IN ASSISTS

1.	Wendell Young	17
2.	Norm Maracle	5
3.	Matt Climie	5
4.	Kari Lehtonen	4
5.	Michael Garnett	3
	Robert Gherson	3
	Ray LeBlanc	3
	Peter Mannino	3
9.	Fred Brathwaite	2
	Frederic Cassivi	2
	Eddie Lack	2
	Edward Pasquale	2
	Oscar Dansk	2

77

# HISTORY AND RECORDS ALL-TIME POSTSEASON SCORING

PLAYER	GP	G	A	PTS	PLAYER	GP	G	А	PTS
Steve Maltais	142	63	65	128	Kenny Agostino	10	5	5	10
Rob Brown	63	18	60	78	Niko Dimitrakos	14	3	7	10
Jason Krog	53	22	46	68	Simon Gamache	9	7	2	9
Bob Nardella	101	17	44	61	Dmitrij Jaskin	9	4	5	9
Darren Haydar	44	26	33	59	Dan Currie	9	5	4	9
Steve Larouche	53	27	25	52	Eric Healey	10	3	6	9
Steve Martins	59	9	27	36	Kevin Miller	10	2	7	9
Brett Sterling	44	16	17	33	Ted Drury	14	5	4	9
Scott Pearson	46	21	12	33	Shane Harper	14	2	7	9
Chris Marinucci	48	15	15	30	Mark Popovic	15	3	6	9
J.P. Vigier	48	15	14	29	Stephen Weiss	18	2	7	9
Tom Tilley	44	4	24	28	Jamie Baker	22	4	5	9
Alexander Semak	22	10	17	27	Kurtis Foster	33	2	7	9
Nathan Oystrick	53	5	22	27	Steve Bancroft	9	1	7	8
Niklas Andersson	35	9	17	26	Brian Swanson	10	4	4	8
Joel Kwiatkowski	24	10	15	25	Samuel Blais	10	3	5	8
Andreas Karlsson	32	8	17	25	Brent Regner	12	3	5	8
Derek MacKenzie	62	16	9	25	Zdenek Blatny	22	2	6	8
Kevin Doell	54	11	13	24	Tim Bergland	26	4	4	8
Cory Larose	33	9	10	19	Pat Cannone	14	4	8	8
Kevin Dahl	49	5	14	19	Mark Mancari	5	0	7	7
Marc Rodgers	22	9	9	18	Jesse Belanger	14	3	4	7
Tommi Santala	28	6	12	18	Ty Rattie	21	3	4	7
Brian Noonan	32	5	12	18	Travis Roche	18	1	4 6	7
Kamil Piros	32 34	7	11	18	Andre Deveaux	38	3	0 4	7
Guy Larose	54 66	6	12	18	Brian Sipotz	55	1	4 6	7
Dan Snyder	22	7	12	10	Keith Aucoin	9	2	0 4	6
Jordan LaVallee	38	10	6	16	Chris Butler	9	1	4 5	6
Matt Anderson	30 38	2	0 14	16		9 10	3	3	6
Joey Crabb	30 44	7	14 9	16	Andrew Agozzino Daniel Corso	10	3 1	5 5	6
Brian Fahey	39	5	10	15	Vince Dunn	10	1	5	6
Dan Plante	39 48	5	10	15	Shawn Heins	10	1	5	6
Jesse Schultz	40 24	8	6	13 14	Greg Andrusak	10	1	5	6
Tim Stapleton	24 14	o 4	9	14	Johnny Pohl	14	3	3	6
Chris Ferraro	14	4 5	8	13	Ivan Vishnevskiy	14	3 0	5 6	6
Bryan Little	24	8	о 5	13	Trevor Byrne	14	2	6 4	6
Joe Corvo	24 27	о 4	9	13	Andy Delmore	15	0	4	6
Colin Stuart	39	5	8	13	Joe DiPenta	44	2	4	6
Glen Featherstone	39	3	10	13	Adam Musil	6	3	2	5
Anthony Stewart	39 13	3 9	3	12	Doug Barrault	9	2	2	5
Lonny Bohonos	18	3	9	12	Kevin Pozzo	9	2	3	5
Arturs Kulda	36	2	10	12	Jean-Pierre Dumont	10	4	5 1	5
Tim Breslin	30 41	4	8	12	Jordan Schmaltz	8	4	4	5
Dallas Eakins	41 64	4 2	o 10	12	Todd White	0 10	1	4	5
	64 13	2 7	10 4	12	Adam Cracknell	10	4	4	э 5
Spencer Machacek			•				•	•	
Joe Motzko	16	2	9 7	11	Michael Davies	14	1 2	4 3	5 5
Brad Larsen Yuri Butsayev	18 22	4 7	4	11	Paul Kruse	16	2	3 4	5 5
1				11	Stephen Baby	16			
Karl Stewart	22	6	5	11	Gord Dineen	16 19	0	5	5
Brad Tapper	28	4	7	11	Brian Maloney	18	3	2	5
Kirill Safronov	34 45	3	8	11	Petteri Lindbohm	14 10	1	4	5
Mike Weaver	45 52	3	8	11	Matt Martin	19 22	0	5	5
Ben Simon	52	3	8	11	Boris Valabik	32	3	2	5

PLAYER	GP	G	А	PTS	PLAYER	GP	G	Α	PTS
Garnet Exelby	34	0	5	5	Christian Hanson	9	2	0	2
Greg Pankewicz	5	4	0	4	Tavlor Chorney	9	1	1	2
Magnus Paajarvi	5	3	1	4	Tyler Shattock	9	1	1	2
Brad Hunt	5	1	3	4	Joel Edmundson	10	2	0	2
Derek Plante	8	3	1	4	Jean-Yves Leroux	10	1	1	2
Alex Friesen	10	1	3	4	Brendan Yarema	10	0	2	2
Jack Duffy	9	0	4	4	Noah Welch	14	Ő	2	2
Ravil Gusmanov	11	1	3	4	Brad Schell	15	Ő	2	2
Aris Brimanis	16	3	1	4	Kip Brennan	18	1	1	2
Wendell Young	45	0	4	4	Joe Frederick	1	1	0	1
Zac Leslie	3	1	2	3	Clayton Young	1	0	1	1
Steve Reinprecht	4	2	1	3	Michael Garnett	2	Ő	1	1
Sebastian Wannstrom	6	1	2	3	Oscar Dansk	2	Õ	1	1
Jake Walman	8	2	1	3	Tobias Lindberg	2	0	1	1
Wade Megan	8	2	1	3	Mathieu Brodeur	3	1	0	1
Ty Loney	8	1	2	3	Evgeny Davydov	3	1	0	1
Mark Cundari	9	1	2	3	Keegan Kolesar	3	1	Ő	1
Mark Hartigan	9	1	2	3	Teemu Pulkkinen	3	1	0	1
Greg Hawgood	10	1	2	3	Byron Bitz	3	0	1	1
Mackenzie MacEachern	10	2	1	3	Brent Gretzky	3	Õ	1	1
Tage Thompson	10	2	1	3	Steve Konroyd	3	0	1	1
Lonnie Loach	10	0	3	3	Shawn Rivers	3	0	1	1
Nathan Longpre	11	2	1	3	Yann Sauve	3	0	1	1
Al Secord	12	2	1	3	Tomas Hyka	3	0	1	1
Kevin MacDonald	12	0	3	3	, Stefan Matteau	3	0	1	1
Riley Holzapfel	14	0	3	3	Griffin Reinhart	3	0	1	1
David Shaw	16	0	3	3	Kelly Perrault	4	0	1	1
Tim Wedderburn	18	1	2	3	Brad Purdie	4	0	1	1
Jeremy Mylymok	32	1	2	3	Scooter Vaughan	4	0	1	1
Nicklas Jensen	2	2	0	2	Colin Fraser	5	1	0	1
Lee Davidson	3	2	0	2	Adam Burish	5	0	1	1
Brian Wiseman	3	1	1	2	Kevin Connauton	5	0	1	1
Philip Holm	3	1	1	2	Taylor Matson	5	0	1	1
Brian Pellerin	3	0	2	2	Ryan Parent	5	0	1	1
Jason Garrison	3	0	2	2	Mike Hamilton	6	1	0	1
T.J. Tynan	3	0	2	2	Steve Gosselin	6	0	1	1
Brett Hauer	4	2	0	2	Andrew Kozek	7	0	1	1
Phil Bourque	4	0	2	2	Bryce Gervais	8	0	1	1
Gord Donnelly	4	0	2	2	Jordan Caron	9	0	1	1
Troy Murray	4	0	2	2	Eric Selleck	9	0	1	1
Mike Taylor	4	0	2	2	Morgan Ellis	10	0	1	1
Tim Miller	5	2	0	2	Ville Husso	10	0	1	1
Jeremy Welsh	5	1	1	2	Greg Stewart	10	0	1	1
Jordan Schroeder	5	1	1	2	Libor Ustrnul	11	0	1	1
Bill Sweatt	5	1	1	2	Stephane Beauregard	14	0	1	1
Brendan Bell Nolan Baumgartnar	5	0	2	2	Francis Lessard	16	0	1	1
Nolan Baumgartner	5	0	2	2	David Craievich	17	0	1	1
Jani Hakanpaa	7	0	2	2	Braydon Coburn	18	0	1	1
Guillaume Desbiens	7	0	2	2	Kari Lehtonen	26	0	1	1
Paul Koch	7	0	2	2					
Paul Postma Darryl Lafrance	7	0 1	2 1	2 2					
James Wisniewski	8 5	0	2	2					
Jailles Misillemski	Э	U	2	2					

### WINS

Wendell Young	21
Ondrej Pavelec	16
Kari Lehtonen	16
Pasi Nurminen	15
Stephane Beauregard	10
Michael Garnett	10
Richard Shulmistra	7
Andrei Trefilov	7
Peter Mannino	6
Ville Husso	4
Jake Allen	3
Norm Maracle	3
Jordan Binnington	2
Frederic Cassivi	2
Eddie Lack	2
Pat Jablonski	2
Drew MacIntyre	1
Fred Brathwaite	1

### **GAMES PLAYED**

45
26
24
21
14
13
12
10
10
10
9
9
5
7
7
5
5
3
3
2
2
2
1

### SAVES

Wendell Young	1,229
Kari Lehtonen	803
Ondrej Pavelec	649
Pasi Nurminen	593
Michael Garnett	350
Stephane Beauregard	314
Peter Mannino	272
Ville Husso	265
Richard Shulmistra	243
Jordan Binnington	220
Andrei Trefilov	207
Jake Allen	204
Norm Maracle	202
Frederic Cassivi	169
Eddie Lack	121
Fred Brathwaite	117
Drew MacIntyre	100
Ray LeBlanc	78
Pat Jablonski	73
Max Lagace	72
Oscar Dansk	51
Matt Climie	33
Robert Gherson	3

### MINUTES

Wendell Young	2,594
Kari Lehtonen	1,646
Ondrej Pavelec	1,438
Pasi Nurminen	1,267
Stephane Beauregard	820
Michael Garnett	794
Peter Mannino	653
Richard Shulmistra	591
Ville Husso	536
Norm Maracle	517
Jake Allen	511
Andrei Trefilov	489
Jordan Binnington	398
Frederic Cassivi	354
Eddie Lack	304
Fred Brathwaite	260
Drew MacIntyre	228
Pat Jablonski	185
Ray LeBlanc	175
Max Lagace	117
Oscar Dansk	117
Matt Climie	61
Robert Gherson	17

## POSTSEASON SHUTOUTS

#### OPPONENT

wenden toung
Stephane Beauregard
Wendell Young
Andrei Trefilov
Andrei Trefilov
Richard Shulmistra
Richard Shulmistra
Pasi Nurminen
Pasi Nurminen
Norm Maracle
Kari Lehtonen
Kari Lehtonen
Kari Lehtonen
Michael Garnett
Fred Brathwaite
Ondrej Pavelec
Ondrej Pavelec
Peter Mannino
Peter Mannino
Drew MacIntyre
Jake Allen

Wendell Young

OPPONENT
at Manitoba
vs. Detroit
at Houston
at Houston
vs. Grand Rapids
vs. Manitoba
vs. Manitoba
vs. Houston
vs. Bridgeport
vs. Hershey
vs. Grand Rapids
at Houston
vs. Manitoba
vs. Iowa
vs. Hamilton
at Milwaukee
vs. Toronto
vs. Milwaukee
at Milwaukee
vs. Texas
vs. Rochester

#### ROUND Western Conference Quarterfinal **Turner Cup Final** Western Conference Final Western Conference Final **Turner Cup Final** Western Conference Final Western Conference Final Western Conference Final Calder Cup Final Western Conference Quarterfinal West Division Quarterfinal West Division Semifinal Western Conference Final West Division Final Western Conference Final West Division Semifinal Western Conference Final West Division Semifinal West Division Semifinal West Division Final Western Conference Quarterfinal

DATE April 22, 1998 40 saves June 15, 1998 29 saves May 18, 1999 30 saves May 19, 2000 20 saves 32 saves May 28, 2000 May 5, 2001 24 saves May 13, 2001 42 saves 30 saves May 19, 2002 May 30, 2002 28 saves April 20, 2003 26 saves April 18, 2004 37 saves April 23, 2005 25 saves 26 saves May 21, 2005 May 2, 2007 28 saves May 25, 2007 37 saves April 26, 2008 30 saves May 18, 2008 24 saves April 16, 2010 23 saves April 19, 2010 29 saves May 9, 2010 28 saves May 1, 2014 18 saves 1

REGULAR SEASON								PLAY	OFFS/				/
1994-95		GP	G	A	PTS	PIM		GP	G	A	PTS	PIM	
Steve Maltais		79	57	41	98	145		3	1	1	2	0	
Brian Wiseman*		75	17	55	72	52		3	1	1	2	4	
Lee Davidson		76	28	36	64	36		3	2	0	2	2	
Bob Nardella*		74	9	40	49	36		3	1	2	3	0	
Todd Harkins		52	18	25	43	136		-	-	-	-	-	
Shawn Rivers		68	8	29	37	69		3	0	1	1	0	
Al Secord		59	13	20	33	195		3	1	1	2	19	
Tim Bergland		81	12	21	33	70		3	1	2	3	4	
Ted Crowley		53	8	23	31	68		-	-	-	-	-	
Ed Courtenay		47	14	16	30	20		-	-	-	-	-	
Tim Breslin		71	7	21	28	62		3	1	1	2	0	
Gordie Roberts		68	6	22	28	80		3	0	0	0	4	
Evgeny Davydov		18	10	12	22	26		3	1	0	1	0	
(TOTALS)		29	12	13	25	40		-	-	-	-	-	
Todd Gillingham		54	8	11	19	208		-	-	-	-	-	
Jack Duffy*		69	3	11	14	98		3	0	3	3	4	
Kevin MacDonald		75	1	12	13	390		3	0	0	0	17	
Marian Kacir*		29	4	6	10	6		-	-	-	-	-	
Clayton Young		21	2	7	9	54		1	0	1	1	2	
(TOTAL)		68	19	16	35	194		-	-	-	-	-	
Jeff Rohlicek		18	4	4	8	13		-	-	-	-	-	
Frank Evans*		26	3	4	7	49		2	0	0	0	2	
(TOTAL)		67	5	7	12	160		-	-	-	-	-	
Mick Kempffer*		35	2	5	7	26		-	-	-	-	-	
Alexander Selivanov		14	4	1	5	8		-	-	-	-	-	
(TOTAL)		18	4	4	8	10		-	-	-	-	-	
Greg Walters		18	1	4	5	110		2	0	0	0	0	
(TOTALS)		62	5	13	18	252		-	-	-	-	-	
Brian Pellerin		24	4	1	5	80		3	0	2	2	13	
(TOTAL)		70	7	8	15	256		-	-	-	-	-	
Steve Konroyd		16	2	2	4	4		3	0	1	1	2	
Steve Gosselin*		19	2	2	4	43		1	0	0	0	2	
(TOTAL)		47	7	7	14	79		-	-	-	-	-	
Justin Duberman		13	1	3	4	39		-	-	-	-	-	
Joe Crowley		17	2	1	3	32		-	-	-	-	-	
lan Kidd		22	2	0	2	20		-	-	-	-	-	
Ray LeBlanc		44	0	2	2	12		3	0	0	0	2	
Sylvain Blouin		1	0	0	0	2		-	-	-	-	-	
Richard Pion		2	0	0	0	0		-	-	-	-	-	
Rick Tabaracci		2	0	0	0	2		-	-	-	-	-	
Jason Rushton*		2	0	0	0	10		-	-	-	-	-	
Pat Jablonski		4	0	0	0	2		-	-	-	-	-	
Grant Sjerven*		7	0	0	0	0		-	-	-	-	-	
Wendell Young		37	0	0	0	4		-	-	-	-	-	
GOALTENDER	GP	MIN	RE				GAA	GP	MIN	REC			GAA
		2,375	19-14	4-6	1	129	3.26	3	178	0-3	30	14	4.73
Ray LeBlanc	44												
Wendell Young	37	1,882	14-1			112	3.57	-	-	-	-	-	-
Wendell Young Grant Sjerven*	37 7	1,882 252	0-3	8-1	0	18	4.29	-	-	-	-	-	-
Wendell Young	37	1,882		8-1 •0							- - -		

HISTORY AND RECORDS

REGULAR SEASON			_		_	_		PL/	AYOFFS				/
1995-96		GP	G	A	PTS	PIM		GP	G	A	PTS	PIM	
Rob Brown		79	52	91	143	100		9	4	11	15	6	
Steve Maltais		81	56	66	122	161		9	7	7	14	20	
Brian Wiseman		73	33	55	88	117		-	-	-	-	_	
Dan Currie		79	39	34	73	53		9	5	4	9	12	
Steve Bancroft		64	9	41	50	91		9	1	7	8	22	
(TOTAL)		79	12	51	63	113		-	-	-	-	-	
Doug Barrault		54	12	18	30	39		9	2	3	5	6	
(TOTAL)		73	17	27	44	55		-	-	-	-	-	
Tim Bergland		81	9	19	28	45		9	0	1	1	4	
Greg Pankewicz		45	9	16	25	164		5	4	0	4	8	
Tim Breslin		62	11	11	22	56		9	2	2	4	12	
Steve Gosselin		72	5	17	22	156		3	0	1	1	6	
Lee Davidson		18	6	14	20	18		-	-	-	-	-	
Al Secord		47	8	8	16	108		9	1	0	1	4	
Brian Pellerin		57	4	8	12	148		9	0	0	0	13	
Jack Duffy		58	1	11	12	83		6	0	1	1	4	
Greg Walters		50	4	7	11	254		5	0	0	0	12	
Darryl Lafrance*		42	5	5	10	20		5	0	0	0	2	
Eric DuBois		45	2	8	10	39		-	-	-	-	-	
(TOTAL)		65	3	13	16	79		-	-	-	-	-	
Kevin Pozzo*		51	3	6	9	97		9	2	3	5	6	
Lee Norwood		21	2	6	8	26		-	-	-	-	-	
Kevin MacDonald		75	2	6	8	274		9	0	3	3	23	
Shawn Rivers		21	3	4	7	22		-	-	-	-	-	
Darcy Werenka		12	2	5	7	10		-	-	-	-	-	
Corey Beaulieu		49	0	7	7	124		6	0	0	0	4	
(TOTAL)		60	0	8	8	153		-	-	-	-	-	
Doug Crossman		8	1	4	5	2		6	1	1	2	0	
Greg Smyth		15	1	3	4	53		-	-	-	-	-	
Wendell Young		61	0	4	4	60		9	0	1	1	12	
Blair Scott		14	0	2	2	32		-	-	-	-	-	
Todd Reirden*		31	0	2	2	39		9	0	2	2	16	
Ray LeBlanc		31	0	1	1	2		-	-	-	-	-	
Bob McGill		8	0	0	0	6		-	-	-	-	-	
GOALTENDER	GP	MIN	RE		S0	GA	GAA	GP	MIN	RE	c. so	GA	GAA
Ray LeBlanc	31	1,614	10-14		0	97	3.61	-	-	-		-	-
Wendell Young	61	3,285	30-2	0-6	1	199	3.63	9	540	4-	5 0	30	3.33

\* denotes rookie

**RECORDS AND HISTORY** 

REGULAR SEASON			_		_	_		7	PLAY	OFFS				
1996-97		GP	G	Α	PTS	PIN	1	1	GP	G	A	PTS	PIM	
Rob Brown		76	37	80	117	98	-		4	2	4	6	16	
Steve Maltais		81	60	54	114	62			4	2	0	2	4	
Kip Miller		43	11	41	52	32			-	-	_	-	-	
Troy Murray		81	21	29	50	63			4	0	2	2	2	
Tim Bergland		82	20	22	42	26			4	1	1	2	0	
Brett Hauer		81	10	30	40	50			4	2	0	2	4	
Brad Purdie*		61	14	22	36	28			4	0	1	1	4	
Dan Currie		55	18	10	28	18			-	-	-	-	-	
Darryl Lafrance		47	12	14	26	18			3	1	1	2	0	
Mike Taylor		43	8	16	24	60			4	0	2	2	0	
(TOTAL)		45	8	16	24	62			-	-	-	-	-	
Denny Felsner		39	10	12	22	4			-	-	-	-	-	
Phil Bourque		77	7	14	21	50			4	0	2	2	2	
Steve Gosselin		48	3	16	19	56			-	-	-	-	-	
Steve Bancroft		39	6	10	16	66			-	-	-	-	-	
Todd Reirden		57	3	10	13	108			-	-	-	-	-	
Paul Koch		39	4	8	12	34			4	0	2	2	10	
(TOTAL)		41	4	8	12	34			-	-	-	-	-	
Tim Breslin		44	2	10	12	18			4	0	2	2	4	
Brian Farrell		22	5	5	10	16			4	2	0	2	4	
(TOTAL)		67	13	12	25	52			-	-	-	-	-	
Shawn Penn*		62	3	7	10	208	}		4	0	0	0	6	
Doug Barrault		16	3	5	8	12			-	-	-	-	-	
Gord Donnelly		59	3	5	8	144			4	0	2	2	28	
(TOTAL)		64	3	5	8	169			-	-	-	-	-	
Ryan Hughes		14	2	6	8	12			-	-	-	-	-	
Robert Dirk		31	1	5	6	26			3	0	0	0	0	
(TOTAL)		79	3	13	16	62			-	-	-	-	-	
Kerry Toporowski		51	1	4	5	231			1	0	0	0	29	
Aaron Keller*		23	1	3	4	4			-	-	-	-	-	
Jean-Guy Trudel		6	1	2	3	2			-	-	-	-	-	
(TOTAL)		18	2	7	9	6			-	-	-	-	-	
Kelly Perrault		8	0	3	3	6			4	0	1	1	6	
Joe Frederick		8	1	1	2	14			1	1	0	1	0	
(TOTAL)		65	19	13	32	106			-	-	-	-	-	
Ray LeBlanc		38	0	1	1	2			-	-	-	-	-	
Wendell Young		52	0	1	1	16			4	0	0	0	0	
Mike Pomichter		2	0	0	0	0			-	-	-	-	-	
Brad Barton		3	0	0	0	0			-	-	-	-	-	
Jon Hillebrandt		2	0	0	0	0			-	-	-	-	-	
(TOTAL)		3	0	0	0	0			-	-	-	-	-	
Darren Maloney		8	0	0	0	6			-	-	-	-	-	
(TOTAL)		11	0	0	0	8			-	-	-	-	-	
GOALTENDER	GP	MIN	RE		<b>SO</b>	GA	GAA		GP	MIN	REC	. SO	GA	GAA
Ray LeBlanc	38 52	1,911	15-14	. –	2	103	3.23		-	- 25(	-	-	-	-
Wendell Young	52	2,932	25-2	1-4	2	170	3.48		4	256	1-3	0	13	3.04

REGULAR SEASON								Р	LAY	OFFS				
1997-98		GP	G	A	PTS	PIN	1	6	ЭP	G	Α	PTS	PIM	
Steve Maltais		82	46	57	103	120		-	22	8	11	19	28	
Chris Marinucci		78	27	48	75	35		2	22	7	6	13	12	
Alexander Semak		67	26	35	61	90		2	22	10	17	27	35	
Steve Martins		78	20	41	61	122		i	21	6	14	20	28	
Tom Tilley		73	9	49	58	49		-	22	2	17	19	14	
Ravil Gusmanov		56	27	28	55	26			11	1	3	4	19	
Scott Pearson		78	34	17	51	225	i		22	12	6	18	50	
Bob Nardella		65	13	35	48	40			22	5	13	18	24	
Jamie Baker		53	11	34	45	80			22	4	5	9	42	
Tim Breslin		81	10	26	36	90 05			21	1 0	3	4	22	
Matt Martin		78 63	7 9	22 16	29 25	95 26			19 1	0	5 0	5 0	24 0	
Doug Barrault Steve Larouche		63 13	9	10	25 19	20			22	9	11	20	0 14	
(TOTAL)		81	32	54	86	60		-	_	-	-	20	-	
Tim Bergland		49	8	10	18	18		1	0	2	0	2	16	
Kevin Dahl		45	8	9	17	61			20	1	8	9	32	
Alexander Godynyuk		50	5	11	16	85			1	0	Õ	Ó	0	
Marc Potvin		81	4	8	12	170			10	0	0	0	22	
Marc Rodgers		11	5	5	10	22		2	22	9	9	18	10	
(TOTAL)		72	25	27	52	83			-	-	-	-	-	
Jeff Bes		24	3	5	8	20			-	-	-	-	-	
Paul Koch		70	1	7	8	99			-	-	-	-	-	
Jeremy Mylymok		8	0	2	2	2			22	0	1	1	49	
(TOTAL)		78	1	5	6	289	)		-	-	-	-	-	
Dave Paradise		11	3	2	5	12			-	-	-	-	-	
Dennis Vial		24	1	3	4	86			1	0	0	0	2	
Craig Binns*		37	1	3	4	56			-	_	_	_	-	
Matt Oates		8 51	0 0	3 3	3 3	2			- 9					
Wendell Young Jason Hehr		3	1	3 0	3 1	52 0			9	0	1	1	6	
Chad Remackel		3	0	1	1	0			_	_	_	_	_	
Rick Emmett		1	0	0	0	0			_	-	_	_	_	
Hugo Proulx		1	0	0	0	0			_	-	_	_	_	
(TOTAL)		4	Ő	Ő	Ő	2			-	-	-	-	-	
Stephane Brochu		1	0	0	0	0			-	-	-	-	-	
(TOTAL)		5	0	0	0	2			-	-	-	-	-	
Bobby Marshall		2	0	0	0	0			-	-	-	-	-	
Brad Barton		3	0	0	0	0			-	-	-	-	-	
David Craievich		3	0	0	0	2		1	17	0	1	1	6	
Shawn Reid		3	0	0	0	2			-	-	-	-	-	
(TOTAL)		5	0	0	0	4			-	-	-	-	-	
Mark Richards		7	0	0	0	0			-	-	-	-	-	
Bruce Bell		8	0	0	0	16			_	_	_	_	-	
(TOTAL) Stanbana Depuragard		10	0 0	0	0 0	18						-		
Stephane Beauregard		18	-	0	-	0			4 _	0	1 -	 _	20	
Ray LeBlanc		14	0	0	0	0			-	-	-	_	-	
	GP	MIN	RE			GA	GAA		βP	MIN	REC	. SO		GAA
Mark Richards	7	350	5-1-			16	2.75		-	-	-	-	-	-
Ray LeBlanc	14	728	9-3			34	2.80	1	-	-	-	-	-	-
Wendell Young	51 10	2,912	31-14			149	3.07	1	9	515	5-3		24	2.79
Stephane Beauregard	18	918	10-6	-0	1	49	3.20	'	4	820	10-4	1	36	2.63
								I					* dan	atao rookio

REGULAR SEASON								PLAY	OFFS				/
1998-99		GP	G		PTS	РІМ	1	GP			PTS	РІМ	/
Steve Maltais		6P 82	<b>G</b> 56	<b>A</b> 44	100	<b>РІМ</b> 164		6P 10	<b>G</b> 4	<b>A</b> 6	PIS 10	РІМ 2	
Chris Marinucci		82	41	40	81	24		10	3	5	8	10	
Niklas Andersson		65	17	47	64	49		10	2	2	4	10	
Tom Tilley		73	5	55	60	32		10	1	1	2	2	
Bob Nardella		82	8	45	53	86		10	0	2	2	6	
Guy Larose		80	19	22	41	117		10	1	3	4	14	
Steve Larouche		33	13	25	38	18		-	-	-	-	-	
Scott Pearson		62	23	13	36	154		8	4	1	5	50	
Dan Plante		81	21	12	33	119		10	1	5	6	10	
Kevin Miller		30	11	20	31	8		10	2	7	9	22	
Brent Gretzky		39 62	9 5	19 21	28 26	15 191		3 10	0 0	1 3	1 3	0 26	
Glen Featherstone Todd White		62 25	5 11	13	20 24	8		10	1	3 4	з 5	20 8	
Tim Breslin		72	7	14	24	72		4	0	4	0	4	
Steve Gosselin		65	2	18	20	107		2	0	0	0	4	
Glenn Stewart		16	7	6	13	4		-	_	_	_	_	
Tim Bergland		68	4	9	13	20		-	-	-	-	-	
Paul Koch		53	0	12	12	85		3	0	0	0	2	
Jeremy Mylymok		63	4	6	10	194		10	1	1	2	23	
Chris LiPuma		34	0	10	10	186		-	-	-	-	-	
Kevin Dahl		34	3	6	9	61		10	2	3	5	8	
James Black		5	6	0	6	0		-	-	-	-	-	
Dennis Vial		55 7	1 2	4 2	5 4	213 6		_	_	_	_	_	
Ed Olczyk Dave Seitz		7	2	2	4	о 2		_	_	_	_	_	
Wendell Young		35	0	2	2	32		_	_	_	_	_	
Pat Jablonski		36	Ő	2	2	12		3	0	0	0	0	
Mike Melas		3	Õ	1	1	0		-	_	_	_	_	
Andrei Petrunin		7	0	1	1	2		-	-	-	-	-	
Neal Martin		8	0	1	1	2		-	-	-	-	-	
Glenn Healy		10	0	1	1	2		-	-	-	-	-	
David Craievich		1	0	0	0	0		-	-	-	-	-	
Cory Banika		1	0	0	0	0		-	-	-	-	-	
Mark Pivetz		1	0	0	0	0		-	-	-	-	-	
Stas Tkatch		1	0	0	0	0		-	_	_	-	-	
Francis Larivee Patrick Rochon		1 1	0 0	0 0	0 0	0 0		_	_	_	_	_	
Dallas Eakins		2	0	0	0	0		_	_	_	_	_	
Scott LaGrand		2	0	0	0	0		_	-	_	_	-	
Paul Willett		3	Ő	0	0	0		_	-	_	_	-	
Sami Helenius		4	Õ	Ő	Ő	Õ		-	-	-	-	-	
Craig Mills		5	0	0	0	0		-	-	-	-	-	
Jean-Pierre Dumont		-	-	-	-	-		10	4	1	5	6	
Jean-Yves Leroux		-	-	-	-	-		10	1	1	2	18	
GOALTENDER	GP	MIN	RE	С.	S0 (	GA GAA		GP	MIN	RE	c. so	) GA	GAA
Scott LaGrand	2	78	1-0-	-	0	3 2.31		-	-	-	-	-	-
Wendell Young	35	2,047	20-1		-	84 2.46		7	421	4-3		19	2.70
Pat Jablonski	36	2,119	22-7			06 3.00		3	185	2-			3.57
Glenn Healy	10	597	6-3		-	33 3.32 E E 00		-	-	-	-	-	-
Francis Larivee	1	60	0-1 <sup>-</sup>	0	0	5 5.00	'	-	-	-	-	-	-

REGULAR SEASON								PLAY	OFFS				
1999-2000		GP	G	A	PTS	PIM		GP	G	Α	PTS	PIM	
Steve Maltais		82	44	46	90	78		16	9	4	13	14	
Steve Larouche		82	31	57	88	52		16	6	8	14	22	
Chris Marinucci		80	31	33	64	18		16	5	4	9	10	
Brian Noonan		80	30	32	62	80		16	4	7	11	10	
Bob Nardella		77	10	36	46	26		16	2	11	13	10	
Niklas Andersson		52	20	21	41	59		9	6	1	7	4	
Tom Tilley		75	2	34	36	42		12	1	6	7	6	
Scott Pearson		77	19	14	33	124		16	5	5	10	28	
Guy Larose		79	9	24	33	100		16	1	4	5	14	
Dallas Eakins		68	5	26	31	99		16	1	4	5	16	
Chris Ferraro		25	7	18	25	40		16	5	8	13	14	
Greg Andrusak		54	2	23	25	50		-	-	-	-	-	
Dan Plante		79	11	11	22	71		8	3	1	4	6	
Glen Featherstone		62	7	12	19	109		16	3	5	8	38	
Sean Berens		31	4	9	13	34		-	-	-	-	-	
Daniel Lacroix		61	3	10	13	194		7	0	0	0	28	
Mark Lawrence		16	4	6	10	32		-	-	-	-	-	
Dean Malkoc		62	2	8	10	130		1	0	0	0	0	
Dave Mackey		45	5	2	7	54		-	-	-	-	-	
Kris King		15	2	4	6	19		-	-	-	-	-	
Darrin Shannon		9	1	3	4	6		-	-	-	-	-	
Chris LiPuma		42	0	4	4	98		5	0	0	0	8	
Derek Plante		4	2	1	3	2		8	3	1	4	6	
(TOTAL)		17	2	5	7	4		-	-	-	-	-	
Gord Dineen		17	1	2	3	14		16	0	5	5	12	
(TOTAL)		67	1	20	21	40		-	-	-	-	-	
Kevin Dahl		27	1	2	3	44		3	0	1	1	2	
Andrei Trefilov		37	0	1	1	6		9	0	0	0	14	
Wendell Young		48	0	1	1	66		9	0	1	1	0	
Brett Lievers		1	0	0	0	0		-	-	-	-	-	
Lonnie Loach		1	0	0	0	0		8	0	3	3	0	
Martin Hlinka		1	0	0	0	0		-	-	-	-	-	
Derek Wilkinson		1	0	0	0	0		-	-	-	-	-	
Brent Gretzky		2	0	0	0	0		-	-	-	-	-	
Jeremy Mylymok		3	0	0	0	6		-	-	-	-	-	
Guy Dupuis		4	0	0	0	6		-	-	-	-	-	
GOALTENDER	GP	MIN	RE				AA	GP	MIN	REC			GAA
Andrei Trefilov	37	2,060	21-9				.36	9	489	7-1		11	1.35
Wendell Young	48	2,781	32-12				2.76	9	488	5-3		27	3.32
Derek Wilkinson	1	60	0-0	-1	0	5 5	.00	-	-	-	-	-	-

REGULAR SEASON								PL	AYOFFS				/
2000-01 Steve Larouche Rob Brown Niklas Andersson Brian Noonan Steve Maltais Bob Nardella Ted Drury Jesse Belanger Guy Larose Dan Plante Robert Petrovicky Glen Featherstone Paul Kruse Dallas Eakins Mark Lawrence David Shaw Kevin Dahl Dean Melanson Chris LiPuma Eric Houde (TOTAL) Michel Petit Mike Maneluk Aris Brimanis Tom Tilley Steve Martins (TOTAL) Wendell Young Neil Brady Darren Clark Glenn Crawford Dan Trebil Glenn Stewart Blair Atcheynum Todd Robinson Vlad Serov Evgeny Korolev Michael McBain Rick DiPietro* Trevor Baker Chad Ford Frederick Jobin Doug Zmolek J.F. Tremblay (TOTAL) Robbie Tallas Steve Passmore Adam Borzecki Richard Shulmistra (TOTAL) Lonnie Loach		<b>GP</b> 755 75 682 50 78 68 581 76 23 71 71 64 23 0 72 42 64 30 64 23 0 20 10 5 13 82 4 1 5 6 3 7 2 4 4 13 14 1 1 2 2 1 3 3 6 9 2933 -	<b>G</b> 31 24 33 21 25 9 21 17 13 15 13 6 8 3 8 0 2 1 2 2 4 2 2 2 1 1 6 0 1 0 0 0 1 1 0 0 0 0 0 0 0 0 0 0	<b>A</b> 522 533 392 266 400 212 222 11 10 16 12 16 6 10 6 7 5 4 17 3 2 2 3 2 6 3 1 2 2 2 0 0 1 1 1 1 1 1 0 0 0 0 0 0 0 0	PTS 833 777 725 535 51 499 422 399 422 200 1914 108 876 215 444 437 222 211 111 111 110 000 000 000	PIM 78 999 81 103 57 58 53 32 28 22 152 1800 49 26 23 363 049 26 23 363 049 26 21 114 100 04 24 12 00 00 111 14 100 04 24 12 00 00 00 00 00 00 00 00 00 00 00 00 00		<b>GP</b> 155 166 166 166 166 166 166 166 166 166	<b>G</b> 12 4 1 1 7 3 5 3 2 1 - 0 2 0 0 0 2 - 0 0 0 2 - 0 0 0 0 - - - - - - 0 - 0 0 0 0 0 - - - - - - - - - - - - -	<b>A</b> 6 13 14 6 10 4 4 4 3 0 - 2 3 0 0 3 2 - 0 0 3 2 - 0 0 - - - - - - - - - - - - - - - -	PTS 18 17 7 17 7 9 7 5 1 - 2 5 0 0 3 4 - 0 0 - - - - - - - - - - - - -	PIM         6           6         26           14         38         2           34         4         10           10         27         -           -         -         -           22         24         0           18         -         -           -         -         -           -         -         -           0         -         -           -         -         -           -         -         -           -         -         -           -         -         -           -         -         -           -         -         -           -         -         -           -         -         -           -         -         -           -         -         -           -         -         -           -         -         -           -         -         -           -         -         -           -         -         -           -         -         -           <	
GOALTENDER Chad Ford Richard Shulmistra Wendell Young Rick DiPietro* Steve Passmore Robbie Tallas	<b>GP</b> 1 29 38 14 6 3	MIN 44 1,616 2,074 778 340 87	<b>REC</b> 0-0- 20-8 17-16 4-5- 2-2- 0-1-	-0 3-0 5-3 -2 -2	0 4 3 0	1 51 109 44	<b>GAA</b> 1.38 1.89 3.15 3.39 3.88 4.13	GP - 10 7 - - -	<b>MIN</b> 591 373 - -	RE - 7-: 2-4 - -	- 3 2	- 20 21 - -	GAA - 2.03 3.38 - -

REGULAR SEASON								PLAY	OFFS				/
2001-02 Rob Brown Steve Maltais Jarrod Skalde Kamil Piros J.P. Vigier Dan Snyder Ben Simon Bryan Adams Brad Tapper Dan Plante Bob Nardella Derek MacKenzie* Andreas Karlsson Brett Clark Brian Pothier Dallas Eakins Kurtis Foster* Jeff Dessner* David Harlock Mike Weaver Darcy Hordichuk Zdenek Blatny* Garnet Exelby* Guy Larose Simon Gamache* Luke Sellars* Patrik Stefan Francis Lessard (TOTAL) Yuri Butsayev (TOTALS) Kirill Safronov (TOTAL)		<b>GP</b> 80 67 64 62 56 74 64 50 70 52 88 16 42 39 40 24 83 41 75 11 26 31 5 7 67 4 65 8 76 15 65 8 76 15 65	<b>G</b> 29 31 15 19 25 11 11 10 14 11 8 13 6 3 6 2 6 1 2 2 5 4 3 3 2 2 3 2 2 1 22 0 3 0 2 0	<b>A</b> 54 32 37 30 16 24 23 17 12 15 18 12 14 17 12 15 18 12 19 8 4 3 4 4 0 1 7 1 24 2 21 2 6 2	<b>PTS</b> 83 63 52 49 41 35 249 41 35 26 26 26 26 25 20 20 20 20 20 20 20 20 20 20 20 20 20	PIM 103 62 71 16 26 115 56 25 62 44 47 80 11 18 30 58 59 80 28 67 127 30 257 7 11 87 0 34 2257 7 11 87 0 34 225 0 44 228 0 44 28 58 9 80 29 7 7 80 29 80 20 20 80 20 20 20 80 20 20 20 20 20 20 20 20 20 20 20 20 20		GP 25 25 25 21 22 25 5 19 6 24 25 23 - 25 24 - 25 24 - 25 24 - 15 - 25 - 25 - 25 - 25 - 25 - 25 - 25	<b>G</b> 7 12 6 7 7 2 0 3 0 5 4 7 - 0 1 - - 0 2 - - 7 2 0 2 - - 7 - 0 2 - - 7 - 0 2 - - 7 - 0 - - 12 - - 0 - 0 - - 0 - - - - - - - - - - -	<b>A</b> 26 10 - 11 7 10 3 0 4 0 9 2 14 - 6 1 - 3 - 0 4 2 - 1 - 4 - 6 - 3 - 0 4 2 1 - 4 - 6 - 3 - 0 4	<b>PTS</b> 33 22 - 17 14 17 5 0 7 0 14 6 21 - 6 2 - 4 4 - 2 4 4 - 1 11 - 8 8 - 4 - 0	PIM 34 22 - 6 20 25 24 2 42 15 12 20 6 - - 53 21 - 21 - 0 49 12 - 0 49 12 - 0 49 12 - 0 49 12 - - - - - - - - - - - - -	
Jeff Dessner* David Harlock Mike Weaver Darcy Hordichuk Zdenek Blatny* Garnet Exelby* Guy Larose Simon Gamache* Luke Sellars* Patrik Stefan Francis Lessard (TOTAL) Yuri Butsayev (TOTALS) Kirill Safronov (TOTAL) Joe DiPenta		40 24 58 34 41 75 11 26 31 5 7 67 4 65 8 76 15	1 2 5 4 3 2 2 3 2 2 3 2 2 1 22 0 3 0	11 9 8 4 3 4 3 4 3 4 3 4 0 1 7 1 24 2 21 2	12 11 10 9 7 7 6 6 6 3 3 9 2 46 2 24 2	80 28 67 127 30 257 7 11 87 0 34 285 0 44 2 85 0 44 2 8 5		- 25 - 3 25 24 - - 15 - 22 - 25 - 25	- 1 2 0 2 - 7 7 2 1	- 3 - 0 4 2 - - 1 - 4 - 6 - 3	- 4 - 2 4 4 4 - - 1 - 1 - 11 - 8 - 4	- 21 - 0 49 12 - - 40 - 20 - 8 - 22	
<b>GOALTENDER</b> Scott Fankhouser Frederic Cassivi Norm Maracle Pasi Nurminen	<b>GP</b> 2 12 51 20	MIN 125 625 2,919 1,165	<b>RE(</b> 1-0 6-2 21-25 9-9	-1 -1 5-4	0 0 3	<b>GA GA</b> 4 1.92 26 2.50 141 2.90 57 2.93	2 0 0	<b>GP</b> - 5 2 21	MIN - 264 55 1,267	<b>REC</b> - 2-2 0-1 15-5	- 0 0	<b>GA</b> - 11 4 41	<b>GAA</b> 2.50 4.36 1.94
												* der	otes rookie

REGULAR SEASON								ΡΙ ΔΥ	OFFS				/
													/
2002-03		GP	G	A	PTS	PIM		GP	G	A	PTS	PIM	
Steve Maltais		79	30	56	86	86		9 9	3	5	8	12	
Simon Gamache		76 59	35 15	42 48	77 63	37 83		9	7 1	2 6	9 7	4	
Rob Brown		•••	15 29		63 56	83 54		9	3	6 1	1 4	6 4	
J.P. Vigier Mark Hartigan		63 55	29 15	27 31	56 46	54 43		9	3 1	2	4 3	4 10	
Kurtis Foster		75	15	27	40 42	43 159		9	1	2	3 4	10 14	
Ben Simon		69	15	17	42 32	78		9	0	0	4	6	
Derek MacKenzie		80	13 14	18	32	97		9	0	0	0	4	
Andreas Karlsson		41	12	20	32	16		9	1	3	4	4	
Ryan Tobler		58	13	18	31	143		2	0	0	0	0	
(TOTAL)		69	13	20	33	187		_	_	_	_	_	
Dan Snyder		35	11	12	23	39		_	_	_	_	_	
Brad Tapper		28	9	14	23	42		9	1	3	4	10	
Zdenek Blatny		72	12	9	21	62		9	0	2	2	20	
Kamil Piros		51	10	9	19	16		9	1	0	1	4	
Kirill Safronov		44	4	15	19	29		9	1	2	3	4	
Joe DiPenta		76	2	17	19	107		9	0	1	1	7	
Jeff Farkas		24	5	12	17	14		_	_	_	_	_	
(TOTAL)		63	16	26	42	42		-	_	_	_	-	
Luke Sellars		42	4	11	15	117		-	-	-	-	-	
Dallas Eakins		72	4	11	15	84		9	1	0	1	31	
Bob Nardella		15	1	9	10	18		-	_	_	_	-	
Yuri Butsayev		7	6	3	9	0		-	-	-	-	-	
Garnet Exelby		53	3	6	9	140		9	0	1	1	27	
Chris Nielsen		18	3	4	7	4		-	-	-	-	-	
Francis Lessard		50	2	5	7	194		1	0	0	0	0	
Judd Medak*		9	2	2	4	6		-	-	-	-	-	
Mike Weaver		33	2	2	4	32		9	0	3	3	4	
Norm Maracle		49	0	3	3	2		8	0	0	0	0	
Chris Herperger		7	1	1	2	14		-	-	-	-	-	
Libor Ustrnul		40	1	1	2	94		6	0	0	0	0	
Evan Nielsen*		5	1	0	1	4		-	-	-	-	-	
Brian Maloney*		4	0	1	1	11		-	-	-	-	-	
Pauli Levokari*		6	0	1	1	12		-	-	-	-	-	
Andy Fermoyle		1	0	0	0	2		-	-	-	-	-	
Jeremy Rebek		2	0	0	0	0		-	-	-	-	-	
(TOTAL)		4	1	1	2	0		-	-	-	-	-	
Michael Garnett*		2	0	0	0	0		-	-	-	-	-	
Dylan Mills		2	0	0	0	0		-	-	-	-	-	
Per Svartvadet		3	0	0	0	2		-	-	-	-	-	
Anthony Aquino*		5	0	0	0	4		-	-	-	-	-	
Milan Hnilicka		15	0	0	0	0		-	-	-	-	-	
Frederic Cassivi		21	0	0	0	4		2	0	0	0	2	
GOALTENDER	GP	MIN	RE			GA GAA	I	GP	MIN	REC	. so	GA	GAA
Milan Hnilicka	15	838	11-2		1	33 2.36	I	-	-	-	-	-	-
Norm Maracle	49	2,795	22-18			134 2.88		8	462	3-4		17	2.21
Frederic Cassivi	21	1,171	10-8		0	62 3.18		2	90	0-2	-	3	2.00
Michael Garnett*	2	33	0-1·	0	0	2 3.64	•	-	-	-	-	-	-

REGULAR SEASON									PLAY	OFFS				
2003-04		GP	G	Α	PTS	PIM		I	GP	G	Α	PTS	PIM	
Steve Maltais		76	31	33	64	67			10	5	4	9	16	
Eric Healey		71	31	20	51	52			10	3	6	9	10	
Brian Swanson		70	13	34	47	30			10	4	4	8	6	
Karl Stewart*		72	10	32	42	186			10	2	3	4	29	
Greg Hawgood		78	6	35	41	62			10	1	2	3	29	
Tommi Santala		50	15	22	37	34			10	1	6	7	31	
Derek MacKenzie		63	19	16	35	67			10	7	1	8	13	
Zdenek Blatny		61	11	23	34	115			10	0	4	4	24	
Brendan Yarema		63	16	17	33	151			10	0	2	2	25	
Shawn Heins		58	12	19	31	120			10	1	5	6	44	
Kurtis Foster		67	11	19	30	95			10	0	3	3	12	
Kamil Piros		51	10	20	30	20			-	-	-	-	-	
Stephen Baby*		68	14	12	26	72			10	1	4	5	6	
Daniel Corso		29	8	18	26	15			10	1	5	6	0	
(TOTAL)		61	15	29	44	31			-	-	-	-	-	
Jim Campbell		41	10	13	23	41			-	-	-	-	-	
Brian Maloney*		69	9	11	20	56			10	1	1	2	17	
Mike Weaver		78	3	14	17	89			9	2	2	4	20	
Simon Gamache		16	5	6	11	4			-	-	-	-	-	
Bob Nardella		13	0	10	10	6			10	1	3	4	12	
Brad Tapper		20	1	8	9	26			-	-	-	-	-	
Bill Lindsay		13	3	5	8	8			-	-	-	-	-	
Luke Sellars		32	2	6	8	72			-	-	-	-	-	
Joe DiPenta		73	0	6	6	105			10	1	0	1	13	
Kirill Safronov		21	1	4	5	8			-	-	-	-	-	
Paul Flache*		9	2	2	4	12			-	-	-	-	-	
Kari Lehtonen*		39	0	3	3	6			10	0	0	0	4	
Kevin Doell*		8	1	1	2	6			1	0	0	0	0	
Libor Ustrnul		46	1	1	2	68			4	0	1	1	13	
Evan Nielsen		17	1	0	1	6			-	-	-	-	-	
Doug Wright		1	0	1	1	0			-	-	-	-	-	
Kyle Rossiter		12	0	1	1	25			6	0	0	0	19	
(TOTAL)		63	5	8	13	95			-	-	-	-	-	
Michael Garnett		13	0	1	1	2			-	-	-	-	-	
Frederic Cassivi		34	0	1	1	2			-	-	-	-	-	
Anthony Aquino*		2	0	0	0	0			-	-	-	-	-	
Jeff Dwyer*		11	0	0	0	4			-	-	-	-	-	
GOALTENDER	GP	MIN	RE	с.		GA	GAA		GP	MIN	REC	:. so	GA	GAA
Kari Lehtonen*	39	2,192	20-14	. –	-	88	2.41		10	663	6-4	1 1	23	2.08
Frederic Cassivi	34	1,911	15-12			82	2.57		-	-	-	-	-	-
Michael Garnett	13	731	7-3	-2	0	32	2.63		-	-	-	-	-	-

REGULAR SEASON							PLAY	OFFS				
2004-05		GP	G	A	PTS	РІМ	GP	G	A	PTS	PIM	/
J.P. Vigier		76	29	41	70	56	18	5	6	11	19	
Cory Larose		80	26	37	63	44	18	6	6	12	29	
Steve Maltais		80	18	42	60	59	18	5	7	12	6	
Lonny Bohonos		62	20	37	57	18	18	3	9	12	6	
Travis Roche		73	12	38	50	59	18	1	6	7	18	
Brad Larsen		75	26	23	49	112	18	4	7	11	22	
Tommi Santala		67	8	40	48	83	18	5	6	11	42	
Greg Hawgood		72	8	39	47	50	-	-	-	-	-	
Derek MacKenzie		78	13	20	33	87	18	5	6	11	33	
Karl Stewart		77	16	8	24	226	12	4	2	6	32	
Ben Simon		53	11	10	21	58	18	1	5	6	44	
Brian Maloney		77	7	10	17	164	18	2	1	3	38	
Stephen Weiss		18	7	9	16	12	18	2	7	9	17	
, (TOTAL)		80	22	32	54	50	-	-	-	-	-	
Paul Flache		61	3	12	15	172	-	-	-	-	-	
Joe Corvo		23	7	7	14	14	18	4	5	9	12	
Kip Brennan		48	7	6	13	267	18	1	1	2	105	
Kevin Doell		45	4	8	12	69	-	-	-	-	-	
Tim Wedderburn		65	0	10	10	60	18	1	2	3	23	
Stephen Baby		64	6	3	9	115	6	0	0	0	12	
Jay Bouwmeester		18	6	3	9	12	18	0	0	0	14	
(TOTAL)		82	10	17	27	62	-	-	-	-	-	
Brian Sipotz*		75	2	6	8	31	18	1	2	3	6	
Kyle Rossiter		33	1	5	6	43	-	-	-	-	-	
Colin Stuart*		39	3	2	5	12	-	-	-	-	-	
Ryan Van Buskirk		27	1	4	5	33	-	-	-	-	-	
Jeff Dwyer*		9	0	2	2	6	-	-	-	-	-	
Libor Ustrnul		27	0	2	2	35	-	-	-	-	-	
Braydon Coburn*		3	0	1	1	5	18	0	1	1	36	
Michael Garnett		24	0	1	1	2	2	0	1	1	0	
Adam Berkhoel*		1	0	0	0	2	-	-	-	-	-	
Colin Peters		1	0	0	0	0	-	-	-	-	-	
(TOTAL)		7	0	0	0	0	-	-	-	-	-	
Scott Fankhouser		2	0	0	0	0	-	-	-	-	-	
Adam Smyth*		3	0	0	0	2	-	-	-	-	-	
Evan Nielsen		3	0	0	0	2	-	-	-	-	-	
Nathan Lutz		6	0	0	0	0	-	-	-	-	-	
(TOTAL)		7	0	0	0	0	-	-	-	-	-	
Kari Lehtonen		57	0	0	0	16	16	0	1	1	0	
GOALTENDER	GP	MIN	RE			GA GAA	GP	MIN	REC			GAA
Kari Lehtonen	57	3,378	38-1	. –	5	2.27	16	982	10-6		28	1.71
Michael Garnett	24	1,321	11-9	-0	1	63 2.86	2	119	2-0	0 0	3	1.51
Adam Berkhoel*	1	59	0-1	-0	0	4 4.04	-	-	-	-	-	-
Scott Fankhouser	2	72	0-2	-0	0	9 7.46	-	-	-	-	-	-

										/	
REGULAR SEASON								/	PLAYOFFS	/	
2005-06		GP	G	Α	PTS	PIM	l	1			
Ramzi Abid		75	34	42	76	165					
Kip Miller		67	19	40	59	48					
Scott Barney		53	32	19	51	54					
Kevin Doell		78	17	34	51	72					
Pat Dwyer*		73	16	29	45	49					
Billy Tibbetts		46	20	22	42	249					
Karl Stewart		71	22	18	40	184					
Justin Morrison		58	22	17	39	38					
Travis Roche		59	8	31	39	73					
Mark Popovic		73	12	26	38	66					
Jared Ross*		62	10	27	37	37					
Brian Maloney		68	16	18	34	143					
Colin Stuart		78	13	14	27	65					
Braydon Coburn*		73	6	20	26	136					
Derek MacKenzie		36	10	12	22	48					
Stephen Baby		39	7	15	22	44					
Jimmy Sharrow*		47	2	17	19	17					
Nick Naumenko		39	1	16	17	29					
Brian Sipotz		57	2	12	14	41					Ĥ
Bob Nardella		20	1	6	7	14					
Tim Wedderburn		73	0	6	6	57					<b>—</b>
Francis Lessard		36	2	3	5	161					S
Brad Schell*		10	1	2	3	2					A
Chris Tamer		14 4	0 0	3 2	3 2	16					
Jim Slater*		4	1		2	2 8					REGORDS AND HISTORY
Brad Larsen Preston Mizzi		0 1	1	0 0	1	0					
(TOTAL)		14	2	0	2	12					E
Nathan Oystrick*		2	0	1	1	4					R
Steve Shields		4	0	1	1	0					<
Tuomas Tarkki*		31	0	1	1	2					
Tomas Kloucek		33	0	1	1	94					
Michael Garnett		35	0	1	1	4					
Jeff Dwyer*		1	0	0	0	0					
Joel Stepp		1	0	0	0	-1					
(TOTAL)		18	2	1	3	21					
Troy Milam		2	0	0	0	2					
Adam Smyth*		2	0	0	0	11					
Guillaume Desbiens*		3	0	0	0	7					
Gregg Naumenko		3	0	0	0	0					
Jani Hurme		6	0	0	0	0					
Adam Berkhoel		11	0	0	0	0					
GOALTENDER	GP	MIN	RE		SO (	GA	GAA				
Steve Shields	4	240	2-2-		0	9	2.25				
Gregg Naumenko	3	177	1-2-		0	7	2.37				
Toumas Tarkki*	31	1,685	13-10		1	91	3.24				
Michael Garnett	35	1,892	15-12			06	3.36				
Jani Hurme	6	314	2-4			19	3.64				
Adam Berkhoel	11	526	3-6	-0	0	32	3.65				
										* denotes rookie	

REGULAR SEASON									PLAY	OFFS				/
2006-07		GP	G	A	PTS	PIM			GP	G	A	PTS	РІМ	/
Darren Haydar		73	41	81	122	55			15	10	14	24	14	
Brett Sterling*		77	55	42	97	96			15	7	5	12	24	
Cory Larose		63	22	61	83	75			15	3	4	7	21	
Jason Krog		44	26	54	80	20			15	5	14	19	17	
Nathan Oystrick*		80	15	32	47	105			15	0	6	6	16	
Mark Popovic		65	16	24	40	51			15	3	6	9	4	
Steve Martins		48	13	26	39	49			-	_	-	_	_	
Derek MacKenzie		52	14	23	37	62			_	-	-	_	-	
Jordan LaVallee*		79	16	18	34	90			14	7	1	8	8	
Kevin Doell		80	14	19	33	107			15	2	4	6	14	
Alex Bourret*		45	11	21	32	46			_	_	-	_	-	
Colin Stuart		67	18	11	29	75			15	2	5	7	10	
Brian Fahey		75	11	18	29	81			15	3	2	5	20	
Joey Crabb*		63	7	15	22	25			6	0	0	0	0	
Kyle Wanvig		26	10	11	21	61			_	-	_	_	-	
Troy Milam		31	4	17	21	24			-	-	-	-	-	
Jimmy Sharrow		42	4	14	18	38			-	-	-	-	-	
Andy Delmore		28	5	11	16	10			15	0	6	6	2	
(TOTAL)		75	17	23	40	32			-	-	-	-	-	
Jared Ross		41	7	8	15	14			-	-	-	-	-	
Niko Dimitrakos		17	4	10	14	20			15	3	7	10	8	
(TOTAL)		62	19	23	42	54			-	-	-	-	-	
Brian Sipotz		73	2	10	12	36			8	0	0	0	2	
Braydon Coburn		15	1	10	11	36			-	-	-	-	-	
Guillaume Desbiens*		54	3	6	9	118			6	0	1	1	2	
Boris Valabik*		50	2	7	9	184			8	0	1	1	37	
Andre Deveaux		28	4	4	8	105			14	3	2	5	48	
(TOTAL)		36	5	6	11	113			-	-	-	-	-	
Brad Schell		12	2	2	4	0			15	0	2	2	4	
Jon Awe*		5	1	3	4	0			-	-	-	-	-	
(TOTAL)		7	1	3	4	0			-	-	-	-	-	
Stephen Baby		8	1	2	3	21			-	-	-	-	-	
Fred Brathwaite		40	0	2	2	16			5	0	0	0	0	
Dave Caruso*		1	0	0	0	0			-	-	-	-	-	
Tim Wedderburn		1	0	0	0	0			-	-	-	-	-	
Jon Insana		2	0	0	0	8			-	-	-	-	-	
Scott Lehman*		3	0	0	0	14			_	_	_	-	-	
Brian Lee*		4 9	0	0	0	6								
Trevor Byrne			0	0	0	6			15 -	2	4	6	18	
(TOTAL) Michael Carpett		44	1	13	14	52			- 11				-	
Michael Garnett		42	0	0	0	0			11 13	0 1	0 1	0 2	4 6	
Matt Anderson* Bryan Little*		_	_	_	_	_			13	0	0	2	6 0	
Curtis Fraser*		-	-	-	-	-			2 4	0	0	0	0	
GOALTENDER	GP	MIN	RE	C.	S0 (	GA (	GAA		GP	MIN	REC	:. so	) GA	GAA
Fred Brathwaite	40	2,410	22-13		2	110	2.74		5	260	1-3	1	7	1.62
Michael Garnett	42	2,380	23-1				3.03		11	675	8-3		28	2.49
Dave Caruso*	1	36	1-0-	-0	0	4 (	6.75		-	-	-	-	-	-

REGULAR SEASON								PLA	OFFS				
2007-08		GP	G	A	PTS	PIM		GP	G	A	PTS	PIM	
Jason Krog		80	39	73	112	30		24	12	26	38	2	
Brett Sterling		70	38	33	71	116		16	4	5	9	18	
Jesse Schultz		80	26	40	66	43		24	8	6	14	18	
Darren Haydar		51	19	39	58	52		24	12	15	27	8	
Steve Martins		76	17	40	57	78		22	2	7	9	30	
Joel Kwiatkowski		59	21	29	50	119		24	10	15	25	30	
Nathan Oystrick		80	15	28	43	112		24	3	8	11	35	
Jordan LaVallee		76	20	22	42	73		24	3	5	8	16	
Alexandre Giroux		44	19	22	41	47		-	_	_	-	-	
Brian Fahey		76	14	23	37	123		24	2	8	10	24	
Joey Crabb		72	9	26	35	78		24	1	4	5	20	
Kevin Doell		68	16	17	33	75		24	4	5	9	41	
Karel Pilar		45	2	24	26	48		3	0	0	0	6	
Bryan Little*		34	9	16	25	10		24	8	5	13	10	
Joe Motzko		24	6	16	22	16		16	2	9	11	12	
(TOTAL)		72	27	43	70	60		-	_	_	-	-	
Andre Deveaux		66	7	11	18	232		24	0	2	2	67	
Colin Stuart		58	8	8	16	45		24	3	3	6	18	
Grant Lewis*		43	2	14	16	44		2	0	0	0	2	
Boris Valabik		58	1	7	8	229		24	3	1	4	71	
Scott Lehman		40	2	5	7	109		-	-	_	-	-	
Chad Denny*		11	2	4	6	19		_	_	_	_	_	
Brian Sipotz		54	1	4	5	22		21	0	4	4	14	
Colton Fretter*		8	1	3	4	2		-	-	-	-	-	
Guillaume Desbiens		23	2	1	3	30		1	0	1	1	0	
Chad Painchaud*		22	1	2	3	13		-	-	-	-	-	
Robert Gherson		19	0	3	3	10		2	0	0	0	0	
Matt Anderson*		19	1	1	2	8		11	1	1	2	4	
Tomas Pospisil*		14	0	2	2	2		-	-	-	2	4	
Kari Lehtonen		2	0	1	1	0		_	_	_	_	_	
Arturs Kulda*		5	0	1	1	10		22	1	5	6	32	
		1	0	0	0	0		-	_	5	0	5Z -	
Angelo Esposito*		1	0	0	0	0		_	_	_	_	_	
Riley Holzapfel*		2	0	0	0	0		_	_	_	_	_	
Ryan Reid Jim Slater		2	0	0	0	0		_	_	_	_	_	
		ა 5	0	0	0	2		_	_	_	_	_	
Jared Nightingale		5 7	•	•	•	-		_	-	_	_	_	
(TOTAL)			0	0	0	6		_	_	_	_	_	
Fred Brathwaite		13	0	0	0	0							
Ondrej Pavelec*		51	0	0	0	2		24	0	0	0	0	
Mike Hamilton*		-	-	-	-	-		6	1	0	1	2	
GOALTENDER	GP	MIN	RE				<b>AA</b>	GP	MIN	REC		GA	GAA
Kari Lehtonen	2	124	2-0		0		1.93	-	-	-	-	-	-
Fred Brathwaite	13	769	10-2				2.50	-	-	-	-	-	-
Robert Gherson	19	897	8-6		-		2.61	2	17	0-0		1	3.61
	52	3,033	33-10		2 1	40	2.77	24	1,438	16-8	32	56	2.34

**RECORDS AND HISTORY** 

REGULAR SEASON								PLAYOFFS
2008-09		GP	G	A	PTS	PIN	1	
Joe Motzko		73	29	27	56	82		
Jeff Hamilton		50	16	37	53	18		
Spencer Machacek*		77	23	25	48	23		
Brett Sterling		52	16	23	39	84		
Steve Martins		55	13	20	33	58		
Riley Holzapfel*		73	13	19	32	38		
Jordan LaVallee		64	19	12	31	94		
Matt Anderson*		66	13	12	31	32		
Joey Crabb		42	15	10	29	62		
Jamie Rivers		69	4	24	28	72		
Clay Wilson		37	6	18	24	10		
		70	14	30	44	16		
(TOTAL) Brett Skinner		37	3	20	23	4		
(TOTAL)		57 61	3 4	20 31	23 35	4 14		
()						72		
Grant Lewis		54	0	22	22			
Grant Stevenson		59	10	11	21	31		
Colin Stuart		42	9	6	15	38		
Arturs Kulda*		57	1	14	15	59		
Junior Lessard		41	6	5	11	10		
Chad Denny*		40	4	6	10	24		
Alex Brooks		50	0	10	10	58		
Brian Sipotz		66	2	5	7	36		
Tyson Marsh		29	1	5	6	29		
Mike Hamilton*		30	3	2	5	29		
(TOTAL)		47	4	6	10	35		
Scott Lehman		50	2	3	5	86		
Justin Taylor		14	2	2	4	7		
Mike Hoffman		61	2	2	4	89		
Jon Insana		19	0	4	4	16		
(TOTAL)		30	1	6	7	22		
Boris Valabik		11	1	2	3	21		
Rylan Kaip*		42	1	2	3	17		
Andrew Kozek*		5	2	0	2	2		
Tomas Pospisil		31	1	1	2	14		
Zach Bogosian*		5	1	0	1	0		
James Sanford		7	0	1	1	6		
Matt Siddall*		20	0	1	1	19		
Ondrej Pavelec		40	0	1	1	0		
Jordan Fox*		1	0	0	0	0		
(TOTAL)		6	0	1	1	0		
Anssi Salmela		2	0	0	0	0		
(TOTAL)		40	8	16	24	41		
Josh Soares		3	0	0	0	2		
(TOTAL)		45	9	13	22	32		
Scott Marchesi*		2	0	0	0	0		
Danick Paguette*		4	0	0	0	12		
Brent Krahn		13	Õ	Õ	Õ	0		
Dan Turple*		14	Õ	Õ	Õ	Ő		
Robert Gherson		17	Ö	Ō	Ő	Ő		
GOALTENDER	GP	MIN	RE	C.	S0	GA	GAA	
Brent Krahn	13	738	6-6		2	26	2.11	
Ondrej Pavelec	40	2,417	18-2		3	104	2.58	
Robert Gherson	17	966	9-6		Õ	44	2.73	
Dan Turple*	14	699	5-8		õ	34	2.92	

REGULAR SEASON					PLAY	OFFS				/
2009-10	GP	G	A PTS	PIM	GP	G	A	PTS	PIM	
Jason Krog	78	14 6	61 75	34	14	5	6	11	6	
Tim Stapleton	73		9 59	18	14	4	9	13	12	
Brett Sterling	55		2 56	38	8	4	6	10	4	
Joey Crabb	79		9 53	59	14	6	5	11	12	
Johnny Pohl	66		3 53	12	14	3	3	6	2	
Spencer Machacek	79		9 49	68	13	7	4	11	8	
Matt Anderson	63		9 45	18	14	0	12	12	4	
Kevin Doell	79 77		21 37 9 31	69 67	9 13	3 9	0 3	3 12	2	
Anthony Stewart Paul Postma*	63		9 31 4 29	67 24	7	9	3 2	2	6 0	
Arturs Kulda	66		9 25	46	14	1	4	5	8	
Nathan Oystrick	43		6 23	96	14	2	8	10	8	
Riley Holzapfel	60		6 23	30	14	0	3	3	6	
Andrew Kozek*	69		0 22	36	7	Õ	1	1	Õ	
Chris Chelios	46		7 22	24	14	0	0	0	12	
Jamie Hunt	42		1 17	17	-	_	-	_	-	
Mike Vernace	47	2 1	0 12	29	-	-	-	-	-	
Ivan Vishnevskiy	28	2 1	0 12	10	14	0	6	6	4	
(TOTAL)	79	10 2	6 36	28	-	-	-	-	-	
Rylan Kaip	68	4	7 11	59	9	0	0	0	8	
Brian Sipotz	44		8 8	51	8	0	0	0	4	
Steve McCarthy	25		5 7	28	-	-	-	-	-	
Patrick Galivan*	19	-	4 6	2	-	-	-	-	-	
Noah Welch	37		4 5	33	14	0	2	2	10	
Angelo Esposito*	12		4 4	2	-	-	-	-	-	
Grant Lewis	26		2 3	23	-	-	-	-	-	
Craig Weller	14 74		33 418	21 90	4	0	0	0	4	
(TOTAL) Scott Lehman	14		2 2	90 16		_	_	_	_	
Reid Simpson	14		2 2	35	_	_	_	_	_	
Josh Gratton	21		2 2	60	-	_	_	_	_	
Greg Stewart	9		0 1	39	10	0	1	1	20	
(TOTAL)	54	-	5 11	129	-	_	-	-	-	
Tim Filangieri*	10	0	1 1	6	-	-	-	-	-	
(TOTAL)	11	0	1 1	8	-	-	-	-	-	
Brendan Buckley	1	0	0 C	0	-	-	-	-	-	
Ben Chiarot*	1	0	0 C	4	-	-	-	-	-	
Cody Sol*	1	-	0 0	0	-	-	-	-	-	
Brett Blatchford*	2		0 0	0	-	-	-	-	-	
Michael Forney*	3	-	0 0	0	-	-	-	-	-	
Eric O'Dell*	3	-	0 0	0	-	_	_	_	-	
Kari Lehtonen	4	-	0 C 0 C	0		_	_	_	_	
Manny Legace Roris Valabik	6		0 C 0 C	0 10	_	_	_	_	_	
Boris Valabik Peter Mannino	6 38		) () ) ()	4	12	0	0	0	0	
Drew MacIntyre	41		0 0	0	5	0	0	0	0	
Patrice Cormier*	-	-		-	9	0	0	0	8	
GOALTENDER GP	MIN	REC.	SO	GA GAA	GP	MIN	REC.			GAA
Peter Mannino 38	2,026	26-5-1	2	79 2.34	12	653	6-5	2		3.12
Drew MacIntyre 41	2,246	20-17-2	3	95 2.54	5	228	1-2	1		2.90
Kari Lehtonen 4	247	1-1-2	0	11 2.67	-	-	-	-	-	_
Manny Legace 6	317	2-2-1	1	17 3.21	-	-	-	-	-	-
					I					* denotes rook

REGULAR SEASON			PLAYOFFS	7
2010-11	GP	G A PTS	PIM	/
Jason Krog	80	19 56 75	22	
Darren Haydar	77	27 47 74	60	
Jared Ross	66	15 40 55	38	
Spencer Machacek Andre Deveaux	67 73	21 32 53 23 23 46	45 194	
Paul Postma	69	12 33 45	20	
Nigel Dawes	47	27 17 44	17	
Ryan Garbutt*	65	19 18 37	118	
Mark Matheson Fredrik Pettersson	70 67	9 24 33 11 21 32	12 46	
Riley Holzapfel	68	12 15 27	20	
Jaime Sifers	68	4 18 22	66	
Tim Miller*	33	11 9 20	12	
Michael Davies* Arturs Kulda	49 69	8 12 20 5 12 17	8 73	
Mike Siklenka	36	3 10 13	38	
Andrey Zubarev*	51	3 10 13	28	
Angelo Esposito*	57	3 10 13	35	
Noah Welch Andrew Kozek	50 57	2 11 13 7 5 12	65 43	
Akim Aliu	43	4 5 9	43 53	
Boris Valabik	49	0 9 9	165	
Jamie Hunt	27	2 4 6	14	
Patrice Cormier*	11 4	2 3 5 1 3 4	14 2	
Tim Stapleton (TOTAL)	4 24	9 10 19	4	
Peter Mannino	42	0 3 3	14	
Sergio Somma*	5	1 1 2	0	
Michael Forney* Edward Pasquale*	9 24	0 2 2 0 2 2	0 2	
Patrick Rissmiller	6	1 0 1	6	
Carl Klingberg*	8	1 0 1	6	
Kip Brennan	12	1 0 1	40	
Ben Maxwell	2 49	0 1 1 11 30 41	0 32	
(TOTAL) Patrick Galivan*	49 5	0 1 1	2	
Josh Godfrey*	4	0 1 1	Ō	
(TOTAL)	7	0 1 1	2	
Adam Huxley*	18 20	0 1 1 0 1 1	57	
Drew MacIntyre Chris Carrozzi*	20	0 1 1 0 0 0	0	
Al Dorich*	1	0 0 0	0	
Matt Krug*	1	0 0 0	0	
Ondrej Pavelec	1	0 0 0	0	
David Phillips Will Colbert*	1 2	$\begin{array}{ccc} 0 & 0 & 0 \\ 0 & 0 & 0 \end{array}$	0 2	
lan MacKenzie	2	0 0 0	7	
Jack Combs*	3	0 0 0	0	
Zach Redmond	3 5	$\begin{array}{ccc} 0 & 0 & 0 \\ 0 & 0 & 0 \end{array}$	4	
Brett Festerling (TOTAL)	5 53	0 0 0 3 13 16	56	
	<b>GP MIN</b> 20 1,135		<b>GA GAA</b> 55 2.91	
	20 1,135 24 1,372		67 2.93	
Ondrej Pavelec	1 58	0-1-0 0	3 3.10	
	42 2,232		116 3.12	
Chris Carrozzi*	1 65	0-1-0 0	6 5.55	

REGULAR SEASON							 PLAY	OFFS				/
2011-12		GP	G	A	PTS	PIM	GP	G	A	PTS	РІМ	/
Mark Mancari		69	30	28	58	40	5	0	7	7	6	
Darren Haydar		70	21	36	57	32	5	4	4	8	0	
Jordan Schroeder		76	21	23	44	18	5	1	1	2	0	
Steve Reinprecht		57	13	30	43	14	4	2	1	3	2	
(TOTAL)		62	13	30	43	14	-	_	_	-	-	
Tim Miller		75	19	19	38	61	5	2	0	2	0	
Bill Sweatt		71	16	18	34	24	5	1	1	2	0	
Kevin Connauton		73	13	20	33	58	5	0	1	1	8	
Anton Rodin*		62	10	17	27	18	-	_	_	_	-	
Mike Duco		56	11	13	24	59	5	0	0	0	2	
Michael Davies		53	11	12	23	22	5	0	1	1	0	
Nolan Baumgartner		60	2	20	22	31	5	0	2	2	2	
Nathan Longpre*		39	8	10	18	4	-	_	_	_	_	
Mark Matheson		60	2	13	15	16	5	0	0	0	4	
Chris Tanev		34	0	14	13	6	-	-	-	-	4	
Victor Oreskovich		28	6	6	12	26	_	_	_	_	_	
Stefan Schneider		46	4	5	9	6	3	0	0	0	0	
Antoine Roussel		61	4	5	9	177	2	0	0	0	6	
Yann Sauve		73	3	6	9	78	3	0	1	1	2	
Byron Bitz		24	2	7	9	11	3	0	1	1	2	
Adam Polasek*		46	1	8	9	27	-	_	_	-	_	
Sebastian Erixon*		30	1	7	8	10	_	_	_	_	_	
Kevin Doell		17	1	6	7	16	5	2	4	6	2	
Ryan Parent		22	1	5	6	31	5	0	1	1	10	
Brad Hunt*		14	1	4	5	8	5	1	3	4	0	
Nicklas Jensen*		6	4	0	4	6	2	2	0	2	0	
Matt Climie		32	0	4	4	2	1	0	0	0	0	
Andrew Gordon		10	2	1	3	10	-	_	_	_	_	
(TOTAL)		29	5	6	11	20	_	_	_	_	_	
Dustin Friesen		19	1	2	3	4	_	_	_	_	_	
Dean Strong*		5	0	3	3	2	_	_	_	_	_	
Taylor Matson*		5	1	1	2	4	5	0	1	1	4	
Matt Clackson		43	1	1	2	193	1	0	0	0	2	
Jordan Henry		16	0	2	2	10	-	-	-	-	_	
(TOTAL)		68	2	9	11	97	_	_	_	_	_	
Eddie Lack		46	0	2	2	0	5	0	0	0	2	
Darren Archibald*		40 20	1	0	1	10	-	-	-	-	2	
Frank Corrado*		4	0	1	1	0	2	0	0	0	0	
J.P. Testwuide		4 23	0	1	1	15	۲ _	-	-	-	-	
Joe Cannata*		23 1	0	0	0	0	_	_	_	_	_	
Taylor Ellington		1	0	0	0	0	-	-	-	-	-	
GOALTENDER	GP	MIN	RE	C.	S0	GA GAA	GP	MIN	RE	c. so	) GA	GAA
Joe Cannata	1	60	1-0-	0	0	2 2.00	-	-	-	-	-	-
Eddie Lack	46	2,703	21-20	-		104 2.31	5	304	2-2	2 0	11	2.17
Matt Climie	32	1,810	20-1		1	76 2.52	1	34	0-	1 0	4	7.15
		.,		-	-		-		5	Ū	-	

**RECORDS AND HISTORY** 

REGULAR SEASON								PLAYOFFS /
2012-13 Darren Haydar Brett Sterling Bill Sweatt Jordan Schroeder Brad Hunt* Andrew Gordon Andrew Ebbett Michael Davies Kevin Connauton Darren Archibald* Zack Kassian Mark Matheson Anton Rodin Eric Kattelus* Steve Pinizzotto Nathan Longpre Chris Tanev Jim Vandermeer Derek Joslin Guillaume Desbiens Adam Polasek Peter Andersson Stefan Schneider Danny Groulx (TOTAL) Tim Miller Devin DiDiomete Alex Friesen* Nicklas Jensen Jeremie Blain* Zach Miskovic Ludwig Blomstrand* Frank Corrado* Yann Sauve Jon Matsumoto (TOTAL) John Negrin Trent Daavettila Jeremy Price* Brent Regner (TOTAL) Alex Mallet* Taylor Matson* Patrick Mullen Alexandre Grenier* Kenton Miller* Eddie Lack Kellan Lain* Joe Cannata* Matt Climie	GP	<b>GP</b> 71 48 66 42 65 43 77 60 55 29 67 49 32 45 329 45 32 42 25 55 83 77 56 57 11 57 77 31 82 22 45 32 42 25 55 83 77 56 57 11 57 77 31 82 22 4 57 77 31 82 22 4 22 55 15 83 77 56 11 1 57 77 31 82 22 4 57 77 31 82 22 4 57 77 31 82 22 4 57 77 31 82 22 4 57 77 31 82 22 4 57 77 31 82 22 4 57 77 31 82 22 4 57 77 31 82 22 4 57 77 31 82 22 4 57 77 31 82 22 4 57 77 31 82 22 4 57 77 31 82 22 4 4 57 77 31 82 22 4 4 57 77 7 7 7 7 7 7 7 7 7 7 7 7 7 7 7	<b>G</b> 224 15 12 4 19 11 15 7 12 8 6 4 3 4 4 2 5 2 4 1 1 2 2 6 2 2 1 2 0 2 1 0 0 1 15 0 0 0 0 0 0 0 0 0 0 0 0 0 0	<b>A</b> 37 21 21 29 13 21 10 18 10 13 15 10 10 8 8 10 5 8 4 7 7 5 4 16 4 3 4 2 4 1 1 2 2 0 18 1 1 1 1 16 1 0 0 0 0 0 0 0 0 0 0 0 0 0	PTS 57 45 36 33 32 25 25 25 22 21 14 13 12 12 10 10 8 8 8 7 6 22 6 5 5 4 4 3 2 2 2 1 11 11 12 12 10 10 0 8 8 8 7 6 5 5 4 5 5 4 5 5 5 4 5 5 5 4 5 5 5 4 5 5 5 4 5 5 5 4 5 5 5 4 5 5 5 4 5 5 5 4 5 5 5 4 5 5 5 4 4 3 2 2 5 5 5 4 4 3 2 2 2 5 5 5 4 4 3 2 2 2 5 5 5 4 4 3 2 2 2 2 11 11 11 12 12 10 10 8 8 8 7 6 5 5 4 4 3 2 2 2 2 1 11 11 11 11 12 12	PIN 580 500 12 144 22 499 100 344 67 47 61 18 822 266 666 660 400 118 27 166 12 4 8 80 9 2 0 100 0 0 4 7 7 0 0 2 20 6 6 6 6 6 6 6 6 6 6 6 6 6 6 6		
GOALTENDER Matt Climie Joe Cannata* Eddie Lack	53 14 13	MIN 3,094 747 760	24-2 6-6 7-4	5-3 -0		125 33 38	2.42 2.65 3.00	

REGULAR SEASON								PLAY	OFFS				/
2013-14		GP	G	A	PTS	PIM		GP	G	Α	PTS	PIM	
Ty Rattie*		72	31	17	48	37		9	1	2	3	4	
Keith Aucoin		62	11	32	43	24		9	2	4	6	2	
Alexandre Bolduc		59	18	19	37	82		-	-	-	_	-	
Pat Cannone		59	16	18	34	16		9	0	2	2	4	
Shane Harper		63	13	20	33	8		9	2	3	5	0	
Michael Davies		46	13	18	31	10		9	1	3	4	2	
Mark Mancari		44	9	22	31	22		-	-	-	-	-	
Dmitrij Jaskin*		42	15	14	29	28		9	4	5	9	10	
Sergey Andronov		53	13	13	26	24		5	0	0	0	2	
Adam Cracknell		28	12	13	25	8		7	3	1	4	2	
Corey Locke		36	6	19	25	16		-	-	-	-	-	
Evan Oberg		60	6	19	25	62		7	0	0	0	2	
Taylor Chorney		69	5	20	25	37		9	1	1	2	2	
Brent Regner		63	3	21	24	36		9	2	4	6	6	
Cade Fairchild		33	2	19	21	18		-	-	-	-	-	
Tyler Shattock		61	6	14	20	38		9	1	1	2	7	
Nathan Longpre		66	6	14	20	10		9	2	1	3	0	
Chris Porter		38	7	11	18	37		-	-	-	-	-	
Christian Hanson		63	5	11	16	32		9	2	0	2	4	
David Shields		55	5	10	15	21		3	0	0	0	0	
Mark Cundari		24	5	8	13	28		9	1	2	3	10	
(TOTAL)		56	9	14	23	73		-	-	-	-	-	
Cody Beach*		34	5	6	11	109		-	-	-	-	-	
Sebastian Wannstrom		37	5	5	10	20		6	1	2	3	6	
Jani Hakanpaa*		54	4	4	8	33		3	0	1	1	0	
Joel Edmundson*		64	4	4	8	108		5	0	0	0	16	
Eric Selleck (TOTAL)		18 60	3 6	2 6	5 12	70 163		9	0	1	1	17 _	
Joe Corvo		10	1	4	5	0		9	0	4	4	9	
Doug Janik		9	1	3	4	8		-	-	4	4	-	
(TOTAL)		22	2	10	12	16		_	_	_	_	_	
Brett Ponich		14	0	3	3	26		_	_	_	_	_	
Derek Nesbitt		9	1	1	2	0		-	_	_	_	_	
(TOTAL)		52	12	10	22	16		-	-	-	-	-	
Jake Chelios*		4	0	1	1	4		-	-	-	-	-	
Yannick Veilleux*		4	0	1	1	5		-	-	-	-	-	
Jake Allen		52	0	1	1	2		9	0	0	0	0	
Jordan Binnington*		1	0	0	0	0		-	-	-	-	-	
Christopher Caissy*		1	0	0	0	0		-	-	-	-	-	
Eric Castonguay		1	0	0	0	0		-	-	-	-	-	
Henrik Odegaard*		1	0	0	0	2		-	-	-	-	-	
Gergo Nagy*		2	0	0	0	0		-	-	-	-	-	
Tim Miller		4	0	0	0	7		-	-	-	-	-	
Eric Kattelus		6	0	0	0	4		-	-	-	-	-	
Matt Climie		23	0	0	0	2		1	0	0	0	0	
GOALTENDER	GP	MIN	RE	C.	S0	GA	GAA	GP	MIN	REC	. so	) GA	GAA
Jake Allen	52	3,138	33-1		7	106	2.03	9	511	3-6-	0 1	28	3.29
Jordan Binnington*	1	65	1-0		0		2.78	-	-	-	-	-	-
Matt Climie	23	1,417	11-10	)-2	0	67	2.84	1	27	0-0-	0 0	2	4.52
								I					

REGULAR SEASON								PLA	YOFFS					
2014-15		GP	G	A	PTS	5 PII	4	GP	G	A	PTS	PIN		
Shane Harper		75	32	18	50	רי 14		5	0	4	4	4	~	
Pat Cannone		64	14	33	47	18		5	0	6	6	0		
Ty Rattie		59	21	21	42	12		3	0	0	0	2		
Jeremy Welsh		75	20	21	42	32		5	1	1	2	2		
Philip McRae		67	15	18	33	21			-	-	ے _	-		
Magnus Paajarvi		36	11	18	29	6		5	3	1	4	0		
Brent Regner		71	6	23	29	6		3	1	1	2	0		
Terry Broadhurst		58	8	18	26	14		3	0	0	0	0		
Rob Bordson		50 61	8	15	23	33		2	0	0	0	2		
Petteri Lindbohm*		53	6 6	12	23 18			5	0	1	1	10		
Colin Fraser		55 59	9	8	10	67		5	1	0	1	4		
Dmitrij Jaskin		59 18	9 4	0 11	17	31		- D	-	-	-	4		
· ·		69	4	11	15	33		3	1	0	1	2		
Mathieu Brodeur					15	32		3	-	0	-	2		
Jake Chelios*		41	1 9	14				_	_	_	_	_		
Yannick Veilleux*		64		4	13	83	<b>j</b>							
Adam Cracknell		22	7	6	13	8		5	1	0	1	4		
(TOTAL)		40	10	10	20	10								
Adam Burish		36	6	6	12	18		5	1	0	1	4		
(TOTAL)		54	10	9	19	32		-	-		-	-		
Joel Edmundson		30	4	8	12	49		5	2	0	2	2		
Sebastian Wannstrom		36	3	9	12	12		-	-		-			
Brendan Bell		17	1	9	10	6		5	0	2	2	2		
(TOTAL)		64	2	31	33	21		-	-	-	-	-		
Cody Beach		41	2	7	9	21	)	4	0	0	0	6		
Chris Butler		14	1	8	9	6		-	-	-	-	-		
John McCarthy		25	5	3	8	11		-	-	-	-	-		
Brent Sopel		29	1	7	8	46		-	-	-	-	-		
Jani Hakanpaa		64	1	7	8	46	)	4	0	1	1	6		
Colton Parayko*		17	4	3	7	6		5	0	0	0	6		
Benn Ferriero		39	2	5	7	12		2	1	0	1	0		
Jacob Doty*		14	2	4	6	22		1	0	0	0	0		
David Shields		42	0	6	6	10		-	-	-	-	-		
Robby Fabbri*		3	1	3	4	2		3	0	0	0	2		
Nathan Longpre		28	1	3	4	2		2	0	0	0	2		
Matthew Register*		6	0	4	4	2		-	-	-	-	-		
Gergo Nagy*		6	0	2	2	2		-	-	-	-	-		
Ben Eager		26	0	2	2	86	)	-	-	-	-	-		
Matt Climie		37	0	1	1	4		-	-	-	-	-		
Niklas Lundstrom		1	0	0	0	0		-	-	-	-	-		
Joe Sova Jordan Binnington		3 45	0 0	0 0	0 0	2 4		-	-	-	-	_		
GOALTENDER	GP	MIN	RECO	חאו	S0	GA	GAA	GP	MIN	<b>RE</b> C	ORD	S0	GA	GAA
Niklas Lundstrom*	1	14	0-0		0	0	1.000	-	-		-	-	-	-
Jordan Binnington*	45	2,556	25-15	-	3	100	2.35	5	334	2-	3-0	0	12	2.16
ooraan binnington	чJ	2,550	15-14		2	83	2.46		-	L .	50	U	-	2.10

YEAR-BY-YEAR	SCORING /	2015-16
--------------	-----------	---------

							DI AVOFEC
REGULAR SEASON							PLAYOFFS
2015-16 Pat Cannone Danny Kristo Ty Rattie Jordan Caron Jordan Schmaltz* Andre Benoit Jeremy Welsh Ivan Barbashev* Peter Harrold Yannick Veilleux Evan Trupp Zach O'Brien Chris Butler Scooter Vaughan Eriah Hayes Petteri Lindbohm Jacob Doty* Magnus Paajarvi Emerson Clark* Bryce Gervais* Jared Nightingale Justin Hodgman Riley Brace Konrad Abeltshauser Spencer Asuchak* Hubert Labrie (TOTAL) Cody Beach Jeremie Blain Zack Torquato Dmitrij Jaskin Justin Selman* Richard Nedomlel* (TOTAL) Tommy Vannelli* Joel Chouinard Zach Pochiro* Mark Cooper* Travis Walsh* Nick Petrecki (TOTAL) Drew Daniels* (TOTAL) Drew Daniels* (TOTAL) Mike Embach* Niklas Lundstrom* Joel Edmundson Zack Pilips (TOTAL)		<b>GP</b> 73 71 62 70 71 72 74 65 70 72 59 62 66 83 93 43 53 7 29 10 31 51 22 30 15 65 51 62 23 7 7 12 14 7 1 1 2 3 3 6 1 4 4 4 6 9 48 74 1 1 2 3 3 6 1 4 4 4 6 9 48 74 1 1 1 2 3 3 1 6 1 4 4 4 6 9 48 74 1 1 1 2 3 3 1 6 1 4 4 4 6 9 48 74 1 1 1 2 3 3 1 6 1 4 4 4 6 9 48 74 1 1 1 2 3 3 1 6 1 4 4 4 6 9 48 74 1 1 1 2 3 3 1 6 1 4 4 4 6 9 48 74 1 1 1 2 3 3 1 6 1 4 4 4 6 9 48 74 1 1 1 2 3 3 1 6 1 4 4 4 6 9 48 74 1 1 1 2 3 3 1 6 1 4 4 4 6 9 48 74 1 1 1 2 3 3 1 6 1 4 4 4 6 9 48 74 1 1 1 2 3 3 1 6 1 4 4 4 6 9 48 74 1 1 1 1 2 3 3 1 6 1 4 4 4 6 9 48 74 1 1 1 1 2 3 3 1 6 1 4 4 4 6 9 48 74 1 1 1 1 1 1 1 1 1 1 1 1 1 1 1 1 1 1	$ \begin{array}{cccccccccccccccccccccccccccccccccccc$	$\begin{array}{c} 48\\ 464\\ 366\\ 363\\ 333\\ 222\\ 244\\ 233\\ 222\\ 219\\ 19\\ 18\\ 14\\ 111\\ 111\\ 118\\ 88\\ 77\\ 77\\ 66\\ 66\\ 65\\ 55\\ 44\\ 44\\ 111\\ 118\\ 88\\ 33\\ 22\\ 22\\ 22\\ 22\\ 22\\ 22\\ 22\\ 22\\ 21\\ 1\\ 0\\ 0\\ 0\\ 0\\ 0\\ 0\\ 0\\ 0\\ 0\\ 0\\ 0\\ 0\\ 0\\$	$\begin{array}{cccccccccccccccccccccccccccccccccccc$		
GOALTENDER Niklas Lundstrom* Pheonix Copley	<b>GP</b> 4 37	MIN 153 2,088	<b>RECORD</b> 1-1-0 15-16-3	<b>SO</b> 0 3	<b>GA</b> 7 97	GAA 2.75 2.79	
Jordan Binnington	41	2,341	17-18-5	1	111	2.85	
							* denotes rookie

								D'	AVOFES					
REGULAR SEASON								PL	AYOFFS	•				/
2016-17		GP	G	A	PTS	PIM		GF	G	Α	PTS	PIN	N	
Kenny Agostino		65	24	59	83	48		10	5	5	10	8		
Wade Megan		73	33	33	66	57		5	0	1	1	4		
Andrew Agozzino		71	18	36	54	57		10	3	3	6	6		
Vince Dunn*		72	13	32	45	71		10		5	6	4		
Samuel Blais*		75	26	17	43	58		10		5	8	18		
Ivan Barbashev		46	19	18	37	14		-	-	-	-	-		
Brett Sterling		61	11	18	29	40		4	1	1	2	6		
Brad Hunt		23	9	20	29	6		-	-	-	-	-		
Chris Butler		72	5	21	26	46		9	1	5	6	4		
Jordan Caron		57	5	20	25	47		9	0	1	1	2		
Jordan Schmaltz		42	3	22	25	22		8	1	4	5	4		
Bryce Gervais*		60	13	8	21	37		8	0	1	1	7		
Magnus Paajarvi		26	7	11	18	2				-				
Petteri Lindbohm		52	8	8	16	54		9	1	3	4	2		
Landon Ferraro		22	7	8	15	12		4						
Scooter Vaughan		60	6	6 9	12 12	31 47		10	0 1	1 3	1 4	0 8		
Alex Friesen Mackenzie MacEachern	*	76 55	3 5	9 6	12	47 8		10		3 1	4	0 4		
James Wisniewski		21	4	7	11	30		5	0	2	2	4		
Conner Bleackley*		45	2	8	10	8		2	0	0	0	5		
Ty Loney		20	4	5	9	4		8	1	2	3	14		
(TOTAL)		24	4	6	10	4		_	-	_	-	-		
Brad Malone		19	4	4	8	6		-	_	_	_	_		
(TOTAL)		71	11	17	28	72		-	-	_	_	_		
Reid McNeill		47	2	6	8	46		-	-	_	_	_		
(TOTAL)		61	3	7	10	67		-	-	_	_	_		
Ty Rattie		22	2	3	5	2		9	2	2	4	14		
Emerson Clark		10	2	2	4	7		-	-	-	-	-		
Jake Walman*		7	2	1	3	2		8	2	1	3	4		
Kevin Tansey*		19	1	2	3	21		2	0	0	0	0		
Tage Thompson*		16	1	1	2	2		10	2	1	3	4		
Justin Selman*		17	1	1	2	6		-	-	-	-	-		
Danny Kristo		8	0	2	2	2		-	-	-	-	-		
Steven McParland*		3	0	1	1	4		-	-	-	-	-		
Jacob Doty		4	0	1	1	17		-	-	-	-	-		
Gus Young		6	0	1	1	26		-	-	-	-	-		
Jared Nightingale		12	0	1	1	18		-	-	-	-	-		
Jordan Binnington		32	0	1	1	17		2	0	0	0	0		
Jordan Kyrou*		1	0	0	0	0		-	-	-	-	-		
Josh Atkinson*		2	0	0	0	0		-	-	-	-	-		
Josh Brittain		2	0	0	0	0		-	-	-	-	-		
Greger Hanson		2	0	0	0	2		-	-	-	-	-		
Adam Musil*		2	0	0	0	0		6	3	2	5	2		
Ville Husso*		22	0	0	0	0		10	0	1	1	0		
Pheonix Copley		25	0	0	0	8								
Zach Sanford* (TOTAL)		25	- 11	5	16	- 14		2	0 -	0 -	0 -	0 -		
GOALTENDER	GP	MIN	RECO	ORD	S0	GA	GAA	GF	MIN	REC	ORD	S0	GA	GAA
Pheonix Copley	25	1,453	15-6		1	56	2.31	-	-		-	-	-	-
Ville Husso*	22	1,267	13-6		1		2.37	10			-6	0	30	3.36
Jordan Binnington	32	1,879	16-7	-8	2	85	2.71	2	65	0	-0	0	2	1.86

REGULAR SEASON								PL/	YOFFS					/	7
2017-18 Teemu Pulkkinen T.J. Tynan Beau Bennett Brandon Pirri Tomas Hyka Paul Thompson Wade Megan Jason Garrison Stefan Matteau Brett Sterling Tobias Lindberg Jake Bischoff* Zac Leslie (TOTAL) Keegan Kolesar* Jake Walman* Scooter Vaughan Griffin Reinhart Shea Theodore Mackenzie MacEachern Ivan Barbashev Kevin Lough* Philip Holm (TOTAL) Chris Casto Tyler Wong* Bryce Gervais Alex Tuch Petteri Lindbohm Kenney Morrison Vince Dunn Oscar Dansk* Brock Trotter Nicolas Hague* Conner Bleackley Ryan Wagner* Dmitry Osipov* Max Lagace Dawson Cook* Brandon McNally Christian Hilbrich* Michael Leighton Nolan Valleau C.J. Motte* (TOTAL) Keith Aulie Reid Duke* Kasimir Kaskisuo* (TOTAL)		<b>GP</b> 75006570638604546927534404608462045163332310220457771123222457391142829	<b>G</b> 2915 12 2915 2411 8 1515 10 7 5 6 5 2 2 2 5 6 5 3 1 12 1 3 5 4 1 0 1 0 0 0 0 0 0 0 0 0 0 0 0 0 0 0 0	<b>A</b> 365 453 333 14 220 12 10 13 16 12 16 8 11 10 10 6 4 5 7 8 26 8 4 0 1 2 3 1 2 1 1 1 1 1 1 1 0 0 0 0 0 0 0 0 0 0 0	PTS 65 60 57 52 48 38 33 28 27 25 23 23 23 27 17 22 33 22 23 17 72 25 23 23 21 17 22 13 13 12 21 21 11 10 10 10 9 9 7 5 5 3 3 2 2 2 11 11 11 10 10 9 9 7 5 5 5 3 3 2 2 2 11 11 11 10 10 10 9 9 7 5 5 5 7 2 2 13 11 12 2 2 13 11 12 2 13 11 12 2 2 13 11 12 2 2 13 11 12 2 2 13 11 12 2 2 13 11 12 2 2 13 11 12 2 2 3 2 2 2 17 7 5 5 5 3 3 2 2 2 11 11 11 10 0 0 0 0 0 0 0 0 0 0 0	$\begin{array}{c} 44\\ 30\\ 30\\ 28\\ 8\\ 108\\ 52\\ 26\\ 57\\ 76\\ 430\\ 34\\ 12\\ 22\\ 26\\ 6\\ 17\\ 16\\ 44\\ 9\\ 32\\ 14\\ 0\\ 18\\ 2\\ 0\\ 0\\ 7\\ 2\\ 0\\ 6\\ 2\\ 5\\ 5\\ 0\\ 0\\ 2\\ 0\\ 0\\ 6\\ 4\\ 0\\ 0\\ 0\\ 0\\ 0\\ 0\\ 0\\ 0\\ 0\\ 0\\ 0\\ 0\\ 0\\$		GP 3 3 1 3 3 3 3 3 3 3 3 3 3 3 3 3 3 3 3 3	G 1 0 0 0 0 0 0 0 0 0 0 0 0 0 0 0 0 0 0	$\begin{array}{c} 0 \\ 2 \\ 0 \\ 0 \\ 1 \\ 0 \\ 2 \\ 1 \\ 1 \\ 0 \\ 2 \\ 0 \\ 1 \\ 0 \\ 0 \\ 1 \\ 0 \\ 0 \\ 1 \\ 0 \\ 0$	<b>PTS</b> 1 2 0 0 1 0 2 2 1 - 1 0 3 - 1 - 0	PIM 4 2 2 2 2 2 2 2 2 0 4 - 0 0 4 - 0 - 0 4 4 2 0 - 4 0 - 4 0			
GOALTENDER C.J. Motte* (TOTAL) Kasimir Kaskisuo* (TOTAL) Oscar Dansk* Max Lagace Michael Leighton	GP 3 9 28 29 20 23 5	MIN 183 549 1613 1673 1179 1350 247	RECO 1-1- 4-2 13-13 14-13 13-3 14-5 14-5	-1 -3 3-2 3-2 3-2 4-4 5-2	<b>SO</b> 0 2 2 2 1 0 1	7 20 64 65	GAA 2.30 2.18 2.38 2.33 2.44 2.84 3.40	GP - - - 2 1 -	MIN - - 117 117 -	RECO - - 0-2 0-1 -		<b>SO</b> - - 0 0 -	<b>GA</b> - - 6 4 -	GAA - - 3.08 2.04 -	
													* de	enotes roc	) k

GAMES F	PLAYED		GOALS		
1994-95	Tim Bergland*	81	1994-95	Steve Maltais*	57
1995-96	Tim Bergland/Steve Maltais*	81	1995-96	Steve Maltais	56
1996-97	Tim Bergland*	82	1996-97	Steve Maltais*	60
1997-98	Steve Maltais*	82	1997-98	Steve Maltais*	46
1998-99	Steve Maltais/Chris Marinucci/Bob Nardella*	82	1998-99	Steve Maltais*	56
1999-2000	Steve Larouche/Steve Maltais*	82	1999-2000	Steve Maltais*	44
2000-01	Brian Noonan*	82	2000-01	Niklas Andersson	33
2001-02	Rob Brown*	80	2001-02	Steve Maltais	31
2002-03	Derek MacKenzie*	80	2002-03	Simon Gamache	35
2003-04	Greg Hawgood	78	2003-04	Eric Healey/Steve Maltais	31
2004-05	Jay Bouwmeester*	82	2004-05	J.P. Vigier	29
2005-06	Kevin Doell/Colin Stuart	78	2005-06	Ramzi Abid	34
2006-07	Kevin Doell/Nathan Oystrick*	80	2006-07	Brett Sterling*	55
2007-08	Jason Krog/Nathan Oystrick/Jesse Schultz*	80	2007-08	Jason Krog*	39
2008-09	Spencer Machacek	77	2008-09	Joe Motzko	29
2009-10	Joey Crabb/Kevin Doell/ Spencer Machacek	79	2009-10	Brett Sterling	34
2010-11	Jason Krog	80	2010-11	Darren Haydar	27
2011-12	Jordan Schroeder*	76	2011-12	Mark Mancari	30
2012-13	Darren Haydar	71	2012-13	Brett Sterling	24
2013-14	Ty Rattie	72	2013-14	Ty Rattie	31
2014-15	Shane Harper/Jeremy Welsh	75	2014-15	Shane Harper	32
2015-16	Pat Cannone	73	2015-16	Danny Kristo	25
2016-17	Alex Friesen*	76	2016-17	Wade Megan*	33
2017-18	Paul Thompson	76	2017-18	Teemu Pulkkinen/Brandon Pirri	29

### POINTS

1994-95	Steve Maltais	97	1994-95	Brian Wiseman	55
1995-96	Rob Brown*	143	1995-96	Rob Brown*	91
1996-97	Rob Brown*	117	1996-97	Rob Brown*	80
1997-98	Steve Maltais	103	1997-98	Steve Maltais	57
1998-99	Steve Maltais	100	1998-99	Tom Tilley	55
1999-2000	Steve Maltais*	90	1999-2000	Steve Larouche*	57
2000-01	Steve Larouche*	83	2000-01	Rob Brown	53
2001-02	Rob Brown	83	2001-02	Rob Brown	54
2002-03	Steve Maltais*	86	2002-03	Steve Maltais*	56
2003-04	Steve Maltais	64	2003-04	Greg Hawgood	35
2004-05	J.P. Vigier	70	2004-05	Steve Maltais	42
2005-06	Ramzi Abid	76	2005-06	Ramzi Abid	42
2006-07	Darren Haydar*	122	2006-07	Darren Haydar*	81
2007-08	Jason Krog*	112	2007-08	Jason Krog*	73
2008-09	Joe Motzko	56	2008-09	Jeff Hamilton	37
2009-10	Jason Krog	75	2009-10	Jason Krog	61
2010-11	Jason Krog	75	2010-11	Jason Krog	56
2011-12	Mark Mancari	58	2011-12	Darren Haydar	36
2012-13	Darren Haydar	57	2012-13	Darren Haydar	37
2013-14	Ty Rattie	48	2013-14	Keith Aucoin	32
2014-15	Shane Harper	50	2014-15	Pat Cannone	33
2015-16	Pat Cannone	52	2015-16	Pat Cannone	32
2016-17	Kenny Agostino*	83	2016-17	Kenny Agostino*	59
2017-18	Teemu Pulkkinen	65	2017-18	Beau Bennett/T.J. Tynan	45

ASSISTS

\* led or shared the league lead

POINTS B	Y A DEFENSEMAN		PENALTY	MINUTES
1994-95	Bob Nardella	49	1994-95	Kevin MacDonald*
1995-96	Steve Bancroft	50	1995-96	Kevin MacDonald
1996-97	Brett Hauer	40	1996-97	Kerry Toporowski
1997-98	Tom Tilley	58	1997-98	Scott Pearson
1998-99	Tom Tilley	60	1998-99	Dennis Vial
1999-2000	Bob Nardella	46	1999-2000	Daniel Lacroix
2000-01	Bob Nardella	49	2000-01	Chris LiPuma
2001-02	Bob Nardella	26	2001-02	Garnet Exelby
2002-03	Kurtis Foster	42	2002-03	Francis Lessard
2003-04	Greg Hawgood	41	2003-04	Karl Stewart
2004-05	Travis Roche	50	2004-05	Kip Brennan
2005-06	Travis Roche	39	2005-06	Billy Tibbetts
2006-07	Nathan Oystrick	47	2006-07	Boris Valabik
2007-08	Joel Kwiatkowski	50	2007-08	Andre Deveuax
2008-09	Jamie Rivers	28	2008-09	Jordan LaVallee
2009-10	Paul Postma	29	2009-10	Nathan Oystrick
2010-11	Paul Postma	45	2010-11	Andre Deveaux
2011-12	Kevin Connauton	33	2011-12	Matt Clackson
2012-13	Brad Hunt	33	2012-13	Guillaume Desbiens
2013-14	Taylor Chorney/Evan Oberg	25	2013-14	Cody Beach
2014-15	Brent Regner	29	2014-15	Cody Beach
2015-16	Jordan Schmaltz	36	2015-16	Jacob Doty
2016-17	Vince Dunn	45	2016-17	Vince Dunn
2017-18	Jason Garrison	28	2017-18	Paul Thompson

### PLUS/MINUS (+/-)

FLUJ/IMI	NUJ [*/-]		פוטחפ		
1994-95	Todd Harkins	+7	1994-95	Steve Maltais	336
1995-96	Steve Bancroft	+19	1995-96	Steve Maltais*	415
1996-97	Steve Gosselin	+19	1996-97	Steve Maltais*	357
1997-98	Chris Marinucci	+21	1997-98	Steve Maltais*	371
1998-99	Steve Maltais/Chris Marinucci	+26	1998-99	Steve Maltais*	376
1999-2000	Bob Nardella	+29	1999-2000	Steve Maltais*	327
2000-01	Niklas Andersson	+33	2000-01	Rob Brown	234
2001-02	Dan Plante	+12	2001-02	Steve Maltais	207
2002-03	Joe DiPenta/Dallas Eakins	+22	2002-03	Steve Maltais	238
2003-04	Karl Stewart	+24	2003-04	Steve Maltais	201
2004-05	J.P. Vigier	+26	2004-05	Cory Larose	222
2005-06	Karl Stewart	+17	2005-06	Ramzi Abid	287
2006-07	Brian Sipotz*	+34	2006-07	Brett Sterling	287
2007-08	Joel Kwiatkowski	+23	2007-08	Jason Krog	212
2008-09	Matt Anderson	+20	2008-09	Spencer Machacek	201
2009-10	Arturs Kulda*	+47	2009-10	Spencer Machacek	207
2010-11	Ryan Garbutt	+27	2010-11	Darren Haydar	201
2011-12	Tim Miller	+19	2011-12	Mark Mancari	230
2012-13	Brett Sterling	+15	2012-13	Darren Haydar	170
2013-14	Pat Cannone	+24	2013-14	Ty Rattie	211
2014-15	Brent Regner	+21	2014-15	Ty Rattie	195
2015-16	Peter Harrold	+6	2015-16	Danny Kristo	184
2016-17	Wade Megan	+27	2016-17	Wade Megan	194
2017-18	Jake Bischoff	+23	2017-18	Teemu Pulkkinen	212

SHULS

\* led or shared the league lead

### SHOOTING PERCENTAGE

1994-95	Evgeny Davydov
1995-96	Brian Wiseman
1996-97	Denny Felsner
1997-98	Ravil Gusmanov
1998-99	Chris Marinucci
1999-2000	Niklas Andersson
2000-01	Robert Petrovicky
2001-02	Kamil Piros
2002-03	Simon Gamache
2003-04	Eric Healey*
2004-05	Kip Brennan/Brad Larsen
2005-06	Scott Barney
2006-07	Brett Sterling
2007-08	Jesse Schultz
2008-09	Steve Martins
2009-10	Brett Sterling
2010-11	Tim Miller
2011-12	Michael Davies
2012-13	Andrew Gordon
2013-14	Adam Cracknell
2014-15	Shane Harper*
2015-16	Cody Beach
2016-17	Ivan Barbashev
2017-18	Brett Sterling

### **POWER-PLAY GOALS**

1994-95	Steve Maltais*	1
1995-96	Steve Maltais	2
1996-97	Steve Maltais*	2
1997-98	Steve Maltais*	2
1998-99	Steve Maltais	2
1999-2000	Steve Maltais*	1
2000-01	Steve Larouche	1
2001-02	Steve Maltais*	1
2002-03	Simon Gamache	1
2003-04	Steve Maltais	1
2004-05	Cory Larose	1
2005-06	Ramzi Abid	1
2006-07	Brett Sterling*	2
2007-08	Brett Sterling	1
2008-09	Spencer Machacek	1
2009-10	Johnny Pohl/Brett Sterling	
2010-11	Andre Deveaux	1
2011-12	Mark Mancari	1
2012-13	Brett Sterling	
2013-14	Alexandre Bolduc/Dmitrij Jaskin/ Ty Rattie	
2014-15	Shane Harper	1
2015-16	Danny Kristo	
2016-17	Andrew Agozzino	1
2017-18	Brandon Pirri/Teemu Pulkkinen	1

### SHORT-HANDED GOALS

20.0	1994-95	Lee Davidson	3
17.3	1995-96	Rob Brown	4
17.5	1996-97	Tim Bergland	3
19.1	1997-98	Steve Maltais/Chris Marinucci	3
18.6	1998-99	Guy Larose*	4
15.5	1999-2000	Niklas Andersson	4
22.0	2000-01	Niklas Andersson*	5
17.1	2001-02	Derek MacKenzie/Dan Plante	3
17.7	2002-03	Ben Simon*	7
27.0	2003-04	Derek MacKenzie/Brian Swanson	2
16.7		Brendan Yarema	
16.4	2004-05	Derek MacKenzie	6
19.2	2005-06	Karl Stewart*	6
20.2	2006-07	Derek MacKenzie*	5
17.6	2007-08	Colin Stuart	3
22.2	2008-09	Joey Crabb/Jordan LaVallee	3
18.6	2009-10	Spencer Machacek/Tim Stapleton	3
15.9	2010-11	Tim Miller	3
18.8	2011-12	Steve Reinprecht	3
18.2	2012-13	Andrew Gordon	2
22.2	2013-14	Alexandre Bolduc	3
14.3	2014-15	Jeremy Welsh*	4
25.3	2015-16	Andre Benoit/Pat Cannone/Danny Kristo/Ty Rattie	e 1
17.9	2016-17	Wade Megan	3
	2017-18	T.J. Tynan	5

### GAME-WINNING GOALS

19	1994-95	Steve Maltais	9
27	1995-96	Steve Maltais	9
27	1996-97	Steve Maltais	8
21	1997-98	Ravil Gusmanov/Steve Maltais	7
21	1998-99	Chris Marinucci*	10
15	1999-2000	Steve Maltais*	9
12	2000-01	Niklas Andersson*	9
15	2001-02	Rob Brown	7
16	2002-03	Simon Gamache/Steve Maltais	5
16	2003-04	Eric Healey	5
12	2004-05	J.P. Vigier	8
18	2005-06	Ramzi Abid	5
21	2006-07	Brett Sterling	7
15	2007-08	Brett Sterling*	10
13	2008-09	Joe Motzko	4
7	2009-10	Brett Sterling	7
14	2010-11	Andre Deveaux	5
10	2011-12	Mark Mancari*	10
7	2012-13	Darren Haydar/Brett Sterling	5
5	2013-14	Ty Rattie	5
11	2014-15	Shane Harper*	10
7	2015-16	Pat Cannone	5
11	2016-17	Wade Megan	7
12	2017-18	Tomas Hyka	5

\* led or shared the league lead

1994-95	Steve Maltais	7	19
1995-96	Steve Maltais	12	199
1996-97	Steve Maltais	7	199
1997-98	Ravil Gusmanov	7	199
1998-99	Chris Marinucci	8	199
1999-2000	Steve Maltais	7	199
2000-01	Steve Maltais	8	20
2001-02	Kamil Piros	6	20
2002-03	Simon Gamache	7	20
2003-04	Brendan Yarema	6	20
2004-05	Brad Larsen	7	20
2005-06	Billy Tibbetts	7	20
2006-07	Darren Haydar/Brett Sterling	7	20
2007-08	Jesse Schultz/Brett Sterling	7	20
2008-09	Spencer Machacek/Joe Motzko	5	20
2009-10	Matt Anderson/Brett Sterling	5	20
2010-11	Andre Deveaux/Nigel Dawes/ Ryan Garbutt	4	20
2011-12	Darren Haydar/Steve Reinprecht	5	20
2012-13	Zack Kassian	7	20
2013-14	Adam Cracknell	5	20
2014-15	Shane Harper	5	20
2015-16	Jordan Caron/Danny Kristo	8	20
2016-17	Samuel Blais	6	20
2017-18	Brandon Pirri*	9	20

# HAT TRICKS

1994-95	Steve Maltais	2
1995-96	Steve Maltais	5
1996-97	Rob Brown/Brad Purdie	1
1997-98	Ravil Gusmanov/Steve Maltais/	1
	Chris Marinucci/Scott Pearson	
1998-99	Steve Maltais	2
1999-2000	Chris Marinucci/Steve Maltais	2
2000-01	Ted Drury/Steve Maltais	2
2001-02	Steve Maltais	2
2002-03	Yuri Butsayev/Simon Gamache/Steve Maltais	1
2003-04	Derek MacKenzie/Steve Maltais/ Brian Swanso	n 1
2004-05	Brad Larsen	2
2005-06	Derek MacKenzie	1
2006-07	Brett Sterling	3
2007-08	Kevin Doell/Darren Haydar/	1
	Joel Kwiatkowski/Jesse Schultz/	
	Brett Sterling	
2008-09	Joey Crabb	1
2009-10	Paul Postma	1
2010-11	Andre Deveaux/Nigel Dawes/ Darren Haydar	1
2011-12	Mark Mancari	2
2012-13	Brett Sterling	2
2013-14	Sergey Andronov/Pat Cannone	1
2014-15	Ty Rattie/Magnus Paajarvi	1
2015-16	Pat Cannone	2
2016-17	Kenny Agostino/Wade Megan	1
2017-18	Stefan Matteau/Brandon Pirri/	1
	Alex Tuch/T.J. Tynan	

# SAVE PERCENTAGE

		UAVL FLI	IULNIAUL	
	7	1994-95	Ray LeBlanc	.909
	12	1995-96	Ray LeBlanc	.900
	7	1996-97	Wendell Young	.894
	7	1997-98	Wendell Young	.896
	8	1998-99	Wendell Young	.914
	7	1999-2000	Andrei Trefilov	.919
	8	2000-01	Richard Shulmistra	.937
	6	2001-02	Norm Maracle	.906
	7	2002-03	Milan Hnilicka	.922
	6	2003-04	Kari Lehtonen	.926
	7	2004-05	Kari Lehtonen	.929
	7	2005-06	Tuomas Tarkki	.888
	7	2006-07	Fred Brathwaite	.902
	7	2007-08	Robert Gherson	.914
	5	2008-09	Ondrej Pavelec	.914
	5	2009-10	Peter Mannino	.921
t	4	2010-11	Drew MacIntyre	.906
	5	2011-12	Eddie Lack	.925
	7	2012-13	Matt Climie	.921
	5	2013-14	Jake Allen*	.928
	5	2014-15	Jordan Binnington	.916
	8	2015-16	Pheonix Copley	.909
	6	2016-17	Pheonix Copley/Ville Husso	.920
	9	2017-18	Oscar Dansk	.918

# GOALS-AGAINST AVERAGE

UUALO-A	UAINJI AVENAUE	
1994-95	Ray LeBlanc	3.26
1995-96	Ray LeBlanc	3.61
1996-97	Ray LeBlanc	3.23
1997-98	Wendell Young	3.07
1998-99	Wendell Young	2.46
1999-2000	Andrei Trefilov	2.36
2000-01	Richard Shulmistra	1.89
2001-02	Norm Maracle	2.90
2002-03	Milan Hnilicka	2.36
2003-04	Kari Lehtonen	2.41
2004-05	Kari Lehtonen	2.27
2005-06	Tuomas Tarkki	3.24
2006-07	Fred Brathwaite	2.74
2007-08	Robert Gherson	2.61
2008-09	Ondrej Pavelec	2.58
2009-10	Peter Mannino	2.34
2010-11	Drew MacIntyre	2.91
2011-12	Eddie Lack	2.31
2012-13	Matt Climie	2.42
2013-14	Jake Allen*	2.03
2014-15	Jordan Binnington	2.35
2015-16	Pheonix Copley	2.79
2016-17	Pheonix Copley	2.31
2017-18	Kasimir Kaskisuo	2.38

\* led or shared the league lead

WINS			SHUTOU	ſS	
1994-95	Ray LeBlanc	19	1994-95	Ray LeBlanc	1
1995-96	Wendell Young	30	1995-96	Wendell Young	1
1996-97	Wendell Young	25	1996-97	Ray LeBlanc/Wendell Young	2
1997-98	Wendell Young	31	1997-98	Wendell Young	2
1998-99	Pat Jablonski	22	1998-99	Wendell Young	3
1999-2000	Wendell Young	32	1999-2000	Wendell Young	6
2000-01	Richard Shulmistra	20	2000-01	Richard Shulmistra	4
2001-02	Norm Maracle	21	2001-02	Norm Maracle	3
2002-03	Norm Maracle	22	2002-03	Norm Maracle	2
2003-04	Kari Lehtonen	20	2003-04	Kari Lehtonen	3
2004-05	Kari Lehtonen	38	2004-05	Kari Lehtonen	5
2005-06	Michael Garnett	15	2005-06	Michael Garnett/Tuomas Tarkki	1
2006-07	Michael Garnett	23	2006-07	Fred Brathwaite/Michael Garnett	2
2007-08	Ondrej Pavelec	33	2007-08	Robert Gherson/Ondrej Pavelec	2
2008-09	Ondrej Pavelec	18	2008-09	Ondrej Pavelec	3
2009-10	Peter Mannino	26	2009-10	Drew MacIntyre	3
2010-11	Peter Mannino	16	2010-11	Edward Pasquale	1
2011-12	Eddie Lack	21	2011-12	Eddie Lack	4
2012-13	Matt Climie	24	2012-13	Matt Climie	6
2013-14	Jake Allen*	33	2013-14	Jake Allen*	7
2014-15	Jordan Binnington	25	2014-15	Jordan Binnington	3
2015-16	Jordan Binnington	17	2015-16	Pheonix Copley	3
2016-17	Jordan Binnington	16	2016-17	Jordan Binnington	2
2017-18	Kasimir Kaskisuo	28	2017-18	Kasimir Kaskisuo	2

\* led or shared the league lead

64. March 3

at Cincinnati

L 2-6

25-26-13

REC	GULAR SE	EASON • 34-33-14	4							
No.	Date	Opponent	Result	Score	Record	No.	Date	Opponent	Result	Score
1.	0ct. 1	at Detroit	SOL	5-6	0-0-1	65.	March 4	at Cincinnati	L	4-5
2.	0ct. 8	at Indianapolis	W (SO)	3-2	1-0-1	66.	MARCH 8	PEORIA	W	3-0
3. 4.	Oct. 9	at Peoria	LW	1-8 4-2	1-1-1 2-1-1	67.	MARCH 11	CLEVELAND at Datasit	W	3-1 3-2
4. 5.	0CT. 14 0ct. 15	DETROIT at Milwaukee	W (SO)	4-2 4-3	3-1-1	68. 69.	March 15 MARCH 18	at Detroit DETROIT	W	3-2 5-2
б.	OCT. 15	MINNESOTA	W (30)	4 J 1-6	3-2-1	70.	MARCH 19	LAS VEGAS	Ŵ	7-3
0. 7.	OCT. 10	KALAMAZOO	W (SO)	3-2	4-2-1	71.	March 24	at Fort Wayne	Ľ	2-6
8.	Oct. 21	at Milwaukee	L (30)	5-7	4-3-1	72.	March 25	at Cleveland	Ŵ	4-3
9.	0ct. 22	at Kalamazoo	Ĺ	2-5	4-4-1	73.	March 26	at Cleveland	Ľ	2-5
10.	OCT. 26	INDIANAPOLIS	L	3-5	4-5-1	74.	MARCH 28	KALAMAZ00	L	1-2
11.	OCT. 29	CLEVELAND	W	3-2	5-5-1	75.	MARCH 30	CINCINNATI	W (SO)	4-3
12	NOV. 5	KALAMAZOO	SOL	3-4	5-5-2	76.	April 1	at Cincinnati	L	6-7
13.	NOV. 9	SOVIET WINGS	W	2-1	6-5-2	77.	April 2	at Fort Wayne	L	0-7
14.	Nov. 11	at Indianapolis	W	5-4	7-5-2	78.	April 4	at Detroit	W	4-2
15.	NOV. 12	CINCINNATI	SOL	2-3	7-5-3	79.	APRIL 5	INDIANAPOLIS	W (SO)	4-3
16.	Nov. 15	at Minnesota	L	3-4	7-6-3	80.	APRIL 7	MILWAUKEE	SOL	1-2
17.	Nov. 18	at Kalamazoo	W	4-2	8-6-3	81.	APRIL 9	HOUSTON	L	2-7
18.	NOV. 19	PEORIA	W	3-2	9-6-3					
19. 20.	NOV. 20	DETROIT	LW	1-7 7-4	9-7-3					
20. 21.	Nov. 23 Nov. 24	at Cleveland at Fort Wayne	W (SO)	7-4 4-3	10-7-3 11-7-3	<i> </i>	OSTSEASO	DN • 0-3		
21.	Nov. 24	at Peoria	W (30) L	4-5 2-5	11-8-3	EAST		ENCE QUARTERFINAL		
23.	NOV. 23	CLEVELAND	L	2-3	11-9-3	LAS	ILKN CONFLK	LINCE QUARTERTINAL		
24.	Dec. 2	at Denver	L	3-4	11-10-3	No.	Date	Opponent	Result	Score
25.	Dec. 3	at Kansas City	W (SO)	4-3	12-10-3	1.	April 12	at Kalamazoo	L	2-4
26.	Dec. 7	at Milwaukee	SOL	3-4	12-10-4	2.	April 15	at Kalamazoo	L	2-3
27.	Dec. 9	at Kalamazoo	L	3-6	12-11-4	3.	APRIL 22	KALAMAZ00	L	5-9
28.	DEC. 15	CINCINNATI	L	3-7	12-12-4					
29.	Dec. 16	at Detroit	SOL	2-3	12-12-5					
30.	DEC. 18	DETROIT	L	4-5	12-13-5					
31.	DEC. 22	MILWAUKEE	SOL	5-6	12-13-6					
32.	Dec. 26	at Detroit	W	4-2	13-13-6					
33.	Dec. 27	at Cleveland	L	2-4	13-14-6					
34. 35.	DEC. 28 DEC. 30	CLEVELAND MILWAUKEE	W	6-2 2-5	14-14-6					
35. 36.	DEC. 30 Dec. 31		W	2-5 3-2	14-15-6					
30. 37.	Jan. 2	at Houston at Atlanta	SOL	3-2 4-5	15-15-6 15-15-7					
38.	JAN. 4	SAN DIEGO	W	6-4	16-15-7					
39.	Jan. 6	at Peoria	W (SO)	4-3	17-15-7					
40.	JAN. 7	PEORIA	L	1-2	17-16-7					
41.	JAN. 11	ATLANTA	L	1-2	17-17-7					
42.	Jan. 13	at Indianapolis	L	2-3	17-18-7					
43.	JAN. 14	FORT WAYNE	W	5-1	18-18-7					
44.	JAN. 21	PHOENIX	SOL	3-4	18-18-8					
45.	JAN. 22	CLEVELAND	SOL	4-5	18-18-9					
46.	Jan. 24	at Las Vegas	W	5-4	19-18-9					
47.	Jan. 27	at San Diego	L	2-6	19-19-9					
48.	Jan. 28	at Phoenix	SOL	2-3	19-19-10					
49. 50.	FEB. 1 FEB. 4	FORT WAYNE	W (SO) W	3-2 3-2	20-19-10					
50. 51.	FEB. 5	DETROIT KANSAS CITY	W	5-2	21-19-10 22-19-10					
52.	Feb. 8	at Fort Wayne	SOL	5-6	22-19-10					
53.	FEB. 9	DETROIT	L	1-4	22-20-11					
54.	Feb. 10	at Milwaukee	L	2-5	22-21-11					
55.	FEB. 12	CLEVELAND	Ŵ	4-3	23-21-11					
56.	FEB. 14	DENVER	SOL	3-4	23-21-12					
57.	FEB. 18	PEORIA	SOL	3-4	23-21-13					
58.	Feb. 19	at Peoria	L	0-1	23-22-13					
59.	FEB. 22	KALAMAZOO	L	3-7	23-23-13					
60.	Feb. 24	at Cleveland	L	5-8	23-24-13					
61.	Feb. 25	at Kalamazoo	W	5-1	24-24-13					
62.	FEB. 26	FORT WAYNE	W	5-3	25-24-13					
63.	MARCH 1	INDIANAPOLIS	L	2-3	25-25-13					

Record 25-27-13 26-27-13 27-27-13 28-27-13 29-27-13 30-27-13 30-28-13 31-28-13 31-29-13 31-30-13 32-30-13 32-31-13 32-32-13 33-32-13 34-32-13 34-32-14 34-33-14

> Record 0-1

0-2 0-3

### **REGULAR SEASON • 40-34-8**

No.	Date	Opponent	Result	Score	Record
1.	Sept. 30	at Detroit	L	0-6	0-1-0
2.	0ct. 6	at Minnesota	W	7-2	1-1-0
3.	0CT. 7	KANSAS CITY	W	6-3	2-1-0
4.	OCT. 11	ATLANTA	L	3-5	2-2-0
5.	Oct. 14	at Kansas City	W	6-1	3-2-0
6.	OCT. 15	LAS VEGAS	W	4-2	4-2-0
7.	Oct. 18	at Milwaukee	L	2-4	4-3-0
8.	OCT. 20	MILWAUKEE	W (SO)	5-4	5-3-0
9.	Oct. 21	at Cleveland	W	5-2	6-3-0
10.	OCT. 25	SAN FRANCISCO	W	4-1	7-3-0
11.	Oct. 27	at Minnesota	W	3-1	8-3-0
12.	OCT. 28	MINNESOTA	L	2-3	8-4-0
13.	NOV.1	FORT WAYNE	L	2-3	8-5-0
14.	NOV. 4	SAN FRANCISCO	W	5-3	9-5-0
15.	Nov. 9	at Minnesota	L	3-7	9-6-0
16.	Nov. 10	at Los Angeles	L	2-4	9-7-0
17.	Nov. 11	at Phoenix	W	2-1	10-7-0
18.	Nov. 13	at Utah	L	1-8	10-8-0
19.	Nov. 15	at Utah	L	3-10	10-9-0
20.	Nov. 17	at San Francisco	L	3-5	10-10-0
21.	Nov. 18	at San Francisco	L	1-4	10-11-0
22.	NOV. 24	DETROIT	SOL	3-4	10-11-1
23. 24.	Nov. 25	at Michigan	L	1-7 1-4	10-12-1
24. 25.	NOV. 26	KANSAS CITY	-	1-4 2-4	10-13-1
	Nov. 28	at Cincinnati	L SOL		10-14-1
26. 27.	Nov. 29 DEC. 1	at Kansas City ATLANTA	SUL W (SO)	2-3 5-4	10-14-2 11-14-2
21.	DEC. 1 DEC. 6	UTAH	W (SU) W	5-4 2-0	12-14-2
20. 29.	DEC. 8 DEC. 9	LOS ANGELES	W (SO)	2-0	12-14-2
30.	DEC. 9 DEC. 15	ORLANDO	SOL	5-6	13-14-2
31.	Dec. 16	at Milwaukee	L	1-4	13-15-3
32.	DEC. 22	DETROIT	Ŵ	4-2	14-15-3
33.	DEC. 23	MILWAUKEE	Ŵ	7-4	15-15-3
34.	Dec. 26	at Peoria	W	3-2	16-15-3
35.	DEC. 27	PEORIA	SOL	1-2	16-15-4
36.	DEC. 29	LOS ANGELES	W (SO)	7-6	17-15-4
37.	DEC. 30	MICHIGAN	L	2-4	17-16-4
38.	Jan. 2	at Utah	W	3-2	18-16-4
39.	Jan. 3	at San Francisco	W (SO)	4-3	19-16-4
40.	JAN. 5	MILWAUKEE	L	1-6	19-17-4
41.	JAN. 6	CLEVELAND	L	2-5	19-18-4
42.	Jan. 17	at Houston	L	1-2	19-19-4
43.	JAN. 20	SAN FRANCISCO	W	5-4	20-19-4
44.	JAN. 21	PHOENIX	L	2-3	20-20-4
45.	Jan. 24	at Orlando	W (SO)	6-5	21-20-4
46.	Jan. 26	at Cleveland	L	3-6	21-21-4
47.	Jan. 27	at Milwaukee	W	4-3	22-21-4
48.	JAN. 31	PHOENIX	W	3-2	23-21-4
49. 50.	FEB. 3 FEB. 4	LAS VEGAS PEORIA	W	5-2 6-4	24-21-4 25-21-4
50. 51.	FEB. 4 Feb. 6	at Peoria	W		
51. 52.	Feb. 6 Feb. 9	at Detroit	L	2-1 2-3	26-21-4 26-22-4
52. 53.	FEB. 10	HOUSTON	SOL	2-3 3-4	26-22-4
54.	FEB. 14	SAN FRANCISCO	L	2-4	26-23-5
55.	FEB. 16	MINNESOTA	SOL	4-5	26-23-6
56.	Feb. 17	at Milwaukee	L	2-4	26-24-6
50. 57.	FEB. 21	LOS ANGELES	L	4-5	26-25-6
58.	Feb. 23	at Peoria	Ŵ	5-4	27-25-6
59.	FEB. 24	HOUSTON	Ľ	1-5	27-26-6
60.	FEB. 28	PEORIA	Ĺ	2-3	27-27-6
61.	March 1	at Fort Wayne	W	4-3	28-27-6
62.	March 2	at Indianapolis	W	3-2	29-27-6
63.	MARCH 3	CLEVELAND	W	9-5	30-27-6
64.	MARCH 6	INDIANAPOLIS	W	7-4	31-27-6

No.	Date	Opponent	Result	Score	Record
65.	MARCH 8	MINNESOTA	W (SO)	4-3	32-27-6
66.	MARCH 9	MILWAUKEE	L	3-4	32-28-6
67.	March 10	at Milwaukee	L	5-6	32-29-6
68.	March 12	at San Francisco	L	2-4	32-30-6
69.	March 15	at Las Vegas	L	6-13	32-31-6
70.	March 16	at Phoenix	W (SO)	4-3	33-31-6
71.	March 17	at Phoenix	W	6-3	34-31-6
72.	March 19	at Atlanta	W	7-2	35-31-6
73.	March 23	at Indianapolis	SOL	2-3	35-31-7
74.	MARCH 24	KANSAS CITY	W	10-3	36-31-7
75.	MARCH 29	UTAH	W	3-2	37-31-7
76.	MARCH 30	CINCINNATI	SOL	3-4	37-31-8
77.	April 3	at Minnesota	L	3-6	37-32-8
78.	April 9	at Las Vegas	L	5-6	37-33-8
79.	April 10	at Los Angeles	W (SO)	6-5	38-33-8
80.	APRIL 12	KANSAS CITY	W	4-3	39-33-8
81.	April 13	at Kansas City	W	3-2	40-33-8
82.	APRIL 14	PEORIA	L	0-3	40-34-8

### / POSTSEASON • 4-5

### WESTERN CONFERENCE QUARTERFINAL

No.	Date	Opponent	Result	Score	Record
1.	April 19	at San Francisco	L	2-4	0-1
2.	April 20	at San Francisco	W	4-1	1-1
3.	APRIL 24	SAN FRANCISCO	W	3-1	2-1
4.	APRIL 28	SAN FRANCISCO	W (OT)	2-1	3-1

### WESTERN CONFERENCE SEMIFINAL

No.	Date	Opponent	Result	Score	Record
5.	May 3	at Las Vegas	W	5-3	4-1
6.	May 4	at Las Vegas	L	2-6	4-2
7.	MAY 8	LAS VEGAS	L	5-7	4-3
8.	MAY 10	LAS VEGAS	OTL	2-3	4-4
9.	MAY 12	LAS VEGAS	L	4-6	4-5

REG	ULAR SE	ASON • 40-36-6								
No.	Date	Opponent	Result	Score	Record	No.	Date	Opponent	Result	Score
1.	0ct. 4	at Fort Wayne	SOL	7-8	0-0-1	65.	March 5	at Manitoba	W	2-1
2.	0ct. 8	at Las Vegas	W	3-2	1-0-1	66.	MARCH 8	ORLANDO	W	6-2
3.	Oct. 12	at Manitoba	L	1-3	1-1-1	67.	MARCH 9	MILWAUKEE	L	4-5
4.	Oct. 16	at Milwaukee	L	3-4	1-2-1	68.	MARCH 12	MICHIGAN	W	4-1
5.	OCT. 18	PHOENIX	W	8-2	2-2-1	69.	MARCH 15	MANITOBA	SOL	2-3
6.	Oct. 19	at Kansas City	W (SO)	5-4	3-2-1	70.	MARCH 16	MILWAUKEE	W	5-1
7.	Oct. 21	at Utah	W (SO)	2-1	4-2-1	71.	March 19	at Kansas City	L	4-7
8.	Oct. 23	at Kansas City	W	3-2	5-2-1	72.	March 20	at Detroit	L	3-6
9. 10.	0CT. 26 0ct. 27	CLEVELAND at Manitoba	W	7-4 3-2	6-2-1 7-2-1	73. 74.	MARCH 21 March 23	FORT WAYNE at Cleveland	W	4-2 1-0
10. 11.	OCT. 30	FORT WAYNE	W	5-2	8-2-1	75.	MARCH 26	DETROIT	L	0-5
12.	Nov. 1	at Grand Rapids	Ľ	3-4	8-3-1	76.	MARCH 20	QUEBEC	W (SO)	2-1
13.	NOV. 2	INDIANAPOLIS	Ŵ	5-2	9-3-1	77.	MARCH 30	KANSAS CITY	W (00)	4-2
14.	Nov. 5	at Detroit	L	2-5	9-4-1	78.	APRIL 4	LAS VEGAS	L	5-6
15.	Nov. 8	at Michigan	L	1-4	9-5-1	79.	APRIL 5	LAS VEGAS	W	3-2
16.	Nov. 9	at Fort Wayne	W (SO)	6-5	10-5-1	80.	April 11	at Manitoba	W	6-3
17.	Nov. 10	at Indianapolis	L	4-5	10-6-1	81.	APRIL 12	MANITOBA	W	3-0
18.	Nov. 12	at Cleveland	L	5-9	10-7-1	82.	APRIL 13	ORLANDO	L	1-3
19.	Nov. 15	at Long Beach	W (SO)	5-4	11-7-1					
20.	Nov. 16	at Phoenix	W	4-2	12-7-1					
21.	Nov. 17	at Long Beach	L	2-6	12-8-1	/ P	OSTSEASO	DN • 1-3		
22. 23.	Nov. 22 NOV. 23	at Manitoba MANITOBA	L W	2-7 6-4	12-9-1 13-9-1	WEC		ENCE QUARTERFINAL		
23. 24.	NOV. 23 NOV. 27	UTAH	W	6-4 3-1	13-9-1	WES	IERN CONFER	ENCE QUARTERFINAL		
24.	Nov. 29	at Milwaukee	L	3-6	14-10-1	No.	Date	Opponent	Result	Score
26.	NOV. 30	SAN ANTONIO	SOL	3-4	14-10-2	1.	April 18	at San Antonio	L	3-5
27.	DEC. 7	LONG BEACH	L	3-4	14-11-2	2.	April 19	at San Antonio	W (OT)	4-3
28.	DEC. 8	SAN ANTONIO	W (SO)	3-2	15-11-2	3.	APRIL 22	SAN ANTONIO	Ĺ	2-3
29.	DEC. 13	INDIANAPOLIS	L	4-6	15-12-2	4.	APRIL 23	SAN ANTONIO	OTL	2-3
30.	DEC. 14	MILWAUKEE	W	2-0	16-12-2					
31.	Dec. 20	at Utah	W	3-2	17-12-2					
32.	DEC. 21	MANITOBA	W	4-3	18-12-2					
33. 34.	DEC. 22	GRAND RAPIDS	W	3-1 3-5	19-12-2					
34. 35.	DEC. 28 DEC. 29	UTAH QUEBEC	L	3-5 4-7	19-13-2 19-14-2					
35. 36.	Dec. 31	at San Antonio	L	0-3	19-14-2					
37.	Jan. 3	at Milwaukee	SOL	2-3	19-15-3					
38.	JAN. 4	MILWAUKEE	L	3-4	19-16-3					
39.	JAN. 5	GRAND RAPIDS	L	3-4	19-17-3					
40.	JAN. 8	PHOENIX	W	5-1	20-17-3					
41.	Jan. 11	at Houston	L	2-4	20-18-3					
42.	Jan. 12	at Houston	W (SO)	5-4	21-18-3					
43.	JAN. 14	GRAND RAPIDS	L	1-7	21-19-3					
44.	JAN. 17	KANSAS CITY	W	6-2	22-19-3					
45. 46.	JAN. 18	MANITOBA at Utah	L	5-3 3-7	23-19-3 23-20-3					
40. 47.	Jan. 22 Jan. 24	at Phoenix	SOL	6-7	23-20-3					
48.	Jan. 25	at San Antonio	L	2-3	23-21-4					
49.	Jan. 28	at San Antonio	Ŵ	7-4	24-21-4					
50.	JAN. 29	MILWAUKEE	W (SO)	4-3	25-21-4					
51.	Jan. 31	at Milwaukee	W	6-0	26-21-4					
52.	Feb. 1	at Kansas City	W	3-1	27-21-4					
53.	FEB. 2	DETROIT	L	0-1	27-22-4					
54.	FEB. 5	MILWAUKEE	W	4-3	28-22-4					
55.	Feb. 7	at Quebec	L	3-4	28-23-4					
56.	Feb. 9	at Quebec	L	0-4	28-24-4					
57. 58.	FEB. 12 FEB. 15	CINCINNATI DETROIT	L	2-4 1-8	28-25-4 28-26-4					
58. 59.	FEB. 15 FEB. 16	KANSAS CITY	SOL	4-5	28-26-4					
60.	Feb. 20	at Orlando	L	3-6	28-27-5					
61.	Feb. 22	at Orlando	L	2-4	28-28-5					
62.	Feb. 26	at Phoenix	W (SO)	2-1	29-28-5					
63.	Feb. 28	at Las Vegas	L	2-5	29-29-5					
64.	MARCH 2	LONG BEACH	L	1-3	29-30-5					
						1				

Record 30-30-5 31-30-5 31-31-5 32-31-5 32-31-6 33-31-6 33-32-6 33-33-6 34-33-6 35-33-6 35-34-6 36-34-6 37-34-6 37-35-6 38-35-6 39-35-6 40-35-6 40-36-6

Record

0-1 1-1 1-2 1-3

No.	Date	Opponent	Result	Score	Record	No.	Date	Opponent	Result	Score	Record
Ι.	0ct. 2	at Manitoba	W	3-0	1-0-0	65.	MARCH 8	CLEVELAND	W	4-1	42-20-3
2.	0ct. 4	at San Antonio	W	5-2	2-0-0	66.	MARCH 13	MILWAUKEE	W	2-1	43-20-3
3.	0ct. 5	at Long Beach	W (SO)	2-1	3-0-0	67.	March 14	at Milwaukee	L	4-5	43-21-3
4.	0ct. 7	at Las Vegas	SOL	6-7	3-0-1	68.	MARCH 15	QUEBEC	Ŵ	5-2	44-21-3
5.	Oct. 12	at Detroit	W	5-3	4-0-1	69.	MARCH 17	UTAH	W	6-4	45-21-3
5. 5.	OCT. 17	MILWAUKEE	Ľ	3-5	4-1-1	70.	March 19	at Indianapolis	W	5-2	46-21-3
5. 7.	OCT. 18	KANSAS CITY	Ŵ	5-3	5-1-1	71.	March 21	at Grand Rapids	W (SO)	3-2	47-21-3
r. B.	0ct. 24		W	2-1	6-1-1	72.	MARCH 22	ORLANDO	W (30) W	6-5	48-21-
		at Grand Rapids									
9.	Oct. 25	at Cincinnati	L	1-5	6-2-1	73.	March 24	at Detroit	W	8-3	49-21-3
10.	OCT. 29	GRAND RAPIDS	L	2-4	6-3-1	74.	March 27	at Milwaukee	W	5-3	50-21-3
11.	Oct. 31	at Kansas City	L	0-5	6-4-1	75.	March 28	at Milwaukee	L	2-5	50-22-3
12.	Nov. 1	at Kansas City	W (SO)	3-2	7-4-1	76.	March 30	at Utah	L	2-5	50-23-3
13.	NOV. 2	LAS VEGAS	W (SO)	4-3	8-4-1	77.	April 3	at Fort Wayne	L	4-5	50-24-3
4.	Nov. 7	at Cleveland	W	5-3	9-4-1	78.	APRIL 4	CINCINNATI	W	6-4	51-24-3
15.	Nov. 8	at Cleveland	W	4-2	10-4-1	79.	April 8	at Kansas City	W (SO)	3-2	52-24-3
16.	Nov. 13	at Houston	SOL	3-4	10-4-2	80.	April 10	at Milwaukee	W	5-4	53-24-3
7.	Nov. 15	at San Antonio	W	4-2	11-4-2	81.	APRIL 11	MICHIGAN	W	8-2	54-24-3
18.	NOV. 21	FORT WAYNE	W (SO)	4-3	12-4-2	82.	APRIL 12	MILWAUKEE	W	7-5	55-24-3
10. 19.	Nov. 22	at Fort Wayne	I (30)	3-5	12-5-2	02.	AT NIL 12	MILITAONEL		15	JJ L4 .
20.	NOV. 22 NOV. 23	QUEBEC	Ŵ	4-1	13-5-2						
21.	NOV. 26	MANITOBA	W	5-3	14-5-2	/ F	POSTSEAS	ON • 15-7			
22.	NOV. 28	HOUSTON	W	3-1	15-5-2						
23.	NOV. 29	QUEBEC	W	7-3	16-5-2	WES	TERN CONFER	RENCE QUARTERFINAL	-		
24.	DEC. 3	QUEBEC	W	5-3	17-5-2						
25.	DEC. 5	FORT WAYNE	W	6-2	18-5-2	No.	Date	Opponent	Result	Score	Record
26.	DEC. 6	DETROIT	L	3-5	18-6-2	1.	APRIL 17	MANITOBA	W	5-1	1-0
27.	Dec. 9	at Manitoba	W	2-1	19-6-2	2.	APRIL 18	MANITOBA	W	4-2	2-0
28.	DEC. 10	KANSAS CITY	W	5-3	20-6-2	3.	April 22	at Manitoba	W	1-0	3-0
29.	Dec. 12	at Michigan	Ľ	2-5	20-7-2	0.	nprii 22	at manicoba			00
30.	DEC. 14	ORLANDO	W (SO)	3-2	21-7-2	WES		RENCE SEMIFINAL			
30. 31.	DEC. 14 DEC. 17		W (30)	4-2	22-7-2	WLS		LINCE SEMILINAE			
		MILWAUKEE					D.t.	0	D	<b>6</b>	
32.	Dec. 19	at Manitoba	W (SO)	6-5	23-7-2	No.	Date	Opponent	Result	Score	Record
33.	Dec. 21	at Manitoba	W	5-4	24-7-2	4.	MAY 1	MILWAUKEE	W	3-2	4-0
34.	Dec. 26	at Kansas City	W (SO)	3-2	25-7-2	5.	MAY 2	MILWAUKEE	W	3-2	5-0
35.	Dec. 27	at Kansas City	L	4-5	25-8-2	6.	May 5	at Milwaukee	L	2-5	5-1
36.	DEC. 28	LAS VEGAS	W	4-2	26-8-2	7.	May 7	at Milwaukee	W (20T)	5-4	6-1
37.	Dec. 31	at Michigan	W	3-2	27-8-2	8.	May 9	at Milwaukee	L	4-5	6-2
38.	Jan. 2	at Milwaukee	W	3-0	28-8-2	9.	MAY 11	MILWAUKEE	W	4-3	7-2
39.	JAN, 3	LAS VEGAS	W (SO)	4-3	29-8-2						
40.	JAN. 4	MANITOBA	W (00)	3-2	30-8-2	WES	TERN CONFER	PENCE FINAL			
41.	JAN. 7	MANITOBA	Ľ	1-4	30-9-2						
42.			Ŵ	2-1	31-9-2	No	Data	Opponent	Result	Score	Deeen
	JAN. 10	LONG BEACH				No.	Date		W		Recor
43.	JAN. 11	LONG BEACH	L	2-3	31-10-2	10.	MAY 15	LONG BEACH		6-4	8-2
44.	JAN. 16	MILWAUKEE	L	3-5	31-11-2	11.	MAY 17	LONG BEACH	W	3-2	9-2
45.	Jan. 17	at Kansas City	L	4-5	31-12-2	12.	May 20	at Long Beach	W	4-3	10-2
46.	JAN. 18	CLEVELAND	W	2-1	32-12-2	13.	May 22	at Long Beach	L	2-4	10-3
17.	Jan. 23	at Quebec	W (SO)	2-1	33-12-2	14.	MAY 24	LONG BEACH	L	3-5	10-4
48.	Jan. 25	at Quebec	W	7-5	34-12-2	15.	May 26	at Long Beach	W	7-4	11-4
49.	JAN. 27	UTAH	L	1-4	34-13-2						
50.	Jan. 30	at Grand Rapids	Ĺ	1-7	34-14-2	TUR	NER CUP FINA	AL.			
50. 51.	Jan. 31	at Milwaukee	Ŵ	4-3	35-14-2						
51. 52.	FEB. 1	KANSAS CITY	L	2-3	35-14-2	No.	Date	Opponent	Result	Score	Recor
53.	FEB. 4	MICHIGAN	W	4-1	36-15-2	16.	MAY 30	DETROIT	W	4-2	12-4
54.	Feb. 6	at Milwaukee	L	2-3	36-16-2	17.	JUNE 2	DETROIT	L	4-5	12-5
55.	FEB. 7	CINCINNATI	W	5-4	37-16-2	18.	June 4	at Detroit	W	4-3	13-5
56.	FEB. 8	CLEVELAND	L	2-3	37-17-2	19.	June 7	at Detroit	L	2-3	13-6
57.	FEB. 13	KANSAS CITY	W (SO)	4-3	38-17-2	20.	June 9	at Detroit	L	1-3	13-7
58.	FEB. 14	SAN ANTONIO	SOL	3-4	38-17-3	21.	JUNE 12	DETROIT	W	3-1	14-7
59.	FEB. 15	KANSAS CITY	L	2-7	38-18-3	22.	JUNE 15	DETROIT	W	3-0	15-7
50.	FEB. 18	MANITOBA	Ŵ	5-4	39-18-3		30112 10				10 1
			W								
	Feb. 21	at Kansas City	W	3-0	40-18-3						
61.		1011									
61. 62.	Feb. 28	at Orlando	L	3-4	40-19-3						
61.		at Orlando at Orlando LONG BEACH	L W (SO)	3-4 4-3 0-4	40-19-3 41-19-3 41-20-3						

114

64. MARCH 7

KANSAS CITY

L

2-4

37-17-10

REG	ULAR SEA	ASON • 49-21-12								
No.	Date	Opponent	Result	Score	Record	No.	Date	Opponent	Result	Score
1.	OCT. 10	GRAND RAPIDS	W	3-2	1-0-0	65.	MARCH 12	FORT WAYNE	W	3-1
2.	OCT. 14	KANSAS CITY	Ĺ	3-4	1-1-0	66.	MARCH 13	MANITOBA	SOL	2-3
3.	Oct. 17	at Orlando	SOL	2-3	1-1-1	67.	MARCH 17	CLEVELAND	W	7-6
4.	Oct. 18	at Orlando	SOL	3-4	1-1-2	68.	March 19	at Houston	Ľ	1-5
5.	OCT. 20	LONG BEACH	W	6-4	2-1-2	69.	March 20	at Milwaukee	W (SO)	3-2
6.	OCT. 23	INDIANAPOLIS	W	2-1	3-1-2	70.	MARCH 21	MILWAUKEE	W (00)	3-0
7.	OCT. 24	UTAH	W (SO)	3-2	4-1-2	71.	March 26	at Cleveland	W	6-2
8.	OCT. 24	DETROIT	W (SO)	4-3	5-1-2	72.	March 27	at Milwaukee	W (SO)	3-2
9.	Oct. 30	at Detroit	W (00)	4-3	6-1-2	73.	MARCH 28	FORT WAYNE	W (30)	3-1
10.	OCT. 31	CLEVELAND	Ŵ	4-2	7-1-2	74.	MARCH 31	DETROIT	Ľ	1-2
10.	NOV. 1	ORLANDO	W	4-2	8-1-2	75.	April 2	at Grand Rapids	SOL	6-7
12.	Nov. 6	at Cleveland	W	6-2	9-1-2	76.	April 2	at Cleveland	W	5-4
13.	Nov. 7	at Cleveland	Ľ	3-7	9-2-2	77.	APRIL 7	GRAND RAPIDS	W	4-2
13.	Nov. 11	at Milwaukee	L	4-5	9-3-2	78.	APRIL 10	FORT WAYNE	W	5-3
14.	Nov. 13	at Manitoba	W (SO)	4-3	10-3-2	79.	APRIL 10	DETROIT	W	3-1
15.	Nov. 14	at Manitoba	W (30)	4 J 3-5	10-4-2	80.	APRIL 14	GRAND RAPIDS	W	7-4
10.	NOV. 14 NOV. 20	HOUSTON	L	0-2	10-4-2	81.	April 16	at Manitoba	L	1-4
17.	NOV. 20 NOV. 21	MANITOBA	SOL	3-4	10-5-2	82.			L	1-3
10. 19.			SUL W	3-4 4-3		02.	April 17	at Manitoba	L	1-4
	Nov. 25	at Cincinnati	W	4-3 2-1	11-5-3					
20.	Nov. 28	at Milwaukee			12-5-3					
21.	NOV. 29	LONG BEACH	SOL	2-3	12-5-4	/ P	OSTSEAS	DN • 6-4		
22.	DEC. 2	ORLANDO	W	7-4	13-5-4					
23.	DEC. 4	CINCINNATI	L	1-4	13-6-4	WES	IERN CONFER	RENCE SEMIFINAL		
24.	DEC. 5	KANSAS CITY	W	5-1	14-6-4			• •		
25.	Dec. 9	at Manitoba	W	6-2	15-6-4	No.	Date	Opponent	Result	Score
26.	Dec. 11	at Milwaukee	W	1-0	16-6-4	1.	APRIL 28	MANITOBA	W	2-1
27.	DEC. 12	DETROIT	W (SO)	6-5	17-6-4	2.	APRIL 30	MANITOBA	W (OT)	5-4
28.	DEC. 13	HOUSTON	W (SO)	4-3	18-6-4	3.	May 1	at Manitoba	W	5-4
29.	Dec. 18	at Cincinnati	W (SO)	5-4	19-6-4					
30.	Dec. 19	at Michigan	W	3-0	20-6-4	WES	TERN CONFER	RENCE FINAL		
31.	Dec. 26	at Indianapolis	W	3-1	21-6-4					
32.	DEC. 27	INDIANAPOLIS	W	7-3	22-6-4	No.	Date	Opponent	Result	Score
33.	Dec. 29	at Detroit	L	0-1	22-7-4	4.	May 8	at Houston	L	2-5
34.	DEC. 31	DETROIT	SOL	3-4	22-7-5	5.	May 10	at Houston	W (OT)	5-4
35.	Jan. 2	at Kansas City	SOL	3-4	22-7-6	6.	MAY 12	HOUSTON	L	2-4
36.	Jan. 5	at Long Beach	SOL	3-4	22-7-7	7.	MAY 14	HOUSTON	L	0-5
37.	Jan. 6	at Long Beach	W	3-1	23-7-7	8.	MAY 15	HOUSTON	W	2-1
38.	Jan. 8	at Indianapolis	L	1-5	23-8-7	9.	May 18	at Houston	W	3-0
39.	JAN. 9	CINCINNATI	W	4-3	24-8-7	10.	May 20	at Houston	L	1-4
40.	JAN. 10	LAS VEGAS	W	4-2	25-8-7					
41.	Jan. 13	at Utah	L	2-3	25-9-7					
42.	JAN. 15	CINCINNATI	L	4-7	25-10-7					
43.	JAN. 16	MILWAUKEE	W	5-2	26-10-7					
44.	Jan. 23	at Orlando	W	7-3	27-10-7					
45.	Jan. 24	at Houston	L	2-6	27-11-7					
46.	JAN. 27	LONG BEACH	W	6-4	28-11-7					
47.	Jan. 29	at Indianapolis	W (SO)	4-3	29-11-7					
48.	Jan. 30	at Kansas City	W	3-0	30-11-7					
49.	FEB. 6	MILWAUKEE	SOL	5-6	30-11-8					
50.	FEB. 7	MILWAUKEE	L	3-4	30-12-8					
51.	FEB. 10	UTAH	W	5-3	31-12-8					
52.	Feb. 12	at Michigan	W	7-2	32-12-8					
53.	FEB. 13	ORLANDO	W	5-2	33-12-8					
54.	FEB. 14	ORLANDO	W	5-1	34-12-8					
55.	Feb. 16	at Las Vegas	W	3-2	35-12-8					
56.	Feb. 19	at Long Beach	SOL	2-3	35-12-9					
50. 57.	Feb. 20	at Long Beach	L	0-4	35-13-9					
58.	Feb. 26	at Fort Wayne	Ĺ	2-5	35-14-9					
59.	Feb. 20	at Grand Rapids	SOL	2-3	35-14-10					
60.	FEB. 28	CLEVELAND	W	2-3	36-14-10					
61.	March 2	at Milwaukee	L	2-3	36-14-10					
62.	MARCH 5	MILWAUKEE	W	2-5 4-1	37-15-10					
62.	March 6	at Milwaukee	L	4-1 1-6	37-15-10					
0J.			L	2-4	27-17-10					

Record 38-17-10 38-17-11 39-17-11 39-18-11 40-18-11 41-18-11 42-18-11 43-18-11 44-18-11 44-19-11 44-19-12 45-19-12 46-19-12 47-19-12 48-19-12 49-19-12 49-20-12 49-21-12

Record

1-0 2-0 3-0

Record 3-1 4-1 4-2 4-3 5-3 6-3 6-4

115

No.	Date	Opponent	Result	Score	Record	No.	Date	Opponent	Result	Score	Record
l.	0ct. 1	at Manitoba	L	1-5	0-1-0	65.	MARCH 15	UTAH	W	5-4	40-18-7
2.	0ct. 2	at Milwaukee	W	2-1	1-1-0	66.	March 17	at Kansas City	W (SO)	4-3	41-18-7
3.	0ct. 9	at Kansas City	W (SO)	3-2	2-1-0	67.	MARCH 18	KANSAS CITY	L	3-5	41-19-
4.	Oct. 10	at Long Beach	W	5-2	3-1-0	68.	MARCH 19	HOUSTON	W	3-2	42-19-
5.	Oct. 13	at Long Beach	L	3-4	3-2-0	69.	March 22	at Manitoba	W (SO)	3-2	43-19-
6.	OCT. 16	CINCINNATI	W	3-0	4-2-0	70.	MARCH 24	MANITOBA	W	6-5	44-19-
7.	Oct. 17	at Manitoba	W	5-3	5-2-0	71.	March 25	at Cleveland	W (SO)	4-3	45-19-
B.	OCT. 20	MICHIGAN	L	1-3	5-3-0	72.	MARCH 26	UTAH	W (SO)	4-3	46-19-
9.	OCT. 22	CINCINNATI	L	2-7	5-4-0	73.	March 30	at Houston	W (SO)	4-3	47-19-
10.	OCT. 29	KANSAS CITY	W	5-0	6-4-0	74.	March 31	at Kansas City	L	3-4	47-20-
1.	OCT. 30	CLEVELAND	W (SO)	3-2	7-4-0	75.	April 2	at Utah	W (SO)	3-2	48-20-
12.	Nov. 3	at Long Beach	W	5-4	8-4-0	76.	APRIL 5	DETROIT	W	4-0	49-20-7
13.	Nov. 4	at Houston	L	0-3	8-5-0	77.	April 7	at Kansas City	W	2-1	50-20-7
4.	Nov. 6	at Houston	W	5-3	9-5-0	78.	APRIL 8	MILWAUKEE	L	2-4	50-21-7
15.	Nov. 12	at Long Beach	L	1-3	9-6-0	79.	April 9	at Cincinnati	SOL	5-6	50-21-8
16.	Nov. 13	at Long Beach	L	5-7	9-7-0	80.	April 12	at Milwaukee	W	3-2	51-21-8
17.	NOV. 19	UTAH	W	3-2	10-7-0	81.	APRIL 15	MILWAUKEE	W	3-0	52-21-0
18.	NOV. 20	MILWAUKEE	SOL	3-4	10-7-1	82.	APRIL 16	HOUSTON	W	5-3	53-21-1
19.	NOV. 24	MILWAUKEE	W (SO)	3-2	11-7-1						
20.	Nov. 26	at Utah	L	1-4	11-8-1						
21.	NOV. 27	MANITOBA	SOL	2-3	11-8-2	/ F	POSTSEAS	)N • 12-4			
22.	DEC. 3	LONG BEACH	W	2-1	12-8-2						
23.	Dec. 5	at Detroit	L	0-1	12-9-2	WES	TERN CONFER	ENCE SEMIFINAL			
24.	DEC. 8	CINCINNATI	W	7-5	13-9-2						-
25.	Dec. 10	at Cleveland	SOL	3-4	13-9-3	No.	Date	Opponent	Result	Score	Recor
26.	Dec. 11	at Cleveland	W (SO)	3-2	14-9-3	1.	APRIL 26	LONG BEACH	W	3-1	1-0
27.	DEC. 17	MANITOBA	L	1-2	14-10-3	2.	APRIL 28	LONG BEACH	W	4-1	2-0
28.	Dec. 18	at Michigan	W	6-3	15-10-3	3.	May 1	at Long Beach	W	5-1	3-0
29.	Dec. 21	at Cincinnati	W	5-4	16-10-3	4.	May 3	at Long Beach	W	4-1	4-0
30.	DEC. 22	GRAND RAPIDS	L	3-5	16-11-3						
31.	Dec. 27	at Manitoba	W (SO)	3-2	17-11-3	WES	TERN CONFER	ENCE FINAL			
32.	Dec. 29	at Kansas City	L	3-5	17-12-3						_
33.	Jan. 2	at Long Beach	W (SO)	4-3	18-12-3	No.	Date	Opponent	Result	Score	Recor
34.	JAN. 7	GRAND RAPIDS	L	1-3	18-13-3	5.	MAY 10	HOUSTON	L	0-5	4-1
35.	JAN. 8	MICHIGAN	SOL	1-2	18-13-4	6.	MAY 14	HOUSTON	L	1-4	4-2
36.	Jan. 14	at Orlando	W (SO)	2-1	19-13-4	7.	May 16	at Houston	W	6-4	5-2
37.	JAN. 15	MANITOBA	W	6-4	20-13-4	8.	May 19	at Houston	W	2-0	6-2
38.	JAN. 21	MILWAUKEE	W	5-2	21-13-4	9.	MAY 21	HOUSTON	W	4-2	7-2
39.	Jan. 22	at Milwaukee	L	2-5	21-14-4	10.	May 23	at Houston	W	3-2	8-2
40.	JAN. 23	LONG BEACH	W	3-1	22-14-4						
41.	Jan. 25	at Milwaukee	SOL	3-4	22-14-5	TUR	NER CUP FINA	L			
42.	Jan. 28	at Utah	W	4-1	23-14-5			<b>.</b> .			-
43.	Jan. 29	at Utah	W	4-2	24-14-5	No.	Date	Opponent	Result	Score	Record
44.	FEB. 1	MICHIGAN	W	6-0	25-14-5	11.	MAY 26	GRAND RAPIDS	W (OT)	4-3	9-2
45.	FEB. 4	LONG BEACH	SOL	3-4	25-14-6	12.	MAY 28	GRAND RAPIDS	W	4-0	10-2
16.	FEB. 6	UTAH	L	3-5	25-15-6	13.	May 30	at Grand Rapids	L	3-5	10-3
47.	FEB. 9	MANITOBA	W	2-0	26-15-6	14.	June 1	at Grand Rapids	W	5-3	11-3
48.	FEB. 12	KANSAS CITY	W	4-2	27-15-6	15.	JUNE 3	GRAND RAPIDS	L	4-6	11-4
19.	FEB. 13	KANSAS CITY	W (SO)	5-4	28-15-6	16.	June 5	at Grand Rapids	W	3-1	12-4
50.	Feb. 16	at Cleveland	W	5-2	29-15-6						
51.	FEB. 18	UTAH	L	3-4	29-16-6						
52.	FEB. 19	UTAH	SOL	3-4	29-16-7						
53.	Feb. 20	at Milwaukee	L	3-6	29-17-7						
54.	FEB. 23	ORLANDO	L	2-3	29-18-7						
55.	Feb. 25	at Manitoba	W	2-0	30-18-7						
56.	Feb. 26	at Kansas City	W	3-0	31-18-7						
57.	Feb. 28	at Orlando	W	3-2	32-18-7						
58.	March 1	at Orlando	W (SO)	1-0	33-18-7						
59.	MARCH 4	ORLANDO	W (SO)	5-4	34-18-7						
60.	MARCH 5	LONG BEACH	W	5-3	35-18-7						
61.	MARCH 8	KANSAS CITY	W	4-3	36-18-7						
1		at Crand Danida	W (CO)	2.1	27 10 7						

2-1

6-2

2-1

W (SO)

W

W

37-18-7 38-18-7

39-18-7

62.March 9at Grand Rapids63.MARCH 11HOUSTON

64. MARCH 12 HOUSTON

116

REG	ULAR SE	ASON • 43-32-2-	5							
No.	Date	Opponent	Result	Score	Record	No.	Date	Opponent	Result	Score
1.	0ct. 7	at Cincinnati	W	8-3	1-0-0	65.	MARCH 11	UTAH	W	2-1
2.	Oct. 13	at Milwaukee	L	2-4	1-1-0	66.	March 14	at Houston	W	6-2
3.	OCT. 14	GRAND RAPIDS	L	1-3	1-2-0	67.	MARCH 17	KANSAS CITY	W	2-0
4.	OCT. 18	UTAH	W	7-4	2-2-0	68.	MARCH 18	KANSAS CITY	W	5-2
5.	OCT. 20	UTAH	W	5-3	3-2-0	69.	MARCH 21	HOUSTON	W (SO)	2-1
6.	Oct. 27	at Detroit	L	3-5	3-3-0	70.	MARCH 24	DETROIT	W	6-0
7.	OCT. 28	CLEVELAND	W	6-5	4-3-0	71.	MARCH 25	MILWAUKEE	Ľ	1-4
8.	OCT. 29	UTAH	L	1-5	4-4-0	72.	March 28	at Houston	L	1-3
9.	Nov. 2	at Detroit	L	5-6	4-5-0	73.	MARCH 30	ORLANDO	W	3-2
10.	Nov. 8	at Houston	L	2-5	4-6-0	74.	March 31	at Detroit	W	3-1
11.	Nov. 10	at Cincinnati	L	2-4	4-7-0	75.	April 1	at Orlando	L	2-3
12.	Nov. 11	at Cleveland	SOL	0-1	4-7-1	76.	APRIL 4	CLEVELAND	W	6-3
13.	Nov. 17	at Cleveland	W	4-2	5-7-1	77.	APRIL 7	ORLANDO	W	5-2
14.	NOV. 18	MANITOBA	W	3-2	6-7-1	78.	APRIL 8	CLEVELAND	W	5-4
15.	NOV. 22	HOUSTON	W	6-3	7-7-1	79.	APRIL 11	MANITOBA	W	6-1
16.	NOV. 24	HOUSTON	SOL	4-5	7-7-2	80.	April 13	at Milwaukee	W (SO)	2-1
17.	Nov. 26	at Utah	W	3-0	8-7-2	81.	April 14	at Manitoba	L	1-3
18.	Nov. 28	at Utah	W	3-1	9-7-2	82.	April 15	at Manitoba	W	3-0
19.	Nov. 30	at Orlando	W	5-4	10-7-2		P			
20.	DEC. 2	HOUSTON	L	2-3	10-8-2					
21.	Dec. 7	at Houston	L	1-4	10-9-2		OSTSEASO	N • 0-7		
22.	Dec. 8	at Cleveland	Ē	0-5	10-10-2		USISEAS	JN • 9-1		
23.	DEC. 10	GRAND RAPIDS	Ĺ	2-5	10-11-2	WEST	TERN CONFER	ENCE SEMIFINAL		
24.	DEC. 15	CINCINNATI	Ē	3-4	10-12-2					
25.	Dec. 16	at Milwaukee	W	3-2	11-12-2	No.	Date	Opponent	Result	Score
26.	Dec. 19	at Kansas City	W	7-5	12-12-2	1.	APRIL 20	MILWAUKEE	W	4-2
27.	DEC. 20	KANSAS CITY	Ľ	1-3	12-13-2	2.	APRIL 21	MILWAUKEE	W	5-1
28.	Dec. 22	at Detroit	Ŵ	4-2	13-13-2	3.	April 24	at Milwaukee	Ľ	2-3
29.	DEC. 23	DETROIT	Ľ	2-8	13-14-2	4.	April 26	at Milwaukee	W	3-2
30.	Dec. 26	at Grand Rapids	Ĺ	3-6	13-15-2	5.	APRIL 27	MILWAUKEE	W	5-2
31.	DEC. 27	GRAND RAPIDS	Ē	2-6	13-16-2					
32.	DEC. 30	CINCINNATI	Ĺ	1-4	13-17-2	WEST	TERN CONFER	FNCF FINAL		
33.	Dec. 31	at Grand Rapids	Ĺ	1-4	13-18-2					
34.	JAN. 3	MANITOBA	Ē	5-7	13-19-2	No.	Date	Opponent	Result	Score
35.	JAN. 6	UTAH	Ĺ	2-3	13-20-2	6.	MAY 4	MANITOBA	L	1-4
36.	JAN. 7	KANSAS CITY	OTL	2-3	13-20-3	7.	MAY 5	MANITOBA	W	5-0
37.	Jan. 10	at Manitoba	W	3-1	14-20-3	8.	May 10	at Manitoba	OTL	3-4
38.	Jan. 12	at Manitoba	Ľ	1-2	14-21-3	9.	May 11	at Manitoba	W	4-1
39.	JAN. 13	GRAND RAPIDS	Ŵ	4-2	15-21-3	10.	MAY 13	MANITOBA	W	1-0
40.	Jan. 19	at Houston	W (OT)	4-3	16-21-3	11.	May 15	at Manitoba	W	6-4
41.	JAN. 20	CINCINNATI	SOL	4-5	16-21-4					
42.	JAN, 21	MILWAUKEE	SOL	3-4	16-21-5	TUR	NER CUP FINA	J.		
43.	Jan. 26	at Kansas City	L	2-5	16-22-5			-		
44.	Jan. 27	at Kansas City	W	4-1	17-22-5	No.	Date	Opponent	Result	Score
45.	Jan. 31	at Manitoba	W	3-0	18-22-5	12.	May 19	at Orlando	L	2-7
46.	Feb. 2	at Manitoba	W	4-2	19-22-5	13.	May 20	at Orlando	L	1-5
47.	FEB. 4	KANSAS CITY	W	3-1	20-22-5	14.	MAY 23	ORLANDO	W	3-1
48.	Feb. 9	at Milwaukee	W	6-0	21-22-5	15.	MAY 25	ORLANDO	OTL	1-2
49.	FEB. 10	HOUSTON	Ľ	3-5	21-23-5	16.	May 26	at Orlando	L	1-5
50.	FEB. 11	UTAH	L	1-2	21-24-5					
51.	Feb. 16	at Houston	L	1-3	21-25-5					
52.	Feb. 17	at Utah	Ŵ	5-2	22-25-5					
53.	Feb. 18	at Utah	SOL	3-4	22-25-6					
54.	Feb. 21	at Kansas City	W	4-3	23-25-6					
55.	Feb. 23	at Kansas City	W	3-1	24-25-6					
56.	FEB. 24	MILWAUKEE	W (OT)	4-3	25-25-6					
57.	FEB. 25	MANITOBA	W (01)	3-1	26-25-6					
58.	Feb. 27	at Milwaukee	OTL	5-6	26-25-7					
59.	FEB. 28	DETROIT	W	6-1	27-25-7					
60.	MARCH 3	HOUSTON	Ľ	4-5	27-26-7					
61.	MARCH 3	DETROIT	L	2-3	27-27-7					
62.	MARCH 4 MARCH 7	CLEVELAND	W	2-3 3-0	21-21-1 28-27-7					
63.	March 9	at Grand Rapids	L	3-9	28-28-7					
63. 64.	March 10	at Grand Rapids	Ŵ	3-9 4-3	29-28-7					
UT.	mar off 10	at orana hupius	**	10	27 20 1					

Record 30-28-7 31-28-7 32-28-7 33-28-7 34-28-7 35-28-7 35-29-7 35-30-7 36-30-7 37-30-7 37-31-7 38-31-7 39-31-7 40-31-7 41-31-7 42-31-7 42-32-7 43-32-7

Record

1-0 2-0 2-1 3-1 4-1

Record 4-2 5-2 5-3 6-3 7-3 8-3

Record 8-4 8-5 9-5 9-6 9-7

1<u>17</u>

RE	GULAR SE	ASON • 37-31-7-	5						
No.	Date	Opponent	Result	Score	Record	No.	Date	Opponent	Result
1.	0CT. 6	UTAH	W	4-2	1-0-0-0	65.	March 7	at Milwaukee	L
2.	OCT. 10	CINCINNATI	W	3-0	2-0-0-0	66.	MARCH 8	MILWAUKEE	Т
3.	Oct. 12	at Houston	W	5-2	3-0-0-0	67.	MARCH 10	UTAH	L
4.	OCT. 13	HOUSTON	Т	2-2	3-0-1-0	68.	March 13	at Milwaukee	W
5.	Oct. 19	at Grand Rapids	W	4-1	4-0-1-0	69.	MARCH 14	PHILADELPHIA	W
6.	OCT. 24	HOUSTON	L	2-6	4-1-1-0	70.	MARCH 16	MILWAUKEE	W
7.	OCT. 26	MILWAUKEE	L	1-2	4-2-1-0	71.	MARCH 17	NORFOLK	L
8.	Oct. 27	at Milwaukee	W	5-2	5-2-1-0	72.	MARCH 20	HOUSTON	W
9.	Nov. 2	at Norfolk	W	6-3	6-2-1-0	73.	March 22	at Utah	L
10.	Nov. 3	at Norfolk	L	2-5	6-3-1-0	74.	March 23	at Utah	W
11.	Nov. 7	at Utah	L	0-4	6-4-1-0	75.	MARCH 27	HARTFORD	W
12.	Nov. 9	at Milwaukee	OTL	2-3	6-4-1-1	76.	March 29	at Utah	W (OT)
13.	Nov. 11	at Cincinnati	L	3-5	6-5-1-1	77.	March 30	at Utah	L
14.	Nov. 13	at Grand Rapids	L	2-3	6-6-1-1	78.	APRIL 3	MANITOBA	OTL
15.	Nov. 16	at Houston	OTL	1-2	6-6-1-2	79.	APRIL 6	GRAND RAPIDS	L
16.	NOV. 17	PROVIDENCE	OTL	3-4	6-6-1-3	80.	APRIL 7	HOUSTON	L
17.	NOV. 21	HOUSTON	W	8-5	7-6-1-3				
18.	Nov. 23	at Grand Rapids	L	1-2	7-7-1-3	_			
19.	NOV. 24	MILWAUKEE	L	1-5	7-8-1-3	/ P	OSTSEASO	)N • 17-8	
20.	Nov. 28	at Grand Rapids	W	3-1	8-8-1-3	<u> </u>			
21.	Nov. 29	at Milwaukee	L	0-2	8-9-1-3	WES	TERN CONFER	ENCE QUALIFYING S	ERIES
22.	DEC. 1	UTAH	W	3-0	9-9-1-3				
23.	DEC. 2	UTAH	W	4-0	10-9-1-3	No.	Date	Opponent	Result
24.	Dec. 7	at Grand Rapids	L	4-5	10-10-1-3	1.	APRIL 9	CINCINNATI	L
25.	DEC. 8	NORFOLK	W	5-3	11-10-1-3	2.	APRIL 10	CINCINNATI	W (20T)
26.	DEC. 9	MILWAUKEE	W	3-1	12-10-1-3	3.	APRIL 11	CINCINNATI	W
27.	Dec. 12	at Manitoba	W	5-1	13-10-1-3				
28.	DEC. 14	CINCINNATI	W	4-2	14-10-1-3	WES	TERN CONFER	ENCE QUARTERFINA	L
29.	Dec. 21	at Grand Rapids	L	3-6	14-11-1-3				
30.	DEC. 26	MILWAUKEE	L	1-2	14-12-1-3	No.	Date	Opponent	Result
31.	Dec. 27	at Manitoba	L	0-4	14-13-1-3	4.	April 13	at Grand Rapids	L
32.	DEC. 29	MANITOBA	L	3-6	14-14-1-3	5.	April 15	at Grand Rapids	W
33.	Dec. 30	at Houston	W	4-3	15-14-1-3	6.	APRIL 17	GRAND RAPIDS	W
34.	JAN. 2	GRAND RAPIDS	W	4-3	16-14-1-3	7.	APRIL 19	GRAND RAPIDS	L
35.	Jan. 3	at Cleveland	W	4-1	17-14-1-3	8.	April 21	at Grand Rapids	W
36.	JAN. 5	WILKES-BARRE	Т	3-3	17-14-2-3				
37.	JAN. 6	MANITOBA	L	3-6	17-15-2-3	WES	TERN CONFER	ENCE SEMIFINAL	
38.	Jan. 9	at Utah	L	4-5	17-16-2-3				
39.	JAN. 10	GRAND RAPIDS	L	3-7	17-17-2-3	No.	Date	Opponent	Result
40.	JAN. 12	CLEVELAND	W	7-3	18-17-2-3	9.	April 26	at Syracuse	L
41.	JAN. 13	MANITOBA	L	4-5	18-18-2-3	10.	April 27	at Syracuse	L
42.	JAN. 17	UTAH	W	4-2	19-18-2-3	11.	APRIL 29	SYRACUSE	W
43.	Jan. 19	at Cincinnati	W	5-1	20-18-2-3	12.	MAY 1	SYRACUSE	W
44.	JAN. 20	GRAND RAPIDS	L	0-1	20-19-2-3	13.	MAY 3	SYRACUSE	W
45.	Jan. 22	at Manitoba	Т	4-4	20-19-3-3	14.	May 5	at Syracuse	L
46.	Jan. 23	at Manitoba	Т	4-4	20-19-4-3	15.	May 7	at Syracuse	W
47.	Jan. 25	at Cleveland	W	5-0	21-19-4-3				
48.	Jan. 26	at Houston	L	3-6	21-20-4-3	WES	TERN CONFER	ENCE FINAL	
49.	Jan. 30	at Cincinnati	W (OT)	3-2	22-20-4-3				
50.	Feb. 1	at Milwaukee	W	4-2	23-20-4-3	No.	Date	Opponent	Result
51.	FEB. 3	GRAND RAPIDS	W	2-1	24-20-4-3	16.	May 10	at Houston	L
52.	Feb. 5	at Houston	Т	4-4	24-20-5-3	17.	May 11	at Houston	W (20T)
53.	FEB. 9	CLEVELAND	W	5-2	25-20-5-3	18.	MAY 15	HOUSTON	W
54.	FEB. 10	GRAND RAPIDS	W	5-2	26-20-5-3	19.	MAY 17	HOUSTON	W
55.	Feb. 15	at Philadelphia	W	5-1	27-20-5-3	20.	MAY 19	HOUSTON	W
56.	Feb. 16	at Wilkes-Barre	L	1-2	27-21-5-3				
57.	Feb. 18	at Rochester	Ĺ	0-4	27-22-5-3	CAL	DER CUP FINA	L	
58.	Feb. 20	at Hartford	Ĺ	2-5	27-23-5-3				
59.	Feb. 22	at Providence	Ŵ	4-3	28-23-5-3	No.	Date	Opponent	Result
60.	FEB. 23	UTAH	W	3-0	29-23-5-3	21.	May 24	at Bridgeport	W (OT)
61.	FEB. 24	HOUSTON	Ľ	2-5	29-24-5-3	22.	May 25	at Bridgeport	L
62.	Feb. 27	at Houston	W (OT)	3-2	30-24-5-3	23.	MAY 30	BRIDGEPORT	Ŵ
63.	MARCH 2	ROCHESTER	T T	3-3	30-24-6-3	24.	MAY 31	BRIDGEPORT	Ŵ
64.	MARCH 3	CINCINNATI	OTL	3-4	30-24-6-4	25.	JUNE 3	BRIDGEPORT	W (20T)
01.			016	0.1	00 21 0 1		50.120	5110027 0111	(2017

Score

1-3

1-1 2-4

3-1 2-1

4-3 3-4

4-2

4-6

4-2

4-1

5-4 1-5

4-5 2-3

3-4

Score 2-3

3-2

3-2

Score

1-4 5-1

2-1

0-3 4-2

Score

0-3

1-3

4-2

3-1

3-1

0-6

6-2

Score

4-6

4-3

4-1

2-1

7-0

Score

5-4

1-2

4-0

4-2

4-3

Record

30-25-6-4 30-25-7-4

30-26-7-4 31-26-7-4

32-26-7-4 33-26-7-4

33-27-7-4

34-27-7-4

34-28-7-4

35-28-7-4

36-28-7-4 37-28-7-4

37-29-7-4 37-29-7-5

37-30-7-5

37-31-7-5

Record

0-1

1-1

2-1

Record

2-2

3-2

4-2 4-3

5-3

Record

5-4

5-5

6-5

7-5

8-5

8-6

9-6

Record

9-7

10-7

11-7

12-7

13-7

Record

14-7

14-8

15-8

16-8

17-8

### REGULAR SEASON • 43-25-8-4

No.	Date	Opponent	Result	Score	Record
1.	OCT. 12	CINCINNATI	W	7-4	1-0-0-0
2.	OCT. 18	CINCINNATI	ï	3-4	1-1-0-0
3.	Oct. 19	at Grand Rapids	T	3-3	1-1-1-0
4.	Oct. 23	at Utah	L	1-3	1-2-1-0
5.	0ct. 25	at Utah	L	3-4	1-3-1-0
6.	Oct. 26	at Milwaukee	OTL	2-3	1-3-1-1
7.	OCT. 30	MILWAUKEE	L	2-3	1-4-1-1
8.	Nov. 1	at Grand Rapids	L	3-4	1-5-1-1
9.	NOV. 2	HARTFORD	L	0-4	1-6-1-1
10.	Nov. 3	at Milwaukee	W (OT)	7-6	2-6-1-1
11.	Nov. 8	at Syracuse	W	5-3	3-6-1-1
12.	Nov. 9	at Hershey	L	1-4	3-7-1-1
13.	Nov. 10	at Rochester	L	2-5	3-8-1-1
14.	Nov. 15	at Milwaukee	L	2-3	3-9-1-1
15	Nov. 16	at Utah	W (OT)	4-3	4-9-1-1
16.	NOV. 22	UTAH	OTL	2-3	4-9-1-2
17.	NOV. 23	HOUSTON	W	6-1	5-9-1-2
18.	NOV. 27	UTAH CRAND DADIDS	W	4-1	6-9-1-2
19. 20.	NOV. 30 Dec. 6	GRAND RAPIDS at Milwaukee	W (OT) W	2-1 5-3	7-9-1-2 8-9-1-2
20. 21.	DEC. 6 DEC. 7	MILWAUKEE	W	5-3 4-3	9-9-1-2
21.	DEC. 7 DEC. 11	WORCESTER	W	4-3 5-4	10-9-1-2
22.	DEC. 11 DEC. 13	CINCINNATI	w	5-2	11-9-1-2
23. 24.	DEC. 13 DEC. 14	MILWAUKEE	W	3-2 4-1	12-9-1-2
24.	Dec. 14	at Cleveland	w	2-1	13-9-1-2
26.	Dec. 20	at Cleveland	Ľ	2-5	13-10-1-2
27.	DEC. 20	MILWAUKEE	Ŵ	5-2	14-10-1-2
28.	Dec. 22	at Houston	Ľ	1-4	14-11-1-2
29.	Dec. 26	at Milwaukee	L	3-4	14-12-1-2
30.	Dec. 27	at San Antonio	Ŵ	4-2	15-12-1-2
31.	DEC. 28	SAN ANTONIO	W	5-3	16-12-1-2
32.	DEC. 30	SAN ANTONIO	L	0-1	16-13-1-2
33.	Jan. 2	at Milwaukee	L	2-3	16-14-1-2
34.	JAN. 3	GRAND RAPIDS	L	3-4	16-15-1-2
35.	JAN. 4	CLEVELAND	W	5-1	17-15-1-2
36.	JAN. 8	MANITOBA	W	4-2	18-15-1-2
37.	Jan. 9	at Houston	T	4-4	18-15-2-2
38.	JAN. 11	UTAH	L	3-5	18-16-2-2
39.	JAN. 12	SYRACUSE	W	3-1	19-16-2-2
40.	JAN. 15	HOUSTON	OTL	4-5	19-16-2-3
41.	JAN. 17	SAN ANTONIO	W	4-0	20-16-2-3
42.	Jan. 18	at Cincinnati	T W	2-2	20-16-3-3
43. 44.	Jan. 21 Jan. 24	at San Antonio at Worcester	w	4-1 6-1	21-16-3-3 22-16-3-3
44. 45.	Jan. 24 Jan. 25	at Hartford	W	4-1	23-16-3-3
45. 46.	Jan. 23	at Manitoba	Ľ	3-4	23-10-3-3
40.	Jan. 20 Jan. 29	at Manitoba	L	4-5	23-18-3-3
48.	Jan. 31	at Norfolk	L	4-5	23-10-3-3
49.	Feb. 1	at Philadelphia	T	3-3	23-19-4-3
50.	FEB. 7	HOUSTON	W (OT)	4-3	24-19-4-3
51.	Feb. 8	at Grand Rapids	T	4-4	24-19-5-3
52.	FEB. 9	NORFOLK	Ť	3-3	24-19-6-3
53.	Feb. 12	at Utah	W (OT)	3-2	25-19-6-3
54.	Feb. 14	at Utah	W	4-2	26-19-6-3
55.	Feb. 16	at Cincinnati	W	3-0	27-19-6-3
56.	Feb. 19	at Cincinnati	L	5-7	27-20-6-3
57.	Feb. 21	at San Antonio	T	2-2	27-20-7-3
58.	FEB. 22	HOUSTON	W (OT)	4-3	28-20-7-3
59.	Feb. 24	at San Antonio	L	2-3	28-21-7-3
60.	FEB. 26	GRAND RAPIDS	L	4-7	28-22-7-3
61.	Feb. 28	at Houston	L	0-2	28-23-7-3
62.	MARCH 1	UTAH	W (OT)	5-4	29-23-7-3
63.	MARCH 2	UTAH	W (OT)	5-2	30-23-7-3
64.	March 6	at Houston	W (OT)	3-2	31-23-7-3

No.	Date	Opponent	Result	Score	Record
65.	March 7	at Houston	OTL	3-4	31-23-7-4
66.	MARCH 8	MILWAUKEE	W	6-4	32-23-7-4
67.	MARCH 12	CINCINNATI	W	5-2	33-23-7-4
68.	March 13	at San Antonio	L	1-8	33-24-7-4
69.	MARCH 15	PHILADELPHIA	W	3-2	34-24-7-4
70.	MARCH 16	GRAND RAPIDS	W	1-0	35-24-7-4
71.	MARCH 21	ROCHESTER	W (OT)	3-2	36-24-7-4
72.	MARCH 22	MANITOBA	W (OT)	3-2	37-24-7-4
73.	MARCH 26	HOUSTON	W	7-4	38-24-7-4
74.	March 28	at Grand Rapids	W	3-1	39-24-7-4
75.	MARCH 29	HERSHEY	Т	2-2	39-24-8-4
76.	MARCH 30	CLEVELAND	W	6-2	40-24-8-4
77.	APRIL 2	MILWAUKEE	W (OT)	4-3	41-24-8-4
78.	April 4	at Cincinnati	W	4-2	42-24-8-4
79.	APRIL 5	SAN ANTONIO	W	4-3	43-24-8-4
80.	APRIL 6	SAN ANTONIO	L	4-6	43-25-8-4

### **POSTSEASON • 3-6**

#### WESTERN CONFERENCE QUARTERFINAL

No.	Date	Opponent	Result	Score	Record						
1.	APRIL 13	HERSHEY	W	3-2	1-0						
2.	APRIL 16	HERSHEY	L	3-5	1-1						
3.	April 19	at Hershey	L	1-3	1-2						
4.	4. April 20 at Hershey W 6-0 2-2										
5.	5. APRIL 22 HERSHEY W (OT) 3-2 3-2										
WES	WESTERN CONFERENCE SEMIFINAL										

No.	Date	Opponent	Result	Score	Record
6.	April 28	at Grand Rapids	OTL	3-4	3-3
7.	April 29	at Grand Rapids	L	1-3	3-4
8.	MAY 1	GRAND RAPIDS	L	1-2	3-5
9.	MAY 2	GRAND RAPIDS	L	0-2	3-6

RE	GULAR SI	EASON • 42-26-9	9-3		
No.	Date	Opponent	Result	Score	Record
1.	OCT. 11	GRAND RAPIDS	OTL	2-3	0-0-0-1
2.	OCT. 16	MANITOBA	W (OT)	4-3	1-0-0-1
3.	Oct. 18	at Utah	W (OT)	3-2	2-0-0-1
4.	Oct. 19	at Utah	W	4-1	3-0-0-1
5.	OCT. 25	TORONTO	W	3-1	4-0-0-1
6.	OCT. 26	TORONTO	W	5-4	5-0-0-1
7.	OCT. 29	CINCINNATI	L	2-3	5-1-0-1
8.	Oct. 31	at Houston	T	2-2	5-1-1-1
9.	NOV. 1	GRAND RAPIDS	W	4-3	6-1-1-1
10.	NOV. 2	SYRACUSE	L	3-4	6-2-1-1
11.	Nov. 7	at Manitoba	W	2-1	7-2-1-1
12.	Nov. 8	at Manitoba	T	3-3	7-2-2-1
13.	Nov. 9	at Hamilton	OTL	4-5	7-2-2-2
14.	Nov. 14	at St. John's	L	3-7	7-3-2-2
15.	Nov. 15	at St. John's	W	4-1	8-3-2-2
16.	Nov. 19	at Cincinnati	W	2-1	9-3-2-2
17.	Nov. 20	at San Antonio	T	2-2	9-3-3-2
18.	Nov. 22	at Houston	W	4-3	10-3-3-2
19.	NOV. 26	GRAND RAPIDS	L	0-3	10-4-3-2
20.	Nov. 28	at Grand Rapids	L	2-3	10-5-3-2
21.	NOV. 29	ST. JOHN'S	W	4-1	11-5-3-2
22.	Dec. 3	at Milwaukee	L	1-4	11-6-3-2
23.	Dec. 5	at San Antonio	w	4-3	12-6-3-2
24.	Dec. 6	at San Antonio	L	1-4	12-7-3-2
25.	Dec. 7	at Houston	L	1-3	12-8-3-2
26. 27.	DEC. 10 Dec. 11	MILWAUKEE	L	0-2 1-5	12-9-3-2 12-10-3-2
21.	Dec. 11 Dec. 13	at Toronto at Syracuse	W	3-1	13-10-3-2
20. 29.	Dec. 13 Dec. 19	at Milwaukee	Ľ	2-7	13-10-3-2
30.	DEC. 19	MILWAUKEE	L	1-3	13-12-3-2
31.	DEC. 26	MILWAUKEE	Ŵ	4-1	14-12-3-2
32.	DEC. 20	UTAH	w	4-0	15-12-3-2
33.	Dec. 28	at Houston	T	3-3	15-12-4-2
34.	Dec. 30	at Houston	Ť	2-2	15-12-5-2
35.	JAN. 2	GRAND RAPIDS	Ŵ	4-1	16-12-5-2
36.	JAN, 3	HOUSTON	W	4-2	17-12-5-2
37.	Jan. 4	at Toronto	L	4-5	17-13-5-2
38.	JAN. 7	UTAH	W	5-0	18-13-5-2
39.	JAN. 10	CINCINNATI	L	3-5	18-14-5-2
40.	JAN. 11	CINCINNATI	W	3-2	19-14-5-2
41.	JAN. 14	ST. JOHN'S	T	3-3	19-14-6-2
42.	Jan. 16	at Grand Rapids	OTL	3-4	19-14-6-3
43.	JAN. 17	MANITOBA	W	5-1	20-14-6-3
44.	JAN. 18	HOUSTON	W	5-2	21-14-6-3
45.	Jan. 23	at Utah	W	2-1	22-14-6-3
46.	Jan. 24	at Utah	W	5-1	23-14-6-3
47.	Jan. 30	at San Antonio	W	4-2	24-14-6-3
48.	Jan. 31	at Cincinnati	W	5-3	25-14-6-3
49.	FEB. 4	SAN ANTONIO	L	3-4	25-15-6-3
50.	Feb. 6	at Grand Rapids	L	2-3	25-16-6-3
51.	FEB. 7	HOUSTON	W	4-2	26-16-6-3
52.	FEB. 11	HOUSTON	T	2-2	26-16-7-3
53. 54.	Feb. 13	at Cincinnati	L	2-3	26-17-7-3
	Feb. 14	at Milwaukee	W	1-2	26-18-7-3
55. 56.	Feb. 18 Feb. 20	at Milwaukee at Utah	W	3-1 1-4	27-18-7-3 27-19-7-3
56. 57.	FED. 20 FEB. 21	at utan HOUSTON	W	1-4 6-3	21-19-7-3
57. 58.	FEB. 21 FEB. 25	UTAH	W	6-3 4-1	29-19-7-3
50. 59.	FEB. 25 Feb. 27	at Grand Rapids	Ľ	4-1 2-4	29-19-1-3
60.	FEB. 28	CINCINNATI	Ŵ	2-4	30-20-7-3
61.	FEB. 29	SAN ANTONIO	T	3-3	30-20-8-3
62.	March 5	at Cincinnati	w	4-1	31-20-8-3
63.	MARCH 6	HAMILTON	Ľ	3-5	31-21-8-3
64.	MARCH 7	HAMILTON	Ŵ	4-0	32-21-8-3

No.	Date	Opponent	Result	Score	Record
65.	March 11	at Hamilton	L	3-5	32-22-8-3
66.	MARCH 13	CLEVELAND	W	4-2	33-22-8-3
67.	MARCH 14	UTAH	W	5-1	34-22-8-3
68.	MARCH 17	CINCINNATI	W	5-1	35-22-8-3
69.	March 19	at San Antonio	Т	2-2	35-22-9-3
70.	MARCH 20	UTAH	L	2-5	35-23-9-3
71.	March 24	at Cleveland	L	4-7	35-24-9-3
72.	March 26	at Cincinnati	L	3-5	35-25-9-3
73.	MARCH 27	MILWAUKEE	W	4-2	36-25-9-3
74.	MARCH 31	SAN ANTONIO	W	4-1	37-25-9-3
75.	April 2	at Grand Rapids	W	3-0	38-25-9-3
76.	APRIL 3	GRAND RAPIDS	W	2-1	39-25-9-3
77.	APRIL 4	SAN ANTONIO	W	4-2	40-25-9-3
78.	APRIL 7	SAN ANTONIO	W	4-3	41-25-9-3
79.	April 9	at Milwaukee	W	6-3	42-25-9-3
80.	APRIL 10	MILWAUKEE	L	1-3	42-26-9-3

#### POSTSEASON • 6-4 l

#### WEST DIVISION SEMIFINAL

No.	Date	Opponent	Result	Score	Record
1.	April 16	at Grand Rapids	W (OT)	4-3	1-0
2.	April 18	at Grand Rapids	W	1-0	2-0
3.	APRIL 21	GRAND RAPIDS	W	4-1	3-0
4.	APRIL 23	GRAND RAPIDS	W	8-2	4-0

#### WEST DIVISION FINAL

No.	Date	Opponent	Result	Score	Record
5.	May 5	at Milwaukee	L (20T)	1-2	4-1
6.	May 7	at Milwaukee	L	3-5	4-2
7.	MAY 8	MILWAUKEE	W	3-1	5-2
8.	MAY 10	MILWAUKEE	L	2-5	5-3
9.	May 12	at Milwaukee	W	2-1	6-3
10.	MAY 14	MILWAUKEE	L (20T)	3-4	6-4

REGULAR SEASON • 49-24-5-2
----------------------------

No.	Date	Opponent	Result	Score	Record
1.	Oct. 15	at Milwaukee	L	2-4	0-1-0-0
2.	OCT. 16	GRAND RAPIDS	Ĺ	1-5	0-2-0-0
3.	0CT. 20	HOUSTON	W (OT)	5-4	1-2-0-0
4.	OCT. 23	MILWAUKEE	W (OT)	3-2	2-2-0-0
5.	0ct. 24	at Houston	OTL	3-4	2-2-1-0
6.	OCT. 27	SAN ANTONIO	W	7-1	3-2-1-0
7.	Oct. 29	at Grand Rapids	W	2-1	4-2-1-0
8.	OCT. 30	CINCINNATI	L	1-4	4-3-1-0
9.	Nov. 5	at Milwaukee	L	3-5	4-4-1-0
10.	Nov. 12	at St. John's	L	1-3	4-5-1-0
11.	Nov. 13	at St. John's	SOL	1-2	4-5-1-1
12.	Nov. 18	at Grand Rapids	W	6-2	5-5-1-1
13.	Nov. 19	at Cincinnati	L	3-4	5-6-1-1
14 15.	NOV. 20	CINCINNATI	W	3-0	6-6-1-1
15. 16.	NOV. 24 Nov. 26	HOUSTON at Grand Rapids	W	3-0 3-1	7-6-1-1 8-6-1-1
16. 17.	NOV. 26 NOV. 27	GRAND RAPIDS	OTL	2-3	8-6-2-1
18.	Nov. 21 Nov. 28	at San Antonio	W	2-3 5-2	9-6-2-1
19.	Nov. 20	at Utah	w	4-2	10-6-2-1
20.	Dec. 1	at Utah	Ľ	3-4	10-7-2-1
21.	Dec. 3	at Hamilton	W (OT)	2-1	11-7-2-1
22.	DEC. 4	MILWAUKEE	L	2-3	11-8-2-1
23.	Dec. 5	at San Antonio	W (SO)	3-2	12-8-2-1
24.	Dec. 7	at San Antonio	W	5-0	13-8-2-1
25.	Dec. 11	at Grand Rapids	W	3-2	14-8-2-1
26.	DEC. 12	UTAH	W	5-3	15-8-2-1
27.	DEC. 15	CINCINNATI	OTL	4-5	15-8-3-1
28.	Dec. 17	at Milwaukee	L	2-7	15-9-3-1
29.	DEC. 18	SAN ANTONIO	W	2-0	16-9-3-1
30.	DEC. 23	GRAND RAPIDS	W	3-1	17-9-3-1
31.	DEC. 26	MILWAUKEE	W	6-2	18-9-3-1
32.	DEC. 29	SAN ANTONIO	W	3-2	19-9-3-1
33.	Dec. 31	at Manitoba	W	4-3	20-9-3-1
34.	Jan. 1	at Manitoba	L	0-6	20-10-3-1
35.	Jan. 7	at Milwaukee	L	2-3	20-11-3-1
36. 37.	JAN. 8	SAN ANTONIO SAN ANTONIO	W OTL	2-1	21-11-3-1 21-11-4-1
31. 38.	JAN. 9 JAN. 11	HAMILTON	W	1-2 4-2	21-11-4-1
30. 39.	JAN. 11 JAN. 14	MILWAUKEE	l.	2-5	22-11-4-1
40.	JAN. 14 JAN. 15	ST. JOHN'S	Ŵ	4-1	23-12-4-1
41.	JAN. 19	HAMILTON	Ľ	3-6	23-13-4-1
42.	Jan. 21	at Grand Rapids	Ĺ	3-6	23-14-4-1
43.	Jan. 22	at Cincinnati	Ĺ	1-6	23-15-4-1
44.	JAN. 23	CINCINNATI	W (OT)	3-2	24-15-4-1
45.	Jan. 26	at Utah	W	5-1	25-15-4-1
46.	Jan. 28	at San Antonio	W	3-1	26-15-4-1
47.	Jan. 29	at Houston	L	2-3	26-16-4-1
48.	FEB. 2	HOUSTON	W (OT)	3-2	27-16-4-1
49.	FEB. 4	CLEVELAND	L	2-3	27-17-4-1
50.	Feb. 5	at Cleveland	L	1-2	27-18-4-1
51.	FEB. 9	UTAH	W	3-2	28-18-4-1
52.	FEB. 11	MILWAUKEE	W (SO)	5-4	29-18-4-1
53.	FEB. 12	HOUSTON	SOL	4-5	29-18-4-2
54.	Feb. 18	at Houston	L	4-5	29-19-4-2
55.	Feb. 19	at Houston	W	2-1	30-19-4-2
56. 57.	FEB. 23	SYRACUSE UTAH	W	6-4 5-1	31-19-4-2 32-19-4-2
	FEB. 26		W		32-19-4-2
58. 59.	FEB. 27 MARCH 2	ST. JOHN'S UTAH	W W (SO)	5-2 4-3	33-19-4-2 34-19-4-2
60.	March 4	at Cincinnati	W (30) W	4-5 2-1	35-19-4-2
61.	MARCH 5	GRAND RAPIDS	OTL	2-3	35-19-5-2
62.	MARCH 5 MARCH 9	HOUSTON	W	3-1	36-19-5-2
63.	March 11	at Hamilton	w	4-3	37-19-5-2
64.	MARCH 12	MANITOBA	w	1-0	38-19-5-2
				-	

					/
No.	Date	Opponent	Result	Score	Record
65.	MARCH 13	MANITOBA	W	5-2	39-19-5-2
66.	MARCH 16	EDMONTON	W (SO)	3-2	40-19-5-2
67.	March 18	at Cincinnati	W	3-2	41-19-5-2
68.	MARCH 19	GRAND RAPIDS	L	3-4	41-20-5-2
69.	March 23	at Syracuse	W	7-6	42-20-5-2
70.	March 25	at Utah	W	4-1	43-20-5-2
71.	March 26	at Utah	W	3-2	44-20-5-2
72.	March 30	at Edmonton	L	1-4	44-21-5-2
73.	March 31	at Edmonton	W	3-2	45-21-5-2
74.	April 2	at Cincinnati	L	1-3	45-22-5-2
75.	APRIL 3	EDMONTON	W	4-2	46-22-5-2
76.	APRIL 6	CINCINNATI	W	3-2	47-22-5-2
77.	April 9	at Milwaukee	W	2-0	48-22-5-2
78.	April 14	at San Antonio	L	0-2	48-23-5-2
79.	April 15	at Houston	L	2-5	48-24-5-2
80.	APRIL 16	UTAH	W	5-1	49-24-5-2

#### POSTSEASON • 12-6 Ĺ

### WEST DIVISION SEMIFINAL

WES		LMITINAL			
No.	Date	Opponent	Result	Score	Record
1.	April 19	HOUSTON	W	4-1	1-0
2.	April 21	HOUSTON	OTL	1-2	1-1
3.	April 23	at Houston	W	1-0	2-1
4.	April 24	at Houston	W	2-1	3-1
5.	April 26	at Houston	W	5-3	4-1
WES	T DIVISION F	INAL			
No.	Date	Opponent	Result	Score	Record
6.	May 4	CINCINNATI	W	5-2	5-1
6. 7.	May 4 May 7	CINCINNATI CINCINNATI	W W	5-2 2-1	5-1 6-1
					•
7.	May 7	CINCINNATI	W	2-1	6-1
7. 8.	May 7 May 9	CINCINNATI at Cincinnati	W	2-1 5-2	6-1 7-1

#### WESTERN CONFERENCE FINAL

<b>No.</b> 11. 12.	Date May 19 May 21 May 22	Opponent MANITOBA MANITOBA	Result W W	<b>Score</b> 4-3 3-0	<b>Record</b> 9-2 10-2
13.	May 23	at Manitoba	W	4-2	11-2
14.	May 25	at Manitoba	W	4-1	12-2

### CALDER CUP FINAL

No.         Date         Opponent         Result           15.         June 2         PHILADELPHIA         L           16.         June 4         PHILADELPHIA         L (20)           17.         June 8         at Philadelphia         L           18.         June 10         at Philadelphia         L	0-1	Record 12-3 12-4 12-5 12-6
--	-----	--

No.	Date	Opponent	Result	Score	Record	No.	Date	Opponent	Result	Score	Recor
	0ct. 7	at Omaha	W	5-2	1-0-0-0	65.	MARCH 15	HOUSTON	L	5-6	25-29-3-
2	Oct. 12	at San Antonio	L	2-3	1-1-0-0	66.	March 17	at Manitoba	L	2-3	25-30-3-
3.	0ct. 14	at San Antonio	Ĺ	1-2	1-2-0-0	67.	March 18	at Manitoba	Ŵ	4-2	26-30-3-
4.	0CT. 15	MANITOBA	L	1-3	1-3-0-0	68.	MARCH 22	SAN ANTONIO	Ŵ	5-2	27-30-3-
5.	OCT. 22	IOWA	OTL	1-2	1-3-1-0	69.	MARCH 24	HOUSTON	w	4-2	28-30-3-
	0ct. 25		W	5-1	2-3-1-0	70.			w	4-0	29-30-3-
5. 7		at Houston					MARCH 25	SAN ANTONIO			
7.	Oct. 26	at San Antonio	W	5-2	3-3-1-0	71.	MARCH 29	SAN ANTONIO	W	7-3	30-30-3-
B.	Oct. 28	at Omaha	SOL	6-7	3-3-1-1	72.	March 31	at Hamilton	W	3-1	31-30-3-
9.	OCT. 29	IOWA	L	2-4	3-4-1-1	73.	April 1	at Toronto	W	5-3	32-30-3-
10.	Nov. 4	at Milwaukee	SOL	4-5	3-4-1-2	74.	APRIL 5	OMAHA	W	3-1	33-30-3-
11.	Nov. 11	at Syracuse	L	1-5	3-5-1-2	75.	April 7	at Peoria	W	3-2	34-30-3-
12.	Nov. 12	at Rochester	L	2-4	3-6-1-2	76.	APRIL 8	IOWA	L	1-4	34-31-3-
13.	Nov. 18	at Peoria	W (SO)	4-3	4-6-1-2	77.	APRIL 9	IOWA	W	2-1	35-31-3-
4.	NOV. 19	MILWAUKEE	W	3-2	5-6-1-2	78.	April 11	at Iowa	OTL	4-5	35-31-4-
15.	NOV. 23	HAMILTON	W	4-2	6-6-1-2	79.	April 14	at Milwaukee	L	2-3	35-32-4-
16.	Nov. 25	at Peoria	L	1-4	6-7-1-2	80.	APRIL 15	HOUSTON	W	6-5	36-32-4-
7.	NOV. 26	OMAHA	L	2-4	6-8-1-2						
18.	DEC. 2	MILWAUKEE	L	1-3	6-9-1-2						
19.	DEC. 3	OMAHA	L	4-6	6-10-1-2						
20.	DEC. 9	PEORIA	Ŵ	6-5	7-10-1-2						
21.	Dec. 10	at Iowa	SOL	2-3	7-10-1-3						
22.	DEC. 11	PEORIA	W	4-1	8-10-1-3						
23.	DEC. 14	SAN ANTONIO	w	2-1	9-10-1-3						
_3. 24.	Dec. 16	at lowa	Ľ	1-4	9-11-1-3						
25.	DEC. 10 DEC. 17	MILWAUKEE	L	3-4	9-12-1-3						
				4-5							
26.	Dec. 18	at Peoria	SOL		9-12-1-4						
27.	Dec. 21	at Cleveland	W	6-3	10-12-1-4						
28.	DEC. 23	HERSHEY	OTL	3-4	10-12-2-4						
29.	Dec. 26	at Milwaukee	SOL	3-4	10-12-2-5						
30.	DEC. 29	MILWAUKEE	W (OT)	5-4	11-12-2-5						
31.	DEC. 30	PEORIA	W	11-5	12-12-2-5						
32.	Dec. 31	at Grand Rapids	W (OT)	4-3	13-12-2-5						
33.	Jan. 6	at Omaha	L	1-3	13-13-2-5						
34.	JAN. 7	IOWA	L	1-5	13-14-2-5						
35.	JAN. 8	OMAHA	W	6-3	14-14-2-5						
36.	Jan. 13	at Grand Rapids	SOL	4-5	14-14-2-6						
37.	JAN. 14	TORONTO	L	4-5	14-15-2-6						
38.	JAN. 15	CLEVELAND	L	3-6	14-16-2-6						
39.	JAN. 18	OMAHA	Ŵ	7-3	15-16-2-6						
40.	Jan. 20	at Iowa	w	6-3	16-16-2-6						
41.	JAN. 21	MILWAUKEE	Ľ	4-6	16-17-2-6						
+1. 42.	JAN. 21 JAN. 22	HOUSTON	L	4-6 0-4	16-18-2-6						
42. 43.	Jan. 22 Jan. 27	at San Antonio		2-3	16-18-2-6						
43. 44.			L								
	Jan. 28	at Houston	L	4-5	16-20-2-6						
45.	Feb. 3	at Omaha	W	4-3	17-20-2-6						
46.	Feb. 4	at Omaha	L	0-4	17-21-2-6						
47.	Feb. 7	at Iowa	L	4-6	17-22-2-6						
48.	FEB. 8	SYRACUSE	L	1-3	17-23-2-6						
49.	Feb. 10	at Cleveland	W	5-3	18-23-2-6						
50.	FEB. 11	PHILADELPHIA	L	1-6	18-24-2-6						
51.	Feb. 12	at Milwaukee	W	5-2	19-24-2-6						
52.	Feb. 17	at Philadelphia	W (SO)	2-1	20-24-2-6						
53.	Feb. 19	at Hershey	L	1-3	20-25-2-6						
54.	FEB. 22	PEORIA	W (SO)	3-2	21-25-2-6						
55.	FEB. 25	CLEVELAND	W (00)	8-0	22-25-2-6						
56.	Feb. 26	at Peoria	OTL	3-4	22-25-3-6						
56. 57.	MARCH 1	MANITOBA	L	2-5	22-25-3-6						
58.	MARCH 3	GRAND RAPIDS	W	5-2	23-26-3-6						
59.	MARCH 4	ROCHESTER	W	6-4	24-26-3-6						
60.	March 5	at Milwaukee	W	5-3	25-26-3-6						
61.	March 7	at Houston	SOL	4-5	25-26-3-7						
62.	March 9	at Houston	L	3-4	25-27-3-7						
63.	MARCH 11	PEORIA	SOL	3-4	25-27-3-8						
64.	MARCH 12	GRAND RAPIDS	L	3-7	25-28-3-8						

REGULAR SEASON • 46-25-3-6	REGUL	AR SEAS	50N • 46	-25-3-6
----------------------------	-------	---------	----------	---------

No.	Date	Opponent	Result	Score	Record
1.	0ct. 7	at Peoria	W	5-0	1-0-0-0
2.	Oct. 13	at Milwaukee	W	7-5	2-0-0-0
3.	OCT. 14	MILWAUKEE	L	1-5	2-1-0-0
4.	OCT. 15	OMAHA	L	2-4	2-2-0-0
5.	Oct. 18	at San Antonio	W	6-1	3-2-0-0
6.	0ct. 20	at San Antonio	W	3-1	4-2-0-0
7.	0CT. 24	MANITOBA	L	4-7	4-3-0-0
8.	OCT. 26	PHILADELPHIA	W	3-2	5-3-0-0
9.	OCT. 28	IOWA	OTL	4-5	5-3-1-0
10.	Nov. 1	at Houston	W	4-2	6-3-1-0
11.	Nov. 3	at Omaha	W	3-1	7-3-1-0
12.	Nov. 4	at Peoria	W	10-5	8-3-1-0
13.	Nov. 10	at Syracuse	W	7-2	9-3-1-0
14. 15.	Nov. 12 Nov. 14	at Rochester	LW	3-7 8-2	9-4-1-0 10-4-1-0
15. 16.	NOV. 14 NOV. 18	at Iowa GRAND RAPIDS	W	8-2 5-3	10-4-1-0
16. 17.		PEORIA	W (SO)	5-3 3-2	12-4-1-0
18.	NOV. 19 Nov. 22	at Omaha	W (30) W	6-3	12-4-1-0
10. 19.	Nov. 22 Nov. 24	at Grand Rapids	L	4-6	13-4-1-0
20.	NOV. 24 NOV. 25	HOUSTON	Ŵ	7-3	14-5-1-0
21.	NOV. 25	IOWA	Ľ	3-6	14-6-1-0
22.	NOV. 20	IOWA	Ŵ	5-2	15-6-1-0
23.	DEC. 2	SAN ANTONIO	w	5-4	16-6-1-0
24.	DEC. 5	IOWA	Ŵ	5-2	17-6-1-0
25.	Dec. 8	at Philadelphia	w	5-3	18-6-1-0
26.	Dec. 9	at W-B/Scranton	i.	3-5	18-7-1-0
27.	Dec. 12	at Iowa	Ŵ	7-3	19-7-1-0
28.	DEC. 15	OMAHA	W	9-1	20-7-1-0
29.	DEC. 16	MILWAUKEE	SOL	2-3	20-7-1-1
30.	Dec. 21	at San Antonio	W	4-3	21-7-1-1
31.	Dec. 22	at Houston	W	7-5	22-7-1-1
32.	DEC. 23	SAN ANTONIO	W (OT)	2-1	23-7-1-1
33.	Dec. 26	at Milwaukee	W (OT)	5-4	24-7-1-1
34.	DEC. 27	HOUSTON	SOL	3-4	24-7-1-2
35.	Dec. 29	at Peoria	W	6-3	25-7-1-2
36.	DEC. 30	ROCHESTER	L	3-5	25-8-1-2
37.	JAN. 3	HOUSTON	L	3-5	25-9-1-2
38.	Jan. 5	at Omaha	W	5-1	26-9-1-2
39.	Jan. 6	at Milwaukee	L	2-4	26-10-1-2
40.	JAN. 9	PEORIA	L	1-2	26-11-1-2
41.	JAN. 12	W-B/SCRANTON	L	0-1	26-12-1-2
42. 43.	JAN. 13	HAMILTON TORONTO	L	3-6 4-5	26-13-1-2
43. 44.	JAN. 17 Jan. 19	at Peoria	Ŵ	4-5 6-1	26-14-1-2 27-14-1-2
44. 45.	JAN. 20	SAN ANTONIO	W	7-2	28-14-1-2
45. 46.	JAN. 20 JAN. 21	TORONTO	SOL	3-4	28-14-1-3
40.	Jan. 23	at Iowa	SOL	2-3	28-14-1-4
48.	Jan. 26	at Omaha	W	5-0	29-14-1-4
49.	Jan. 27	at Iowa	Ŵ	7-3	30-14-1-4
50.	Feb. 2	at Manitoba	W (OT)	3-2	31-14-1-4
51.	Feb. 3	at Manitoba	L	3-4	31-15-1-4
52.	Feb. 5	at Toronto	Ŵ	8-1	32-15-1-4
53.	Feb. 7	at Hamilton	W (OT)	4-3	33-15-1-4
54.	Feb. 9	at Hamilton	OTL	5-6	33-15-2-4
55.	Feb. 10	at Toronto	SOL	2-3	33-15-2-5
56.	FEB. 11	SYRACUSE	W	6-2	34-15-2-5
57.	Feb. 17	at Houston	L	1-4	34-16-2-5
58.	Feb. 18	at Houston	W	8-0	35-16-2-5
59.	Feb. 23	at San Antonio	L	2-4	35-17-2-5
60.	FEB. 24	OMAHA	L	0-2	35-18-2-5
61.	FEB. 25	OMAHA	L	2-4	35-19-2-5
62.	MARCH 3	HAMILTON	L	3-6	35-20-2-5
63.	MARCH 4	SAN ANTONIO	W	3-2	36-20-2-5
64.	MARCH 7	HOUSTON	W	4-1	37-20-2-5

No.	Date	Opponent	Result	Score	Record
65.	MARCH 10	MILWAUKEE	L	4-6	37-21-2-5
66.	MARCH 11	PEORIA	W	4-2	38-21-2-5
67.	MARCH 14	PEORIA	W	4-3	39-21-2-5
68.	March 16	at Omaha	W (OT)	5-4	40-21-2-5
69.	MARCH 17	MILWAUKEE	L	4-5	40-22-2-5
70.	March 23	at Iowa	L	2-3	40-23-2-5
71.	March 24	at Peoria	SOL	3-4	40-23-2-6
72.	MARCH 25	PEORIA	W	6-1	41-23-2-6
73.	MARCH 28	MANITOBA	W	5-2	42-23-2-6
74.	MARCH 30	MILWAUKEE	L	1-5	42-24-2-6
75.	March 31	at Grand Rapids	OTL	1-2	42-24-3-6
76.	April 6	at Milwaukee	W	5-4	43-24-3-6
77.	APRIL 7	GRAND RAPIDS	W	5-3	44-24-3-6
78.	April 13	at Milwaukee	W (SO)	4-3	45-24-3-6
79.	APRIL 14	IOWA	W	5-0	46-24-3-6
80.	April 15	OMAHA	L	2-4	46-25-3-6

### POSTSEASON • 9-6

### WEST DIVISION SEMIFINAL

<b>No.</b> 1	Date APRIL 20	Opponent MILWAUKEE	Result	Score 3-2	Record
2.	APRIL 22	MILWAUKEE	W	4-1	2-0
3.	April 24	at Milwaukee	W	3-2	3-0
4.	April 25	at Milwaukee	W (OT)	3-2	4-0

#### WEST DIVISION FINAL

No.	Date	Opponent	Result	Score	Record
5.	MAY 2	IOWA	W	7-0	5-0
6.	MAY 4	IOWA	L	4-5	5-1
7.	May 6	at Iowa	W	5-3	6-1
8.	May 8	at Iowa	W	6-1	7-1
9.	May 10	at Iowa	L	1-5	7-2
10.	MAY 12	IOWA	W	5-1	8-2

### WESTERN CONFERENCE FINAL

<b>No.</b> 11. 12. 13.	Date MAY 18 MAY 20 May 23	<b>Opponent</b> HAMILTON HAMILTON at Hamilton	Result L (20T) OTL	Score 5-6 2-3 1-2	<b>Record</b> 8-3 8-4 8-5
13. 14. 15.	May 25 May 25 May 26	at Hamilton at Hamilton	W	1-0 1-3	9-5 9-6

REG	ULAR SEA	SON • 53-22-2	-3		
No.	Date	Opponent	Result	Score	Record
1.	0ct. 6	at Houston	W	4-2	1-0-0-0
2.	OCT. 13	MILWAUKEE	W (OT)	2-1	2-0-0-0
3.	OCT. 19	ROCKFORD	W (OT)	5-4	3-0-0-0
4.	Oct. 21	at Peoria	W	4-2	4-0-0-0
5.	OCT. 24	SAN ANTONIO	W (SO)	4-3	5-0-0-0
6.	OCT. 26	SAN ANTONIO	W	4-1	6-0-0-0
7.	0ct. 27	at Milwaukee	OTL	0-1	6-0-1-0
8.	Nov. 2	at Quad City	W	7-1	7-0-1-0
9.	Nov. 7	at Quad City	W	2-1	8-0-1-0
10.	Nov. 9	at Syracuse	W	5-2	9-0-1-0
11.	Nov. 10	at Hamilton	W	4-3	10-0-1-0
12.	Nov. 11	at Rochester	W (SO)	2-1	11-0-1-0
13.	Nov. 16	at Iowa	W	7-5	12-0-1-0
14.	NOV. 17	HOUSTON	W	4-0	13-0-1-0
15.	NOV. 18	SAN ANTONIO	L	0-4	13-1-1-0
16.	NOV. 21	PEORIA	W	2-1	14-1-1-0
17.	Nov. 23	at Peoria	L	3-7	14-2-1-0
18.	NOV. 24	ROCKFORD	W	8-3	15-2-1-0
19.	NOV. 27	QUAD CITY	W (OT)	4-1	16-2-1-0
20.	NOV. 29	PEORIA	W (OT)	4-3	17-2-1-0
21. 22.	DEC. 1 DEC. 4	IOWA SYRACUSE	L	2-3 2-3	17-3-1-0 17-4-1-0
22.	DEC. 4 Dec. 7	at Providence	L	2-3 3-4	17-4-1-0
23. 24.	Dec. 7 Dec. 8	at Manchester	L	3-4 4-7	17-5-1-0
24. 25.	DEC. 8 DEC. 13	ROCHESTER	Ŵ	5-3	18-6-1-0
25. 26.	DEC. 13 Dec. 14	at Peoria	Ľ	1-4	18-7-1-0
20. 27.	Dec. 14 Dec. 15	at lowa	Ŵ	10-2	19-7-1-0
28.	DEC. 19	PEORIA	Ŵ	7-4	20-7-1-0
29.	Dec. 22	at Grand Rapids	W (OT)	4-3	21-7-1-0
30.	DEC. 27	ROCKFORD	W (OT)	4-3	22-7-1-0
31.	Dec. 28	at Milwaukee	W (01)	4-3	23-7-1-0
32.	DEC. 29	QUAD CITY	Ľ	2-5	23-8-1-0
33.	JAN. 2	MILWAUKEE	Ŵ	4-1	24-8-1-0
34.	Jan. 4	at Rockford	L	4-5	24-9-1-0
35.	Jan. 5	at Milwaukee	W	6-3	25-9-1-0
36.	JAN. 9	IOWA	W	6-4	26-9-1-0
37.	Jan. 11	at Quad City	W	6-2	27-9-1-0
38.	JAN. 12	TORONTO	W	5-4	28-9-1-0
39.	JAN. 16	MILWAUKEE	L	0-4	28-10-1-0
40.	Jan. 18	at Quad City	W	3-2	29-10-1-0
41.	JAN. 19	MANCHESTER	W	5-2	30-10-1-0
42.	JAN. 20	GRAND RAPIDS	L	2-5	30-11-1-0
43.	Jan. 25	at Rockford	L	3-4	30-12-1-0
44.	Jan. 26	at Grand Rapids	W	5-3	31-12-1-0
45.	Feb. 1	at Milwaukee	L	4-5	31-13-1-0
46.	FEB. 2	ROCKFORD	W	4-2	32-13-1-0
47.	Feb. 8	at Iowa	W	3-0	33-13-1-0
48.	FEB. 9	MILWAUKEE	W	3-1	34-13-1-0
49.	FEB. 10	MANITOBA	W	2-0	35-13-1-0
50.	FEB. 13	HOUSTON	W	6-1	36-13-1-0
51.	Feb. 14	at Milwaukee	W (OT)	3-2	37-13-1-0
52. 53.	Feb. 16 FEB. 20	at Rockford MANITOBA	W OTL	4-1 1-2	38-13-1-0 38-13-2-0
ээ. 54.		at Iowa	W	3-1	39-13-2-0
54. 55.	Feb. 22 FEB. 24	IOWA	W	3-1	40-13-2-0
55. 56.	Feb. 24 Feb. 27	at San Antonio	W	5-1	40-13-2-0
56. 57.	Feb. 29	at San Antonio	SOL	2-3	41-13-2-0
58.	MARCH 1	MILWAUKEE	L	2-5 4-6	41-13-2-1
59.	MARCH 1 MARCH 2	PROVIDENCE	W	4-0	41-14-2-1
60.	MARCH Z	IOWA	SOL	3-4	42-14-2-2
61.	MARCH 8	QUAD CITY	W	5-3	43-14-2-2
62.	March 9	at Peoria	w	2-1	44-14-2-2
63.	MARCH 12	HAMILTON	Ŵ	3-2	45-14-2-2
64.	MARCH 14	LAKE ERIE	Ŵ	6-3	46-14-2-2

					/
No.	Date	Opponent	Result	Score	Record
65.	MARCH 15	PEORIA	L	3-5	46-15-2-2
66.	March 18	at Lake Erie	L	5-7	46-16-2-2
67.	March 20	at Houston	L	0-1	46-17-2-2
68.	March 21	at Houston	L	4-5	46-18-2-2
69.	March 22	at San Antonio	W	3-1	47-18-2-2
70.	March 28	at Rockford	SOL	2-3	47-18-2-3
71.	MARCH 29	HOUSTON	L	3-4	47-19-2-3
72.	MARCH 30	GRAND RAPIDS	W	6-4	48-19-2-3
73.	April 1	at Manitoba	W	5-4	49-19-2-3
74.	April 2	at Manitoba	L	1-4	49-20-2-3
75.	April 5	at Peoria	W	6-4	50-20-2-3
76.	APRIL 6	QUAD CITY	W	3-0	51-20-2-3
77.	April 9	at Toronto	L	3-8	51-21-2-3
78.	April 11	at Rockford	L	2-3	51-22-2-3
79.	APRIL 12	ROCKFORD	W	7-1	52-22-2-3
80.	APRIL 13	PEORIA	W	5-3	53-22-2-3

### / POSTSEASON • 16-8

### WEST DIVISION SEMIFINAL

<b>No.</b> 1. 2. 3.	<b>Date</b> APRIL 16 APRIL 18 April 20	<b>Opponent</b> MILWAUKEE MILWAUKEE at Milwaukee	Result OTL W W (OT)	<b>Score</b> 3-4 2-1 4-3	<b>Record</b> 0-1 1-1 2-1
4.	April 23	at Milwaukee	L	0-2	2-2
5.	APRIL 24	MILWAUKEE	W	4-1	3-2
6.	April 26	at Milwaukee	W	3-0	4-2

#### WEST DIVISION FINAL

No.	Date	Opponent	Result	Score	Record
7.	MAY 1	ROCKFORD	W	4-1	5-2
8.	MAY 3	ROCKFORD	W	7-3	6-2
9.	May 4	at Rockford	L	1-3	6-3
10.	May 7	at Rockford	L	2-3	6-4
11.	MAY 9	ROCKFORD	L	1-5	6-5
12.	May 11	at Rockford	W	4-3	7-5
13.	MAY 13	ROCKFORD	W	4-1	8-5

### WESTERN CONFERENCE FINAL

No.	Date	Opponent	Result	Score	Record
14.	MAY 16	TORONTO	W	4-1	9-5
15.	MAY 18	TORONTO	W	5-0	10-5
16.	May 20	at Toronto	W	4-1	11-5
17.	May 21	at Toronto	L	1-6	11-6
18.	MAY 23	TORONTO	W	4-2	12-6

#### CALDER CUP FINAL

No.	Date	Opponent	Result	Score	Record
19.	MAY 29	W-B/SCRANTON	W	5-4	13-6
20.	JUNE 1	W-B/SCRANTON	W	4-2	14-6
21.	June 4	at W-B/Scranton	W	6-1	15-6
22.	June 6	at W-B/Scranton	L	2-3	15-7
23.	June 7	at W-B/Scranton	L	1-5	15-8
24.	JUNE 10	W-B/SCRANTON	W	5-2	16-8

No.	Date	Opponent	Result	Score	Record	No.	Date	Opponent	Result	Score	Record
Ι.	Oct. 11	at Houston	OTL	1-2	0-0-1-0	65.	March 7	at Houston	L	1-3	33-29-2-
2.	0ct. 15	at San Antonio	L	1-2	0-1-1-0	66.	MARCH 8	PEORIA	L	2-3	33-30-2-
3.	0ct. 17	at Quad City	W	1-0	1-1-1-0	67.	MARCH 11	IOWA	L	1-2	33-31-2-
4.	OCT. 18	PEORIA	W	3-2	2-1-1-0	68.	MARCH 13	IOWA	W	7-4	34-31-2-
5.	OCT. 21	SAN ANTONIO	Ŵ	3-1	3-1-1-0	69.	MARCH 14	MILWAUKEE	W (SO)	5-4	35-31-2-
5. 5.	0ct. 25	at Milwaukee	w	5-3	4-1-1-0	70.	MARCH 20	MANITOBA	L (00)	3-6	35-32-2-
5. 7.	OCT. 26	ROCKFORD	SOL	2-3	4-1-1-1	71.	MARCH 21	HAMILTON	SOL	2-3	35-32-2-2
r. B.	0CT. 20	PROVIDENCE	W	6-0	5-1-1-1	72.	March 25	at Quad City	OTL	4-5	35-32-3-2
5. 9.	0ct. 31	at Iowa	Ľ	1-2	5-2-1-1	73.	MARCH 28	QUAD CITY	W (SO)	3-2	36-32-3-2
9. 10.			Ŵ								
	Nov. 1	at Iowa		3-1	6-2-1-1	74.	MARCH 29	MILWAUKEE	L	2-5	36-33-3-2
1.	NOV. 2	SYRACUSE	W	2-1	7-2-1-1	75.	April 1	at Peoria	L	0-3	36-34-3-2
12.	Nov. 7	at Providence	W	4-1	8-2-1-1	76.	April 3	at Quad City	L	1-2	36-35-3-2
13.	Nov. 9	at Manchester	W (SO)	3-2	9-2-1-1	77.	April 5	at Milwaukee	L	2-3	36-36-3-2
4.	Nov. 14	at Rochester	W (SO)	3-2	10-2-1-1	78.	APRIL 8	LAKE ERIE	W	5-0	37-36-3-2
15.	Nov. 15	at Syracuse	L	2-4	10-3-1-1	79.	April 10	at Milwaukee	L	1-3	37-37-3-2
16.	Nov. 19	at Lake Erie	W	5-4	11-3-1-1	80.	APRIL 11	ROCKFORD	W	5-2	38-37-3-2
17.	Nov. 21	at Quad City	L	1-2	11-4-1-1						
18.	NOV. 22	GRAND RAPIDS	W	6-3	12-4-1-1						
19.	NOV. 25	MANCHESTER	L	2-7	12-5-1-1						
20.	Nov. 28	at Grand Rapids	L	2-3	12-6-1-1						
21.	NOV. 29	QUAD CITY	W (OT)	4-3	13-6-1-1						
22.	NOV. 30	GRAND RAPIDS	L (01)	0-1	13-7-1-1						
23.	DEC. 3	PFORIA	L	6-7	13-8-1-1						
 24.	Dec. 5	at Peoria	L	2-3	13-9-1-1						
25.	DEC. 6	ROCKFORD	Ŵ	6-1	14-9-1-1						
26.	Dec. 12			3-2							
		at Iowa	W (SO)		15-9-1-1						
27.	Dec. 13	at Rockford	L	2-7	15-10-1-1						
28.	DEC. 14	SAN ANTONIO	W	4-1	16-10-1-1						
29.	Dec. 18	at San Antonio	W	2-1	17-10-1-1						
30.	Dec. 19	at San Antonio	L	3-5	17-11-1-1						
31.	DEC. 21	ROCKFORD	W	4-1	18-11-1-1						
32.	Dec. 26	at Rockford	L	2-6	18-12-1-1						
33.	DEC. 27	MILWAUKEE	L	3-5	18-13-1-1						
34.	Dec. 30	at Manitoba	W	6-2	19-13-1-1						
35.	Dec. 31	at Manitoba	OTL	1-2	19-13-2-1						
36.	JAN. 2	ROCKFORD	L	2-3	19-14-2-1						
37.	Jan. 3	at Rockford	L	4-6	19-15-2-1						
38.	JAN. 7	SAN ANTONIO	L	3-5	19-16-2-1						
39.	Jan. 9	at Rockford	Ĺ	1-3	19-17-2-1						
40.	JAN. 10	PEORIA	Ĺ	2-3	19-18-2-1						
41.	JAN. 11	HOUSTON	L	1-4	19-19-2-1						
42.	JAN. 14	TORONTO	W (SO)	3-2	20-19-2-1						
+2. 43.			W (30) W	3-2							
	Jan. 16	at Rockford			21-19-2-1						
44. 45	JAN. 17	QUAD CITY	W (OT)	4-3	22-19-2-1						
45.	Jan. 23	at Hamilton	L	2-3	22-20-2-1						
46.	Jan. 24	at Toronto	L	1-3	22-21-2-1						
47.	JAN. 29	IOWA	W (SO)	4-3	23-21-2-1						
48.	Jan. 30	at Milwaukee	L	4-5	23-22-2-1						
49.	JAN. 31	HOUSTON	W	3-0	24-22-2-1						
50.	FEB. 4	PEORIA	W	5-1	25-22-2-1						
51.	Feb. 6	at Grand Rapids	L	3-6	25-23-2-1						
52.	FEB. 7	MILWAUKEE	W	2-1	26-23-2-1						
53.	FEB. 8	HOUSTON	Ľ	3-6	26-24-2-1						
54.	FEB. 11	ROCHESTER	Ĺ	3-4	26-25-2-1						
55.	Feb. 13	at Milwaukee	W (SO)	3-2	27-25-2-1						
55. 56.	Feb. 14	at Peoria	W (30)	4-1	28-25-2-1						
56. 57.	Feb. 14 Feb. 15	at Houston	L	4-1 2-4	28-25-2-1						
58.	FEB. 18	IOWA	W (OT)	3-2	29-26-2-1						
59.	FEB. 20	MILWAUKEE	L	0-1	29-27-2-1						
60.	Feb. 21	at Peoria	W	3-1	30-27-2-1						
61.	FEB. 22	MANITOBA	W	2-1	31-27-2-1						
62.	Feb. 27	at Iowa	W	4-0	32-27-2-1						
63.	MARCH 1	QUAD CITY	W	2-1	33-27-2-1						
64.	March 6	at Peoria	L	2-4	33-28-2-1	1					

DECILI	1 A D CEAG	: ON • 1	9-24-1-6
<b>NEOU</b>	LAR JEAS	50N * 4	7-24-1-0

No.	Date	Opponent	Result	Score	Record
1.	Oct. 3	MILWAUKEE	L	2-3	0-1-0-0
2.	0ct. 9	at Manitoba	L	1-4	0-2-0-0
3.	Oct. 10	at Manitoba	L	1-2	0-3-0-0
4.	OCT. 14	ROCKFORD	W	5-4	1-3-0-0
5.	0ct. 16	at Rockford	L	1-4	1-4-0-0
6.	OCT. 17	HAMILTON	L	4-5	1-5-0-0
7.	OCT. 23	MANITOBA	SOL	0-1	1-5-0-1
8.	OCT. 24	ABBOTSFORD	W	7-1	2-5-0-1
9.	OCT. 28	ROCKFORD	W (SO)	3-2	3-5-0-1
10.	Oct. 31	at Texas	L	1-4 3-1	3-6-0-1
11. 12.	NOV. 1 Nov. 4	ROCKFORD at Milwaukee	w	3-1 4-3	4-6-0-1 5-6-0-1
12.	Nov. 4 Nov. 6	at Grand Rapids	L	4-5 4-5	5-6-0-1
14.	Nov. 13	at San Antonio	Ŵ	4-2	6-7-0-1
15.	Nov. 14	at Texas	W (OT)	4-3	7-7-0-1
16.	Nov. 15	at Houston	W	2-1	8-7-0-1
17.	Nov. 20	at Rockford	L	0-1	8-8-0-1
18.	NOV. 21	PEORIA	W	3-1	9-8-0-1
19.	NOV. 22	TEXAS	W	3-1	10-8-0-1
20.	NOV. 25	GRAND RAPIDS	W	3-2	11-8-0-1
21.	NOV. 27	ABBOTSFORD	L	1-3	11-9-0-1
22.	NOV. 28	MANITOBA	L	2-4	11-10-0-1
23.	Dec. 2	at Rockford	LW	2-3	11-11-0-1
24. 25.	DEC. 4 DEC. 5	LAKE ERIE TEXAS	W L	3-2 3-5	12-11-0-1
25. 26.	DEC. 5 Dec. 11	at Toronto	SOL	3-5 4-5	12-12-0-1 12-12-0-2
20.	Dec. 12	at Lake Erie	W	6-2	13-12-0-2
28.	Dec. 12 Dec. 13	at Lake Erie	Ľ	3-7	13-13-0-2
29.	Dec. 18	at Rockford	L	2-3	13-14-0-2
30.	DEC. 19	MILWAUKEE	Ŵ	4-2	14-14-0-2
31.	Dec. 26	at Grand Rapids	W	7-4	15-14-0-2
32.	DEC. 27	ROCKFORD	L	4-6	15-15-0-2
33.	DEC. 30	HOUSTON	W	5-1	16-15-0-2
34.	Dec. 31	at Peoria	W	4-1	17-15-0-2
35.	JAN. 2	PEORIA	W (SO)	3-2	18-15-0-2
36.	Jan. 6	at Hamilton	L	1-3	18-16-0-2
37.	JAN. 9	PEORIA	W	3-1	19-16-0-2
38. 39.	JAN. 10 JAN. 13	TORONTO MILWAUKEE	W (OT) W	3-2 7-2	20-16-0-2 21-16-0-2
40.	Jan. 14	at San Antonio	w	5-3	22-16-0-2
41.	Jan. 15	at San Antonio	w	2-1	23-16-0-2
42.	JAN. 17	PEORIA	w	3-1	24-16-0-2
43.	Jan. 22	at Milwaukee	W	6-3	25-16-0-2
44.	Jan. 23	at Peoria	L	4-5	25-17-0-2
45.	JAN. 24	GRAND RAPIDS	W	5-1	26-17-0-2
46.	JAN. 27	HOUSTON	W	5-2	27-17-0-2
47.	Jan. 29	at Grand Rapids	W	3-0	28-17-0-2
48.	JAN. 30	HAMILTON	SOL	2-3	28-17-0-3
49.	Feb. 4	at Abbotsford	W	3-2	29-17-0-3
50.	Feb. 5	at Abbotsford	SOL	2-3	29-17-0-4
51. 52.	FEB. 9 Feb. 12	PEORIA at Texas	W	4-2 4-1	30-17-0-4 31-17-0-4
52. 53.	Feb. 12 Feb. 13	at Texas	W	5-2	32-17-0-4
53. 54.	Feb. 14	at Houston	w	3-0	33-17-0-4
55.	FEB. 17	SAN ANTONIO	w	3-2	34-17-0-4
56.	Feb. 19	at Peoria	W	4-3	35-17-0-4
57.	FEB. 20	HOUSTON	W	7-1	36-17-0-4
58.	FEB. 21	SAN ANTONIO	W	7-4	37-17-0-4
59.	Feb. 26	at Peoria	L	2-3	37-18-0-4
60.	Feb. 27	at Milwaukee	OTL	6-7	37-18-1-4
61.	FEB. 28	ROCKFORD	W	4-2	38-18-1-4
62.	March 3	at Toronto	W	3-0	39-18-1-4
63.	March 5	at Hamilton	SOL	4-5	39-18-1-5
64.	MARCH 6	MILWAUKEE	W	2-1	40-18-1-5

					/
No.	Date	Opponent	Result	Score	Record
65.	MARCH 7	LAKE ERIE	W (SO)	5-4	41-18-1-5
66.	MARCH 12	TORONTO	L	0-3	41-19-1-5
67.	MARCH 13	HOUSTON	W (SO)	2-1	42-19-1-5
68.	March 16	at Milwaukee	W	4-3	43-19-1-5
69.	MARCH 20	SAN ANTONIO	W	6-3	44-19-1-5
70.	March 21	SAN ANTONIO	W (SO)	3-2	45-19-1-5
71.	March 24	at Peoria	L	2-4	45-20-1-5
72.	March 26	TEXAS	SOL	3-4	45-20-1-6
73.	March 27	at Rockford	W	3-0	46-20-1-6
74.	MARCH 28	TEXAS	L	0-5	46-21-1-6
75.	March 31	at Houston	W	4-0	47-21-1-6
76.	April 2	at Houston	L	3-4	47-22-1-6
77.	April 3	at San Antonio	L	0-3	47-23-1-6
78.	April 7	MILWAUKEE	W	2-1	48-23-1-6
79.	April 9	at Milwaukee	L	1-8	48-24-1-6
80.	APRIL 10	GRAND RAPIDS	W	6-4	49-24-1-6

### POSTSEASON • 7-7

### WEST DIVISION SEMIFINAL

No.	Date	Opponent	Result	Score	Record
1.	APRIL 14	MILWAUKEE	W	6-5	1-0
2.	APRIL 16	MILWAUKEE	W	3-0	2-0
3.	April 17	at Milwaukee	L	0-6	2-1
4.	April 19	at Milwaukee	W	1-0	3-1
5.	APRIL 21	MILWAUKEE	L	4-5	3-2
6.	April 23	at Milwaukee	OTL	4-5	3-3
7.	APRIL 26	MILWAUKEE	W	2-1	4-3

#### WEST DIVISION FINAL

No.	Date	Opponent	Result	Score	<b>Record</b>
8.	APRIL 30	TEXAS	OTL	3-4	4-4
9.	MAY 2	TEXAS	W (20T)	4-3	5-4
10.	May 4	at Texas	W	5-3	6-4
11.	May 5	at Texas	L	2-3	6-5
12.	May 7	at Texas	L	3-5	6-6
13.	MAY 9	TEXAS	W	2-0	7-6
14.	MAY 11	TEXAS	OTL	5-6	7-7

No.	Date	Opponent	Result	Score	Record	No.	Date	Opponent	Result	Score	Record
	Oct. 8	at San Antonio	L	3-6	0-1-0-0	65.	MARCH 5	PEORIA	SOL	5-6	32-25-3-5
2	Oct. 10	at Oklahoma City	W	2-1	1-1-0-0	66.	MARCH 6	MANITOBA	W	3-2	33-25-3-5
3.	Oct. 15	at Milwaukee	W (OT)	3-2	2-1-0-0	67.	MARCH 9	PEORIA	W (SO)	3-2	34-25-3-
4.	OCT. 16	MILWAUKEE	W (SO)	3-2	3-1-0-0	68.	MARCH 11	PEORIA	SOL	4-5	34-25-3-6
5.	0CT. 20	ABBOTSFORD	L	0-3	3-2-0-0	69.	March 13	at Rockford	W	5-1	35-25-3-6
<i>5</i> .	0ct. 23	at Rockford	OTL	3-4	3-2-1-0	70.	MARCH 19	OKLAHOMA CITY	L	3-4	35-26-3-6
7.	0CT. 24	MILWAUKEE	W	4-3	4-2-1-0	71.	MARCH 20	OKLAHOMA CITY	W	4-0	36-26-3-6
3.	OCT. 27	OKLAHOMA CITY	L	1-4	4-3-1-0	72.	March 25	at Milwaukee	L	2-4	36-27-3-6
Э.	0CT. 28	TEXAS	L	3-4	4-4-1-0	73.	MARCH 26	HAMILTON	W (SO)	2-1	37-27-3-6
0.	OCT. 30	ROCKFORD	W	3-2	5-4-1-0	74.	MARCH 27	ROCKFORD	Ĺ	2-3	37-28-3-6
1.	Nov. 5	at Lake Erie	W (OT)	6-5	6-4-1-0	75.	March 31	at Houston	W	5-3	38-28-3-6
2.	Nov. 6	at Grand Rapids	Ĺ	2-4	6-5-1-0	76.	April 1	at Texas	OTL	2-3	38-28-4-6
3.	Nov. 7	at Milwaukee	L	1-4	6-6-1-0	77.	APRIL 2	HOUSTON	L	1-6	38-29-4-6
4.	Nov. 10	at Texas	L	2-3	6-7-1-0	78.	April 8	at Peoria	L	2-5	38-30-4-6
5.	Nov. 12	at Oklahoma City	L	2-6	6-8-1-0	79.	APRIL 9	SAN ANTONIO	W	5-3	39-30-4-6
6.	Nov. 14	at San Antonio	L	2-5	6-9-1-0	80.	APRIL 10	ROCKFORD	OTL	4-5	39-30-5-6
7.	Nov. 16	at Texas	L	2-8	6-10-1-0						
8.	Nov. 17	at Houston	L	2-3	6-11-1-0						
9.	NOV. 20	HOUSTON	W	5-2	7-11-1-0						
20.	NOV. 21	LAKE ERIE	W	5-2	8-11-1-0						
21.	NOV. 23	LAKE ERIE	W	6-3	9-11-1-0						
22.	Nov. 26	at Peoria	W (OT)	3-2	10-11-1-0						
23.	NOV. 27	GRAND RAPIDS	L	8-10	10-12-1-0						
24.	NOV. 30	MANITOBA	W (SO)	2-1	11-12-1-0						
25.	Dec. 3	at Lake Erie	L	3-6	11-13-1-0						
26.	Dec. 4	at Hamilton	W	2-1	12-13-1-0						
27.	Dec. 5	at Toronto	W	5-1	13-13-1-0						
28.	DEC. 8	SAN ANTONIO	L	2-5	13-14-1-0						
9.	Dec. 10	at Abbotsford	OTL	3-4	13-14-2-0						
30.	Dec. 11	at Abbotsford	W	5-2	14-14-2-0						
31.	Dec. 15	at Rockford	W	4-2	15-14-2-0						
32.	Dec. 17	at Rockford	L	2-3	15-15-2-0						
33.	DEC. 18	MILWAUKEE	W	5-1	16-15-2-0						
34.	DEC. 21	MILWAUKEE	SOL	2-3	16-15-2-1						
35.	DEC. 27	GRAND RAPIDS	W	6-3	17-15-2-1						
36.	Dec. 28	at Hamilton	W	5-3	18-15-2-1						
37.	Dec. 29	at Toronto	W (SO)	3-2	19-15-2-1						
38.	Dec. 31	at Manitoba	L	1-4	19-16-2-1						
39.	Jan. 1	at Manitoba	W	3-2	20-16-2-1						
40.	JAN. 5	TORONTO	W	9-3	21-16-2-1						
41.	JAN. 8	HAMILTON	L	1-4	21-17-2-1						
42.	JAN. 9	TORONTO	SOL	3-4	21-17-2-2						
43.	JAN. 12	TEXAS	L	2-4	21-18-2-2						
14.	JAN. 14	HOUSTON	SOL	3-4	21-18-2-3						
45.	JAN. 15	ROCKFORD	L	0-1	21-19-2-3						
46.	JAN. 16	SAN ANTONIO	W	5-2	22-19-2-3						
47.	Jan. 21	at Grand Rapids	W	4-1	23-19-2-3						
48.	Jan. 22	at Grand Rapids	W	5-3	24-19-2-3						
19.	JAN. 23	OKLAHOMA CITY	L	1-2	24-20-2-3						
50.	Jan. 26	at Oklahoma City	W (SO)	5-4	25-20-2-3						
51.	Jan. 28	at San Antonio	L	1-4	25-21-2-3						
52.	Jan. 29	at Oklahoma City	L	2-5	25-22-2-3						
53.	FEB. 4	ABBOTSFORD	SOL	3-4	25-22-2-4						
54.	FEB. 5	PEORIA	W	4-2	26-22-2-4						
55.	FEB. 9	GRAND RAPIDS	L	5-7	26-23-2-4						
56.	Feb. 11	at Milwaukee	W	5-2	27-23-2-4						
57.	Feb. 17	at Houston	W	3-1	28-23-2-4						
58.	Feb. 18	at Rockford	W	4-3	29-23-2-4						
59.	FEB. 19	TEXAS	L	2-3	29-24-2-4						
50.	FEB. 23	ROCKFORD	Ŵ	4-3	30-24-2-4						
51.	Feb. 25	at Milwaukee	W	2-1	31-24-2-4						
52.	FEB. 26	PEORIA	Ŵ	5-2	32-24-2-4						
53.	March 1	at Peoria	OTL	5-6	32-24-3-4						
	MARCH 4	MILWAUKEE	L	1-3	32-25-3-4	1					

### REGULAR SEASON • 42-27-4-3

No.	Date	Opponent	Result	Score	Record
1.	0ct. 8	at San Antonio	SOL	2-3	0-0-0-1
2.	Oct. 9	at Houston	L	1-4	0-1-0-1
3.	Oct. 14	at Milwaukee	L	2-4	0-2-0-1
4.	OCT. 15	MILWAUKEE	SOL	2-3	0-2-0-2
5.	OCT. 21	ROCKFORD	W	2-0	1-2-0-2
6.	Oct. 22	at Rockford	W	4-1	2-2-0-2
7.	Oct. 23	at Peoria	L	2-5	2-3-0-2
8.	OCT. 28	MILWAUKEE	L	1-2	2-4-0-2
9.	OCT. 29	TEXAS	W	2-1	3-4-0-2
10.	Nov. 3	at Peoria	L	2-3	3-5-0-2
11.	Nov. 4	at Peoria	W	2-1	4-5-0-2
12.	Nov. 8	at Hamilton	W	4-1	5-5-0-2
13.	Nov. 12	at Milwaukee	W	6-3	6-5-0-2
14.	Nov. 18	at Milwaukee	W	6-3	7-5-0-2
15.	NOV. 19	SAN ANTONIO	L	3-4	7-6-0-2
16.	Nov. 23	at Texas	W	3-2	8-6-0-2
17.	NOV. 26	PEORIA	W	5-3	9-6-0-2
18.	NOV. 27	PEORIA	L	0-4	9-7-0-2
19.	DEC. 2	ABBOTSFORD	SOL	2-3	9-7-0-3
20.	Dec. 3	at Grand Rapids	OTL	4-5	9-7-1-3
21.	DEC. 4	ABBOTSFORD	L	1-3	9-8-1-3
22.	Dec. 9	at Rockford	L	3-6	9-9-1-3
23.	DEC. 10	MILWAUKEE	W	4-2	10-9-1-3
24.	DEC. 11	GRAND RAPIDS	W	3-1	11-9-1-3
25.	Dec. 15	at Charlotte	W	2-1	12-9-1-3
26.	Dec. 16	at Charlotte	L	2-4	12-10-1-3
27.	DEC. 18	TORONTO	W	2-1	13-10-1-3
28.	DEC. 22	ABBOTSFORD	W	5-2	14-10-1-3
29.	Dec. 26	at Peoria	W (OT)	4-3	15-10-1-3
30.	Dec. 28	at Milwaukee	L	2-4	15-11-1-3
31.	DEC. 29	ROCKFORD	W	5-3	16-11-1-3
32.	DEC. 31	CHARLOTTE	L	1-4	16-12-1-3
33.	Jan. 6	at Peoria	W	5-2	17-12-1-3
34.	JAN. 7	LAKE ERIE	W	3-1	18-12-1-3
35.	JAN. 8	CHARLOTTE	W	5-2	19-12-1-3
36.	JAN. 11	ROCKFORD	W	4-2	20-12-1-3
37.	JAN. 13	MILWAUKEE	W	2-1	21-12-1-3
38.	JAN. 14	LAKE ERIE	L	3-5	21-13-1-3
39.	JAN. 18	TEXAS	L	3-4	21-14-1-3
40.	Jan. 20	at Rockford	L	2-3	21-15-1-3
41.	JAN. 21	ROCKFORD	L	2-3	21-16-1-3
42.	Jan. 24	at Abbotsford	W	3-2	22-16-1-3
43.	Jan. 25	at Abbotsford	W	5-0	23-16-1-3
44.	Jan. 27	at Milwaukee	W	2-1	24-16-1-3
45.	FEB. 3	ROCKFORD	W	4-2	25-16-1-3
46.	FEB. 4	PEORIA	L	1-4	25-17-1-3
47.	FEB. 7	HOUSTON	W	2-1	26-17-1-3
48.	Feb. 10	at Rockford	L	1-2	26-18-1-3
49.	Feb. 11	at Rockford	W	6-2	27-18-1-3
50.	FEB. 15	GRAND RAPIDS	W (OT)	4-3	28-18-1-3
51.	FEB. 18	CHARLOTTE	W (SO)	1-0	29-18-1-3
52.	FEB. 19	CHARLOTTE	W	6-3	30-18-1-3
53.	FEB. 24	ROCKFORD	L	2-3	30-19-1-3
54.	FEB. 25	ABBOTSFORD	L	1-4	30-20-1-3
55.	Feb. 26	at Rockford	OTL	0-1	30-20-2-3
56.	FEB. 29	SAN ANTONIO	L	1-2	30-21-2-3
57.	March 3	at Milwaukee	L	0-6	30-22-2-3
58.	MARCH 4	OKLAHOMA CITY	W	4-1	31-22-2-3
59.	MARCH 7	MILWAUKEE	W	5-2	32-22-2-3
60.	March 10	at Charlotte	W	3-1	33-22-2-3

		1			·/
No.	Date	Opponent	Result	Score	Record
61.	March 11	at Charlotte	L	0-4	33-23-2-3
62.	MARCH 14	PEORIA	L	1-3	33-24-2-3
63.	March 17	at Lake Erie	W	1-0	34-24-2-3
64.	March 18	at Toronto	W	3-2	35-24-2-3
65.	March 22	at Lake Erie	W	3-2	36-25-2-3
66.	MARCH 24	HAMILTON	L	2-3	36-25-2-3
67.	MARCH 25	HOUSTON	W	4-1	37-25-2-3
68.	March 29	at Abbotsford	W (SO)	5-4	38-25-2-3
69.	March 30	at Abbotsford	OTL	3-4	38-25-3-3
70.	April 4	at San Antonio	L	1-2	38-26-3-3
71.	April 6	at Houston	W	4-2	39-26-3-3
72.	April 7	at Oklahoma City	W	3-0	40-26-3-3
73.	April 10	at Texas	L	2-5	40-27-3-3
74.	April 13	at Grand Rapids	W	7-5	41-27-3-3
75.	APRIL 14	MILWAUKEE	OTL	1-2	41-27-4-3
76.	APRIL 15	PEORIA	W	4-2	42-27-4-3

### / POSTSEASON • 2-3

### WESTERN CONFERENCE QUARTERFINAL

No.	Date	Opponent	Result	Score	Record
1.	April 19	at San Antonio	OTL	4-5	0-1
2.	April 21	at San Antonio	L	3-4	0-2
3.	APRIL 24	SAN ANTONIO	W	3-2	1-2
4.	APRIL 25	SAN ANTONIO	W	3-1	2-2
5.	APRIL 27	SAN ANTONIO	L (20T)	2-3	2-3

REG	ULAR SEA	SON • 37-30-5	-4								
No.	Date	Opponent	Result	Score	Record	No.	Date	Opponent	Result	Score	Record
1.	OCT. 13	ROCKFORD	W (SO)	1-0	1-0-0-0	65.	MARCH 30	MILWAUKEE	L	3-4	32-24-5-4
2.	OCT. 14	ROCKFORD	W	5-3	2-0-0-0	66.	April 2	at San Antonio	W	6-3	33-24-5-4
3.	OCT. 17	PEORIA	W (OT)	2-1	3-0-0-0	67.	April 5	at Houston	L	2-5	33-25-5-4
4.	Oct. 19	at Abbotsford	W (SO)	3-2	4-0-0-0	68.	April 6	at Oklahoma City	W	3-0	33-25-5-4
5.	0ct. 20	at Abbotsford	L	1-4	4-1-0-0	69.	April 7	at Oklahoma City	L	2-5	34-26-5-4
6.	0ct. 26	at Peoria	L	1-4	4-2-0-0	70.	April 10	at Grand Rapids	W	3-2	35-26-5-4
7.	OCT. 27	SAN ANTONIO	W	6-5	5-2-0-0	71.	April 12	at Rockford	L	3-7	35-27-5-4
8.	OCT. 28	GRAND RAPIDS	OTL	2-3	5-2-1-0	72.	APRIL 13	CHARLOTTE	W (SO)	2-1	36-27-5-4
9.	Nov. 2	at Rockford	W	6-3	6-2-1-0	73.	April 16	at Milwaukee	L	2-3	36-28-5-4
10.	Nov. 4	at Charlotte	L	1-4	6-3-1-0	74.	April 19	at Lake Erie	W	5-2	37-28-5-4
11.	Nov. 6	at Charlotte	W	2-1	7-3-1-0	75.	APRIL 20	MILWAUKEE	L	0-2	37-29-5-4
12.	Nov. 9	at Milwaukee	L	4-7	7-4-1-0	76.	APRIL 21	GRAND RAPIDS	L	1-3	37-30-5-4
13.	Nov. 16	at Peoria	OTL	2-3	7-4-2-0						
14.	NOV. 17	PEORIA	L	2-3	7-5-2-0						
15.	NOV. 20	MILWAUKEE	W	5-3	8-5-2-0						
16.	Nov. 23	at Grand Rapids	L	3-4	8-6-2-0						
17.	NOV. 24	MILWAUKEE	SOL	3-4	8-6-2-1						
18.	NOV. 28	ROCKFORD	L	2-4	8-7-2-1						
19.	Nov. 30	at Milwaukee	L	2-3	8-8-2-1						
20.	DEC. 1	PEORIA	W	3-1	9-8-2-1						
21.	DEC. 7	GRAND RAPIDS	L	0-3	9-9-2-1						
22.	Dec. 8	at Rockford	W	2-1	10-9-2-1						
23.	DEC. 13	HAMILTON	W	4-3	11-9-2-1						
24.	Dec. 15	at Lake Erie	W	3-2	12-9-2-1						
25.	DEC. 19	ABBOTSFORD	W	1-0	13-9-2-1						
26.	Dec. 22	at Grand Rapids	OTL	1-2	13-9-3-1						
27.	Dec. 27	at Rockford	L	2-3	13-10-3-1						
28.	DEC. 29	ABBOTSFORD	L	2-3	13-11-3-1						
29.	DEC. 30	ABBOTSFORD	W	3-2	14-11-3-1						
30	Jan. 3	at Milwaukee	L	3-4	14-12-3-1						
31.	JAN. 5	GRAND RAPIDS	SOL	3-4	14-12-3-2						
32.	JAN. 6	OKLAHOMA CITY	W	6-3	15-12-3-2						
33.	Jan. 11	at Abbotsford	W	3-1	15-12-3-2						
34.	Jan. 12	at Abbotsford	W	1-0	17-12-3-2						
35.	JAN. 16	TEXAS	W	4-1	18-12-3-2						
36.	JAN. 18	TEXAS	L	4-6	18-3-3-2						
37.	JAN. 19	HOUSTON	W	3-1	19-13-3-2						
38.	Jan. 23	at Peoria	L	0-2	19-14-3-2						
39.	Jan. 25	at Rockford	W	2-1	20-14-3-2						
40.	Feb. 1	at Milwaukee	W	5-2	21-14-3-2						
41.	FEB. 2	PEORIA	L	3-5	21-15-3-2						
42.	FEB. 5	PEORIA	W (OT)	4-3	22-15-3-2						
43.	Feb. 8	at Hamilton	Ŵ	3-0	23-15-3-2						
44.	Feb. 9	at Toronto	L	2-4	23-16-3-2						
45.	FEB. 14	CHARLOTTE	OTL	3-4	23-16-4-2						
46.	FEB. 16	LAKE ERIE	W	3-1	24-16-4-2						
47.	FEB. 17	SAN ANTONIO	SOL	4-5	24-16-4-3						
48.	FEB. 20	ABBOTSFORD	W (SO)	4-3	25-16-4-3						
49.	Feb. 23	at Peoria	W (00)	3-0	26-16-4-3						
50.	FEB. 24	ROCKFORD	Ľ	1-2	26-17-4-3						
51.	March 1	at Texas	Ŵ	2-0	27-17-4-3						
52.	March 2	at San Antonio	Ľ	1-2	27-18-4-3						
53.	March 5	at Texas	Ŵ	4-3	28-18-4-3						
53. 54.	March 8	at Milwaukee	Ľ	3-4	28-19-4-3						
55.	MARCH 9	MILWAUKEE	SOL	2-3	28-19-4-4						
55. 56.	MARCH 10	ROCKFORD	W	3-2	29-19-4-4						
56. 57.	March 10 March 13	at Grand Rapids	OTL	3-2 2-3	29-19-4-4						
57. 58.			L	2-3 3-4	29-19-5-4						
	March 15	at Rockford									
59.	MARCH 17	ROCKFORD	L	1-2	29-21-5-4						
60.	MARCH 22	TORONTO at Descio	W (SO)	4-3	30-21-5-4						
61.	March 23	at Peoria	L	0-3	30-22-5-4						
62.	MARCH 24	MILWAUKEE	L	1-4	30-23-5-4						
63.	MARCH 27	OKLAHOMA CITY	W (SO)	3-2	31-23-5-4						
64.	MARCH 29	LAKE ERIE	W	5-2	32-23-5-4						

### REGULAR SEASON • 45-21-5-5

		50N 45 ET 5 .			
No.	Date	Opponent	Result	Score	Record
1.	0ct. 4	at San Antonio	W	2-1	1-0-0-0
2.	0ct. 5	at Texas	L	1-4	1-1-0-0
3.	OCT. 12	SAN ANTONIO	W	3-1	2-1-0-0
4.	OCT. 13	SAN ANTONIO	L	2-4	2-2-0-0
5.	OCT. 18	ROCKFORD	L	3-5	2-3-0-0
6.	Oct. 19	at Milwaukee	W (OT)	3-2	3-3-0-0
7.	0ct. 24	at Iowa	SOL	4-5	3-3-0-1
8.	0CT. 26	GRAND RAPIDS	L	2-3	3-4-0-1
9.	OCT. 27	CHARLOTTE	L	0-5	3-5-0-1
10.	Nov. 1	at Oklahoma Citv	W	6-0	4-5-0-1
11.	Nov. 2	at Oklahoma City	L	2-4	4-6-0-1
12.	Nov. 7	at Charlotte	Ŵ	2-1	5-6-0-1
13.	Nov. 9	at Charlotte	Ŵ	2-1	6-6-0-1
14.	Nov. 13	at Iowa	Ŵ	3-1	7-6-0-1
15.	Nov. 15	at Milwaukee	Ŵ	4-3	8-6-0-1
16.	NOV. 16	GRAND RAPIDS	w	4-3	9-6-0-1
17.	Nov. 22	at Milwaukee	SOL	2-3	9-6-0-2
18.	NOV. 22 NOV. 23	GRAND RAPIDS	L	1-2	9-7-0-2
10. 19.	NOV. 23 NOV. 27	IOWA	L	1-2	9-1-0-2
			Ŵ	7-1	
20.	NOV. 29	ROCKFORD			10-8-0-2
21.	Nov. 30	at Rockford	L	3-4	10-9-0-2
22.	DEC. 7	OKLAHOMA CITY	L	2-5	10-10-0-2
23.	DEC. 8	OKLAHOMA CITY	W (SO)	5-4	11-10-0-2
24.	Dec. 11	at Grand Rapids	W	4-2	12-10-0-2
25.	Dec. 13	at Texas	L	1-2	12-11-0-2
26.	Dec. 14	at San Antonio	L	3-4	12-12-0-2
27.	DEC. 18	HAMILTON	W	5-2	13-12-0-2
28.	DEC. 21	GRAND RAPIDS	W	3-2	14-12-0-2
29.	DEC. 22	MILWAUKEE	W (OT)	2-1	15-12-0-2
30.	Dec. 27	at Lake Erie	W	4-0	16-12-0-2
31.	Dec. 28	at Lake Erie	OTL	4-5	16-12-1-2
32.	DEC. 29	CHARLOTTE	W	4-3	17-12-1-2
33.	Jan. 3	at Grand Rapids	L	1-3	17-13-1-2
34.	JAN. 4	IOWA	W (SO)	4-3	18-13-1-2
35.	JAN. 5	ROCKFORD	W (SO)	4-3	19-13-1-2
36.	Jan. 11	at Milwaukee	W	2-1	20-13-1-2
37.	Jan. 15	at Grand Rapids	L	1-3	20-14-1-2
38.	JAN. 17	TORONTO	OTL	2-3	20-14-2-2
39.	JAN. 18	ROCKFORD	W	2-1	21-14-2-2
40.	Jan. 21	at Utica	L	1-2	21-15-2-2
41.	Jan. 25	at Toronto	W	2-1	22-15-2-2
42.	Jan. 26	at Hamilton	W	4-1	23-15-2-2
43.	Jan. 29	at Rochester	Ĺ	1-4	23-16-2-2
44	Jan. 31	at Grand Rapids	Ŵ	6-2	24-16-2-2
45.	FEB. 1	IOWA	W (OT)	3-2	25-16-2-2
46.	FEB. 4	UTICA	W	4-2	26-16-2-2
47.	Feb. 7	at Iowa	OTL	3-4	26-16-3-2
48.	Feb. 9	at Milwaukee	W (SO)	4-3	27-16-3-2
49.	Feb. 14	at Rockford	W (SO)	5-4	28-16-3-2
<del>5</del> 0.	FEB. 15	MILWAUKEE	OTL	2-3	28-16-4-2
50. 51.	FEB. 16	MILWAUKEE	W	3-2	29-16-4-2
52.	Feb. 21	at Rockford	L L	1-2	29-10-4-2
52.	FEB. 22	ABBOTSFORD	Ŵ	5-3	30-17-4-2
			W		
54.	FEB. 23	ABBOTSFORD	w	2-0	31-17-4-2
55.	FEB. 28	ROCHESTER		6-2	32-17-4-2
56.	MARCH 2	IOWA	W	4-0	33-17-4-2
57.	March 5	at Grand Rapids	L	2-4	33-18-4-2
58.	March 8	at Abbotsford	W	7-2	34-18-4-2
59.	March 9	at Abbotsford	W	4-1	35-18-4-2
60.	MARCH 15	TEXAS	L	0-3	35-19-4-2

					/
No.	Date	Opponent	Result	Score	Record
61.	MARCH 16	TEXAS	OTL	2-3	35-19-5-2
62.	MARCH 21	ROCKFORD	W	6-0	36-19-5-2
63.	March 22	at Rockford	SOL	1-2	36-19-5-3
64.	MARCH 23	GRAND RAPIDS	W	6-2	37-19-5-3
65.	MARCH 26	LAKE ERIE	W (SO)	6-5	38-19-5-3
66.	MARCH 29	LAKE ERIE	W (SO)	5-4	39-19-5-3
67.	March 30	at Rockford	L	3-6	39-20-5-3
68.	APRIL 1	MILWAUKEE	SOL	0-1	39-20-5-4
69.	APRIL 5	MILWAUKEE	W	4-1	40-20-5-4
70.	APRIL 6	IOWA	SOL	3-4	40-20-5-5
71.	April 11	at Iowa	W	4-1	41-20-5-5
72.	April 12	at Milwaukee	L	1-4	41-21-5-5
73.	APRIL 13	ROCKFORD	W	4-2	42-21-5-5
74.	April 16	at Iowa	W (SO)	4-3	43-21-5-5
75.	April 18	at Rockford	W	5-3	44-21-5-5
76.	APRIL 19	MILWAUKEE	W	6-0	45-21-5-5

### **POSTSEASON • 3-6**

### WESTERN CONFERENCE QUARTERFINAL

No.	Date	Opponent	Result	Score	Record
1.	April 25	at Rochester	W (OT)	4-3	1-0
2.	April 26	at Rochester	L	2-3	1-1
3.	MAY 1	ROCHESTER	W	4-0	2-1
4.	MAY 2	ROCHESTER	L	2-7	2-2
5.	MAY 4	ROCHESTER	W	4-2	3-2

#### WESTERN CONFERENCE SEMIFINAL

No.	Date	Opponent	Result	Score	Record
1.	MAY 9	TORONTO	L	2-5	3-3
2.	MAY 10	TORONTO	L	2-4	3-4
3.	May 14	at Toronto	OTL	3-4	3-5
4.	May 16	at Toronto	L	0-4	3-6

REGUL	AR SE	ASON	• 40-29	)-6-1
-------	-------	------	---------	-------

No.	Date	Opponent	Result	Score	Record
1.	OCT. 11	CHARLOTTE	W	2-1	1-0-0-0
2.	OCT. 12	CHARLOTTE	OTL	1-2	1-0-1-0
3.	OCT. 17	LAKE ERIE	W	4-0	2-0-1-0
4.	OCT. 18	LAKE ERIE	W	7-2	3-0-1-0
5.	OCT. 24	MILWAUKEE	OTL	2-3	3-0-2-0
6.	0ct. 25	at Rockford	L	3-4	3-1-2-0
7.	Oct. 31	at Grand Rapids	W (OT)	6-5	4-1-2-0
8.	NOV. 1	MILWAUKEE	W	5-1	5-1-2-0
9.	Nov. 2	at Milwaukee	L	1-4	5-2-2-0
10.	Nov. 5	at Grand Rapids	W	3-1	6-2-2-0
11.	Nov. 8	at Iowa	W	4-2	7-2-2-0
12.	Nov. 9	at Iowa	W	5-1	8-2-2-0
13.	Nov. 12	at Utica	W	3-0	9-2-2-0
14.	Nov. 14	at Utica	L	3-4	9-3-2-0
15.	Nov. 15	at Rochester	W	7-4	10-3-2-0
16.	Nov. 18	at Adirondack	L	0-3	10-4-2-0
17.	Nov. 21	at Milwaukee	OTL	2-3	10-4-3-0
18.	NOV. 22	IOWA	W	3-2	11-4-3-0
19.	NOV. 23	ROCKFORD	L OTL	0-3	11-5-3-0
20.	Nov. 26	at Milwaukee		1-4	11-6-3-0
21.	Nov. 28	at Rockford	W (OT)	4-3	12-6-3-0
22.	NOV. 29	ROCKFORD	W	2-1	13-6-3-0
23. 24.	Dec. 3	at Lake Erie	L	2-3 1-2	13-7-3-0
24. 25.	Dec. 5	at Lake Erie	L	1-2	13-8-3-0 13-9-3-0
25. 26.	Dec. 7 Dec. 9	at San Antonio	W	6-2	13-9-3-0
26. 27.	DEC. 9 DEC. 17	at San Antonio ADIRONDACK	W L	0-2 1-4	14-9-3-0
21.	DEC. 17 DEC. 20	IOWA	L	1-4	14-10-3-0
20. 29.	Dec. 20 Dec. 21	at Iowa	Ŵ	1-5 5-1	15-11-3-0
30.	DEC. 22	GRAND RAPIDS	w	5-3	16-11-3-0
31.	Dec. 26	at Milwaukee	w	6-2	17-11-3-0
32.	Dec. 28	at Rockford	Ľ	2-4	17-12-3-0
33.	DEC. 30	GRAND RAPIDS	OTL	1-2	17-12-4-0
34.	JAN. 2	HAMILTON	W (OT)	3-2	18-12-4-0
35.	JAN. 3	ROCKFORD	L (0.)	0-3	18-13-4-0
36.	Jan. 10	at Grand Rapids	Ĺ	1-5	18-14-4-0
37.	Jan. 13	at Iowa	Ŵ	3-0	19-14-4-0
38.	JAN. 16	LAKE ERIE	L	1-5	19-15-4-0
39.	JAN. 17	ROCKFORD	SOL	2-3	19-15-4-1
40.	Jan. 19	at Rockford	W	4-1	20-15-4-1
41.	Jan. 21	at Grand Rapids	W	4-2	21-15-4-1
42.	Jan. 23	at Texas	L	2-3	21-16-4-1
43.	Jan. 24	at Texas	L	4-5	21-17-4-1
44.	Jan. 30	at Rockford	OTL	2-3	21-17-5-1
45.	JAN. 31	ROCKFORD	W	4-1	22-17-5-1
46.	FEB. 3	ROCHESTER	L	2-3	22-18-5-1
47.	Feb. 6	at Charlotte	W	4-1	23-18-5-1
48.	Feb. 7	at Charlotte	W	4-1	24-18-5-1
49.	FEB. 11	MILWAUKEE	W (OT)	3-2	25-18-5-1
50.	FEB. 13	OKLAHOMA CITY	W	1-0	26-18-5-1
51.	FEB. 15	GRAND RAPIDS	L	1-5	26-19-5-1
52.	FEB. 21	SAN ANTONIO	W (SO)	3-2	27-19-5-1
53.	FEB. 22	SAN ANTONIO	L	2-5	27-20-5-1
54.	FEB. 28	GRAND RAPIDS	L	0-5	27-21-5-1
55.	MARCH 1	MILWAUKEE	W	4-1	28-21-5-1
56.	March 6	at Lake Erie	OTL	3-4	28-21-6-1
57.	March 8	at Lake Erie	L	0-1	28-22-6-1
58.	MARCH 11	UTICA	W (OT)	2-1	29-22-6-1
59. 60.	MARCH 14 MARCH 15	UTICA ROCKFORD	L	0-4 3-4	29-23-6-1
00.	MARCH 13	NUCKFURD	L	3-4	29-24-6-1

No.	Date	Opponent	Result	Score	Record
61.	MARCH 19	TEXAS	L	0-3	29-25-6-1
62.	March 21	at Oklahoma City	W (OT)	2-1	30-25-6-1
63.	March 22	at Oklahoma City	W	4-1	31-25-6-1
64.	March 27	at Milwaukee	W	8-4	32-25-6-1
65.	MARCH 28	MILWAUKEE	W (OT)	3-2	33-25-6-1
66.	MARCH 29	IOWA	W	3-2	34-25-6-1
67.	April 1	at Toronto	W	2-1	35-25-6-1
68.	April 2	at Hamilton	W	4-2	36-25-6-1
69.	APRIL 4	TEXAS	L	2-6	36-26-6-1
70.	APRIL 7	LAKE ERIE	W	7-3	37-26-6-1
71.	April 10	at Milwaukee	W	4-1	38-26-6-1
72.	APRIL 11	OKLAHOMA CITY	L	0-5	38-27-6-1
73.	APRIL 12	IOWA	W	1-0	39-27-6-1
74.	April 17	at Rockford	L	3-4	39-28-6-1
75.	APRIL 18	MILWAUKEE	W (SO)	4-3	40-28-6-1
76.	APRIL 19	TORONTO	L	2-5	40-29-6-1

### POSTSEASON • 2-3

#### WESTERN CONFERENCE QUARTERFINAL

	<b>No.</b> 1. 2. 3. 4.	<b>Date</b> APRIL 22 APRIL 24 April 29 May 1	<b>Opponent</b> UTICA UTICA at Utica at Utica	Result L (20T) W OTL W (0T)	<b>Score</b> 2-3 2-1 1-2 4-3	<b>Record</b> 0-1 1-1 1-2 2-2	
	4. 5.	May 1 May 2	at Utica at Utica	W (OT)	4-3 2-4	2-2 2-3	
I	э.	Mdy Z	dl Uliud	L	2-4	2-3	

No.	Date	Opponent	Result	Score	Record	No.	Date	Opponent	Result	Score	Recor
	OCT. 10	MILWAUKEE	W	5-1	1-0-0-0	61.	MARCH 12	MILWAUKEE	W	4-2	26-27-5-
2.	OCT. 16	TEXAS	L	3-7	1-1-0-0	62.	MARCH 13	GRAND RAPIDS	L	0-4	26-28-5-
3.	OCT. 17	CHARLOTTE	W	9-5	2-1-0-0	63.	MARCH 18	ROCKFORD	W	4-1	27-28-5-
1.	OCT. 23	at Rockford	SOL	3-4	2-1-0-1	64.	March 19	at Rockford	W (OT)	4-3	28-28-5-
5.	OCT. 25	CHARLOTTE	W	3-0	3-1-0-1	65.	MARCH 20	MILWAUKEE	L	1-2	28-29-5-
5.	OCT. 30	MANITOBA	W	3-1	4-1-0-1	66.	MARCH 23	CHARLOTTE	L	3-7	28-30-5-
7.	NOV. 1	MANITOBA	W	2-0	5-1-0-1	67.	March 25	at Iowa	Ŵ	3-2	29-30-5
3.	Nov. 6	at San Antonio	W (OT)	4-3	6-1-0-1	68.	March 26	at Iowa	Ŵ	2-1	30-30-5-
9.	Nov. 8	at San Antonio	W (OT)	4-3	7-1-0-1	69.	MARCH 30	ROCKFORD	Ľ	0-1	30-31-5
0.	Nov. 12	at Manitoba	W	5-3	8-1-0-1	70.	APRIL 1	LAKE ERIE	Ĺ	3-4	30-32-5
1.	Nov. 13	at Manitoba	OTL	2-3	8-1-1-1	71.	APRIL 2	LAKE ERIE	Ĺ	1-4	30-33-5
2.	Nov. 18	at Milwaukee	L	3-5	8-2-1-1	72.	April 8	at Grand Rapids	Ĺ	3-4	30-34-5
3.	NOV. 21	GRAND RAPIDS	L	1-2	8-3-1-1	73.	APRIL 9	GRAND RAPIDS	Ŵ	4-3	31-34-5-
3. 4.	NOV. 22	IOWA	Ŵ	2-1	9-3-1-1	74.	April 12	at Milwaukee	Ľ	1-3	31-35-5-
 5.	Nov. 27	at Rockford	Ľ	1-3	9-4-1-1	75.	April 15	at lowa	W (SO)	3-2	32-35-5-
5. 6.	NOV. 28	SAN ANTONIO	L	1-4	9-5-1-1	76.	APRIL 16	IOWA	W (30)	4-2	33-35-5-
0. 7.	NOV. 20	SAN ANTONIO	L	1-3	9-6-1-1	10.	AFRIE IO	IUWA	11	42	JJ JJ J
8.	DEC. 2	MANITOBA	Ŵ	8-2	10-6-1-1						
o. 9.	DEC. 2 Dec. 4	at Grand Rapids	L	1-3	10-8-1-1						
э. 20.	DEC. 5	MILWAUKEE	SOL	2-3	10-7-1-2						
20. 21.	DEC. 5 Dec. 8	at Iowa	W	2-3 5-3	11-7-1-2						
21. 22.	Dec. 8 Dec. 11	at Lake Erie	vv L	5-3 3-4	11-7-1-2						
22. 23.				3-4 1-2							
23. 24.	Dec. 12	at Lake Erie at Milwaukee	L	1-2	11-9-1-2						
	Dec. 15				11-10-1-2						
25.	DEC. 17	TEXAS	W (SO)	4-3	12-10-1-2						
26.	DEC. 19	ROCKFORD	W (OT)	4-3	13-10-1-2						
27.	DEC. 21	MANITOBA	W	4-1	14-10-1-2						
28.	DEC. 26	IOWA	L	1-2	14-11-1-2						
29.	Dec. 28	at Milkwaukee	L	1-4	14-12-1-2						
30.	Dec. 30	at Rockford	L	2-5	14-13-1-2						
31.	JAN. 2	ROCKFORD	W	2-0	15-13-1-2						
32.	JAN. 3	LAKE ERIE	W	5-2	16-13-1-2						
33.	Jan. 8	at Texas	L	1-3	16-14-1-2						
34.	Jan. 9	at Texas	L	2-5	16-15-1-2						
35.	Jan. 12	at Rockford	L	2-5	16-16-1-2						
36.	JAN. 15	IOWA	W	3-0	17-16-1-2						
37.	JAN. 16	LAKE ERIE	L	2-4	17-17-1-2						
38.	Jan. 17	at Grand Rapids	W (OT)	4-3	18-17-1-2						
39.	Jan. 22	at Charlotte	W (SO)	4-3	19-17-1-2						
40.	Jan. 23	at Charlotte	L	5-6	19-18-1-2						
41.	Jan. 26	at Iowa	W (OT)	4-3	20-18-1-2						
42.	Jan. 29	at Rockford	L	0-6	20-19-1-2						
43.	JAN. 30	ROCKFORD	W (OT)	3-2	21-19-1-2						
14.	Feb. 5	at Iowa	W	2-1	22-19-1-2						
45.	FEB. 6	IOWA	L	1-5	22-20-1-2						
16.	Feb. 9	at Lake Erie	0TL	2-3	22-20-2-2						
47.	Feb. 11	at Lake Erie	L	0-5	22-21-2-2						
48.	Feb. 13	at Manitoba	W (OT)	3-2	23-21-2-2						
19.	Feb. 14	at Manitoba	L	2-5	23-22-2-2						
50.	FEB. 18	IOWA	OTL	2-3	23-22-3-2						
51.	FEB. 20	ROCKFORD	L	2-4	23-23-3-2						
52.	FEB. 21	CHARLOTTE	W (SO)	3-2	24-23-3-2						
53.	FEB. 23	GRAND RAPIDS	L	0-5	24-24-3-2						
54.	Feb. 26	at Milwaukee	L	1-4	24-25-3-2						
55.	FEB. 27	MILWAUKEE	Ŵ	2-1	25-25-3-2						
56.	Feb. 28	at Grand Rapids	OTL	3-4	25-25-4-2						
50. 57.	March 5	at Milwaukee	OTL	0-1	25-25-5-2						
58.	MARCH 6	MILWAUKEE	L	2-5	25-26-5-2						
50. 59.	March 8	at Charlotte	SOL	2-3		1					
					25-26-5-3						

REGUL/	AR SEA	SON •	44-19	<del>)</del> -8-5
--------	--------	-------	-------	-------------------

		<b>•</b> •		•				<b>•</b> • •			
No		Opponent	Result	Score	Record	No.	Date	Opponent	Result	Score	Record
1.	Oct. 14	at Grand Rapids	L	1-3	0-1-0-0	70.	APRIL 1	CLEVELAND	L	2-5	39-19-7-5
2.	OCT. 15	GRAND RAPIDS	L	2-4	0-2-0-0	71.	APRIL 2	CHARLOTTE	W (OT)	5-3	40-19-7-5
3.	OCT. 19	MILWAUKEE	L	1-2	0-3-0-0	72.	APRIL 8	IOWA	W (OT)	4-3	41-19-7-5
4. 5.	Oct. 22	at San Antonio	W	4-2	1-3-0-0	73.	APRIL 9	ROCKFORD	W	3-1	42-19-7-5
	Oct. 23	at San Antonio	W	2-1	2-3-0-0	74.	April 13	at Iowa		2-1	43-19-7-5
6.	Oct. 28	at Rockford	L	2-3	2-4-0-0	75.	April 14	at Iowa	OTL	2-3	43-19-8-5
7.	OCT. 29	ROCKFORD	W	7-3	3-4-0-0	76.	APRIL 15	CHARLOTTE	W (OT)	4-3	44-19-8-5
8.	OCT. 30	CLEVELAND	W	4-2	4-4-0-0						
9. 10.	Nov. 4	at Milwaukee	SOL	2-3 4-2	4-4-0-1 5-4-0-1						
	Nov. 5	at Grand Rapids	W OTL	4=2 4-5			OSTSEAS	ON . 4-6			
11.	Nov. 9	at Milwaukee			5-4-1-1	/ <b>r</b>	USISEAS	UN • 4-0			/
12. 13.	Nov. 11 Nov. 12	at Cleveland at Cleveland	L	1-2 2-4	5-5-1-1 5-6-1-1	CENT		N SEMIFINAL			
13.	Nov. 12 Nov. 18	at lowa	L	2-4	5-7-1-1	CENT	KAL DIVISU	N SEMIFINAL			
14.	NOV. 10 NOV. 19	IOWA	Ŵ	5-0	6-7-1-1	No.	Date	Opponent	Result	Score	Record
15.	Nov. 19	at Charlotte	Ľ	3-4	6-8-1-1	1.	April 20	at Charlotte	L	0-4	0-1
10.	Nov. 22 Nov. 23	at Charlotte	Ŵ	4-2	7-8-1-1	2.	April 20	at Charlotte	Ŵ	3-2	1-1
18.	NOV. 25	ROCKFORD	w	3-2	8-8-1-1	3.	APRIL 23	CHARLOTTE	OTL	3-4	1-2
10.	NOV. 20	MANITOBA	Ľ	1-2	8-9-1-1	4.	APRIL 25	CHARLOTTE	W	5-1	2-2
20.		TEXAS	Ŵ	4-3	9-9-1-1	5.	APRIL 26	CHARLOTTE	w	3-2	3-2
21.	Dec. 2	at Rockford	w	4-1	10-9-1-1	<sup>J.</sup>		UNALEUTTE		52	52
22.		IOWA	w	4-2	11-9-1-1	CENT	RAL DIVISIO	N FINAI			
23.		at Grand Rapids	OTL	5-6	11-9-2-1		INAL DIVISIO				
24.	Dec. 10	at Milwaukee	W	5-2	12-9-2-1	No.	Date	Opponent	Result	Score	Record
25.		GRAND RAPIDS	w	4-1	13-9-2-1	6.	MAY 3	GRAND RAPIDS	L	1-4	3-3
26.		GRAND RAPIDS	L	1-7	13-10-2-1	7.	MAY 5	GRAND RAPIDS	Ŵ	7-3	4-3
27.	DEC. 17	CLEVELAND	OTL	1-2	13-10-3-1	8.	May 6	at Grand Rapids	Ľ	2-4	4-4
28.	DEC. 18	ROCKFORD	SOL	3-4	13-10-3-2	9.	May 8	at Grand Rapids	Ĺ	3-6	4-5
29.	Dec. 21	at Rockford	L	2-6	13-11-3-2	10.	MAY 13	GRAND RAPIDS	Ĺ	2-5	4-6
30.		MILWAUKEE	W	8-4	14-11-3-2						
31.	Dec. 26	at Milwaukee	W	5-2	15-11-3-2						
32.	Dec. 28	at Rockford	W	6-2	16-11-3-2						
33.	DEC. 30	MILWAUKEE	W (SO)	4-3	17-11-3-2						
34.	Dec. 31	at Iowa	W	5-2	18-11-3-2						
35.	JAN. 3	CHARLOTTE	W	4-2	19-11-3-2						
36.	JAN. 6	ROCKFORD	W	7-2	20-11-3-2						
37.	JAN. 7	CHARLOTTE	W	5-2	21-11-3-2						
38.	Jan. 8	at Rockford	L	3-6	21-12-3-2						
39.	JAN. 11	MILWAUKEE	W	2-1	22-12-3-2						
40	Jan. 13	at Manitoba	W	4-2	23-12-3-2						
41.	Jan. 15	at Manitoba	L	1-4	23-13-3-2						
42.		at Grand Rapids	L	2-3	23-14-3-2						
43.		MILWAUKEE	L	0-1	23-15-3-2						
44		MILWAUKEE	W	5-1	24-15-3-2						
45.		at Cleveland	W	4-2	25-15-3-2						
46		at Cleveland	SOL	2-3	25-15-3-3						
47.		GRAND RAPIDS	L	2-5	25-16-3-3						
48 49		ROCKFORD	W (OT)	3-2 2-1	26-16-3-3						
49.		at Rockford SAN ANTONIO	W (OT) W	7-3	27-16-3-3 28-16-3-3						
51.	Feb. 11	at Milwaukee	Ľ	3-4	28-17-3-3						
52.		SAN ANTONIO	Ŵ	3-4	29-17-3-3						
53.	Feb. 17	at Texas	OTL	3-4	29-17-4-3						
54		at Texas	W	4-1	30-17-4-3						
55.		CLEVELAND	w	4-2	31-17-4-3						
56		IOWA	w	4-1	32-17-4-3						
57.	FEB. 26	IOWA	W (OT)	4-3	33-17-4-3						
58		CLEVELAND	W (01)	7-3	34-17-4-3						
59.	MARCH 5	MANITOBA	w	5-4	35-17-4-3						
60		CLEVELAND	OTL	2-3	35-17-5-3						
61.	March 11	at Milwaukee	W	4-0	36-17-5-3						
62.		TEXAS	W (SO)	1-0	37-17-5-3						
63.		at Grand Rapids	OTL	4-5	37-17-6-3						
64		GRAND RAPIDS	OTL	2-3	37-17-7-3						
65.		at Cleveland	L	1-4	37-18-7-3						
66		at Cleveland	SOL	1-2	37-18-7-4						
67.	March 25	at Charlotte	SOL	2-3	37-18-7-5						
68		at Charlotte	W	3-1	38-18-7-5						
69.	March 31	at Iowa	W	4-0	39-18-7-5	1					

RE	GULAR SE	ASON • 42-23-7	7-4			
No.	Date	Opponent	Result	Score	Record	L i
1.	0ct. 6	at Texas	L	5-6	0-1-0-0	
2.	0ct. 7	at Texas	OTL	5-6	0-1-1-0	
3.	OCT. 14	ONTARIO	W	5-2	1-1-1-0	
4. 5.	OCT. 21	TUCSON TUCSON	L W (OT)	3-4 2-1	1-2-1-0 2-2-1-0	
5. 6.	OCT. 22 OCT. 25	MANITOBA	W (01)	1-3	2-2-1-0	
o. 7.	0c1.25 0ct.27	at Grand Rapids	L	3-5	2-3-1-0	1
8.	OCT. 28	MILWAUKEE	Ŵ	2-1	3-4-1-0	
9.	Nov. 3	at Grand Rapids	w	2-0	4-4-1-0	
10.	Nov. 8	at Milwaukee	L	0-3	4-5-1-0	
11.	NOV. 11	SAN ANTONIO	L	1-2	4-6-1-0	
12.	NOV. 12	MILWAUKEE	L	2-3	4-7-1-0	1
13.	Nov. 15	at Manitoba	L	2-3	4-8-1-0	1
14.	Nov. 17	at Manitoba	L	4-6	4-9-1-0	
15.	Nov. 19	at Rockford	SOL	3-4	4-9-1-1	
16.	NOV. 21	TEXAS	OTL	1-2	4-9-2-1	
17.	Nov. 24	at Milwaukee	OTL	2-3	4-9-3-1	
18. 19.	NOV. 25 NOV. 26	ROCKFORD IOWA	W	4-3 4-6	5-9-3-1 5-10-3-1	·
20.	Dec. 1	at Rockford	OTL	4-0 3-4	5-10-5-1	
21.	DEC. 2	GRAND RAPIDS	L	2-5	5-11-4-1	
22.	DEC. 6	SAN DIEGO	Ŵ	3-1	6-11-4-1	
23.	Dec. 8	at Cleveland	Ľ	2-3	6-12-4-1	
24.	Dec. 9	at Cleveland	Ŵ	3-0	7-12-4-1	
25.	Dec. 12	at Rockford	W	2-1	8-12-4-1	
26.	Dec. 15	at Grand Rapids	W	6-3	9-12-4-1	
27.	DEC. 16	IOWA	W	6-3	10-12-4-1	
28.	DEC. 17	MILWAUKEE	W	4-2	11-12-4-1	
29.	DEC. 21	GRAND RAPIDS	W	5-4	12-12-4-1	
30.	Dec. 22	at Rockford	OTL	2-3	12-12-5-1	
31.	Dec. 27	at Milwaukee	W (0T)	3-2	13-12-5-1 13-12-5-2	
32. 33.	Dec. 29 DEC. 30	at Milwaukee ROCKFORD	SOL W	2-3 6-2	13-12-5-2	
33. 34.	Jan. 1	at Iowa	w	2-1	15-12-5-2	
35.	JAN. 3	CLEVELAND	w	5-3	16-12-5-2	
36.	JAN. 5	MANITOBA	W (OT)	4-3	17-12-5-2	
37.	JAN. 6	GRAND RAPIDS	W (01)	2-0	18-12-5-2	
38.	Jan. 10	at San Diego	L	1-2	18-13-5-2	
39.	Jan. 12	at Bakersfield	W	4-3	19-13-5-2	
40.	Jan. 13	at Ontario	L	2-4	19-14-5-2	
41.	Jan. 17	at Iowa	L	2-5	19-15-5-2	
42.	JAN 20	BAKERSFIELD	W	6-1	20-15-5-2	
43.	JAN. 21	CLEVELAND	W	3-1	21-15-5-2	
44.	Jan. 26	at Tucson	OTL	1-2	21-15-6-2	
45. 46.	Jan. 27	at Tucson	W	4-3 4-1	22-15-6-2	
46. 47.	FEB. 2 FEB. 3	MILWAUKEE ROCKFORD	W	4-1 7-4	23-15-6-2 24-15-6-2	
48.	Feb. 9	at Iowa	Ľ	1-4	24-16-6-2	
49.	FEB. 15	CLEVELAND	Ŵ	4-3	25-16-6-2	
50.	FEB. 17	SAN ANTONIO	L	1-2	25-17-6-2	
51.	FEB. 18	CLEVELAND	W	5-3	26-17-6-2	
52.	Feb. 21	at Grand Rapids	W	5-2	27-17-6-2	
53.	Feb. 24	at Manitoba	L	0-2	27-18-6-2	
54.	Feb. 25	at Manitoba	W	5-2	28-18-6-2	
55.	FEB. 27	TEXAS	W (SO)	4-3	29-18-6-2	
56.	March 2	at San Antonio	W	3-0	30-18-6-2	
57.	March 3	at Texas	W	4-1	31-18-6-2	
58.	March 6	at San Antonio	W	5-2	32-18-6-2	
59. 60.	March 9 MARCH 10	at Milwaukee MANITOBA	W L	4-3 1-2	33-18-6-2 33-19-6-2	
60. 61.	MARCH 10 MARCH 11	ROCKFORD	OTL	1-2	33-19-0-2	
62.	MARCH 11 MARCH 17	ROCKFORD	L	2-3	33-20-7-2	
63.	MARCH 18	IOWA	Ŵ	7-3	34-20-7-2	
64.	March 20	at Cleveland	W (OT)	3-2	35-20-7-2	
65.	March 22	at Cleveland	W	5-1	36-20-7-2	
66.	March 24	at Rockford	L	3-5	36-21-7-2	
67.	MARCH 25	GRAND RAPIDS	W (SO)	3-2	37-21-7-2	
68.	MARCH 28	IOWA	W	3-1	38-21-7-2	
69.	MARCH 31	TEXAS	SOL	1-2	38-21-7-3	

70.	APRIL 3	MILWAUKEE	SOL	3-4	38-21-7-4
71.	April 6	at Iowa	L	3-7	38-22-7-4
72.	APRIL 7	MILWAUKEE	W	5-1	39-22-7-4
73.	April 10	at Milwaukee	W (SO)	4-3	40-22-7-4
74.	April 13	at Rockford	W	6-4	41-22-7-4
75.	APRIL 14	ROCKFORD	W	5-4	42-22-7-4
76.	APRIL 15	MANITOBA	L	1-3	42-23-7-4

### POSTSEASON • 0-3

#### **CENTRAL DIVISON SEMIFINAL**

NO.	DATE	OPPONENT	RESULT	SCORE	RECORD
1.	APRIL 21	ROCKFORD	L	1-2	0-1
2.	April 22	at Rockford	L	2-5	0-2
3.	APRIL 26	ROCKFORD	L (30T)	3-4	0-3

# TOP 10 HOME ATTENDANCES FOR 2017-18

### DATE

1.	Feb. 27
2.	April 14
3.	March 11
4.	Jan. 6
5.	Feb. 3
6.	Dec. 21
7.	April 15
8.	Nov. 12
9.	April 7
10.	Dec. 30

### **OPPONENT**

### ATTENDANCE

vs. Texas	15,426
vs. Rockford	15,319
vs. Rockford	14,835
vs. Grand Rapids	12,955
vs. Rockford	12,729
vs. Grand Rapids	12,221
vs. Manitoba	11,829
vs. Milwaukee	11,617
vs. Milwaukee	11,016
vs. Rockford	10,427

# TOP IO ALL-TIME HOME ATTENDANCE LIST

DATE	TEAM	ATTENDANCE
1. June 3, 2000*	Grand Rapids Griffins (Game 5)	18,412
2. Oct. 10, 1998	Grand Rapids Griffins	18,339
3. Oct. 14, 2000	Grand Rapids Griffins	17,816
4. March 3, 1996	Cleveland Lumberjacks	17,186
5. Dec. 30, 1994	Milwaukee Admirals	17,124
6. Jan. 18, 1997	Manitoba Moose	17,025
7. June 15, 1998*	Detroit Vipers (Game 7)	16,701
8. Oct. 14, 1994	Detroit Vipers	16,623
9. Jan. 21, 1996	Phoenix Roadrunners	16,616
10. Feb. 25, 2006	Cleveland Barons	16,607

\* playoffs

2018-19 MEDIA GUIDE | RECORDS AND HISTORY

### HEAD COACHES REGULAR-SEASON HISTORY AND RECORDS

### JOHN ANDERSON

Named head coach on Sept. 4, 1997. Left the bench on June 20, 2008. Returned on July 16, 2013. Relieved of coaching duties on June 2, 2016.

YEAR	GP	W-L-T-OTL/SOL	PTS	PCT.
1997-98	82	55-24-0-3	113	.689
1998-99	82	49-21-0-12	110	.671
1999-2000	82	53-21-0-8	114	.695
2000-01	82	43-32-0-7	93	.567
2001-02	80	37-31-7-5	86	.538
2002-03	80	43-25-8-4	98	.613
2003-04	80	42-26-9-3	96	.600
2004-05	80	49-24-5-2	105	.656
2005-06	80	36-32-4-8	84	.525
2006-07	80	46-25-3-6	101	.631
2007-08	80	53-22-2-3	111	.694
2013-14	76	45-21-5-5	100	.658
2014-15	76	40-29-6-1	87	.572
2015-16	76	33-35-5-3	74	.487
TOTALS	1,116	624-368-24-44-56		.615

### SCOTT ARNIEL

Named head coach on June 26, 2012. Left the bench on April 23, 2013, when team changed NHL affiliate from Vancouver to St. Louis.

YEAR	GP	W-L-T-OTL/SOL	PTS	PCT.
2012-13	76	37-30-5-4	83	.546

### CRAIG BERUBE

Named head coach on June 29, 2016. Left the bench on May 13, 2017, when team changed NHL affiliation from St. Louis to Vegas.

YEAR	GP	W-L-T-OTL/SOL	PTS	PCT.
2016-17	76	44-19-8-5	101	.664

### DON GRANATO

Named head coach on July 30, 2008. Relieved of coaching duties on Oct. 19, 2009.

YEAR	GP	W-L-OTL-SOL	PTS	PCT.
2008-09	80	38-37-3-2	81	.506
2009-10	6	1-5-0-0	2	.167
TOTALS	86	39-42-3-2	83	.483

### DON LEVER

136

Named head coach on Oct. 21, 2009. Contract was not renewed upon completion of the 2010-11 season.

YEAR	GP	W-L-OTL-SOL	PTS	PCT.
2009-10	74	48-19-1-6	103	.696
2010-11	78	37-30-5-6	85	.545
TOTALS	152	85-49-6-12	188	.618

### CRAIG MacTAVISH

Named head coach on Aug. 1, 2011. Left the bench upon completion of the 2011-12 season.

YEAR	GP	W-L-SOL	PTS	PCT.
2011-12	76	42-27-4-3	91	.599

### **GRANT MULVEY**

Named head coach on Feb. 29, 1996. Relieved of coaching duties on March 7, 1997.

YEAR	GP	W-L-SOL	PTS	PCT.
1995-96	22	13-7-2	28	.636
1996-97	65	30-30-5	65	.500
TOTALS	87	43-37-7	93	.534

### ALEX ROBERTS

Served as interim head coach from March 15-16, 1997.

YEAR	GP	W-L-SOL	PTS	PCT.
1996-97	2	1-0-1	3	.750

#### ALPO SUHONEN

Named head coach on March 7, 1997. Left the bench upon completion of the 1996-97 season.

YEAR	GP	W-L-SOL	PTS	PCT.
1996-97	13	8-5-0	16	.615

### **ROCKY THOMPSON**

Named head coach on June 7, 2017.

YEAR	GP	W-L-SOL	PTS	PCT.
2017-18	76	42-23-7-4	95	.625

### **GENE UBRIACO**

Named the Wolves' first head coach on July 14, 1994. Relieved of coaching duties on Feb. 29, 1996. Served as interim head coach April 12-13, 1997.

YEAR	GP	W-L-SOL	PTS	PCT.
1994-95	81	34-33-14	82	.506
1995-96	60	27-27-6	60	.500
1996-97	2	1-1-0	2	.500
TOTALS	143	62-61-20	144	.503

### **RON WILSON**

Served as interim head coach from March 6-9, 2011.

YEAR	GP	W-L-SOL	PTS	PCT.
2010-11	2	2-0-0	4	1.000

# HEAD COACHES POSTSEASON RECORDS CAPTAINS REGISTER

JOHN ANDERSON			
SEASONS	GP	RECORD	PCT.
12	179	110-69	.615
CRAIG BERUBE			
SEASONS	GP	RECORD	PCT.
1	10	4-6	.400
DON LEVER			
SEASONS	GP	RECORD	PCT.
1	14	7-7	.500
CRAIG MacTAVISH			
SEASONS	GP	RECORD	PCT.
1	5	2-3	.400
GRANT MULVEY			
SEASONS	GP	RECORD	PCT.
1	9	4-5	.444
ALPO SUHONEN			
SEASONS	GP	RECORD	PCT.
1	4	1-3	.250
ROCKY THOMPSON			
SEASONS	GP	RECORD	PCT.
JEAJONJ	Ur		
1	3	0-3	000
1	3	0-3	.000
1 GENE UBRIACO	3	0-3	.000
	3 GP	0-3 Record	.000 PCT.

PLAYER	POS.	TENURE(S)
Steve Maltais	LW	1994-96;
		1997-2005
Troy Murray	С	1996-97
Kevin Dahl	D	2000-01
Derek MacKenzie	С	2005-06
Darren Haydar	RW	2007-08;
		2012-13
Jamie Rivers	D	2008-09
Jason Krog	С	2009-11
Nolan Baumgartner	D	2011-12
Taylor Chorney	D	2013-14
Brent Regner	D	2014-15
Pat Cannone	С	2015-16
Chris Butler	D	2016-17
Paul Thompson	LW	2017-18

### **20-GOAL SCORERS**

# **30-GOAL SCORERS**

20-004	11 9	U U N E N J	JU-UUA	IL 9	UNER9
1994-95	1	Lee Davidson (28)	1994-95	0	
1995-96	0		1995-96	2	Dan Currie (39)
1996-97	2	Troy Murray (21)			Brian Wiseman (33)
		Tim Bergland (20)	1996-97	1	Rob Brown (37)
1997-98	5	Ravil Gusmanov (27)	1997-98	2	Steve Larouche (32) [9 CHI, 23 QUE]
	0	Chris Marinucci (27)		-	Scott Pearson (34)
		Steve Martins (20)	1998-99	0	
		Marc Rodgers (25) [5 CHI, 20 QUE]	1999-2000	-	Steve Larouche (31)
		Alexander Semak (26)	1777 2000	5	Chris Marinucci (31)
1998-99	2	Scott Pearson (23)			Brian Noonan (30)
1990-99	2		2000.01	r	
1000 2000	1	Dan Plante (21)	2000-01	2	Niklas Andersson (33)
1999-2000		Niklas Andersson (20)	2001.02	1	Steve Larouche (31)
2000-01	4	Steve Maltais (25)	2001-02	1	Steve Maltais (31)
		Rob Brown (24)	2002-03	2	Simon Gamache (35)
		Ted Drury (21)			Steve Maltais (30)
	-	Brian Noonan (21)			
2001-02	2	Rob Brown (29)	2003-04	2	Eric Healey (31)
		J.P. Vigier (25)			Steve Maltais (31)
2002-03	1	J.P. Vigier (29)	2004-05	0	
2003-04	0		2005-06	2	Ramzi Abid (34)
2004-05	5	J.P. Vigier (29)			Scott Barney (32)
		Cory Larose (26)	2006-07	0	
		Brad Larsen (26)	2007-08	2	Jason Krog (39)
		Stephen Weiss (22) [7 CHI, 15 SA]			Brett Sterling (38)
		Lonny Bohonos (20)	2008-09	0	,,
2005-06	3	Justin Morrison (22)	2009-10	2	Brett Sterling (34)
-000 00	0	Karl Stewart (22)	200710	-	Tim Stapleton (30)
		Billy Tibbetts (20)	2010-11	0	
2006-07	2	Jason Krog (26)	2011-12	1	Mark Mancari (30)
2000 01	L	Cory Larose (22)	2012-13	0	Mark Marcarr (30)
2007-08	4	Joe Motzko (27) [6 CHI, 21 HER]	2012-13	1	Ty Pattia (21)
2007-00	4	Jesse Schultz (26)	2013-14	1	Ty Rattie (31) Shane Harper (32)
				1	
		Joel Kwiatkowski (21)	2016-17		Wade Megan (33)
	~	Jordan LaVallee (20)	2017-18	0	
2008-09	2	Joe Motzko (29)			
0000 10	~	Spencer Machacek (23)	<u>/n_gn/</u>	1/ 5	CORERS
2009-10	3	Joey Crabb (24)		1	
		Spencer Machacek (20)	1997-98		Steve Maltais (46)
		Johnny Pohl (20)	1998-99	1	Chris Marinucci (41)
2010-11	4	Nigel Dawes (27)	1999-2000		Steve Maltais (44)
		Darren Haydar (27)	2006-07	1	Darren Haydar (41)
		Andre Deveaux (23)			
		Spencer Machacek (21)	60 CO/		CORERS
2011-12	2	Darren Haydar (21)			
		Jordan Schroeder (21)	1994-95	1	Steve Maltais (57)
2012-13	2	Brett Sterling (24)	1995-96	2	Rob Brown (52)
		Darren Haydar (20)			Steve Maltais (56)
2013-14	0		1998-99	1	Steve Maltais (56)
2014-15	2	Ty Rattie (21)	2006-07	1	Brett Sterling (55)
	-	Jeremy Welsh (20)			-
2015-16	2	Danny Kristo (25)			000500
2013 10	2	Pat Cannone (20)	60-604	IL S	SCORERS
2016-17	2	Samuel Blais (26)	1996-97	1	Steve Maltais (60)
11-010-17	2			·	
2017 10	n	Kenny Agostino (24)			
2017-18	3	Teemu Pulkkinen (29)			
		Brandon Pirri (29)			
		Paul Thompson (24)			

# 76-77-24 RECORD ALL-TIME IN REGULAR-SEASON OVERTIME GAMES

		НОМ	E			AW/	λY			OVER	ALL		
SEASON	GP	W	L	Т	GP	W	L	Т	GP	W	L	Т	PCT.
2000-01	2	1	1	0	2	1	1	0	4	2	2	0	.500
2001-02	7	0	3	4	8	3	2	3	15	3	5	7	.433
2002-03	11	7	2	2	12	4	2	6	23	11	4	8	.652
2003-04	5	1	1	3	9	1	2	6	14	2	3	9	.464
2004-05	8	4	4	0	2	1	1	0	10	5	5	0	.500
2005-06	3	1	2	0	3	1	2	0	6	2	4	0	.333
2006-07	2	1	1	0	6	4	2	0	8	5	3	0	.625
2007-08	5	4	1	0	3	2	1	0	8	6	2	0	.750
2008-09	3	3	0	0	3	0	3	0	6	3	3	0	.500
2009-10	1	1	0	0	2	1	1	0	3	2	1	0	.667
2010-11	1	0	1	0	7	3	4	0	8	3	5	0	.375
2011-12	2	1	1	0	4	1	3	0	6	2	4	0	.333
2012-13	4	2	2	0	3	0	3	0	7	2	5	0	.286
2013-14	5	2	3	0	3	1	2	0	8	3	5	0	.375
2014-15	8	5	3	0	6	3	3	0	14	8	6	0	.571
2015-16	3	2	1	0	10	6	4	0	13	8	5	0	.615
2016-17	7	4	3	0	6	1	5	0	13	5	8	0	.385
2017-18	7	2	5	0	4	2	2	0	11	4	7	0	.364

\* games went into OT beginning in the 2000-01 season

# **GOALTENDERS REGULAR-SEASON OVERTIME RECORD**

	W	L	Т		W	L	т
Jake Allen	1	2	0	Brent Krahn	0	1	0
Adam Berkhoel	1	0	0	Eddie Lack	2	4	0
Jordan Binnington	9	10	0	Max Lagace	3	1	0
Fred Brathwaite	3	1	0	Kari Lehtonen	6	4	2
Joe Cannata	1	0	0	Michael Leighton	0	2	0
Frederic Cassivi	5	4	7	Drew MacIntyre	2	2	0
Chris Carrozzi	0	1	0	Peter Mannino	1	2	0
Matt Climie	8	11	0	Norm Maracle	7	4	10
Pheonix Copley	4	4	0	Pasi Nurminen	1	3	1
Oscar Dansk	1	2	0	Edward Pasquale	2	1	0
Scott Fankhouser	0	1	1	Steve Passmore	1	1	0
Michael Garnett	3	5	2	Ondrej Pavelec	5	3	0
Robert Gherson	2	0	0	Steve Shields	0	1	0
Milan Hnilicka	2	0	1	<b>Richard Shulmistra</b>	1	0	0
Ville Husso	3	2	0	Tuomas Tarkki	1	2	0
Kasimir Kaskisuo	0	2	0	Wendell Young	0	1	0

### 17-22 RECORD ALL-TIME IN POSTSEASON OVERTIME GAMES

		НОМ	E		AWA	Y			OVE	RALL
SEASON	GP	W	L	GP	W	L	GP	W	L	PCT.
1994-95	0	0	0	0	0	0	0	0	0	-
1995-96	2	1	1	-	-	-	2	1	1	.500
1996-97	1	0	1	1	1	0	2	1	1	.500
1997-98	0	0	0	1	1	0	1	1	0	1.000
1998-99	1	1	0	1	1	0	2	2	0	1.000
1999-2000	1	1	0	0	0	0	1	1	0	1.000
2000-01	1	0	1	1	0	1	2	0	2	.000
2001-02	2	2	0	2	2	0	4	4	0	1.000
2002-03	1	1	0	1	0	1	2	1	1	.500
2003-04	1	0	1	2	1	1	3	1	2	.333
2004-05	2	0	2	0	0	0	2	0	2	.000
2006-07	2	0	2	1	1	0	3	1	2	.333
2007-08	1	0	1	1	1	0	2	1	1	.500
2009-10	3	1	2	1	0	1	4	1	3	.250
2011-12	1	0	1	1	0	1	2	0	2	.000
2013-14	0	0	0	2	1	1	2	1	1	.500
2014-15	1	0	1	2	1	1	3	1	2	.333
2016-17	1	0	1	0	0	0	1	0	1	.000
2017-18	1	0	1	0	0	0	1	0	1	.000

# **GOALTENDERS POSTSEASON OVERTIME RECORD**

	W	L		W	L
Jake Allen	1	1	Max Lagace	0	1
Stephane Beauregard	1	0	Kari Lehtonen	1	4
Jordan Binnington	1	2	Drew MacIntyre	0	2
Fred Brathwaite	0	1	Peter Mannino	1	1
Frederic Cassivi	1	0	Norm Maracle	1	1
Michael Garnett	1	1	Pasi Nurminen	3	0
Ville Husso	0	1	Ondrej Pavelec	1	1
Pat Jablonski	1	0	Richard Shulmistra	0	1
Eddie Lack	0	2	Wendell Young	4	3

# 124-114 RECORD ALL-TIME IN SHOOTOUT GAMES

	HOME				AWAY				OVERALL		
Season	GP	W	L	GP	W	L	GF	w w	L		
1994-95	12	4	8	11	5	6	23	9	14		
1995-96	11	5	6	6	4	2	17	9	8		
1996-97	6	3	3	9	6	3	15	9	6		
1997-98	6	5	1	10	8	2	16	13	3		
1998-99	9	4	5	12	5	7	21	9	12		
1999-2000	10	5	5	15	12	3	25	17	8		
2000-01	4	1	3	3	1	2	7	2	5		
2004-05	4	3	1	2	1	1	6	4	2		
2005-06	2	1	1	9	2	7	11	3	8		
2006-07	4	1	3	4	1	3	8	2	6		
2007-08	2	1	1	3	1	2	5	2	3		
2008-09	6	4	2	4	4	0	10	8	2		
2009-10	8	5	3	3	0	3	11	5	6		
2010-11	9	4	5	3	2	1	12	6	6		
2011-12	3	1	2	2	1	1	5	2	3		
2012-13	9	5	4	1	1	0	10	6	4		
2013-14	7	5	2	6	3	3	13	8	5		
2014-15	2	1	1	0	0	0	2	1	1		
2015-16	3	2	1	4	2	2	7	4	3		
2016-17	3	2	1	4	0	4	7	2	5		
2017-18	4	2	2	3	1	2	7	3	4		

\* games did not go into the shootout from 2001-04

# **GOALTENDERS REGULAR-SEASON SHOOTOUT RECORD**

	W	L	SVS-SH	PCT.		W	L	SVS-SH	PCT.
Jake Allen	3	3	23-34	.676	Kari Lehtonen	2	3	30-39	.770
Stephane Beauregard	5	0	23-27	.852	Niklas Lundstrom	1	0	3-3	1.000
Jordan Binnington	3	7	20-31	.645	Drew MacIntyre	3	3	27-37	.730
Fred Brathwaite	2	5	17-35	.486	Peter Mannino	4	5	30-45	.667
Matt Climie	8	5	46-63	.730	C.J. Motte	0	1	1-3	.333
Pheonix Copley	4	2	18-27	.667	Edward Pasquale	3	1	13-20	.650
Oscar Dansk	3	2	10-15	.667	Steve Passmore	0	1	1-2	.500
Rick DiPietro	0	2	3-6	.500	Ondrej Pavelec	4	5	32-47	.681
Michael Garnett	3	5	21-34	.618	Richard Shulmistra	2	0	7-7	1.000
Robert Gherson	4	0	15-18	.833	Grant Sjerven	0	1	2-4	.500
Glenn Healy	1	1	4-10	.400	Rick Tabaracci	1	0	5-5	1.000
Pat Jablonski	5	7	38-57	.667	Tuomas Tarkki	3	4	22-36	.611
Ray LeBlanc	9	10	80-110	.727	Andrei Trefilov	8	3	39-49	.760
Eddie Lack	4	4	24-37	.649	Dan Turple	1	0	5-5	1.000
Max Lagace	0	1	1-3	.333	Derek Wilkinson	0	1	2-5	.400
Manny Legace	1	1	8-10	.800	Wendell Young	37	30	210-308	.682

# ALL-TIME SHUTOUTS FOR - 127

DATE	OPPONENT	WOLVES GOALTENDER	OPPOSING GOALTENDER S	CORE
March 8, 1995	vs. Peoria	Ray LeBlanc	Parris Duffus	3-0
Dec. 6, 1995	vs. Utah	Wendell Young	Tommy Salo	2-0
Dec. 14, 1996	vs. Milwaukee	Wendell Young	Danny Lorenz	2-0
Jan. 31, 1997	at Milwaukee	Ray LeBlanc	Danny Lorenz	6-0
March 23, 1997	at Cleveland	Ray LeBlanc	Derek Wilkinson	1-0
April 12, 1997	vs. Manitoba	Wendell Young/Ray LeBlanc	Vincent Riendeau	3-0
Oct. 2, 1997	at Manitoba	Wendell Young	Fred Brathwaite	3-0
Jan. 2, 1998	at Milwaukee	Wendell Young	Mike Torchia	3-0
Feb. 21, 1998	at Kansas City	Stephane Beauregard	Pokey Reddick	3-0
April 22, 1998*	at Manitoba	Wendell Young	Johan Hedberg	1-0
June 15, 1998*	vs. Detroit	Stephane Beauregard	Jeff Reese	3-0
Dec. 11, 1998	at Milwaukee	Wendell Young	Mike Minard	1-0
Dec. 19, 1998	at Michigan	Pat Jablonski	Marty Turco	3-0
Jan. 30, 1999	at Kansas City	Wendell Young	Patrick Lalime	3-0
March 21, 1999	vs. Milwaukee	Wendell Young	Kay Whitmore	3-0
May 18, 1999*	at Houston	Wendell Young	Manny Fernandez	3-0
Oct. 16, 1999	vs. Cincinnati	Wendell Young	Mark Fitzpatrick	3-0
Oct. 29, 1999	vs. Kansas City	Andrei Trefilov	Bruce Racine	5-0
Feb. 1, 2000	vs. Michigan	Wendell Young	Marty Turco	6-0
Feb. 9, 2000	vs. Manitoba	Wendell Young	Jason Elliott	2-0
Feb. 25, 2000	at Manitoba	Andrei Trefilov	Manny Legace	2-0
Feb. 26, 2000	at Kansas City	Wendell Young	Tyler Moss	3-0
March 1, 2000	at Orlando	Wendell Young	Corey Schwab	1-0
April 5, 2000	vs. Detroit	Wendell Young	Kevin Hodson	4-0
April 15, 2000	vs. Milwaukee	Andrei Trefilov	Mike Buzak	3-0
May 19, 2000*	at Houston	Andrei Trefilov	Frederic Chabot	2-0
May 28, 2000*	vs. Grand Rapids	Andrei Trefilov	Jani Hurme	4-0
Nov. 11, 2000^	at Cleveland	Wendell Young/Rick DiPietro	David Brumby	0-1
Nov. 26, 2000	at Utah	Wendell Young	Mike Bales	3-0
Jan. 31, 2001	at Manitoba	Richard Shulmistra	Ken Wregget	3-0
Feb. 9, 2001	at Milwaukee	Richard Shulmistra	Jan Lasak	6-0
March 7, 2001	vs. Cleveland	Richard Shulmistra	David Brumby	3-0
March 17, 2001	vs. Kansas City	Wendell Young	Corev Schwab	2-0
March 24, 2001	vs. Detroit	Wendell Young	Dieter Kochan/Markus Helanen	6-0
April 15, 2001	vs. Manitoba	Richard Shulmistra	Jeff Salajko	3-0
May 5, 2001*	vs. Manitoba	Richard Shulmistra	Ken Wregget	5-0
May 13, 2001*	vs. Manitoba	Richard Shulmistra	Ken Wregget	1-0
Oct. 10, 2001	vs. Cincinnati	Norm Maracle	Gregg Naumenko	3-0
Dec. 1, 2001	vs. Utah	Pasi Nurminen	Wade Flaherty	3-0
Dec. 2, 2001	vs. Utah	Pasi Nurminen	Chad Alban	4-0
Jan. 25, 2002	vs. Cleveland	Norm Maracle	Seamus Kotyk	5-0
Feb. 23, 2002	vs. Utah	Norm Maracle	Wade Flaherty/Chad Alban	3-0
May 19, 2002*	vs. Houston	Pasi Nurminen	Jamie McLennan/Derek Gustafso	n 7-0
May 30, 2002*	vs. Bridgeport	Pasi Nurminen	Rick DiPietro	4-0
Jan. 17, 2002	vs. San Antonio	Norm Maracle	Wade Flaherty	4-0
Feb. 16, 2003	at Cincinnati	Milan Hnilicka	llja Bryzgalov	3-0
March 16, 2003	vs. Grand Rapids	Norm Maracle	Joey MacDonald	1-0
April 20, 2003*	at Hershey	Norm Maracle	Phil Sauve/Peter Budaj	6-0
Dec. 27, 2003	vs. Utah	Kari Lehtonen	Mike Smith	4-0
Jan. 7, 2004	vs. Utah	Kari Lehtonen	Ron Tugnutt	5-0
			2	

# ALL-TIME SHUTOUTS FOR (CONTINUED) - 127

#### DATE

### **OPPONENT** vs. Hamilton

### **WOLVES GOALTENDER**

March 7, 2004 April 2, 2004 April 18, 2004\* Nov. 20, 2004 Nov. 24. 2004 Dec. 7, 2004 Dec. 18, 2004 March 12, 2005 April 9, 2005 April 23, 2005\* May 21, 2005\* Feb. 25, 2006 March 25, 2006 Oct. 7, 2006 Jan. 26, 2007 Feb. 18, 2007 April 14, 2007 May 2, 2007\* May 25, 2007\* Nov. 17, 2007 Feb. 8, 2008 Feb. 10. 2008 April 6, 2008 April 26, 2008\* May 18, 2008\* Oct. 17. 2008 Oct. 29, 2008 Jan. 31, 2009 Feb. 27, 2009 April 8, 2009 Oct. 23. 2009^ Jan. 29, 2010 Feb. 14, 2010 March 3, 2010 March 27, 2010 March 31, 2010 April 16, 2010\* April 19, 2010\* May 9, 2010\* March 20, 2011 Oct. 21, 2011 Jan. 25, 2012 Feb. 18, 2012^ March 17, 2012 April 7, 2012 Oct. 13. 2012^ Dec. 19, 2012 Jan. 12, 2013 Feb. 8, 2013 Feb. 23, 2013

at Grand Rapids at Grand Rapids vs. Cincinnati vs. Houston at San Antonio vs. San Antonio vs. Manitoba at Milwaukee at Houston vs Manitoba vs. Cleveland vs. San Antonio at Peoria at Omaha at Houston vs. Iowa vs lowa at Hamilton vs. Houston at Iowa vs. Manitoba vs. Quad City at Milwaukee vs. Toronto at Quad City vs. Providence vs Houston at Iowa vs. Lake Erie vs Manitoba at Grand Rapids at Houston at Toronto at Rockford at Houston vs. Milwaukee at Milwaukee vs. Texas vs. Oklahoma City vs Rockford at Abbotsford vs. Charlotte at Lake Erie at Oklahoma City vs. Rockford vs. Abbotsford at Abbotsford at Hamilton at Peoria

Kari Lehtonen Frederic Cassivi Kari Lehtonen Kari Lehtonen Kari Lehtonen Kari Lehtonen Kari Lehtonen Michael Garnett Kari Lehtonen Kari Lehtonen Kari Lehtonen Tuomas Tarkki Michael Garnett Michael Garnett Fred Brathwaite Michael Garnett Fred Brathwaite Michael Garnett Fred Brathwaite Robert Gherson Ondrej Pavelec Robert Gherson Ondrei Pavelec Ondrei Pavelec Ondrej Pavelec Ondrei Pavelec Ondrej Pavelec Brent Krahn Ondrej Pavelec Brent Krahn Manny Legace Peter Mannino Drew MacIntyre Drew MacIntyre Drew MacIntvre Peter Mannino Peter Mannino Peter Mannino Drew MacIntvre Edward Pasquale Eddie Lack Eddie Lack Eddie Lack Matt Climie Eddie Lack Eddie Lack Matt Climie Matt Climie Matt Climie Matt Climie

OPPOSING GOALTENDER	SCORE
J.F. Damphousse/Olivier Micha	ud 4-0
Joey MacDonald	3-0
Marc Lamothe	1-0
Ilya Bryzgalov	3-0
Josh Harding	3-0
Travis Scott	5-0
Patrick DesRochers/Travis Sco	
Alex Auld	1-0
Brian Finley	2-0
Mike Smith	1-0
Wade Flaherty	3-0
Nolan Schaefer/Dimitri Patzolo	
Karl Goehring	4-0
Marek Schwarz	5-0
Curtis McElhinney	5-0
Dieter Kochan/Miroslav Kopriv	
Tobias Stephan	5-0
Dan Ellis/Tobias Stephan	7-0
Carey Price	1-0
Barry Brust	4-0
Tobias Stephan	3-0
Drew MacIntyre	2-0
Curtis McElhinney	3-0
Pekka Rinne	3-0
Scott Clemmensen/Justin Pog	
Matt Keetley	1-0
Tuukka Rask/Kevin Regan	6-0
Nolan Schaefer	3-0
David LeNeveu	4-0
Jason Bacashihua	5-0
Cory Schneider	0-1
Daniel Larsson	3-0
Barry Brust/Wade Dubielewicz	3-0
James Reimer	3-0
Corey Crawford	3-0
Wade Dubielewicz/Darcy Kuemp	oer 4-0
Mark Dekanich	3-0
Mark Dekanich	1-0
Brent Krahn/Matt Climie	2-0
Jeff Drouin-Deslauriers	4-0
Alexander Salak	2-0
Danny Taylor/Joni Ortio	5-0
John Muse	1-0
Cedrick Desjardins	1-0
Yann Danis	3-0
Carter Hutton	1-0
Barry Brust	1-0
Danny Taylor	1-0
Cedrick Desjardins	3-0
Jake Allen	3-0

\* playoffs \*\* overtime ^ shootout

# ALL-TIME SHUTOUTS FOR (CONTINUED) - 127

DATE	OPPONENT	WOLVES GOALTENDER	OPPOSING GOALTENDER	SCORE
March 1, 2013	at Texas	Matt Climie	Jack Campbell	2-0
April 5, 2013	at Oklahoma City	Matt Climie	Nike Hovinen	3-0
Nov. 1, 2013	at Oklahoma City	Jake Allen	Olivier Roy/Tyler Bunz	6-0
Dec. 27, 2013	at Lake Erie	Jake Allen	Sami Aittokallio	4-0
Feb. 23, 2014	vs. Abbotsford	Jake Allen	Aaron Dell	2-0
March 2, 2014	vs. Iowa	Jake Allen	John Curry	4-0
March 21, 2014	vs. Rockford	Jake Allen	Kent Simpson	6-0
April 1, 2014^	vs. Milwaukee	Jake Allen	Scott Darling	0-1
April 19, 2014	vs. Milwaukee	Jake Allen	Scott Darling	6-0
May 1, 2014*	vs. Rochester	Jake Allen	Andrey Makarov	4-0
0ct. 17, 2014	vs. Lake Erie	Matt Climie	Roman Will	4-0
Nov. 12, 2014	at Utica	Jordan Binnington	Joacim Eriksson	3-0
Jan. 13, 2015	at Iowa	Matt Climie	Johan Gustafsson	3-0
Feb. 13, 2015	vs. Oklahoma City	Jordan Binnington	Laurent Brossoit	1-0
April 12, 2015	vs. Iowa	Jordan Binnington	John Curry	1-0
0ct. 25, 2015	vs. Charlotte	Pheonix Copley	Drew MacIntyre	3-0
Nov. 1, 2015	at Manitoba	Pheonix Copley	Eric Comrie	2-0
Jan. 2, 2016	at Rockford	Jordan Binnington	Mark Visentin	2-0
Jan. 15, 2016	vs. Iowa	Pheonix Copley	Jeremy Smith	3-0
Nov. 19, 2016	vs. Iowa	Pheonix Copley	Steve Michalek	5-0
March 11, 2017	at Milwaukee	Jordan Binnington	Marek Mazanec	4-0
March 15, 2017^	vs. Texas	Jordan Binnington	Justin Peters	1-0
March 31, 2017	at Iowa	Ville Husso	Steve Michalek	4-0
Nov. 3, 2017	at Grand Rapids	Kasimir Kaskisuo	Jared Coreau	2-0
Dec. 9, 2017	at Cleveland	Michael Leighton	Ivan Kulbakov	3-0
Jan. 6, 2018	vs. Grand Rapids	Kasimir Kaskisuo	Jared Coreau	2-0
March 2, 2018	at San Antonio	Oscar Dansk	Ville Husso	3-0

\* playoffs \*\* overtime ^ shootout

# ALL-TIME SHUTOUTS AGAINST - 88

DATE	OPPONENT	OPPOSING GOALTENDER		SCORE
Feb. 19, 1995	at Peoria	Parris Duffus	Pat Jablonski	0-1
April 2, 1995	at Fort Wayne	Peter Sidorkiewicz	Grant Sjerven/Ray LeBlanc	0-7
Sept. 30, 1996	at Detroit	Daniel Berthiaume	Wendell Young/Ray LeBlanc	0-6
April 14, 1996	vs. Peoria	Bruce Racine	Wendell Young	0-3
Dec. 31, 1996	at San Antonio	Bruce Racine	Ray LeBlanc	0-3
Feb. 2, 1997	vs. Detroit	Jeff Reese	Ray LeBlanc	0-1
Feb. 9, 1997	at Quebec	Stephane Beauregard	Ray LeBlanc	0-4
March 26, 1997	vs. Detroit	Rich Parent	Ray LeBlanc	0-5
Oct. 31, 1997	at Kansas City	Jon Casey	Wendell Young	0-5
March 7, 1997	vs. Long Beach	Mike Buzak	Ray LeBlanc/Mark Richards	0-4
Nov. 20, 1998	vs. Houston	Frederic Chabot	Pat Jablonski	0-2
Dec. 29, 1998	at Detroit	Kevin Weekes	Wendell Young	0-1
Feb. 20, 1999	at Long Beach	Ryan Bach	Pat Jablonski	0-4
May 14, 1999*	vs. Houston	Manny Fernandez	Pat Jablonski	0-5
Nov. 4, 1999	at Houston	Robert Esche	Andrei Trefilov	0-3
Dec. 5, 1999	at Detroit	Tim Thomas	Andrei Trefilov	0-1
May 10, 2000*	vs. Houston	Frederic Chabot	Wendell Young	0-5
Nov. 11, 2000^	at Cleveland	David Brumby	Rick DiPietro/Wendell Young	0-1
Dec. 8, 2000	at Cleveland	Zac Bierk	Wendell Young/Rick DiPietro	0-5
Nov. 7, 2001	at Utah	Wade Flaherty	Norm Maracle	0-4
Nov. 29, 2001	at Milwaukee	Chris Mason	Norm Maracle	0-2
Dec. 27, 2001	at Manitoba	Alex Auld	Norm Maracle	0-4
Jan. 20, 2002	vs. Grand Rapids	Simon Lajeunesse	Norm Maracle	0-1
Feb. 18, 2002	at Rochester	Mika Noronen	Frederic Cassivi	0-4
April 19, 2002*	vs. Grand Rapids	Martin Prusek/Simon Lajeunesse	Pasi Nurminen/Frederic Cassivi	0-3
April 26, 2002*	at Syracuse	J.F. Labbe	Pasi Nurminen	0-3
May 5, 2002*	at Syracuse	J.F. Labbe	Pasi Nurminen/Norm Maracle	0-6
Nov. 2, 2002	vs. Hartford	Jason LaBarbera	Norm Maracle/Frederic Cassivi	0-4
Dec. 30, 2002	vs. San Antonio	Wade Flaherty	Norm Maracle	0-1
Feb. 28, 2003	at Houston	Derek Gustafson	Norm Maracle	0-2
May 2, 2003*	vs. Grand Rapids	Marc Lamothe	Frederic Cassivi	0-2
Nov. 26, 2003	vs. Grand Rapids	Marc Lamothe	Kari Lehtonen	0-3
Dec. 10, 2003	vs. Milwaukee	Wade Flaherty	Kari Lehtonen	0-2
Dec. 31, 2004	at Manitoba	Wade Flaherty	Michael Garnett	0-6
April 14, 2005	at San Antonio	Travis Scott	Kari Lehtonen	0-2
June 2, 2005*	vs. Philadelphia	Antero Niittymaki	Kari Lehtonen	0-1
Jan. 22, 2006	vs. Houston	Seamus Kotyk	Adam Berkhoel	0-4
Feb. 4, 2006	at Omaha	Brent Krahn	Michael Garnett	0-4
Jan. 12, 2007	vs. Wilkes-Barre/Scranton	Jeff Drouin-Deslauriers	Fred Brathwaite	0-1
Feb. 24, 2007	vs. Omaha	Curtis McElhinney	Michael Garnett	0-2
Oct. 27, 2007**	at Milwaukee	Pekka Rinne	Fred Brathwaite	0-1
Nov. 18, 2007	vs. San Antonio	David LeNeveu	Robert Gherson	0-4
Jan. 16, 2008	at Milwaukee	Pekka Rinne	Ondrej Pavelec/Robert Ghersor	n 0-4
March 20, 2008	at Houston	Anton Khudobin	Ondrej Pavelec	0-1
April 23, 2008*	at Milwaukee	Pekka Rinne	Ondrej Pavelec	0-2
Nov. 30, 2008	vs. Grand Rapids	Daniel Larsson	Robert Gherson	0-1
Feb. 20, 2009	vs. Milwaukee	Mark Dekanich	Ondrej Pavelec	0-1
April 1, 2009	at Peoria	Manny Legace	Ondrej Pavelec	0-3
Oct. 23, 2009^	vs. Manitoba	Cory Schneider	Manny Legace	0-1
Nov. 20, 2009	at Rockford	Joe Fallon	Drew MacIntyre	0-1

\* playoffs \*\* overtime ^ shootout

# ALL-TIME SHUTOUTS AGAINST (CONTINUED) — 88

#### DATE

## **OPPONENT** vs. Toronto

### **OPPOSING GOALTENDER**

March 12, 2010 March 28, 2010 April 3, 2010 April 17, 2010\* Oct. 20, 2010 Jan. 15, 2011 Nov. 27, 2011 Feb. 18. 2012^ Feb. 26, 2012\*\* March 3, 2012 March 11, 2012 Oct. 13. 2012^ Dec. 7. 2012 Jan. 23, 2013 March 23, 2013 April 20, 2013 Oct. 27. 2013 March 15, 2014 April 1, 2014^ May 16, 2014\* Nov. 18, 2014 Nov. 23, 2014 Jan. 3. 2015 Feb. 28, 2015 March 8, 2015 March 14, 2015 March 19, 2015 April 11, 2015 Jan. 29, 2016 Feb. 11, 2016 Feb. 23, 2016 March 5. 2016\*\* March 13, 2016 March 30, 2016 Jan. 21, 2017 April 20, 2017\* Nov. 8, 2017 Feb. 24, 2018

vs. Texas at San Antonio at Milwaukee vs. Abbotsford vs. Rockford vs. Peoria vs. Charlotte at Rockford at Milwaukee at Charlotte vs Rockford vs. Grand Rapids at Peoria at Peoria vs. Milwaukee vs. Charlotte vs. Texas vs. Milwaukee at Toronto at Adirondack vs. Rockford vs. Rockford vs. Grand Rapids at Lake Erie vs. Utica vs. Texas vs. Oklahoma Citv at Rockford at Cleveland vs. Grand Rapids at Milwaukee vs. Grand Rapids vs. Rockford vs. Milwaukee at Charlotte at Milwaukee at Manitoba

Joey MacDonald Brent Krahn Josh Tordjman Mark Dekanich Leland Irving Hannu Toivonen Ben Bishop John Muse Carter Hutton Jeremy Smith Mike Murphy Carter Hutton Tom McCollum Jake Allen Mike McKenna Magnus Hellberg John Muse Jack Campbell Scott Darling Drew MacIntyre Joni Ortio Mac Carruth Michael Leighton Petr Mrazek Calvin Pickard Jacob Markstrom Jack Campbell Laurent Brossoit Michael Leighton Brad Thiessen Jared Coreau Juuse Saros Jared Coreau Mac Carruth Marek Mazanec Tom McCollum Anders Lindback Fric Comrie

WOLVES GOALTENDER	SCORE
Drew MacIntyre	0-3
Drew MacIntyre/Peter Mannino	0-5
Drew MacIntyre	0-3
Peter Mannino/Drew MacIntyre	0-6
Edward Pasquale	0-3
Drew MacIntyre	0-1
Matt Climie	0-4
Eddie Lack	1-0
Eddie Lack	0-1
Matt Climie	0-6
Eddie Lack	0-4
Eddie Lack	1-0
Matt Climie	0-3
Joe Cannata	0-2
Matt Climie	0-3
Matt Climie	0-2
Jake Allen	0-5
Jake Allen	0-3
Jake Allen	0-1
Jake Allen	0-4
Jordan Binnington	0-3
Matt Climie	0-3
Matt Climie	0-3
Jordan Binnington/Matt Climie	0-5
Matt Climie	0-1
Matt Climie	0-4
Matt Climie	0-3
Matt Climie/Jordan Binnington	0-5
Jordan Binnington/Pheonix Cop	
Jordan Binnington	0-5
Jordan Binnington	0-5
Pheonix Copley	0-1
Pheonix Copley	0-4
Jordan Binnington	0-1
Ville Husso	0-1
Ville Husso	0-4
Kasimir Kaskisuo	0-3
Kasimir Kaskisuo	0-2

WOLVES CONTENDED

----

\* playoffs \*\* overtime ^ shootout

# ALL-TIME HAT TRICKS FOR - 97

DATE	WOLVES PLAYER	OPPONENT	OPPOSING GOALTENDER	RESULT	SCORE
Nov. 23, 1994	Steve Maltais	at Cleveland	Olie Sundstrom	W	7-4
March 4, 1995	Evgeny Davydov	at Cincinnati	Frederic Chabot	L	4-5
March 19, 1995	Steve Maltais	vs. Las Vegas	Clint Malarchuk (2)/Norm Foster (1)	W	7-3
Oct. 14, 1995	Steve Maltais	at Kansas City	Larry Dyck	W	6-1
Oct. 15, 1995	Steve Maltais	vs. Las Vegas	Pokey Reddick	W	4-2
Oct. 20, 1995	Rob Brown	vs. Milwaukee	Mark Laforest	W	5-4
Oct. 21, 1995	Steve Maltais	at Cleveland	Philippe DeRouville	W	5-2
Dec. 29, 1995	Dan Currie (4)	vs. Los Angeles	David Littman (3)/Chuck Thuss (1)	W	7-6
Feb. 21, 1996	Steve Maltais	vs. Los Angeles	Kay Whitmore	L	4-5
March 3, 1996	Rob Brown	vs. Indianapolis	Jimmy Waite	W	7-4
March 10, 1996	Steve Maltais	at Milwaukee	Mark Laforest	L	5-6
March 24, 1996	Dan Currie (4)	vs. Kansas City	Larry Dyck	W	10-3
May 12, 1996*	Greg Pankewicz	vs. Las Vegas	Pokey Reddick	L	4-6
Oct. 26, 1996	Rob Brown	vs. Cleveland	Patrick Lalime	W	7-4
Jan. 31, 1997	Brad Purdie	at Milwaukee	Danny Lorenz	W	6-0
Nov. 7, 1997	Ravil Gusmanov	at Cleveland	Mike Tamburro	W	5-3
Nov. 21, 1997	Steve Maltais	vs. Fort Wayne	Marc Magliarditi	W(S0)	4-3
March 17, 1998	Chris Marinucci	vs. Utah	Philippe DeRouville	W	6-4
April 11, 1998	Scott Pearson	vs. Michigan	Manny Fernandez	W	8-2
May 11, 1998*	Steve Larouche	vs. Milwaukee	Danny Lorenz	W	4-3
Dec. 2, 1998	Niklas Andersson	vs. Orlando	Maxime Gingras (1)/David Littman (2)	W	7-4
Jan. 9, 1999	Glenn Stewart	vs. Cincinnati	Jani Hurme	W	4-3
Jan. 23, 1999	Todd White	at Orlando	David Littman (2)/Scott Bailey (1)	W	7-3
Feb. 6, 1999	Steve Maltais	vs. Milwaukee	Chris Mason	SOL	5-6
Feb. 14, 1999	Chris Marinucci	vs. Orlando	Frederic Deschenes	W	5-1
April 2, 1999	Scott Pearson	at Grand Rapids	Neil Little	SOL	6-7
April 10, 1999	Steve Maltais	vs. Fort Wayne	Pokey Reddick	W	5-3
Oct. 17, 1999	Steve Maltais	at Manitoba	Jason Elliott	W	5-3
Jan. 28, 2000	Chris Marinucci	at Utah	Mike Buzak	W	4-1
Feb. 19, 2000	Chris Marinucci	vs. Utah	lan Gordon	SOL	3-4
March 24, 2000	Steve Maltais	vs. Manitoba	Manny Legace	W	6-5
Oct. 7, 2000	Mark Lawrence	at Cincinnati	Marc Magliarditi (2)/Bujar Amidovski (1)	W	8-3
Nov. 17, 2000	Niklas Andersson	at Cleveland	David Brumby	W	4-2
Dec. 19, 2000	Ted Drury	at Kansas City	Alfie Michaud	W	7-5
Feb. 4, 2001	Steve Maltais	vs. Kansas City	Alfie Michaud	W	3-1
Feb. 17, 2001	Guy Larose	at Utah	Mike Bales	W	5-2
Feb. 28, 2001	Jesse Belanger	vs. Detroit	Dieter Kochan	W	6-1
April 4, 2001	Ted Drury	vs. Cleveland	David Brumby	W	6-3
April 11, 2001	Steve Maltais	vs. Manitoba	Jeff Salajko	W	6-1
April 27, 2001*	Steve Larouche (4)	vs. Milwaukee	Chris Mason	W	5-2
Jan. 12, 2002	J.P. Vigier	vs. Cleveland	Vesa Toskala (2)/Seamus Kotyk (1)	W	7-3
Jan. 19, 2002	Dan Snyder	at Cincinnati	Ilya Bryzgalov	W	5-1
Feb. 15, 2002	Steve Maltais	at Philadelphia	Maxime Ouellet	W	5-1
March 29, 2002	Steve Maltais	at Utah	Andrew Allen	W(OT)	5-4
April 15, 2002*	Steve Maltais	at Grand Rapids	Martin Prusek	W	5-1
June 3, 2002*	Steve Maltais	vs. Bridgeport	Rick DiPietro	W(20T)	4-3
Nov. 27, 2002	Yuri Butsayev	vs. Utah	Jason Bacashihua	W	4-1
Jan. 24, 2003	Simon Gamache	at Worcester	Curtis Sanford	W	6-1
April 6, 2003	Steve Maltais	vs. San Antonio	Chris Mason	L	4-6
April 20, 2003*	Simon Gamache	at Hershey	Phil Sauve (2)/Peter Budaj (1)	W	6-0

\* playoffs

# ALL-TIME HAT TRICKS FOR (CONTINUED) - 97

Nov. 9, 2003Brian Swansonat HamiltonEric FichaudOTL4+5Feb. 21, 2004Steve Maltaisvs. HoustonKyle KettlesW643March 27, 2004Derek MacKenzievs. MiwaukeeJoey MacDonald(2)/Marc Lamothe (1)W8+2Oct. 27, 2004Brad Larsenvs. Scan AntonioPatrick Deskochers (1)/Travis Scott (2)W7+1Feb. 2, 2005Brad Larsenvs. NoustonJosh HardingW (0T)3-2March 23, 2005Cory Laroseat CincinnatiLiya Bryzaplav (2)/Frederic Cassivi (1)W5-2Jan. 18, 2006Derek MacKenzievs. OmahaCurtis McElhinneyW7-3Oct. 7, 2006Jason Krogat PeoriaMarek Schwarz (1)/Jason Bacashihua (2)W10-5Nov. 42, 2006Brett Sterlingat OmahaBrent KrahnW6-3Dec. 12, 2006Brett Sterlingat OnahaDan Ellis (2)/Tobias Stephan (1)W7-3Dec. 12, 2006Brett Sterlingat OnahaDan Ellis (2)/Tobias Stephan (1)W7-3Dec. 21, 2006Brett Sterlingvs. PeoriaChris Beckford-TseuW4-3Nov. 29, 2007Brett Sterlingvs. PeoriaChris Beckford-TseuW7-3Dec. 18, 2007Jason Krogvs. TorontoScott ClemmensenW4-3Jan. 5, 2008Darren Haydarat MilwaukeePekka RinneW4-3Jan. 5, 2010Darren Haydarat MilwaukeePekka RinneW5-2Jan. 5, 2010 <th>DATE</th> <th>WOLVES PLAYER</th> <th>OPPONENT</th> <th>OPPOSING GOALTENDER</th> <th>RESULT</th> <th>SCORE</th>	DATE	WOLVES PLAYER	OPPONENT	OPPOSING GOALTENDER	RESULT	SCORE
Feb. 21, 2004Steve Maltaisvs. HoustonKyle KettlesW6-3March 27, 2004Derek MacKenzievs. MilwaukeWade Flaherty42April 23, 2004Brad Larsenvs. San AntonioPatrick Deskochers (I)/Travis Scott (2)WFeb. 2, 2005Lonny Bohonosat SyracuseKarl CoehringWMarch 23, 2005Lonny Bohonosat SyracuseKarl CoehringW760Ay 9, 2005*Cory Laroseat CincinnatiII ya Bryzgalov (2)/Frederic Cassivi (1)W720Jan. 18, 2006Derek MacKenzievs. OmahaCurtis McElhinneyW73700C.7, 2006Jason Krogat PeoriaMarek Schwarz (I)/Jason Bacashihua (2)W10-5Nov. 4, 2006Jason Krogat PeoriaMarek Schwarz (I)/Jason Bacashihua (2)W10-5Nov. 2, 2006Brett Sterlingat OmahaBrent KrahnW6-3Nov. 2, 2007Brett Sterlingat San AntonioDavid LeNeveuW4-3March 14, 2007Brett Sterlingvs. PeoriaChris Beckford-TseuW(01)4-3Dec. 12, 2006Brett Sterlingvs. PeoriaChris Beckford-TseuW(01)4-3Dec. 21, 2007Jeste Sterlingvs. PeoriaChris Beckford-TseuW(01)4-3Dec. 22, 2007Brett Sterlingvs. PeoriaChris Beckford-TseuW(01)4-3Dec. 23, 2007Jeet Sterlingvs. NontonScott ClemmensenW4-3Jan. 5,	Nov. 9, 2003					4-5
March 27, 2004Derek MacKenzievs. KiliwaukeeWade FlahertyW4-2April 23, 2004*Derek MacKenzievs. Grand RapidsJoey MacDonald(2)/Marc Lamothe (I)W8-2Cct 27, 2004Brad Larsenvs. San AntonioPatrick bes/choches (I)/Tavis Scott (2)W7-1Feb. 2, 2005Brad Larsenvs. HoustonJosh HardingW(OT)3-2March 23, 2005Lonny Bohonosat SyracuseKarl GoehringW7-6Any 9, 2005*Cory Laroseat CincinadtiHy Bryzgalov (2)/Frederic Cassivi (I)W5-2Jan. 18, 2006Derek MacKenzievs. OmahaCurtis McElhinneyW7-3Oct. 7, 2006Jason Krogat PeoriaMarek Schwarz (I)/Jason Bacashihua (2)W10-5Nov. 4, 2006Brett Sterlingat OmahaBrent KrahnW6-3Dec. 12, 2006Brett Sterlingat San AntonioDan Ellis (2)/Tobias Stephan (I)W7-3Dec. 21, 2006Brett Sterlingvs. PeoriaChris Beckford-TseuW4-3Nov. 22, 2007Jesse Schultzat Guad CityKevin LalandeW7-1Nov. 29, 2007Brett Sterlingvs. PeoriaChris Beckford-TseuW(OT)4-3Jan. 5, 2008Darren Haydarat MilwaukeePekka RinneW6-3Jan. 5, 2008Darren Haydarat MilwaukeePekka RinneW6-3Jan. 5, 2010Darren Haydarat Lake ErieTrevor CannW (OT)6-5 <tr< td=""><td></td><td>Steve Maltais</td><td>vs. Houston</td><td>Kyle Kettles</td><td>W</td><td>6-3</td></tr<>		Steve Maltais	vs. Houston	Kyle Kettles	W	6-3
April 23, 2004*Derek MacKenzievs. Grand RapidsJoey MacDonald(2)/Marc Lamothe (1)W8-2Oct. 27, 2004Brad Larsenvs. San AntonioPatrick beskochers (1)/Travis Scott (2)W7-1Feb. 2, 2005Brad Larsenvs. HoustonJosh HardingWW(0T)3-2March 23, 2005Lonny Bohonosat SyracuseKarl GoehringW7-6May 9, 2005*Corry Laroseat CincinnatiIlya Bryzgalov (2)/Frederic Cassivi (1)W5-2Jan. 18, 2006Derek MacKenzievs. OmahaCurtis McElhinneyW7-3Oct. 7, 2006Jason Krogat PeoriaMarek SchwarzW5-0Nov. 4, 2006Brett Sterlingat OmahaBrent KrahnW6-3Dec. 12, 2006Brett Sterlingat San AntonioDavid LeNeveuW4-3Nov. 2, 2007Brett Sterlingvs. PeoriaChris Beckford-TseuW4-3Nov. 2, 2007Brett Sterlingvs. PeoriaChris Beckford-TseuW4-3Nov. 2, 2007Brett Sterlingvs. PeoriaChris Beckford-TseuW4-3Nov. 2, 2007Joel Kwiatkowskiat MilwaukeePekka RinneW6-3Jan. 5, 2008Jason Krogvs. TorontoScott ClemmensenW4-3Jan. 5, 2010Parter Nardyvs. Brent KarlineW5-2Feb. 4, 2009Jason Krogvs. TorontoScott ClemmensenW4-3Jan. 5, 2010Parter Nardys. San AntonioJusti		Derek MacKenzie	vs. Milwaukee	1	W	4-2
Oct. 27, 2004         Brad Larsen         vs. San Antonio         Patrick besRochers (II)/Travis Scott (2)         W         7-1           Feb. 2, 2005         Brad Larsen         vs. Houston         Josh Harding         W (OT)         3-2           March 23, 2005         Lonny Bhonos         at Syracuse         Karl Goehring         W         7-6           May 9, 2005*         Cory Larose         at Cincinnati         Ilya Bryzgalov (2)/Frederic Cassivi (I)         W         5-2           Jan. 18, 2006         Derek MacKenzie         vs. Omaha         Curtis McElhinney         W         7-3           Oct. 7, 2006         Jason Krog         at Peoria         Marek Schwarz (I)/Jason Bacashihua (2)         W         10-5           Nov. 2, 2006         Brett Sterling         at Canad Thrain         Brett Krahn         W         6-3           Nov. 2, 2007         Brett Sterling         at San Antonio         David LeNveu         W         4-3           Nov. 2, 2007         Brett Sterling         vs. Peoria         Chris Beckford-Tseu         W (0T)         4-3           Nov. 2, 2007         Brett Sterling         vs. Peoria         Chris Beckford-Tseu         W (0T)         4-3           June 10, 2008*         Jason Krog         vs. Toronto         Sout (Clemmensen		Derek MacKenzie	vs. Grand Rapids		W	8-2
Feb. 2, 2005Brad Larsenvs. HoustonJosh HardingW (0T)3-2March 23, 2005Lonny Bohonosat SyracuseKarl GoehringW7-6May 9, 2005*Cory Laroseat CincinnatiIlya Bryzgalov (2)/Frederic Cassivi (1)W7-3Oct, 7, 2006Jason Krogat PeoriaMarek SchwarzW5-0Nov. 4, 2006Jason Krogat PeoriaMarek Schwarz (1)/Jason Bacashihua (2)W10-5Nov. 22, 2006Brett Sterlingat OmahaBrent KrahnW6-3Dec. 12, 2006Cory Laroseat IowaDar Ellis (2)/Tobias Stephan (1)W7-3Dec. 12, 2006Brett Sterlingat San AntonioDavid LeNeveuW4-3Nov. 2, 2007Brett Sterlingvs. PeoriaChris Beckford-TseuW4-3Nov. 2, 2007Brett Sterlingvs. PeoriaChris Beckford-TseuW4-3Dec. 15, 2007Joel Kwiatkowskiat MiwaukeePekka RinneW4-3Jan. 5, 2008Darren Haydarat MiwaukeePekka RinneW4-3Jane 10, 2008*Jason Krogvs. TorontoScott ClemmensenW4-3Joue 10, 2008*Jason Krogvs. San AntonioJustin PoggeW7-4Nov. 2, 2010Paul Postmavs. San AntonioJustin PoggeW7-4Joue 10, 2008*Jason Krogvs. San AntonioJustin PoggeW7-4Joue 10, 2008*Jason Krogvs. San AntonioJustin PoggeW		Brad Larsen	,		W	7-1
March 23, 2005Lonny Bohonosat SyracuseKarl GoehringW7-6May 9, 2005*Cory Laroseat CincinnatiIlya Bryzgalov (2)/Frederic Cassivi (1)W5-2Jan, 18, 2006Derek MacKenzievs. OmahaCurtis McElhinneyW7-3Oct. 7, 2006Jason Krogat PeoriaMarek Schwarz (1)/Laon Bacashihua (2)W10-5Nov. 42, 2006Brett Sterlingat OmahaBrent KrahnW6-3Dec. 12, 2006Brett Sterlingat San AntonioDari Ellis (2)/Tobias Stephan (1)W7-3Dec. 12, 2006Brett Sterlingvs. PeoriaChris Beckford-TseuW4-3March 14, 2007Brest Sterlingvs. PeoriaChris Beckford-TseuW4-3Nov. 2, 2007Jesse Schultzat UavaPhilippe Sauve/Tobias Stephan (1)W7-3Dec. 18, 2007Joet Kinkowskiat MilwaukeePekka RinneW4-3Jan. 5, 2007Kevin Doellat IowaPhilippe Sauve/Tobias StephanW0-2Jan. 5, 2007Joet Kinkowskiat MilwaukeePekka RinneW4-3June 10, 2008*Jason Krogvs. TorontoScott ClemmesenW4-3June 10, 2008*Jason Krogvs. NatonioJustin PoggeW7-4Nov. 5, 2010Paul Postmavs. San AntonioJustin PoggeW7-4Nov. 5, 2010Pauren Haydarat Grand RapidsTom McCollum0T4-5Jan. 5, 2011Nigel Dawes (4)vs. Toro		Brad Larsen	vs. Houston		W (OT)	3-2
May 9, 2005*         Cory Larose         at Cincinnati         Ilya Bryzgalov (2)/Frederic Cassivi (1)         W         5-2           Jan. 18, 2006         Derek MacKenzie         vs. Omaha         Curtis McElhinney         W         7-3           Oct. 7, 2006         Jason Krog         at Peoria         Marek Schwarz (1)/Jason Bacashihua (2)         W         10-5           Nov. 4, 2006         Jason Krog         at Omaha         Brent Krahn         W         6-3           Dec. 12, 2006         Cory Larose         at Iowa         Dane Illis (2)/Tobias Stephan (1)         W         7-3           Dec. 21, 2006         Brett Sterling         vs. Peoria         Chris Beckford-Tseu         W         4-3           Nov. 22, 2007         Brett Sterling         vs. Peoria         Chris Beckford-Tseu         W (0T)         4-3           Nov. 29, 2007         Brett Sterling         vs. Feoria         Chris Beckford-Tseu         W (0T)         4-3           Dec. 15, 2007         Kevin Doell         at Niwaukee         Pekka Rinne         W         4-3           Jan. 5, 2007         Joeg Krabus         at Milwaukee         Pekka Rinne         W         4-3           June 10, 2008*         Jason Krog         vs. Toronto         Scott Clemmensen         W         <		Lonny Bohonos	at Svracuse	Karl Goehring	W	7-6
Jan. 18, 2006Derek MacKenzievs. OmahaCurtis McElhinneyW7-3Oct. 7, 2006Jason Krogat PeoriaMarek SchwarzW5-0Nov. 4, 2006Jason Krogat PeoriaMarek Schwarz (1)/Jason Bacashihua (2)W10-5Nov. 22, 2006Brett Sterlingat OmahaBrent KrahnW6-3Dec. 12, 2006Cory Laroseat IowaDan Ellis (2)/Tobias Stephan (1)W7-3Dec. 12, 2007Brett Sterlingvs. PeoriaChris Beckford-TseuW4-3Mov. 2, 2007Brett Sterlingvs. PeoriaChris Beckford-TseuW (0T)4-3Dec. 12, 2007Joett Sterlingvs. PeoriaChris Beckford-TseuW (0T)4-3Dec. 28, 2007Joett Kwint Kowskiat IlwaPillippe Sauve/Tobias StephanW10-2Dec. 28, 2007Joet Kwint Krogvs. TorontoScutt ClemmensenW4-3June 10, 2008*Jason Krogvs. TorontoScutt ClemmensenW4-1June 10, 2008*Jason Krogvs. San AntonioJustin PoggeW7-4Nov. 2, 2010Darren Haydarat Lake FrieTrevor CannW (0T)6-5Nov. 2, 2010Darren Haydarat Lake FrieTrevor CannW (0T)4-3Jan. 5, 2011Nigel Dawes (4)vs. TorontoJussin PoggeW7-4Nov. 2, 2010Andre Deveauxvs. Lake ErieJason BacashihuaW5-2Feb. 21, 2010Andre Deveauxvs. Lake ErieJor		,	,		W	5-2
Oct. 7, 2006Jason Krogat PeoriaMarek SchwarzW5-0Nov. 4, 2006Brett Sterlingat OmahaBrent KrahnW6-3Dec. 12, 2006Brett Sterlingat OmahaBrent KrahnW6-3Dec. 21, 2006Brett Sterlingat San AntonioDavid LeNeveuW4-3March 14, 2007Brett Sterlingvs. PeoriaChris Beckford-TseuW4-3Nov. 2, 2007Brett Sterlingvs. PeoriaChris Beckford-TseuWW7-1Nov. 29, 2007Brett Sterlingvs. PeoriaChris Beckford-TseuWW10-2Dec. 28, 2007Joel Kwiatkowskiat MiwaukeePekka RinneW4-3Jan. 5, 2008Darren Haydarat MiwaukeePekka RinneW4-3June 10, 2008*Jason Krogvs. TorontoScott ClemmensenW4-1June 10, 2008Jason Krogvs. San AntonioJustin PoggeW7-1Nov. 5, 2010Darren Haydarat Lake ErieTrevor CannW (OT)6-5Nov. 5, 2010Darren Haydarat Lake ErieTrevor CannW (OT)6-5Nov. 5, 2010Darren Haydarat Cand RapidsTom McCollumOTL4-5Jan. 6, 2011Mark Mancariat Grand RapidsTom McCollumOTL4-5Jan. 6, 2011Mark Mancarivs. Oklahoma CityDavid LeNeveu (2)/Olivier Roy (1)W4-1Jan. 5, 2013Brett Sterlingvs. PeoriaBen BishopW5-2		,			W	7-3
Nov. 4, 2006Jason Krogat PeoriaMarek Schwarz (I)/Jason Bacashihua (2)W10-5Nov. 22, 2006Brett Sterlingat OmahaBrent KrahnW6-3Dec. 12, 2006Cory Laroseat IowaDan Ellis (2)/Tobias Stephan (I)W7-3Dec. 21, 2006Brett Sterlingvs. PeoriaChris Beckford-TseuW4-3March 14, 2007Brett Sterlingvs. PeoriaChris Beckford-TseuW4-3Nov. 2, 2007Jesse Schultzat Quad CityKevin LalandeW7-1Nov. 29, 2007Brett Sterlingvs. PeoriaChris Beckford-TseuW010-2Dec. 15, 2007Kevin Doellat IowaPhilippe Sauve/Tobias StephanW10-2Dec. 28, 2007Joel Kwiatkowskiat MilwaukeePekka RinneW6-3Jan. 5, 2008Darren Haydarat MilwaukeePekka RinneW6-3June 10, 2008*Jason Krogvs. TorontoScott ClemmensenW4-1June 10, 2008*Jason Krogvs. San AntonioJustin PoggeW7-4Nov. 5, 2010Darren Haydarat Lake ErieTrevor CannW (0T)6-5Jan. 5, 2011Nigel Dawes (4)vs. TorontoJussi Rynnas (2)/Ben Scrivens (1)W9-3Dec. 3, 2011Mark Mancarivs. Oklahoma CityDavid LeNeveu (2)/Olivier Roy (1)W4-1April 15, 2012Mickas Jensenvs. PeoriaJordan BinningtonW4-2 <trr>Jan. 6, 2012Mark Mancari</trr>		Jason Krog	at Peoria	,	W	5-0
Nov. 22, 2006Brett Sterling at LowaBrent KrahnW6-3 Cary Larose at LowaDan Ellis (2)/Tobias Stephan (1)W7-3 Tobias Stephan (1)W4-3 Tobias Stephan (1)W4-3 Tobias Stephan (1)M7-3 Tobias Stephan (1)M7-3 <td></td> <td>Jason Krog</td> <td>at Peoria</td> <td>Marek Schwarz (1)/Jason Bacashihua (2)</td> <td>W</td> <td>10-5</td>		Jason Krog	at Peoria	Marek Schwarz (1)/Jason Bacashihua (2)	W	10-5
Dec. 12, 2006Cory Laroseat IowaDan Ellis (2)/Tobias Stephan (1)W7-3Dec. 21, 2006Brett Sterlingat San AntonioDavid LeNeveuW4-3March 14, 2007Brett Sterlingvs. PeoriaChris Beckford-TseuW4-3Nov. 2, 2007Jesse Schultzat Ouad CityKevin LalandeW7-1Nov. 28, 2007Brett Sterlingvs. PeoriaChris Beckford-TseuW (0T)4-3Dec. 15, 2007Kevin Doellat IowaPhilippe Sauve/Tobias StephanW10-2Dec. 28, 2007Joel Kwiatkowskiat MilwaukeePekka RinneW4-3Jan. 5, 2008Darren Haydarat MilwaukeePekka RinneW4-3June 10, 2008*Jason Krogvs. TorontoScott ClemmensenW4-1June 10, 2008*Jason Krogvs. San AntonioJustin PoggeW7-4Nov. 5, 2010Paul Postmavs. San AntonioJustin PoggeW7-4Nov. 5, 2010Andre Deveauxvs. Lake ErieTrevor CannW (0T)6-5Nov. 21, 2010Andre Deveauxvs. Lake ErieJason BacashihuaW5-2Jan. 6, 2012Mick Buccoat Grand RapidsTom McCollum0TL4-5Jan. 6, 2012Mick Buccoat PeoriaBen BishopW5-2March 4, 2012Mark Mancarivs. NeoriaJordan BinningtonW5-2March 4, 2012Mark Mancarivs. NeoriaDavid LeNeveu (2)/Olivier Roy (1)4-1		,	at Omaha	Brent Krahn	W	6-3
March 14, 2007Brett Sterlingvs. PeoriaChris Beckford-TseuW4-3Nov. 2, 2007Jesse Schultzat Quad CityKevin LalandeW71Nov. 29, 2007Brett Sterlingvs. PeoriaChris Beckford-TseuW (OT)4-3Dec. 15, 2007Kevin Doellat IowaPhilippe Sauve/Tobias StephanW10-2Dec. 28, 2007Joel Kwiatkowskiat MilwaukeePekka RinneW4-3Jan. 5, 2008Darren Haydarat MilwaukeePekka RinneW4-3June 10, 2008*Jason Krogvs. TorontoScott ClemmensenW4-1June 10, 2008*Jason Krogvs. Sies-Barre/Scranton John CurryW5-1Feb. 4, 2009Joey Crabbvs. Son AntonioJustin PoggeW7-4Nov. 5, 2010Darren Haydarat Lake ErieTrevor CannW (OT)6-5Nov. 5, 2010Darren Haydarat Grand RapidsTom McCollumOTL4-5Jan. 5, 2011Nigel Dawes (4)vs. TorontoJussi Rynnas (2)/Ben Scrivens (1)W9-3Dec. 3, 2011Mark Mancariat Grand RapidsTom McCollumOTL4-5Jan. 6, 2012Mike Ducoat PeoriaBen BishopW5-2March 4, 2012Mark Mancarivs. PeoriaMard IahringW3-1April 15, 2012Nicklas Jensenvs. PeoriaMile McCollumW4-2Jan. 11, 2013Brett Sterlingat AbbotsfordLake ErieSami AittokallioW<		,	at Iowa	Dan Ellis (2)/Tobias Stephan (1)	W	7-3
March 14, 2007Brett Sterlingvs. PeoriaChris Beckford-TseuW4-3Nov. 2, 2007Jesse Schultzat Quad CityKevin LalandeW7-1Nov. 29, 2007Brett Sterlingvs. PeoriaChris Beckford-TseuW (OT)4-3Dec. 15, 2007Kevin Doellat IowaPhilippe Sauve/Tobias StephanW10-2Dec. 28, 2007Joel Kwiatkowskiat MilwaukeePekka RinneW4-3Jan. 5, 2008Darren Haydarat MilwaukeePekka RinneW4-3June 10, 2008*Jason Krogvs. TorontoScott ClemmensenW4-1June 10, 2008Jason Krogvs. Sies-Barre/ScrantonJohn CurryW5-2Feb. 4, 2009Joey Crabbvs. San AntonioJustin PoggeW7-4Nov. 5, 2010Darren Haydarat Lake ErieTrevor CannW (OT)6-5Nov. 21, 2010Andre Deveauxvs. Lake ErieJason Scrivens (1)W9-3Jan. 5, 2011Nike Ducoat PeoriaBen BishopW5-2Jan. 6, 2012Mike Ducoat PeoriaBen BishopW5-2Jan. 11, 2013Brett Sterlingvs. NeoriaJorda BinningtonW4-2Jan. 11, 2013Brett Sterlingvs. PeoriaMike McKennaW (OT)4-3Arrill 5, 2013Darren Haydarvs. PeoriaMike McKennaW (OT)4-3Arrill 5, 2013Darren Haydarvs. PeoriaMike McKennaW (OT)4-3A	Dec. 21, 2006	Brett Sterling	at San Antonio	David LeNeveu	W	4-3
Nov. 2, 2007Jesse Schultzat Quad CityKevin LalandeW7-1Nov. 29, 2007Brett Sterlingvs. PeoriaChris Beckford-TseuW (OT)4-3Dec. 15, 2007Kevin Doellat IowaPhilippe Sauve/Tobias StephanW10-2Dec. 28, 2007Joel Kwiatkowskiat MilwaukeePekka RinneW4-3Jan. 5, 2008Darren Haydarat MilwaukeePekka RinneW6-3May 16, 2008*Jason Krogvs. TorontoScott ClemmensenW4-1June 10, 2008*Jason Krogvs. Wikes-Barre/ScrantonJohn CurryW5-2Feb. 4, 2009Joey Crabbvs. PeoriaBen BishopW7-4Nov. 5, 2010Darren Haydarat Lake ErieTrevor CannW (OT)6-5Nov. 21, 2010Andre Deveauxvs. San AntonioJussi Rynnas (2)/Ben Scrivens (1)W9-3Jan. 5, 2011Nigel Dawes (4)vs. TorontoJussi Rynnas (2)/Ben Scrivens (1)W9-3Jan. 6, 2012Mirk Mancariat Grand RapidsTorm McCollumOTL4-5Jan. 6, 2012Nicklas Jensenvs. Oklahoma CityDavid LeNeveu (2)/Olivier Roy (1)W4-1April 15, 2012Nicklas Jensenvs. PeoriaJordan BinningtonW4-2Jan. 11, 2013Brett Sterlingat AbbotsfordLeland IrvingW3-1March 4, 2012Narch Mancarivs. NeoriaAmike McKennaW (OT)4-3March 29, 2013Brett Sterling		,	vs. Peoria	Chris Beckford-Tseu	W	4-3
Nov. 29, 2007Brett Sterlingvs. PeoriaChris Beckford-TseuW (0T)4-3Dec. 15, 2007Kevin Doellat IowaPhilippe Sauve/Tobias StephanW10-2Dec. 28, 2007Joel Kwiatkowskiat MilwaukeePekka RinneW4-3Jan. 5, 2008Darren Haydarat MilwaukeePekka RinneW4-3Jan. 5, 2008Jason Krogvs. TorontoScott ClemmensenW4-1June 10, 2008*Jason Krogvs. Wilkes-Barre/ScrantonJohn CurryW5-2Feb. 4, 2009Joey Crabbvs. San AntonioJustin PoggeW7-4Nov. 5, 2010Darren Haydarat Lake ErieTrevor CannW (0T)6-5Nov. 21, 2010Andre Deveauxvs. Lake ErieJason BacashihuaW5-2Jan. 5, 2011Nigel Dawes (4)vs. TorontoJussi Rynnas (2)/Ben Scrivens (1)W9-3Dec. 3, 2011Mark Mancariat Grand RapidsTom McCollumOTL4-5Jan. 6, 2012Mike Ducoat PeoriaBen BishopW5-2March 4, 2012Mark Mancarivs. Oklahoma CityDavid LeNeveu (2)/Olivier Roy (1)W4-1April 15, 2012Nicklas Jensenvs. PeoriaJordan BinningtonW4-2Jan. 11, 2013Brett Sterlingat AbbotsfordLeland IrvingW3-1Feb. 5, 2013Darren Haydarvs. Lake ErieSami AittokallioW5-2Dec. 27, 2013Sergey Andronovat Lake ErieSam			at Quad City	Kevin Lalande	W	7-1
Dec. 28, 2007Joel Kwiatkowskiat MilwaukeePekka RinneW4-3Jan. 5, 2008Darren Haydarat MilwaukeePekka RinneW6-3May 16, 2008*Jason Krogvs. TorontoScott ClemmensenW4-1June 10, 2008*Jason Krogvs. Wilkes Barre/ScrantonJohn CurryW5-2Feb. 4, 2009Joey Crabbvs. PeoriaBen BishopW5-1Feb. 21, 2010Paul Postmavs. San AntonioJustin PoggeW7-4Nov. 5, 2010Darren Haydarat Lake ErieTrevor CannW (OT)6-5Nov. 21, 2010Andre Deveauxvs. SorontoJussi Rynnas (2)/Ben Scrivens (1)W9-3Dec. 3, 2011Migel Dawes (4)vs. TorontoJussi Rynnas (2)/Ben Scrivens (1)W9-3Dec. 3, 2011Mark Mancariat Grand RapidsTom McCollumOTL4-5Jan. 6, 2012Mike Ducoat PeoriaBen BishopW5-2March 4, 2012Nicklas Jensenvs. PeoriaJordan BinningtonW4-2Jan. 11, 2013Brett Sterlingvs. Lake ErieSami AittokallioW5-2Narch 29, 2013Darren Haydarvs. Lake ErieSami AittokallioW5-2Nov. 5, 2014Ty Rattieat RochesterNathan Lieuwen (1)/Andrey Makarov (2)W7-4March 29, 2013Brett Sterlingvs. Lake ErieSami AittokallioW5-2Nov. 5, 2014Ty Rattieat RochesterNathan Lieuwen (	Nov. 29, 2007	Brett Sterling	vs. Peoria	Chris Beckford-Tseu	W (OT)	4-3
Jan. 5, 2008 May 16, 2008* Jason KrogDarren Haydar vs. Torontoat Milwaukee 	Dec. 15, 2007	Kevin Doell	at Iowa	Philippe Sauve/Tobias Stephan	W	10-2
May 16, 2008*Jason Krogvs. TorontoScott ClemmensenW4-1June 10, 2008*Jason Krogvs. Wilkes-Barre/ScrantonJohn CurryW5-2Feb. 4, 2009Joey Crabbvs. PeoriaBen BishopW5-1Feb. 21, 2010Paul Postmavs. San AntonioJustin PoggeW7-4Nov. 5, 2010Darren Haydarat Lake ErieTrevor CannW (0T)6-5Nov. 21, 2010Andre Deveauxvs. Lake ErieJason BacashihuaW5-2Jan. 5, 2011Nigel Dawes (4)vs. TorontoJussi Rynas (2)/Ben Scrivens (1)W9-3Dec. 3, 2011Mark Mancariat Grand RapidsTom McCollumOTL4-5Jan. 6, 2012Mike Ducoat PeoriaBen BishopW5-2March 4, 2012Mark Mancarivs. Oklahoma CityDavid LeNeveu (2)/Olivier Roy (1)W4-1April 15, 2012Nicklas Jensenvs. PeoriaJordan BinningtonW4-2Jan. 11, 2013Brett Sterlingat AbbotsfordLeland IrvingW3-1Feb. 5, 2013Darren Haydarvs. PeoriaMike McKennaW (0T)4-3March 29, 2013Brett Sterlingvs. Lake ErieSami AittokallioW5-2Nov. 15, 2014Ty Rattieat RochesterNatan Lieuwen (1)/Andrey Makarov (2)W7-4March 27, 2015Spencer Asuchakvs. MaintobaEric CorreieW8-2Jan. 7, 2016Pat Cannoneat Grand RapidsJared	Dec. 28, 2007	Joel Kwiatkowski	at Milwaukee	Pekka Rinne	W	4-3
June 10, 2008*Jason Krogvs. Wilkes-Barre/ScrantonJohn CurryW5-2Feb. 4, 2009Joey Crabbvs. PeoriaBen BishopW5-1Feb. 21, 2010Paul Postmavs. San AntonioJustin PoggeW7-4Nov. 5, 2010Darren Haydarat Lake ErieTrevor CannW (OT)6-5Nov. 21, 2010Andre Deveauxvs. Lake ErieJason BacashihuaW5-2Jan. 5, 2011Nigel Dawes (4)vs. TorontoJussi Rynnas (2)/Ben Scrivens (1)W9-3Dec. 3, 2011Mark Mancariat Grand RapidsTom McCollumOTL4-5Jan. 6, 2012Mike Ducoat PeoriaBen BishopW5-2March 4, 2012Mark Mancarivs. Oklahoma CityDavid LeNeveu (2)/Olivier Roy (1)W4-1April 15, 2012Nicklas Jensenvs. PeoriaJordan BinningtonW4-2Jan. 11, 2013Brett Sterlingvs. Lake ErieSami AittokallioW5-2Dec. 27, 2013Bertt Sterlingvs. Lake ErieSami AittokallioW5-2Dec. 27, 2013Sergey Andronovat Lake ErieSami AittokallioW4-0March 8, 2014Pat Cannoneat RochesterNathan Lieuwen (1)/Andrey Makarov (2)W7-4March 7, 2015Magnus Paajarviat MilwaukeeMarek Mazanec (1)/Magnus Hellberg (1)/EN (1)8-4Dec. 2, 2015Spencer Asuchakvs. ManitobaEric CorrieW8-2Jan. 17, 2016Pat Cannone<	Jan. 5, 2008	Darren Haydar	at Milwaukee	Pekka Rinne	W	6-3
Feb. 4, 2009Joey Crabbvs. PeoriaBen BishopW5-1Feb. 21, 2010Paul Postmavs. San AntonioJustin PoggeW7-4Nov. 5, 2010Darren Haydarat Lake ErieTrevor CannW (OT)6-5Nov. 21, 2010Andre Deveauxvs. Lake ErieJason BacashihuaW5-2Jan. 5, 2011Nigel Dawes (4)vs. TorontoJussi Rynnas (2)/Ben Scrivens (1)W9-3Dec. 3, 2011Mark Mancariat Grand RapidsTom McCollumOTL4-5Jan. 6, 2012Mike Ducoat PeoriaBen BishopW5-2March 4, 2012Mark Mancarivs. NeoriaJordan BinningtonW4-2Jan. 11, 2013Brett Sterlingat AbbotsfordLeland IrvingW3-1Feb. 5, 2013Darren Haydarvs. PeoriaMike McKennaW (OT)4-3March 29, 2013Brett Sterlingvs. Lake ErieSami AittokallioW5-2Dec. 27, 2013Sergey Andronovat Lake ErieSami AittokallioW5-2Nov. 15, 2014Ty Rattieat RochesterNathan Lieuwen (1)/Andrey Makarov (2)W7-4March 27, 2015Spencer Asuchakvs. ManitobaEric ComrieW8-2Jan. 17, 2016Pat Cannoneat RockfordLars JohanssonW6-2Jan. 17, 2016Pat Cannoneat RockfordLars JohanssonW6-2Dec. 32, 2016Wade Meganat RockfordLars StalockW5-2 </td <td>May 16, 2008*</td> <td>Jason Krog</td> <td>vs. Toronto</td> <td>Scott Clemmensen</td> <td>W</td> <td>4-1</td>	May 16, 2008*	Jason Krog	vs. Toronto	Scott Clemmensen	W	4-1
Feb. 21, 2010Paul Postmavs. San AntonioJustin PoggeW7-4Nov. 5, 2010Darren Haydarat Lake ErieTrevor CannW (OT)6-5Nov. 21, 2010Andre Deveauxvs. Lake ErieJason BacashihuaW5-2Jan. 5, 2011Nigel Dawes (4)vs. TorontoJussi Rynnas (2)/Ben Scrivens (1)W9-3Dec. 3, 2011Mark Mancariat Grand RapidsTom McCollumOTL4-5Jan. 6, 2012Mike Ducoat PeoriaBen BishopW5-2March 4, 2012Mark Mancarivs. Oklahoma CityDavid LeNeveu (2)/Olivier Roy (1)W4-1April 15, 2012Nicklas Jensenvs. PeoriaJordan BinningtonW4-2Jan. 11, 2013Brett Sterlingat AbbotsfordLeland IrvingW3-1Feb. 5, 2013Darren Haydarvs. PeoriaMike McKennaW (OT)4-3March 29, 2013Brett Sterlingvs. Lake ErieSami AittokallioW5-2Nov. 15, 2014Ty Rattieat RochesterNathan Lieuwen (1)/Andrey Makarov (2)W7-2Nov. 15, 2014Ty Rattieat RochesterNathan Lieuwen (1)/Magnus Hellberg (1)/EN (1)W8-4Jan. 7, 2016Pat Cannoneat Grand RapidsJared CoreauW (OT)4-3Jan. 7, 2016Pat Cannoneat Grand RapidsJared CoreauW (OT)4-3Jan. 26, 2016Pat Cannoneat lowaJared CoreauW (OT)4-3Jan. 26, 2016Pat Cannone </td <td>June 10, 2008*</td> <td>Jason Krog</td> <td>vs. Wilkes-Barre/Scranton</td> <td>John Curry</td> <td>W</td> <td>5-2</td>	June 10, 2008*	Jason Krog	vs. Wilkes-Barre/Scranton	John Curry	W	5-2
Nov. 5, 2010Darren Haydarat Lake ErieTrevor CannW (OT)6-5Nov. 21, 2010Andre Deveauxvs. Lake ErieJason BacashihuaW5-2Jan. 5, 2011Nigel Dawes (4)vs. TorontoJussi Rynnas (2)/Ben Scrivens (1)W9-3Dec. 3, 2011Mark Mancariat Grand RapidsTom McCollumOTL4-5Jan. 6, 2012Mike Ducoat PeoriaBen BishopW5-2March 4, 2012Mark Mancarivs. Oklahoma CityDavid LeNeveu (2)/Olivier Roy (1)W4-1April 15, 2012Nicklas Jensenvs. PeoriaJordan BinningtonW4-2Jan. 11, 2013Brett Sterlingat AbbotsfordLeland IrvingW3-1Feb. 5, 2013Darren Haydarvs. PeoriaMike McKennaW (OT)4-3March 29, 2013Brett Sterlingvs. Lake ErieSami AittokallioW5-2Dec. 27, 2013Sergey Andronovat Lake ErieSami AittokallioW5-2Nov. 15, 2014Ty Rattieat RochesterNathan Lieuwen (1)/Andrey Makarov (2)W7-2Nov. 15, 2015Magnus Paajarviat MilwaukeeMarek Mazanec (1)/Magnus Hellberg (1)/EN (1)W8-4Jan. 17, 2016Pat Cannoneat Grand RapidsJared CoreauW (OT)4-3Jan. 26, 2016Pat Cannoneat lowaJared CoreauW (OT)4-3Jan. 26, 2016Pat Cannoneat lowaJared SalockW5-2Dec. 28, 2016Wade Megan <td>Feb. 4, 2009</td> <td>Joey Crabb</td> <td>vs. Peoria</td> <td>Ben Bishop</td> <td>W</td> <td>5-1</td>	Feb. 4, 2009	Joey Crabb	vs. Peoria	Ben Bishop	W	5-1
Nov. 21, 2010Andre Deveauxvs. Lake ErieJason BacashihuaW5-2Jan. 5, 2011Nigel Dawes (4)vs. TorontoJussi Rynnas (2)/Ben Scrivens (1)W9-3Dec. 3, 2011Mark Mancariat Grand RapidsTom McCollumOTL4-5Jan. 6, 2012Mike Ducoat PeoriaBen BishopW5-2March 4, 2012Mark Mancarivs. Oklahoma CityDavid LeNeveu (2)/Olivier Roy (1)W4-1April 15, 2012Nicklas Jensenvs. PeoriaJordan BinningtonW4-2Jan. 11, 2013Brett Sterlingat AbbotsfordLeland IrvingW3-1Feb. 5, 2013Darren Haydarvs. PeoriaMike McKennaW (0T)4-3March 29, 2013Brett Sterlingvs. Lake ErieSami AittokallioW5-2Dec. 27, 2013Sergey Andronovat Lake ErieSami AittokallioW4-0March 8, 2014Pat Cannoneat RochesterNathan Lieuwen (1)/Andrey Makarov (2)W7-2Nov. 15, 2014Ty Rattieat RochesterNathan Lieuwen (1)/Magnus Hellberg (1)/EN (1)W8-4Dec. 2, 2015Spencer Asuchakvs. ManitobaEric ComrieW8-2Jan. 7, 2016Pat Cannoneat Grand RapidsJared CoreauW (OT)4-3Jan. 26, 2016Wade Meganat RockfordLars JohanssonW6-2Dec. 31, 2016Kenny Agostino (4)at IowaAleremy SmithW (OT)4-3Jan. 5, 2018Brandon P	Feb. 21, 2010	Paul Postma	vs. San Antonio	Justin Pogge	W	7-4
Jan. 5, 2011Nigel Dawes (4)vs. TorontoJussi Rynnas (2)/Ben Scrivens (1)W9-3Dec. 3, 2011Mark Mancariat Grand RapidsTom McCollumOTL4-5Jan. 6, 2012Mike Ducoat PeoriaBen BishopW5-2March 4, 2012Mark Mancarivs. Oklahoma CityDavid LeNeveu (2)/Olivier Roy (1)W4-1April 15, 2012Nicklas Jensenvs. PeoriaJordan BinningtonW4-2Jan. 11, 2013Brett Sterlingat AbbotsfordLeland IrvingW3-1Feb. 5, 2013Darren Haydarvs. PeoriaMike McKennaW (OT)4-3March 29, 2013Brett Sterlingvs. Lake ErieSami AittokallioW5-2Dec. 27, 2013Sergey Andronovat Lake ErieSami AittokallioW4-0March 8, 2014Pat Cannoneat AbbotsfordOlivier Roy (1)/Aaron Dell (2)W7-2Nov. 15, 2014Ty Rattieat RochesterNathan Lieuwen (1)/Magnus Hellberg (1)/EN (1)W8-4Dec. 2, 2015Spencer Asuchakvs. ManitobaEric ComrieW8-2Jan. 17, 2016Pat Cannoneat lowaJeremy SmithW (OT)4-3Jan. 26, 2016Wade Meganat RockfordLars JohanssonW6-2Dec. 31, 2016Kenny Agostino (4)at lowaAlex StalockW5-2Dec. 40, 2017Alex Tuchat TexasMike McKennaOTL5-6Dec. 16, 2017Alex Tuchat TexasMik	Nov. 5, 2010	Darren Haydar	at Lake Erie	Trevor Cann	W (OT)	6-5
Dec. 3, 2011Mark Mancariat Grand RapidsTom McCollumOTL4-5Jan. 6, 2012Mike Ducoat PeoriaBen BishopW5-2March 4, 2012Mark Mancarivs. Oklahoma CityDavid LeNeveu (2)/Olivier Roy (1)W4-1April 15, 2012Nicklas Jensenvs. PeoriaJordan BinningtonW4-2Jan. 11, 2013Brett Sterlingat AbbotsfordLeland IrvingW3-1Feb. 5, 2013Darren Haydarvs. PeoriaMike McKennaW (OT)4-3March 29, 2013Brett Sterlingvs. Lake ErieSami AittokallioW5-2Dec. 27, 2013Sergey Andronovat Lake ErieSami AittokallioW4-0March 8, 2014Pat Cannoneat AbbotsfordOlivier Roy (1)/Aaron Dell (2)W7-2Nov. 15, 2014Ty Rattieat RochesterNathan Lieuwen (1)/Andrey Makarov (2)W7-4March 27, 2015Magnus Paajarviat MilwaukeeMarek Mazanec (1)/Magnus Hellberg (1)/EN (1)W8-2Jan. 17, 2016Pat Cannoneat lowaJeremy SmithW (OT)4-3Jan. 26, 2016Pat Cannoneat lowaJeremy SmithW (OT)4-3Dec. 28, 2016Wade Meganat RockfordLars JohanssonW6-2Dec. 31, 2016Kenny Agostino (4)at lowaAlex StalockW5-2Dec. 40, 2017Alex Tuchat TexasMike McKennaOTL5-6Dec. 16, 2017Alex Tuchat Texas <td< td=""><td>Nov. 21, 2010</td><td>Andre Deveaux</td><td>vs. Lake Erie</td><td>Jason Bacashihua</td><td>W</td><td>5-2</td></td<>	Nov. 21, 2010	Andre Deveaux	vs. Lake Erie	Jason Bacashihua	W	5-2
Jan. 6, 2012Mike Ducoat PeoriaBen BishopW5-2March 4, 2012Mark Mancarivs. Oklahoma CityDavid LeNeveu (2)/Olivier Roy (1)W4-1April 15, 2012Nicklas Jensenvs. PeoriaJordan BinningtonW4-2Jan. 11, 2013Brett Sterlingat AbbotsfordLeland IrvingW3-1Feb. 5, 2013Darren Haydarvs. PeoriaMike McKennaW (OT)4-3March 29, 2013Brett Sterlingvs. Lake ErieSami AittokallioW5-2Dec. 27, 2013Sergey Andronovat Lake ErieSami AittokallioW4-0March 8, 2014Pat Cannoneat AbbotsfordOlivier Roy (1)/Aaron Dell (2)W7-2Nov. 15, 2014Ty Rattieat RochesterNathan Lieuwen (1)/Andrey Makarov (2)W7-4March 27, 2015Sepnecer Asuchakvs. ManitobaEric ComrieW8-2Jan. 17, 2016Pat Cannoneat Grand RapidsJared CoreauW (OT)4-3Jan. 26, 2016Pat Cannoneat RockfordLars JohanssonW6-2Dec. 31, 2016Kenny Agostino (4)at IexasMike McKennaOTL5-6Dec. 4, 2016Alex Tuchat TexasMike McKennaOTL5-6Dec. 16, 2017T.J. Tynanvs. IowaAdam VayW6-3Jan. 5, 2018Brandon Pirrivs. ManitobaMichael HutchinsonW (OT)4-3	Jan. 5, 2011	Nigel Dawes (4)	vs. Toronto	Jussi Rynnas (2)/Ben Scrivens (1)	W	9-3
March 4, 2012Mark Mancarivs. Oklahoma CityDavid LeNeveu (2)/Olivier Roy (1)W4-1April 15, 2012Nicklas Jensenvs. PeoriaJordan BinningtonW4-2Jan. 11, 2013Brett Sterlingat AbbotsfordLeland IrvingW3-1Feb. 5, 2013Darren Haydarvs. PeoriaMike McKennaW (OT)4-3March 29, 2013Brett Sterlingvs. Lake ErieSami AittokallioW5-2Dec. 27, 2013Sergey Andronovat Lake ErieSami AittokallioW4-0March 8, 2014Pat Cannoneat AbbotsfordOlivier Roy (1)/Aaron Dell (2)W7-2Nov. 15, 2014Ty Rattieat RochesterNathan Lieuwen (1)/Andrey Makarov (2)W7-4March 27, 2015Magnus Paajarviat MilwakeeMarek Mazanec (1)/Magnus Hellberg (1)/EN (1)W8-4Dec. 2, 2015Spencer Asuchakvs. ManitobaEric ComrieW8-2Jan. 17, 2016Pat Cannoneat Grand RapidsJared CoreauW (OT)4-3Jan. 26, 2016Pat Cannoneat RockfordLars JohanssonW6-2Dec. 31, 2016Kenny Agostino (4)at IexasMike McKennaOTL5-6Dec. 16, 2017T.J. Tynanvs. IowaAdam VayW6-3Jan. 5, 2018Brandon Pirrivs. ManitobaMichael HutchinsonW (OT)4-3	Dec. 3, 2011	Mark Mancari	at Grand Rapids	Tom McCollum	OTL	4-5
April 15, 2012Nicklas Jensenvs. PeoriaJordan BinningtonW4-2Jan. 11, 2013Brett Sterlingat AbbotsfordLeland IrvingW3-1Feb. 5, 2013Darren Haydarvs. PeoriaMike McKennaW (OT)4-3March 29, 2013Brett Sterlingvs. Lake ErieSami AittokallioW5-2Dec. 27, 2013Sergey Andronovat Lake ErieSami AittokallioW4-0March 8, 2014Pat Cannoneat AbbotsfordOlivier Roy (1)/Aaron Dell (2)W7-2Nov. 15, 2014Ty Rattieat RochesterNathan Lieuwen (1)/Andrey Makarov (2)W7-4March 27, 2015Magnus Paajarviat MilwaukeeMarek Mazanec (1)/Magnus Hellberg (1)/EN (1)W8-4Dec. 2, 2015Spencer Asuchakvs. ManitobaEric ComrieW8-2Jan. 17, 2016Pat Cannoneat Grand RapidsJared CoreauW (OT)4-3Jan. 26, 2016Wade Meganat RockfordLars JohanssonW6-2Dec. 31, 2016Kenny Agostino (4)at IexasMike McKenna0TL5-6Dec. 16, 2017Alex Tuchat TexasMike McKenna0TL5-6Dec. 16, 2017T.J. Tynanvs. IowaAdam VayW6-3Jan. 5, 2018Brandon Pirrivs. ManitobaMichael HutchinsonW(OT)4-3	Jan. 6, 2012	Mike Duco	at Peoria	Ben Bishop	W	5-2
Jan. 11, 2013Brett Sterlingat AbbotsfordLeland IrvingW3-1Feb. 5, 2013Darren Haydarvs. PeoriaMike McKennaW (OT)4-3March 29, 2013Brett Sterlingvs. Lake ErieSami AittokallioW5-2Dec. 27, 2013Sergey Andronovat Lake ErieSami AittokallioW4-0March 8, 2014Pat Cannoneat AbbotsfordOlivier Roy (1)/Aaron Dell (2)W7-2Nov. 15, 2014Ty Rattieat RochesterNathan Lieuwen (1)/Andrey Makarov (2)W7-4March 27, 2015Magnus Paajarviat MilwaukeeMarek Mazanec (1)/Magnus Hellberg (1)/EN (1)W8-4Dec. 2, 2015Spencer Asuchakvs. ManitobaEric ComrieW8-2Jan. 17, 2016Pat Cannoneat Grand RapidsJared CoreauW (OT)4-3Jan. 26, 2016Pat Cannoneat lowaJeremy SmithW (OT)4-3Dec. 28, 2016Wade Meganat RockfordLars JohanssonW6-2Dec. 31, 2016Kenny Agostino (4)at IowaAlex StalockW5-2Oct. 6, 2017Alex Tuchat TexasMike McKennaOTL5-6Dec. 16, 2017T.J. Tynanvs. IowaAdam VayW6-3Jan. 5, 2018Brandon Pirrivs. ManitobaMichael HutchinsonW (OT)4-3	March 4, 2012	Mark Mancari	vs. Oklahoma City	David LeNeveu (2)/Olivier Roy (1)	W	4-1
Feb. 5, 2013Darren Haydarvs. PeoriaMike McKennaW (OT)4-3March 29, 2013Brett Sterlingvs. Lake ErieSami AittokallioW5-2Dec. 27, 2013Sergey Andronovat Lake ErieSami AittokallioW4-0March 8, 2014Pat Cannoneat AbbotsfordOlivier Roy (1)/Aaron Dell (2)W7-2Nov. 15, 2014Ty Rattieat RochesterNathan Lieuwen (1)/Andrey Makarov (2)W7-4March 27, 2015Magnus Paajarviat MilwaukeeMarek Mazanec (1)/Magnus Hellberg (1)/EN (1)W8-4Dec. 2, 2015Spencer Asuchakvs. ManitobaEric ComrieW8-2Jan. 17, 2016Pat Cannoneat Grand RapidsJared CoreauW (OT)4-3Jan. 26, 2016Pat Cannoneat lowaJeremy SmithW (OT)4-3Dec. 28, 2016Wade Meganat RockfordLars JohanssonW6-2Dec. 31, 2016Kenny Agostino (4)at IowaAlex StalockW5-2Oct. 6, 2017Alex Tuchat TexasMike McKennaOTL5-6Dec. 16, 2017T.J. Tynanvs. IowaAdam VayW6-3Jan. 5, 2018Brandon Pirrivs. ManitobaMichael HutchinsonW (OT)4-3	April 15, 2012	Nicklas Jensen	vs. Peoria	Jordan Binnington	W	4-2
March 29, 2013Brett Steringvs. Lake ErieSami AittokallioW5-2Dec. 27, 2013Sergey Andronovat Lake ErieSami AittokallioW4-0March 8, 2014Pat Cannoneat AbbotsfordOlivier Roy (1)/Aaron Dell (2)W7-2Nov. 15, 2014Ty Rattieat RochesterNathan Lieuwen (1)/Andrey Makarov (2)W7-4March 27, 2015Magnus Paajarviat MilwaukeeMarek Mazanec (1)/Magnus Hellberg (1)/EN (1)W8-4Dec. 2, 2015Spencer Asuchakvs. ManitobaEric ComrieW8-2Jan. 17, 2016Pat Cannoneat Grand RapidsJared CoreauW (0T)4-3Jan. 26, 2016Pat Cannoneat lowaJeremy SmithW (0T)4-3Dec. 28, 2016Wade Meganat RockfordLars JohanssonW6-2Dec. 31, 2016Kenny Agostino (4)at IowaAlex StalockW5-2Oct. 6, 2017Alex Tuchat TexasMike McKenna0TL5-6Dec. 16, 2017T.J. Tynanvs. IowaAdam VayW6-3Jan. 5, 2018Brandon Pirrivs. ManitobaMichael HutchinsonW (0T)4-3	Jan. 11, 2013	Brett Sterling	at Abbotsford	Leland Irving	W	3-1
Dec. 27, 2013Sergey Andronov at Lake ErieSami AittokallioW4-0March 8, 2014Pat Cannone at Abbotsfordat Lake Erie Olivier Roy (1)/Aaron Dell (2)W7-2Nov. 15, 2014Ty Rattie Magnus Paajarvi at Milwaukeeat Rochester March Mazanec (1)/Magnus Hellberg (1)/EN (1)W8-4March 27, 2015Magnus Paajarvi Magnus Paajarvi at MilwaukeeMarek Mazanec (1)/Magnus Hellberg (1)/EN (1)W8-4Dec. 2, 2015Spencer Asuchak Pat Cannone at Grand RapidsJared CoreauW (0T)4-3Jan. 26, 2016Pat Cannone Pat Cannone at IowaJeremy SmithW (0T)4-3Dec. 28, 2016Wade Megan Med Megan at RockfordLars JohanssonW6-2Dec. 31, 2016Kenny Agostino (4) Alex Tuch Dec. 16, 2017Alex Tuch T.J. Tynan Vs. IowaAdam VayW6-3Jan. 5, 2018Brandon Pirri Vs. ManitobaMichael HutchinsonW (0T)4-3	Feb. 5, 2013	Darren Haydar	vs. Peoria	Mike McKenna	W (OT)	
March 8, 2014Pat Cannoneat AbbotsfordOlivier Roy (1)/Aaron Dell (2)W7-2Nov. 15, 2014Ty Rattieat RochesterNathan Lieuwen (1)/Andrey Makarov (2)W7-4March 27, 2015Magnus Paajarviat MilwaukeeMarek Mazanec (1)/Magnus Hellberg (1)/EN (1)W8-4Dec. 2, 2015Spencer Asuchakvs. ManitobaEric ComrieW8-2Jan. 17, 2016Pat Cannoneat Grand RapidsJared CoreauW (0T)4-3Jan. 26, 2016Pat Cannoneat lowaJeremy SmithW (0T)4-3Dec. 28, 2016Wade Meganat RockfordLars JohanssonW6-2Dec. 31, 2016Kenny Agostino (4)at IowaAlex StalockW5-2Oct. 6, 2017Alex Tuchat TexasMike McKenna0TL5-6Dec. 16, 2017T.J. Tynanvs. IowaAdam VayW6-3Jan. 5, 2018Brandon Pirrivs. ManitobaMichael HutchinsonW (0T)4-3	March 29, 2013	Brett Sterling	vs. Lake Erie	Sami Aittokallio	W	5-2
Nov. 15, 2014Ty Rattieat RochesterNathan Lieuwen (1)/Andrey Makarov (2)W7-4March 27, 2015Magnus Paajarviat MilwaukeeMarek Mazanec (1)/Magnus Hellberg (1)/EN (1)W8-4Dec. 2, 2015Spencer Asuchakvs. ManitobaEric ComrieW8-2Jan. 17, 2016Pat Cannoneat Grand RapidsJared CoreauW (0T)4-3Jan. 26, 2016Pat Cannoneat lowaJeremy SmithW (0T)4-3Dec. 28, 2016Wade Meganat RockfordLars JohanssonW6-2Dec. 31, 2016Kenny Agostino (4)at IowaAlex StalockW5-2Oct. 6, 2017Alex Tuchat TexasMike McKenna0TL5-6Dec. 16, 2017T.J. Tynanvs. IowaAdam VayW6-3Jan. 5, 2018Brandon Pirrivs. ManitobaMichael HutchinsonW (0T)4-3	Dec. 27, 2013	Sergey Andronov	at Lake Erie	Sami Aittokallio	W	
March 27, 2015Magnus Paajarvi at MilwaukeMarek Mazanec (t)/Magnus Hellberg (t)/EN (t)W8-4Dec. 2, 2015Spencer Asuchak ys. ManitobaKilwaukeMarek Mazanec (t)/Magnus Hellberg (t)/EN (t)W8-2Jan. 17, 2016Pat Cannone Pat Cannoneat Grand Rapids at IowaJared CoreauW (0T)4-3Jan. 26, 2016Pat Cannone Pat Cannoneat lowaJeremy SmithW (0T)4-3Dec. 28, 2016Wade Megan Wade Meganat RockfordLars JohanssonW6-2Dec. 31, 2016Kenny Agostino (4) Alex Tuchat IowaAlex StalockW5-2Oct. 6, 2017Alex Tuch T.J. Tynanvs. IowaAdam VayW6-3Jan. 5, 2018Brandon Pirrivs. ManitobaMichael HutchinsonW (0T)4-3	March 8, 2014	Pat Cannone	at Abbotsford	Olivier Roy (1)/Aaron Dell (2)	W	
Dec. 2, 2015Spencer Asuchakvs. ManitobaEric ComrieW8-2Jan. 17, 2016Pat Cannoneat Grand RapidsJared CoreauW (OT)4-3Jan. 26, 2016Pat Cannoneat IowaJeremy SmithW (OT)4-3Dec. 28, 2016Wade Meganat RockfordLars JohanssonW6-2Dec. 31, 2016Kenny Agostino (4)at IowaAlex StalockW5-2Oct. 6, 2017Alex Tuchat TexasMike McKennaOTL5-6Dec. 16, 2017T.J. Tynanvs. IowaAdam VayW6-3Jan. 5, 2018Brandon Pirrivs. ManitobaMichael HutchinsonW (OT)4-3	Nov. 15, 2014	Ty Rattie			W	
Jan. 17, 2016Pat Cannoneat Grand RapidsJared CoreauW (0T)4-3Jan. 26, 2016Pat Cannoneat IowaJeremy SmithW (0T)4-3Dec. 28, 2016Wade Meganat RockfordLars JohanssonW6-2Dec. 31, 2016Kenny Agostino (4)at IowaAlex StalockW5-2Oct. 6, 2017Alex Tuchat TexasMike McKennaOTL5-6Dec. 16, 2017T.J. Tynanvs. IowaAdam VayW6-3Jan. 5, 2018Brandon Pirrivs. ManitobaMichael HutchinsonW (OT)4-3	March 27, 2015	Magnus Paajarvi	at Milwaukee	Marek Mazanec (1)/Magnus Hellberg (1)/EN (1)	W	8-4
Jan. 26, 2016Pat Cannoneat IowaJeremy SmithW (OT)4-3Dec. 28, 2016Wade Meganat RockfordLars JohanssonW6-2Dec. 31, 2016Kenny Agostino (4)at IowaAlex StalockW5-2Oct. 6, 2017Alex Tuchat TexasMike McKennaOTL5-6Dec. 16, 2017T.J. Tynanvs. IowaAdam VayW6-3Jan. 5, 2018Brandon Pirrivs. ManitobaMichael HutchinsonW (OT)4-3	Dec. 2, 2015	Spencer Asuchak	vs. Manitoba	Eric Comrie	W	
Dec. 28, 2016Wade Meganat RockfordLars JohanssonW6-2Dec. 31, 2016Kenny Agostino (4)at IowaAlex StalockW5-2Oct. 6, 2017Alex Tuchat TexasMike McKennaOTL5-6Dec. 16, 2017T.J. Tynanvs. IowaAdam VayW6-3Jan. 5, 2018Brandon Pirrivs. ManitobaMichael HutchinsonW (OT)4-3						
Dec. 31, 2016Kenny Agostino (4)at IowaAlex StalockW5-2Oct. 6, 2017Alex Tuchat TexasMike McKennaOTL5-6Dec. 16, 2017T.J. Tynanvs. IowaAdam VayW6-3Jan. 5, 2018Brandon Pirrivs. ManitobaMichael HutchinsonW (OT)4-3	•			,		
Oct. 6, 2017         Alex Tuch         at Texas         Mike McKenna         OTL         5-6           Dec. 16, 2017         T.J. Tynan         vs. Iowa         Adam Vay         W         6-3           Jan. 5, 2018         Brandon Pirri         vs. Manitoba         Michael Hutchinson         W (OT)         4-3	•					
Dec. 16, 2017T.J. Tynanvs. IowaAdam VayW6-3Jan. 5, 2018Brandon Pirrivs. ManitobaMichael HutchinsonW (OT)4-3						
Jan. 5, 2018Brandon Pirrivs. ManitobaMichael HutchinsonW (OT)4-3						
		1		,		
Feb. 2, 2018 Stefan Matteau vs. Milwaukee Anders Lindback W 4-1						
	Feb. 2, 2018	Stefan Matteau	vs. Milwaukee	Anders Lindback	W	4-1

# ALL-TIME HAT TRICKS AGAINST - 65

DATE	OPPOSING PLAYER	OPPONENT	WOLVES GOALTENDER	RESULT	SCORE
Oct. 9, 1994	Patrice Tardif	at Peoria	Ray LeBlanc	L	1-8
Dec. 30, 1994	Gino Cavallini	vs. Milwaukee	Ray LeBlanc	L	2-5
March 3, 1995	Paul Lawless	at Cincinnati	Pat Jablonski	L	2-6
April 9, 1995	Mark Freer	vs. Houston	Grant Sjerven	L	2-7
Oct. 11, 1995	Jason Ruff	vs. Atlanta	Wendell Young	L	3-5
Nov. 13, 1995	Andrei Vasilyev	at Utah	Wendell Young	L	1-8
Feb. 24, 1996	Mike Maurice	vs. Houston	Wendell Young	L	1-5
March 6, 1996	Kip Miller	vs. Indianapolis	Wendell Young	W	7-4
March 10, 1996	Gino Cavallini	at Milwaukee	Wendell Young	L	5-6
March 15, 1996	Bill Bowler	at Las Vegas	Ray LeBlanc (2)/Wendell Young (1)	L	6-13
March 15, 1996	Ken Quinney	at Las Vegas	Ray LeBlanc	L	6-13
April 3, 1996	Chris Govedaris	at Minnesota	Wendell Young	L	3-6
Nov. 17, 1996	Stephane Morin	at Long Beach	Wendell Young	L	2-6
Nov. 22, 1996	Sean Tallaire	at Manitoba	Wendell Young	L	2-7
Dec. 29, 1996	Jesse Belanger	vs. Quebec	Wendell Young	L	4-7
Jan. 14, 1997	Pavol Demitra	vs. Grand Rapids	Ray LeBlanc	L	1-7
Feb. 22, 1997	Hubie McDonough	at Orlando	Ray LeBlanc	L	2-4
April 4, 1997	Andrei Bashkirov (4)	vs. Las Vegas	Wendell Young	L	5-6
Jan. 7, 1998	Greg Pankewicz	vs. Manitoba	Wendell Young	L	1-4
Jan. 27, 1998	Chris Taylor	vs. Utah	Wendell Young	L	1-4
May 24, 1998*	Claude Jutras	vs. Long Beach	Wendell Young	L	3-5
Nov. 26, 1999	Jarrod Skalde	at Utah	Andrei Trefilov	L	1-4
Dec. 22, 1999	Petr Schastlivy	vs. Grand Rapids	Wendell Young	L	3-5
Dec. 23, 2000	Nils Ekman	vs. Detroit	Steve Passmore (2)/Wendell Young (1)	L	2-8
Feb. 27, 2001	Randy Robitaille (4)	at Milwaukee	Steve Passmore	OTL	5-6
Feb. 22, 2002	Andy Hilbert	at Providence	Frederic Cassivi	W	4-3
March 10, 2002	Jim Montgomery	vs. Utah	Frederic Cassivi	L	2-4
Nov. 2, 2002	John Tripp	vs. Hartford	Norm Maracle	L	0-4
Nov. 10, 2002	Denis Hamel	at Rochester	Norm Maracle	L	2-5
Nov. 14, 2003	Jeff Daw	at St. John's	Kari Lehtonen (2)/Frederic Cassivi (1)	L	3-7
Dec. 19, 2003	Simon Gamache	at Milwaukee	Kari Lehtonen (2)/Frederic Cassivi (1)	L	2-7
March 11, 2004	Alexander Perezhogin	at Hamilton	Kari Lehtonen	L	3-5
March 24, 2004	Jon DiSalvatore	at Cleveland	Michael Garnett	L	4-7
April 16, 2004*	Kevin Miller	at Grand Rapids	Kari Lehtonen	W (OT)	4-3
May 7, 2004*	Libor Pivko	at Milwaukee	Kari Lehtonen	L	3-5
Jan. 19, 2005	Gavin Morgan	vs. Hamilton	Kari Lehtonen	L	3-6
Feb. 18, 2005	Kirby Law	at Houston	Michael Garnett	L	4-5
Oct. 28, 2005	Carsen Germyn	at Omaha	Michael Garnett	SOL	6-7
Nov. 12, 2005	Jason Pominville	at Rochester	Michael Garnett	L	2-4
Jan. 21, 2006	Scottie Upshall	vs. Milwaukee	Michael Garnett (2)/Adam Berkhoel (1)	L	4-6
Feb. 11, 2006	Tony Voce (4)	vs. Philadelphia	Tuomas Tarkki (1)/Michael Garnett (3)	L	1-6
March 7, 2006	Patrick O'Sullivan	vs. Houston	Tuomas Tarkki	SOL	4-5
Oct. 24, 2006	Jason Jaffray (4)	vs. Manitoba	Michael Garnett	L	4-7
Nov. 12, 2006	Clarke MacArthur	vs. Rochester	Fred Brathwaite	L	3-7
March 10, 2007	Chris Durno	vs. Milwaukee	Michael Garnett	L	4-6
Nov. 23, 2007	Julian Talbot	at Peoria	Robert Gherson/Fred Brathwaite	Ĺ	3-7
Dec. 8, 2007	Trevor Lewis	at Manchester	Ondrej Pavelec/Robert Gherson	Ĺ	4-7
Dec. 29, 2007	Krys Kolanos	vs. Quad City	Robert Gherson	Ĺ	2-5
April 16, 2008*	Josh Langfeld	vs. Milwaukee	Ondrej Pavelec	OTL	3-4
Dec. 13, 2008	James Wisniewski	at Rockford	Robert Gherson	L	2-7

\* playoffs

# ALL-TIME HAT TRICKS AGAINST (CONTINUED) - 65

DATE	OPPOSING PLAYER	OPPONENT	WOLVES GOALTENDER	RESULT	SCORE
Jan. 3, 2009	Pascal Pelletier	at Rockford	Brent Krahn (2)/Dan Turple (1)	L	4-6
March 29, 2009	Mike Santorelli	vs. Milwaukee	Ondrej Pavelec	L	2-5
April 9, 2010	Dave Scatchard (4)	at Milwaukee	Peter Mannino (1)/Drew MacIntyre (3)	L	1-8
April 10, 2010	Jeremy Williams	vs. Grand Rapids	Peter Mannino	W	6-4
May 7, 2010*	Jamie Benn	at Texas	Peter Mannino	L	3-5
Dec. 3, 2010	Patrick Rissmiller	at Lake Erie	Peter Mannino	L	3-6
Dec. 28, 2010	Dustin Boyd	at Hamilton	Peter Mannino	W	5-3
Jan. 29, 2011	Alexandre Giroux	at Oklahoma City	Peter Mannino (2)/Edward Pasquale (1	) L	2-5
April 12, 2013	Ben Smith	at Rockford	Matt Climie (2)/Joe Cannata (1)	L	3-7
Nov. 30, 2013	Kyle Beach	at Rockford	Jake Allen	L	3-4
April 12, 2014	Austin Watson	at Milwaukee	Matt Climie	L	1-4
Feb. 26, 2016	Max Reinhart	at Milwaukee	Jordan Binnington	L	1-4
Feb. 26, 2017	Tyler Graovac	vs. Iowa	Jordan Binnington	W (OT)	4-3
Oct. 27, 2017	Matt Lorito	at Grand Rapids	Kasimir Kaskisuo	L	3-5
Jan. 5, 2018	Buddy Robinson	vs. Manitoba	Max Lagace	W (OT)	4-3

\* playoffs

# ALL-TIME PENALTY SHOTS FOR - 46 (IO MADE)

#### PLAYER

Tim Bergland Tim Bergland **Kip Miller** Steve Martins Ravil Gusmanov Alexander Semak Chris Marinucci Guy Larose Tim Breslin Ben Simon Brad Tapper Kamil Piros J.P. Vigier Derek MacKenzie\* Brendan Yarema Eric Healev Brendan Yarema\* Cory Larose Brad Larsen Derek MacKenzie Lonny Bohonos Ramzi Abid Scott Barney **Billy Tibbetts** Kevin Doell Kevin Doell Brett Sterling Alexandre Giroux Alexandre Giroux Kevin Doell Jordan LaVallee Steve Martins\* Jeff Hamilton Brett Sterling Brett Sterling Spencer Machacek Jordan Schroeder Steve Reinprecht Alex Friesen Mark Mancari Keith Aucoin Tv Rattie Brett Sterling Wade Megan Brandon Pirri

DATE Dec. 15, 1994 Feb. 4, 1996 Nov. 30, 1996 Oct. 18, 1997 Nov. 13, 1997 March 14, 1998 Dec. 9, 1998 Dec. 11, 1998 April 14, 1999 Oct. 10, 2001 Oct. 19, 2001 Jan. 6. 2002 Oct. 12, 2002 April 13, 2003 Feb. 20, 2004 Feb. 29, 2004 April 18, 2004 Nov. 20, 2004 Feb. 2, 2005 March 12, 2005 March 23, 2005 Oct. 26. 2005 Oct. 28, 2005 Dec. 26, 2005 Dec. 26, 2005 April 14, 2006 March 23, 2007 Oct. 13, 2007 Dec. 7, 2007 Dec. 15, 2007 March 2, 2008 May 29, 2008 Jan. 17, 2009 Dec. 26, 2009 Jan. 29, 2010 April 10, 2010 Nov. 26, 2011 Jan. 18, 2012 Nov. 23, 2012 Nov. 23, 2013 Feb. 9, 2014 March 6, 2016 Oct. 23, 2016 Feb. 7, 2017 Jan. 5, 2018

OPPONENT vs. Cincinnati vs. Peoria vs. San Antonio vs. Kansas Citv at Houston at Milwaukee at Manitoba at Milwaukee vs. Grand Rapids vs. Cincinnati at Grand Rapids vs. Manitoba vs. Cincinnati vs. Hershey at Utah vs. San Antonio at Grand Rapids vs. Cincinnati vs. Houston vs. Manitoba at Svracuse at San Antonio at Omaha at Milwaukee at Milwaukee at Milwaukee at Iowa vs. Milwaukee at Providence at Iowa vs. Providence vs. Wilkes-Barre/Scranton vs. Quad City at Grand Rapids at Grand Rapids vs. Grand Rapids vs Peoria vs. Texas at Grand Rapids vs. Grand Rapids at Milwaukee vs Milwaukee at San Antonio at Rockford vs. Manitoba

GOALTENDER Danny Lorenz Paul Taylor David Littman Jon Casev Ryan Bach Danny Lorenz Christian Bronsard Mike Minard Ian Gordon Gregg Naumenko Martin Prusek Alex Auld Ilya Bryzgalov Phil Sauve Jason Bacashihua Brent Krahn Marc Lamothe Ilya Bryzgalov Josh Harding Alex Auld Karl Goehring Steve Passmore Brent Krahn Pekka Rinne Pekka Rinne **Brian Finley** Dan Ellis Pekka Rinne Andy Franck **Tobias Stephan** Tuukka Rask John Curry Matt Keetley Daniel Larsson Daniel Larsson Tom McCollum Jake Allen Andrew Raycroft Petr Mrazek Petr Mrazek Marek Mazanec Juuse Saros Spencer Martin Lars Johansson Michael Hutchinson

RESULT Missed Made Made Missed Made Missed Made Missed Missed Missed Missed Missed Missed Missed Missed Made Missed Missed Missed Missed Made Missed Missed Made Missed Missed Missed Missed Missed Missed Missed Made Made Missed Missed

\* playoffs

Made

# ALL-TIME PENALTY SHOTS AGAINST - 41 (12 MADE)

## PLAYER

Chris Tancill Larry DePalma Mark Beaufait Lee Davidson Vladimir Orszagh Andrei Vasilyev\* Petr Sykora Jav Legault Martin Paroulek\* Wyatt Smith Kirby Law Rvan Jardine Kvle Wanvig Josh Olson John Vigilante **Benoit Pouliot Rich Peverley Rich Peverlev\*** Antti Pihlstrom Marius Holtet Darren Helm Peter Olveckv Nicholas Drazenovic Pete MacArthur Dave Scatchard\* Mikkel Boedker Linus Klasen Fabian Brunnstrom Rob Klinkhammer Dave Spina Andrew Shaw Martin Frk Linus Omark Brandon DeFazio Anthony Mantha Dennis Rasmussen Ryan Hartman Felix Girard Tomas Nosek Remi Elie William Pelletier

DATE Dec. 3, 1994 Jan. 27, 1995 Jan. 24, 1996 Oct. 4, 1996 Jan. 27, 1998 May 20, 1998 March 2, 1999 March 13, 2002 April 27, 2002 Dec. 21, 2002 Oct. 20, 2004 Jan. 9, 2005 Feb. 19, 2005 March 15, 2006 Oct. 13, 2006 Dec. 27, 2006 April 6, 2007 April 20, 2007 Oct. 27, 2007 Dec. 15, 2007 Jan. 26, 2008 March 20, 2008 Dec. 3, 2008 March 27, 2010 April 14, 2010 Oct. 8, 2010 Oct. 15. 2010 Jan. 12, 2011 Jan. 15, 2011 March 9, 2011 Dec. 27, 2012 Oct. 26, 2013 Nov. 2, 2013 Nov. 14, 2014 Jan. 10, 2015 April 17, 2015 Oct. 23. 2015 March 20, 2016 Nov. 5, 2016 Feb. 18, 2017 March 11, 2018

OPPONENT at Kansas City at San Diego at Orlando at Fort Wayne vs. Utah at Long Beach at Milwaukee at Milwaukee at Syracuse vs. Milwaukee vs. Houston vs. San Antonio at Houston vs. Houston at Milwaukee vs. Houston at Milwaukee vs. Milwaukee at Milwaukee at Iowa at Grand Rapids at Houston vs. Peoria at Rockford vs. Milwaukee at San Antonio at Milwaukee vs Texas vs. Rockford vs. Peoria at Rockford vs. Grand Rapids at Oklahoma City at Utica at Grand Rapids at Rockford at Rockford vs Milwaukee at Grand Rapids at Texas vs. Rockford

GOALTENDER Wendell Young Ray LeBlanc Wendell Young Wendell Young Wendell Young Wendell Young Pat Jablonski Norm Maracle Pasi Nurminen Norm Maracle Kari Lehtonen Kari Lehtonen Kari Lehtonen Michael Garnett Michael Garnett Fred Brathwaite Michael Garnett Michael Garnett Fred Brathwaite Ondrej Pavelec Ondrej Pavelec Ondrei Pavelec Dan Turple Drew MacIntyre Peter Mannino Drew MacIntyre Edward Pasquale Peter Mannino Drew MacIntyre Edward Pasquale Matt Climie Matt Climie Jake Allen Matt Climie Matt Climie Matt Climie Jordan Binnington Pheonix Copley Jordan Binnington Pheonix Copley Oscar Dansk

Made Made Made Made Missed Made Missed Missed Missed Made Missed Missed Missed Missed Missed Missed Made Missed Missed Made Missed Made Missed Missed Missed Made Missed Missed Missed Missed Missed Made Made Missed Missed Missed Missed Missed Missed Missed

RESULT

Missed

\* playoffs

# ALL-TIME ALL-STAR GAME RESULTS

DATE	LOCATION	RESULT
Jan. 18, 1995	Las Vegas, Nevada	West 13, East 12 (SO)
Jan. 13, 1996	Houston, Texas	East 7, West 3
Feb. 18, 1997	Grand Rapids, Michigan	West 6, East 4
Feb. 10, 1998	Orlando, Florida	West 12, East 8
Jan. 17, 1999	Cincinnati, Ohio	East 10, West 7
Jan. 17, 2000	Houston, Texas	Houston 5, All-Stars 3
Jan. 15, 2001	Chicago, Illinois	Chicago 4, All-Stars 0*
Feb. 14, 2002	St. John's, Newfoundland	Canadian All-Stars 13, PlanetUSA 11
Feb. 3, 2003	Portland, Maine	Canadian All-Stars 10, PlanetUSA 7
Feb. 9, 2004	Grand Rapids, Michigan	Canadian All-Stars 9, PlanetUSA 5
Feb. 14, 2005	Manchester, New Hampshire	PlanetUSA 5, Canadian All-Stars 4 (SO)
Feb. 1, 2006	Winnipeg, Manitoba	Canadian All-Stars 9, PlanetUSA 4
Jan. 29, 2007	Toronto, Ontario	PlanetUSA 7, Canadian All-Stars 6
Jan. 28, 2008	Binghamton, New York	Canadian All-Stars 9, PlanetUSA 8 (SO)
Jan. 26, 2009	Worcester, Massachusetts	PlanetUSA 14, Canadian All-Stars 11
Jan. 19, 2010	Portland, Maine	Canadian All-Stars 10, PlanetUSA 9 (SO)
Jan. 31, 2011	Hershey, Pennsylvania	Eastern 11, Western 8
Jan. 30, 2012	Atlantic City, New Jersey	Western 8, Eastern 7 (SO)
Jan. 28, 2013	Providence, Rhode Island	Western 7, Eastern 6
Feb. 12, 2014	St. John's, Newfoundland	AHL All-Stars 7, Färjestad BK 2
Jan. 26, 2015	Utica, New York	Western 14, Eastern 12
Feb. 1, 2016	Syracuse, New York	Central Division**
Jan. 30, 2017	Allentown, Pennsylvania	Central Division
Jan. 29, 2018	Utica, New York	North Division

\* only shutout in IHL All-Star Game History \*\* changed to AHL All-Star Challenge, four divisons playing round-robin 4-on-4, then 3-on-3 in 10-minute games



Rookie defenseman Vince Dunn was one of two Chicago Wolves representatives at the 2017 AHL All-Star Classic. He and Kenny Agostino helped the Central Division claim its second straight All-Star Challenge title on Jan. 20, 2017, in Allentown, Pennsylvania.

# WOLVES IN THE ALL-STAR GAME

YEAR 1994-95 1995-96 1996-97	PLAYER Steve Maltais Steve Maltais Rob Brown Steve Maltais Troy Murray		PTS 2-1-3 0-0-0 0-0-0 0-1-1 0-1-1
1997-98	Kevin Dahl Ravil Gusmanov Steve Maltais		1-2-3 0-1-1 2-2-4
1998-99	Niklas Andersson Pat Jablonski Steve Maltais Chris Marinucci Tom Tilley		2-1–3 DNP (injury) 2-2–4 0-2–2 0-1–1
1999-2000	Steve Maltais		1-0-1
2000-01	Rob Brown		1-1-2
2000 01	Guy Larose		1-0-1
	Steve Larouche*		1-2-3
	Steve Maltais		1-1-2
2001-02	J.P. Vigier		0-1-1
2001-02	Garnet Exelby		DNP (injury)
2002 03	Kurtis Foster		0-0-0
2004-05	Travis Roche		0-0-0
2005-06	Braydon Coburn		0-1-1
2006-07	Darren Haydar		1-0-1
	Jason Krog		DNP (NHL)
	Nathan Oystrick		0-1-1
2007.00	Brett Sterling*		2-2-4
2007-08	Jason Krog		0-1-1
	Joel Kwiatkowski		0-0-0
2000.00	Brett Sterling		1-0-1
2008-09	Joe Motzko		0-0-0
2009-10	Brett Sterling		2-0-2
2010-11	Spencer Machacek		1-1-2
0.011 10	Paul Postma		0-0-0
2011-12	Darren Haydar^		1-0-1
0010 10	Kevin Connauton		1-0-1
2012-13	Brett Sterling		DNP (injury)
2014 15	Brad Hunt		1-0-1
2014-15	Ty Rattie		3-1-4
2015-16	Pat Cannone*		3-1-4
001/ 17	Andre Benoit		1-2-3
2016-17	Kenny Agostino		1-2-3
	Vince Dunn		0-1-1
2017 10	Brad Hunt		DNP (NHL)
2017-18	Brandon Pirri		DNP (personal)
	Tomas Hyka		DNP (injury)
	T.J. Tynan		1-23
		MIN	C//C C//
YEAR	GOALTENDER Wondell Voung	MIN 20:17	SVS-SH
1997-98	Wendell Young	29:17 DND (iniury	12 of 16
2003-04	Kari Lehtonen	DNP (injury	
2004-05	Kari Lehtonen	20:00	10 of 14
2013-14	Jake Allen	28:28	14 of 14

\* awarded MVP ^ team captain

ALL-TIME ALL-STAR GAME SCORING

	GP	G	Α	PTS
Steve Maltais	7	6	6	12
Brett Sterling	3	5	2	7
Pat Cannone	1	3	1	4
Ty Rattie	1	1	3	4
Niklas Andersson	1	2	1	3
Kenny Agostino	1	1	2	3
Andre Benoit	1	1	2	3
Kevin Dahl	1	1	2	3
Steve Larouche	1	1	2	3
T.J. Tynan	1	1	2	3
Darren Haydar	2	2	0	2
Rob Brown	2	1	1	2
Spencer Machacek	1	1	1	2
Chris Marinucci	1	0	2	2
Kevin Connauton	1	1	0	1
Brad Hunt	1	1	0	1
Guy Larose	1	1	0	1
Vince Dunn	1	0	1	1
Braydon Coburn	1	0	1	1
Ravil Gusmanov	1	0	1	1
Jason Krog	1	0	1	1
Troy Murray	1	0	1	1
Nathan Oystrick	1	0	1	1
Tom Tilley	1	0	1	1
J.P. Vigier	1	0	1	1

# COACHES IN ALL-STAR GAME

YEAR	COACH	TEAM	RESULT	SCORE
1998	John Anderson	West	W	12-8
2001	John Anderson	Chicago	W	4-0
2003	John Anderson	Canada	W	10-7
2009	Don Granato	PlanetUSA	W	14-11
2015	John Anderson	Western	W	14-12

15<u>5</u>

# INTERNATIONAL HOCKEY LEAGUE 1994-2001

**CHAMPIONSHIPS** Turner Cup (1998), Turner Cup (2000)

## CONFERENCE CHAMPIONS

1998, 2000, 2001

DIVISION TITLES 1998, 1999

## ANDY MULLIGAN TROPHY

Executive of the Year Don Levin (1999-2000)

## JOHN CULLEN AWARD

Comeback Player of the Year Steve Larouche (1999-2000)

## LEO LAMOUREUX MEMORIAL TROPHY

Regular-Season Scoring Champion Rob Brown (1995-96) Rob Brown (1996-97) Steve Maltais (1999-2000) Steve Larouche (2000-01) (tie)

#### N.R. "BUD" POILE TROPHY Plavoff MVP

Alex Semak (1998) Andrei Trefilov (2000)

#### **IRONMAN AWARD**

Steve Maltais (2000)

## IHL MAN OF THE YEAR AWARD

Outstanding Community Service Tim Breslin (1996-97) Chris Marinucci (1998-99) Wendell Young (2000-01)

## PR STAFF OF THE YEAR

Jenni Parmalee/Judd Sirott/Brian Pitts (1996-97 West)

## FIRST ALL-STAR TEAM

Steve Maltais (LW, 1994-95) Rob Brown (RW, 1995-96) Rob Brown (RW, 1996-97) Steve Maltais (C, 1998-99) Steve Maltais (C, 1999-2000) Niklas Andersson (RW, 2000-01) Steve Larouche (LW, 2000-01)

## SECOND ALL-STAR TEAM

Steve Maltais (LW, 1995-96) Steve Maltais (LW, 1996-97) Chris Marinucci (RW, 1998-99) Tom Tilley (D, 1998-99) Dallas Eakins (D, 1999-2000) Bob Nardella (D, 1999-2000) Niklas Andersson (RW, 1999-2000) Steve Larouche (LW, 1999-2000)

# AMERICAN HOCKEY LEAGUE 2001-present

**CHAMPIONSHIPS** Calder Cup (2002), Calder Cup (2008)

#### ROBERT W. CLARKE TROPHY Western Conference Champions

2002, 2005, 2008

DIVISION TITLES 2005, 2008, 2010, 2012, 2014, 2017, 2018

### LES CUNNINGHAM AWARD Regular-Season MVP Darren Haydar (2006-07) Jason Krog (2007-08) Kenny Agostino (2016-17)

JACK A. BUTTERFIELD TROPHY Playoff MVP Pasi Nurminen (2002) Jason Krog (2008)

ALDEGE "BAZ" BASTIEN MEMORIAL AWARD Outstanding Goaltender Jake Allen (2013-14)

DUDLEY "RED" GARRETT MEMORIAL AWARD Outstanding Rookie Brett Sterling (2006-07)

## WILLIE MARSHALL AWARD Leading Goal Scorer Brett Sterling (2006-07)

Jason Krog (2007-08) Wade Megan (2016-17)

# JOHN B. SOLLENBERGER TROPHY

Regular-Season Leading Scorer Steve Maltais (2002-03) Darren Haydar (2006-07) Jason Krog (2007-08) Kenny Agostino (2016-17)

## YANICK DUPRE MEMORIAL AWARD

AHL Man of the Year Kurtis Foster (2003-04) Scooter Vaughan (2017-18)

JAMES H. ELLERY MEMORIAL AWARD Outstanding Media Chicago Wolves/Comcast Cable (TV, 2003-04) Mark Giangreco/ABC-7 Chicago (TV, 2006-07)

KEN MCKENZIE AWARD Outstanding Promotion of a Club Courtney Mahoney (2008-09)

**PRESIDENT'S AWARD** Excellence in All Areas Off the Ice Chicago Wolves (2009-10)

JAMES C. HENDY AWARD Outstanding Executive Mike Gordon (2012-13)

## **FIRST ALL-STAR TEAM** Travis Roche (D, 2004-05) Brett Sterling (LW, 2006-07) Darren Haydar (RW, 2006-07) Jason Krog (C, 2007-08) Jake Allen (G, 2013-14) Kenny Agostino (LW, 2016-17) Wade Megan (C, 2016-17)

SECOND ALL-STAR TEAM Steve Maltais (LW, 2003-04) Kari Lehtonen (G, 2004-05) J.P. Vigier (RW, 2004-05) Nathan Oystrick (D, 2006-07) Brett Sterling (LW, 2007-08) Joel Kwiatkowski (D, 2007-08) Darren Haydar (RW, 2010-11)

<b>FIRST GAME</b> Oct. 1, 1994, vs. Detroit Vipers	<b>LOCATION</b> The Palace of Auburn Hills in	<b>LOCATION</b> The Palace of Auburn Hills in Michigan		
FIRST COACHES	HEAD COACH Gene Ubriaco		ASSISTANT C Alex Roberts	
FIRST STARTING LINEUP	GOALTENDER Ray LeBlanc	DEFENSEMEN Ted Crowley		<b>FORWARDS</b> Brian Wiseman (C)

Gordie Roberts

Steve Maltais (LW) Tim Bergland (RW)

FIRST GOAL

Ted Crowley (first period, 11:04 at even strength) vs. Detroit Vipers on Oct. 1, 1994

## FIRST ASSISTS

Gordie Roberts, Steve Maltais on Ted Crowley's goal vs. Detroit Vipers on Oct. 1, 1994

#### FIRST PENALTY

Ray LeBlanc, interference (first period, 7:33) vs. Detroit Vipers on Oct. 1, 1994

#### FIRST VICTORY

Oct. 8, 1994, against Indianapolis Ice, a 3-2 shootout win at the Market Square Arena; Wendell Young in goal

### FIRST HOME VICTORY

Oct. 14, 1994, against Detroit Vipers, a 4-2 win; Wendell Young in goal

#### FIRST ROAD VICTORY

Oct. 8, 1994, against Indianapolis Ice, a 3-2 shootout win at the Market Square Arena; Wendell Young in goal

#### **FIRST SHUTOUT**

March 8, 1995, vs. Peoria Rivermen by Ray LeBlanc, who stopped all 50 shots in a 3-0 win

#### FIRST SHUTOUT AGAINST

Feb. 19, 1995, at Peoria Rivermen by Parris Duffus, who stopped all 29 shots in a 3-0 Wolves loss

### FIRST HAT TRICK

Nov. 23, 1994, at Cleveland Lumberjacks by Steve Maltais in a 7-4 win

#### FIRST HAT TRICK AGAINST

Oct. 9, 1994, vs. Peoria Rivermen by Patrice Tardif in an 8-1 Wolves loss

#### FIRST SHORT-HANDED GOAL

Oct. 1, 1994, at Detroit Vipers by Steve Maltais at the 12:36 mark of the first period in a 6-5 shootout loss

## FIRST POWER-PLAY GOAL

Oct. 1, 1994, at Detroit Vipers by Steve Maltais at the 10:57 mark of the second period in a 6-5 Wolves shootout loss

# **GOALS IN A GAME**

7 GOALS vs. Iowa Wild (March 18, 2018) 8 GOALS vs. Milwaukee Admirals (Dec. 22, 2016) 9 GOALS vs. Charlotte Checkers (Oct. 17, 2015) 10+ GOALS 10 at Iowa Stars (Dec. 15, 2007) 7 GOALS AGAINST at Iowa Wild (April 6, 2018) **8 GOALS AGAINST** at Texas Stars (Nov. 16, 2010) **9 GOALS AGAINST** at Grand Rapids Griffins (March 9, 2001) 10+ GOALS AGAINST

13 at Las Vegas Thunder (March 15, 1996)

# GOALS IN A PERIOD

5 GOALS third period vs. Milwaukee Admirals (Dec. 22, 2016) 6 GOALS first period vs. Houston Aeros (Feb. 20, 2010) **5 GOALS AGAINST** first period at Iowa Wild (April 6, 2018) **6 GOALS AGAINST** second period at Texas Stars (Nov. 16, 2010) 7 GOALS AGAINST second period vs. Grand Rapids Griffins (Nov. 27, 2010)

# SHOTS ON GOAL

50+ SHOTS 55 vs. Rockford IceHogs\* (April 26, 2018) 60+ SHOTS 60 vs. San Antonio Rampage (Dec. 2, 2006) 15 SHOTS at Rockford IceHogs (Nov. 27, 2015) 14 SHOTS at Hamilton Bulldogs\* (May 25, 2007) 13 SHOTS vs. Abbotsford Heat (Oct. 20, 2010) **50+ SHOTS AGAINST** 76 vs. Rockford IceHogs\* (April 26, 2018) **15 SHOTS AGAINST** vs. Charlotte Checkers (Oct. 11, 2014) 14 SHOTS AGAINST at Manitoba Moose\* (May 15, 2001)

# POWER-PLAY GOALS IN A GAME

**4 POWER-PLAY GOALS** vs. Rockford IceHogs (Oct. 29, 2016) **5 POWER-PLAY GOALS** vs. Grand Rapids Griffins (Nov. 27, 2010) **6 POWER-PLAY GOALS** at Peoria Rivermen (Nov. 4, 2006) 8 POWER-PLAY GOALS vs. Kansas City Blades (March 24, 1996) **4 POWER-PLAY GOALS AGAINST** at Charlotte Checkers (Jan. 23, 2016) **5 POWER-PLAY GOALS AGAINST** at Texas Starts (Nov. 16, 2010)

# SHORT-HANDED GOALS IN A GAMF

**2 SHORT-HANDED GOALS** vs. Iowa Wild (Dec. 16, 2018) 2 SHORT-HANDED GOALS AGAINST vs. Oklahoma City Barons (April 11, 2015) **3 SHORT-HANDED GOALS AGAINST** at Lake Erie Monsters (Feb. 11, 2016)

# **DECISIVE SCORES** 6-GOAL WIN

8-2 vs. Manitoba Moose (Dec. 2, 2015) 7-GOAL WIN 7-0 vs. Iowa Stars\* (May 2, 2007) 8-GOAL WIN 10-2 at Iowa Stars (Dec. 15, 2007) 6-GOAL LOSS 7-1 vs. Grand Rapids Griffins (Dec. 15, 2016) 7-GOAL LOSS

8-1 at Milwaukee Admirals (April 9, 2010)

\* playoffs

#### HISTORY AND RECORDS ALL-TIME SKATER ROSTER

	GP	G	A	PTS	PIM	POS	NO.	SEASONS
Abeltshauser, Konrad	20	0	5	5	14	D	22	2015-16
Abid, Ramzi	75	34	42	76	165	LW	10	2005-06
Adams, Bryan	64	10	17	27	25	LW	9	2003-00
Agostino, Kenny	65	24	59	83	48	LW	18	2016-17
Agozzino, Andrew	71	18	36	54	57	C/LW	9	2016-17
Aliu. Akim	43	4	5	9	53	RW	12	2010-11
Anderson, Matt	143	30	48	78	58	C	14, 17	2007-10
Andersson, Niklas	183	70	107	177	189	RW	8	1998-2001
Andersson, Peter	42	1	7	8	16	D	5	2012-13
Andronov, Sergey	53	13	13	26	24	LW	17	2013-14
Andrusak, Greg	54	2	23	25	50	D	23	1999-2000
Aquino, Anthony	5	0	0	0	4	RW	7	2002-03
Archibald, Darren	75	13	10	23	57	LW	22	2011-13
Asuchak, Spencer	30	3	1	4	29	LW	26	2015-16
Atcheynum, Blair	7	1	0	1	0	RW	23	2000-01
Atkinson, Josh	2	0	Õ	0	Õ	D	2	2016-17
Aucoin, Keith	62	11	32	43	24	Č	29	2013-14
Aulie, Keith	11	0	0	0	6	D	2	2017-18
Awe. Jon	5	1	3	4	0	D	28	2006-07
Baby, Stephen	179	28	32	60	252	RW	25	2003-07
Baker, Jamie	53	11	34	45	80	С	13. 18. 23	1997-98
Baker, Trevor	1	0	0	0	0	С	9	2000-01
Bancroft, Steve	103	15	51	66	157	D	2, 4	1995-97
Banika, Cory	1	0	0	0	6	RW	6	1998-99
Barbashev, İvan	131	34	41	75	35	С	22, 32	2015-18
Barney, Scott	53	32	19	51	54	RW	27	2005-06
Barrault, Doug	133	24	39	63	77	RW	12	1995-98
Barton, Brad	6	0	0	0	0	D	18	1996-98
Baumgartner, Nolan	60	2	20	22	31	D	5	2011-12
Beach, Cody	100	9	15	24	424	RW	20	2013-16
Beaulieu, Corey	49	0	7	7	124	D	33	1995-96
Belanger, Jesse	58	17	22	39	28	С	12	2000-01
Bell, Brendan	17	1	9	10	6	D	14	2014-15
Bell, Bruce	8	0	0	0	16	D	5 14	1997-98
Bennett, Beau	60	12	45	57	30	C/RW		2017-18
Benoit, Andre	72	8 4	25 9	33 13	26 34	D C	6	2015-16
Berens, Sean Bergland, Tim	31 361	4 53	9 81	13	34 187	RW	18 27, 29	1999-2000 1994-99
Bes, Jeff	24	3	5	8	20	C	10	1997-98
Binns, Craig	37	1	3	4	20 56	D	6	1997-98
Bischoff, Jake	69	7	16	23	30	D	28	2017-18
Bitz, Byron	24	2	7	9	11	RW	32	2011-12
Black, James	5	6	0	6	0	C	9	1998-99
Blain, Jérémie	41	3	4	7	50	D	5, 38	2012-13, 2015-16
Blais, Samuel	75	26	17	43	58	RW	17	2016-17
Blatchford, Brett	2	0	0	0	0	D	25	2009-10
Blatny, Zdenek	174	27	35	62	207	LW	15	2001-04
Bleackley, Conner	52	2	9	11	10	С	9, 10	2016-18
Blomstrand, Ludwig	8	1	1	2	2	LW	9	2012-13
Blouin, Sylvain	1	0	0	0	2	D	29	1994-95
Bogosian, Zach	5	1	0	1	0	D	22	2008-09
Bohonos, Lonny	62	20	37	57	18	С	18	2004-05
Bolduc, Alexandre	59	18	19	37	82	С	49	2013-14
Bordson, Rob	61	8	15	23	33	LW	27	2014-15
Borzecki, Adam	9	0	0	0	10	D	15	2000-01
Bourque, Phil	77	7	14	21	50	LW/D	92	1996-97
								*

	GP	G	Α	PTS	PIM	POS	NO.	SEASONS
Bourret, Alex	45	11	21	32	46	RW	32	2006-07
Bouwmeester, Jay	18	6	3	9	12	D	28	2004-05
Brace, Riley	12	1	4	5	4	LW	36	2015-16
Brady, Neil	24	1	1	2	12	С	9	2000-01
Brennan, Kip	60	8	6	14	307	LW	5, 10	2004-05, 2010-11
Breslin, Tim	330	37	82	119	298	LW	16	1994-99
Brimanis, Aris	20	2	2	4	14	D	5	2000-01
Brittain, Josh	2	0	0	0	0	LW	28	2016-17
Broadhurst, Terry	58	8	18	26	14	LW	37	2014-15
Brochu, Stephan	1	0	0	0	0	D	10	1997-98
Brodeur, Mathieu	69	4	11	15	33	D	5	2014-15
Brooks, Alex	50	0	10	10	58	D	12	2008-09
Brown, Rob	369	157	326	483	483	RW	44	1995-97, 2000-03
Buckley, Brendan	1	0	0	0	0 18	D RW	4	2009-10
Burish, Adam	36 132	6 10	6 43	12 53	18 91	RW D	17, 25 25	2014-15 2014-17
Butler, Chris Butsayev, Yuri	132	7	43 4	55 11	91	LW	25 10	2014-17
Buzek, Petr	4	0	4	1	2	D	4	2001-03
Byrne, Trevor	9	0	0	0	6	D	4	2006-07
Caissy, Christopher	1	0	0	0	0	C	18	2013-14
Campbell, Jim	41	10	13	23	41	RW	17	2003-04
Cannone, Pat	196	50	83	133	72	C	12	2003 04
Caron. Jordan	127	22	39	61	162	RW	27	2015-17
Casto, Chris	61	1	8	9	29	D	36	2017-18
Castonguay, Eric	1	0	0	0	0	F	18	2013-14
Chelios, Chris	46	5	17	22	24	D	7	2009-10
Chelios, Jake	45	1	15	16	36	D	24, 42	2013-15
Chiarot, Ben	1	0	0	0	4	D	36	2009-10
Chorney, Taylor	69	5	20	25	37	D	4	2013-14
Chouinard, Joel	1	0	0	0	2	D	14	2015-16
Clackson, Matt	43	1	1	2	193	LW	26	2011-12
Clark, Brett	42	3	17	20	18	D	5	2001-02
Clark, Darren	1	0	2	2	0	F	2	2000-01
Clark, Emerson	39	4	7	11	69	LW	32, 36	2015-17
Coburn, Braydon	91	7	31	38	177	D	17, 28, 29	2004-07
Colbert, Will	2	0	0	0	2	D	6	2010-11
Combs, Jack	3	0	0	0	0	RW	36	2010-11
Connauton, Kevin	133	20	38	58	125	D	6	2011-13
Cook, Dawson	2	0	0	0	0	LW	32	2017-18
Cooper, Mark	2	0	0	0	0	F	38	2015-16
Cormier, Patrice	11	2	3	5	14	С	36	2009-11
Corrado, Frank	7	0	3	3	0	D	3, 12	2011-13
Corso, Daniel	29	8 8	18 11	26 19	15 14	C D	9	2003-04
Corvo, Joe	33 47	8 14	16	19 30	14 20	RW	7, 36 17	2004-05, 2013-14 1994-95
Courtenay, Ed Crabb, Joey	47 256	14 55	84	30 139	20	RW	15, 18	2006-10
Cracknell, Adam	200 50	19	84 19	38	16	C	22, 23, 25	2008-10
Craievich, David	4	0	0	0	2	D	2, 6, 18	1997-99
Crandall. Justin	7	1	1	2	2	RW	14	2015-16
Crawford, Glenn	5	0	2	2	0	LW	15	2000-01
Crossman, Doug	8	1	4	5	2	D	24	1995-96
Crowley, Joe	17	2	1	3	32	LW	10	1994-95
Crowley, Ted	53	8	23	31	68	D	33	1994-95
Cundari, Mark	24	5	8	13	28	D	14	2013-14
Currie, Dan	134	57	44	101	71	LW	29	1995-97
Daavettila, Trent	1	0	1	1	0	F	15	2012-13
								* playoffc only

#### HISTORY AND RECORDS ALL-TIME SKATER ROSTER

	GP	G	A	PTS	РІМ	POS	NO.	SEASONS
Dahl, Kevin	144	14	23	37	229	D	4	1997-2001
Daniels, Drew	1	0	0	0	0	D	22	2015-16
Davidson, Lee	94	34	51	85	54	С	14	1994-96
Davies, Michael	205	47	52	99	74	F	13	2010-14
Davydov, Evgeny	18	10	12	22	26	RW	26	1994-95
Dawes, Nigel	47	27	17	44	17	LW	15	2010-11
Delmore, Andy	28	5	11	16	10	D	25	2006-07
Denny, Chad	51	6	10	16	43	D	3, 6	2007-09
Desbiens, Guillaume Dessner, Jeff	132 40	9 1	11 11	20	273 80	RW D	12, 21, 29 27	2005-08, 2012-13
Deveaux, Andre	40 167	34	38	12 72	531	C	7, 13	2001-02 2006-08, 2010-11
DiDiomete, Devin	23	2	3	5	57	LW	3, 32	2012-13
Dimitrakos, Niko	17	4	10	14	20	RW	15	2006-07
Dineen, Gord	17	1	2	3	14	D	2	1999-2000
DiPenta, Joe	164	2	25	27	227	D	5	2001-04
Dirk, Robert	31	1	5	6	26	D	22	1996-97
Doell, Kevin	375	68	105	173	414	С	21	2003-08, 2009-10,
								2011-12
Donnelly, Gord	59	3	5	8	144	D	34	1996-97
Dorich, Al	1	0	0	0	0	D	24	2010-11
Doty, Jacob	71	6	9	15	202	RW	28, 32	2014-17
Dreger, Barry	2	0	0	0	9	D	4	2001-02
Drury, Ted	68	21	21	42	53	С	3	2000-01
Duberman, Justin	13	1	3	4	39	RW	23	1994-95
Dubois, Eric	45 56	2 11	8 13	10 24	39 59	D LW	18 17	1995-96 2011-12
Duco, Mike Duffy, Jack	127	4	22	24	181	D	4	1994-96
Duke, Reid	14	0	0	0	4	C	39	2017-18
Dumont, J.P.*	10	4	1	5	6	RW	28	1998-99
Dunn, Vince	74	14	33	47	73	D	6,7	2016-18
Dupuis, Guy	4	0	0	0	6	D	3	1999-2000
Dwyer, Jeff	10	0	2	2	6	D	4	2004-06
Dwyer, Pat	73	16	29	45	49	RW	8	2005-06
Eager, Ben	26	0	2	2	86	LW	29, 39	2014-15
Eakins, Dallas	260	14	68	82	290	D	4, 6, 8, 24	1998-2003
Ebbett, Andrew	37	11	21	32	10	С	24	2012-13
Edmundson, Joel	100	8	12	20	172	D	3	2013-16
Ellington, Taylor	1 74	0	0	0	0	D	36	2011-12
Ellis, Morgan Embach, Mike	74 4	9 0	21 0	30 0	36 0	D LW	4 22	2016-17 2015-16
Emmett, Rick	4	0	0	0	0	D	5	1997-98
Erixon, Sebastian	30	1	7	8	10	D	2	2011-12
Esposito, Angelo	70	3	14	17	37	C	6, 18, 22	2007-08, 2009-11
Evans, Frank	26	3	4	7	49	D	3	1994-95
Exelby, Garnet	128	6	10	16	397	D	2	2001-03
Fabbri, Robby	3	1	3	4	2	С	13	2014-15
Fahey, Brian	151	25	41	66	204	D	2	2006-08
Fairchild, Cade	33	2	19	21	18	D	2	2013-14
Farkas, Jeff	24	5	12	17	14	С	10	2002-03
Farrell, Brian	22	5	5	10	16	LW	18, 29	1996-97
Featherstone, Glen	195	18	49	67	452	D	19	1998-2001
Felsner, Denny	39	10	12	22	4	RW	10	1996-97
Fermoyle, Andy Ferraro, Chris	1 25	0 7	0 18	0 25	2 40	D C	27 12	2002-03 1999-2000
Ferraro, Landon	25 22	7	8	25 15	40 12	C	12	2016-17
Ferriero, Benn	39	2	o 5	7	12	RW	21	2018-17
	37	-	5	I	14		L1	* playoffs only
								piayono only

	GP	G	А	PTS	PIM	POS	NO.	SEASONS
Festerling, Brett	5	0	0	0	0	D	26	2010-11
Filangieri, Tim	10	0	1	1	6	D	17	2009-10
Flache, Paul	70	5	14	19	184	D	2	2003-05
Forney, Michael	12	0	2	2	0	LW	17, 36	2009-11
Foster, Kurtis	181	32	55	87	313	D	4	2001-04
Fox, Jordan	1	0	0	0	0	F	18	2008-09
Fraser, Colin	59	9	8	17	67	С	24	2014-15
Fraser, Curtis*	4	0	0	0	0	F	6	2006-07
Frederick, Joe	8	1	1	2	14	RW	10	1996-97
Fretter, Colton	8	1	3	4	2	С	32	2007-08
Friesen, Alex	118	4	13	17	69	C/LW	8, 26	2012-13, 2016-17
Friesen, Dustin	19	1	2	3	4	D	10	2011-12
Galivan, Patrick	24	2	5	7	4	LW	13, 21	2009-11
Gamache, Simon	118	42	52	92	52	C/LW	9, 25	2001-04
Garbutt, Ryan	65	19	18	37	118	С	28	2010-11
Garrison, Jason	58	8	20	28	26	D	10	2017-18
Gervais, Bryce	106	22	10	32	53	C/LW	2, 26	2015-18
Gillingham, Todd	54	8	11	19	208	LW	45	1994-95
Giroux, Alexandre	44	19	22	41	47	С	18	2007-08
Godfrey, Josh	4	0	1	1	0	D	17	2010-11
Godynyuk, Alexander	50	5	11	16	85	D	25	1997-98
Gordon, Andrew	64	21	14	35	59	RW	9, 10	2011-13
Gosselin, Steve	204	12	53	65	362	D	23	1994-97, 1998-99
Gratton, Josh	21	0	2	2	60	LW	3, 4	2009-10
Grenier, Alexandre	4	0	0	0	2	RW	17	2012-13
Gretzky, Brent	41	9	19	28	15	С	34, 49	1998-2000
Groulx, Danny	13	2	4	6	4	D	7	2012-13
Gusmanov, Ravil	56	27	28	55	26	RW	34	1997-98
Hague, Nicolas	5	0	1	1	7	D	2	2017-18
Hakanpaa, Jani	118	5	11	16	80	D	6	2013-15
Hamilton, Jeff	50	16 3	37 2	53 5	18 29	RW	18	2008-09
Hamilton, Mike Hanson, Christian	30 63	з 5	11	5 16	32	LW C	13 32	2008-09 2013-14
	2	0	0	0	2	RW	2	2015-14 2016-17
Hanson, Greger Harkins, Todd	52	18	25	43	136	C	26	1994-95
Harlock, David	24	2	9	43 11	28	D	28	2001-02
Harper, Shane	138	45	38	83	22	RW	9	2013-15
Harrold, Peter	70	1	23	24	24	D	7	2015-16
Hartigan, Mark	55	15	31	46	43	C	3	2002-03
Hauer, Brett	81	10	30	40	50	D	5	1996-97
Hawgood, Greg	150	14	74	88	112	D	38	2003-05
Haydar, Darren	342	128	240	368	257	RW	20	2006-08, 2010-13
Hayes, Eriah	39	6	5	11	43	RW	17	2015-16
Healey, Eric	71	31	20	51	52	LW	10	2003-04
Hehr, Jason	3	1	0	1	0	D	5	1997-98
Heins, Shawn	58	12	19	31	120	D	27	2003-04
Helenius, Sami	4	0	0	0	11	D	6, 24	1998-99
Henry, Jordan	16	0	2	2	10	D	8	2011-12
Herperger, Chris	7	1	1	2	14	С	27	2002-03
Hilbrich, Christian	4	0	0	0	0	LW	2	2017-18
Hlinka, Martin	1	0	0	0	0	LW	25	1999-2000
Hodgman, Justin	15	0	6	6	21	С	9	2015-16
Hoffman, Mike	61	2	2	4	89	RW	36	2008-09
Holm, Philip	21	1	8	9	16	D	24	2017-18
Holzapfel, Riley	202	32	50	82	88	С	9, 36	2007-11
Hordichuk, Darcy	34	5	4	9	127	LW	29	2001-02
								* playoffs only

2018-19 MEDIA GUIDE | RECORDS AND HISTORY

#### HISTORY AND RECORDS ALL-TIME SKATER ROSTER

	GP	G	A	PTS	PIM	POS	NO.	SEASONS
Houde, Eric	30	2	4	6	10	С	15	2000-01
Hughes, Ryan	14	2	6	8	12	С	14	1996-97
Hunt, Brad	102	14	53	67	36	D	2, 39	2011-13, 2016-17
Hunt, Jamie	69	8	15	23	31	D/F	24	2009-11
Huxley, Adam	18	0	1	1	57	LW	38	2010-11
Hyka, Tomas	50	15	33	48	8	RW	38	2017-18
Insana, Jon	21	0	4	4	24	D	2, 4	2006-07, 2008-09
Janik, Doug	9	1	2	3	8	D	5	2013-14
Jaskin, Dmitrij	63	20	26	46	63	LW	22	2013-16
Jensen, Nicklas	26	6	2	8	14	RW	36	2011-13
Jobin, Frederick	2	0	0	0	0	D	2 7	2000-01
Joslin, Derek	53 29	2 4	8	10 10	40	D RW	29	2012-13
Kacir, Marian Kaczowka, David		4	6 0	0	6 0	LW	29 28	1994-95 2001-02
Kaczowka, David	1 110	5	9	14	76	C	20	2001-02 2008-10
Kaip, Rylan Karlsson, Andreas	57	18	34	52	27	C	20	2008-10
Kassian, Zack	29	8	13	21	61	RW	32	2012-13
Kattelus, Eric	45	3	10	13	30	F	8, 18	2012-14
Keller, Aaron	23	1	3	4	4	D	15	1996-97
Kempffer, Mick	35	2	5	7	26	D	13	1994-95
Kidd. Ian	22	2	0	2	20	D	2	1994-95
King, Kris	15	2	4	6	19	LŴ	9	1999-2000
Klingberg, Carl	8	1	0	1	6	LW	24	2010-11
Kloucek. Tomas	33	0	1	1	94	D	3	2005-06
Koch, Paul	162	5	27	32	218	D	3	1996-99
Kolesar, Keegan	44	5	8	13	46	RW	20	2017-18
Konroyd, Steve	16	2	2	4	4	D	5	1994-95
Korolev, Evgeny	4	0	1	1	0	D	15	2000-01
Kozek, Andrew	131	21	15	36	81	LW	22, 26	2008-11
Kristo, Danny	79	25	25	50	31	RW	7, 29	2015-17
Krog, Jason	282	98	244	342	106	С	10	2006-08, 2009-11
Krug, Matt	1	0	0	0	0	D	24	2010-11
Kruse, Paul	71	8	12	20	180	LW	28	2000-01
Kulda, Arturs	197	12	46	58	188	D	32	2007-11
Kwiatkowski, Joel	59	21	29	50	119	D	8	2007-08
Kyrou, Jordan	1 15	0 2	0 2	0 4	0	С	23	2016-17
Labrie, Hubert Lacroix, Daniel	61	2	10	4 13	20 194	D C	26 32	2015-16 1999-2000
Lafrance, Darryl	89	3 17	10	36	38	RW	32 15, 25	1995-97
Lain, Kellan	13	0	0	0	6	F	39	2012-13
Langager, Jay	5	0	0	0	4	D	17	2001-02
Larose, Cory	143	48	98	146	119	C	9	2004-05, 2006-07
Larose, Guy	251	44	71	115	256	č	17	1998-2002
Larouche. Steve	203	84	144	228	168	Č	6, 10	1997-2001
Larsen, Brad	81	27	23	50	120	LW	17	2004-06
LaVallee, Jordan	219	55	52	107	257	LW	17, 14	2006-09
Lawrence, Mark	48	12	12	24	58	RW	24, 25	1999-2001
Lee, Brian	4	0	0	0	6	D	10	2006-07
Lehman, Scott	104	4	10	14	225	D	7, 28, 38	2006-10
Leroux, Jean-Yves*	10	1	1	2	18	LW	26	1998-99
Leslie, Zac	27	5	12	17	12	D	37	2017-18
Lessard, Francis	93	6	9	15	389	RW/D	13, 22	2001-03, 2005-06
Lessard, Junior	41	6	5	11	10	RW	27	2008-09
Levokari, Pauli	6	0	1	1	12	D	33	2002-03
Lewis, Grant	123	3	38	41	139	D	25, 38	2007-10
Lievers, Brett	1	0	0	0	0	С	23	1999-2000 * playoffs only
								μιαγοτις οπιγ

	GP	G	A	PTS	PIM	POS	NO.	SEASONS
Lindberg, Tobias	64	10	13	23	30	RW	25	2017-18
Lindbohm, Petteri	171	18	30	48	187	D	4, 14	2014-18
Lindsay, Bill	13	3	5	8	8	LW	12	2003-04
LiPuma, Chris	140	2	19	21	468	D	29	1998-2001
Little, Bryan	34	9	16	25	10	С	28	2007-08
Loach, Lonnie	1	0	0	0	0	LW	12, 33	1999-2000
Locke, Corey	36	6	19	25	16	С	84	2013-14
Lough, Kevin	45	3	7	10	17	D	13	2017-18
Loney, Ty	20	4	5	9	4	RW	38	2016-17
Longpre, Nathan	186	19	35	54	39	F	9, 17, 26	2011-15
Lutz, Nathan	6	0	0	0	0	D	12	2004-05
MacDonald, Kevin	150	3	18	21	664	D	19	1994-96
MacEachern, Mackenzie	101	11	10	21	33	LW	15	2016-18
Machacek, Spencer	223	64	86	150	136	RW	8	2008-11
MacKenzie, Derek	377	83	101	184	441	С	24	2001-07
Mackey, Dave	45	5	2	7	54	LW	26	1999-2000
Malkoc, Dean	62	2	8	10	130	D	24	1999-2000
Mallet, Alex	18	0	1	1	7	C	27	2012-13
Malone, Brad	19	4	4	8	6	C	28, 40	2016-17
Maloney, Brian	218 8	32 0	40 0	72 0	374 6	LW D	19, 20	2002-06
Maloney, Darren Maltais, Steve	o 839	454	497	951	6 1,061	LW	41 11	1996-97 1994-2005
Mancari, Mark	113	39	50	89	62	RW	24	2011-12, 2013-14
Maneluk. Mike	10	2	2	4	11	LW	14	2000-01
Marchesi, Scott	2	0	0	0	0	D	2	2008-09
Marinucci, Chris	240	99	121	220	77	C	15	1997-2000
Marsh, Tyson	29	1	5	6	29	D	6	2008-09
Marshall, Bob	2	0	Õ	Õ	0	D	24	1997-98
Martin, Matt	78	7	22	29	95	D	27, 41	1997-98
Martin, Neal	8	0	1	1	2	D	9, 24	1998-99
Martins, Steve	262	64	129	193	307	С	14, 26	1997-98, 2000-01,
								2006-09
Matheson, Mark	197	17	52	69	36	D	25	2010-13
Matson, Taylor	7	1	1	2	4	С	22, 36	2011-13
Matsumoto, Jon	5	1	0	1	0	С	28	2012-13
Matteau, Stefan	60	15	12	27	57	C/LW	23	2017-18
Maxwell, Ben	2	0	1	1	0	С	12	2010-11
McBain, Mike	13	0	1	1	2	D	18	2000-01
McCarthy, John	25 25	5 2	3 5	8 7	11 28	LW D	17 36	2014-15 2009-10
McCarthy, Steve McGill, Bob	8	0	0	0	6	D	36 25	1995-96
McKenzie, lan	2	0	0	0	7	RW	17, 23	2010-11
McNally, Brandon	2	0	0	0	5	LW	12	2017-18
McNeill, Reid	47	2 2	6	8	46	D	5	2016-17
McParland, Steven	3	0	1	1	4	RW	7	2016-17
McRae, Philip	67	15	18	33	21	С	10	2014-15
Medak, Judd	9	2	2	4	6	RW	26	2002-03
Megan, Wade	136	44	55	99	109	С	12, 22	2016-18
Melanson, Dean	42	1	7	8	80	D	23	2000-01
Melas, Mike	3	0	1	1	0	С	9	1998-99
Milam, Troy	33	4	17	21	26	D	4, 8	2005-07
Miller, Kevin	30	11	20	31	8	RW	14	1998-99
Miller, Kenton	6	0	0	0	2	С	36	2012-13
Miller, Kip	110	30	81	111	80	C	9	1996-97, 2005-06
Miller, Tim Mills, Craig	168	32	32	64	153	F	14	2010-14 1998-99
wills, Udly	5	0	0	0	14	RW	9, 24	1998-99 * playoffs only
								μιαγοτις οπιγ

**RECORDS AND HISTORY** 

#### HISTORY AND RECORDS ALL-TIME SKATER ROSTER

Mills, Dylan Miskovic, Zach Mizzi, Preston Morrison, Justin	<b>GP</b> 2 15 1 58	<b>G</b> 0 2 1 22	<b>A</b> 0 1 0 17	<b>PTS</b> 0 3 1 39	<b>PIM</b> 0 9 0 38	POS D D C RW	<b>NO.</b> 27 3 29 12	SEASONS 2002-03 2012-13 2005-06 2005-06
Morrison, Kenney Motzko, Joe Mullen, Patrick	10 97 2	0 35 0	3 43 0	3 78 0	8 98 0	D RW O	7 3, 18, 21 8	2003-00 2017-18 2007-09 2012-13
Murray, Troy	81	21	29	50	63	С	19	1996-97
Musil, Adam Mylymok, Jeremy	2 74	0 4	0 8	0 12	0 202	C D	28 5	2016-17 1997-2000
Nagy, Gergo Nardella, Bob	8 476	0 59	2 239	2 298	2 331	C D	18, 25, 49 4, 7	2013-15 1994-95, 1997-2004, 2005-06
Naumenko, Nick	39	1	16	17	29	D	18	2005-06
Nedomlel, Richard Negrin, John	12 1	0 0	2 1	2 1	4 0	D D	17, 38 7	2015-16 2012-13
Nesbitt, Derek	9	1	1	2	0	LW	15	2012-13
Nielsen, Chris	18	3	4	7	4	С	26	2002-03
Nielsen, Evan	8	1	0	1	6	D	12, 27	2002-05
Nightingale, Jared	48	2	5	7	88	D	3, 6	2007-08, 2015-17
Noonan, Brian	162	51	64	115	183	RW	16	1999-2001
Norwood, Lee O'Dell. Eric	21 3	2 0	6 0	8 0	26 0	D C	24 25	1995-96 2009-10
Oates. Matt	8	0	3	3	2	LW	25 5	1997-98
Oberg, Evan	60	6	19	25	62	D	27	2013-14
O'Brien, Zach	62	8	11	19	0	RW	10	2015-16
Odegaard, Henrik	1	0	0	0	2	D	2	2013-14
Olczyk, Ed	7	2	2	4	6	С	24	1998-99
Oreskovich, Victor	28	6	6	12	26	RW	38	2011-12
Osipov, Dmitry	11	0	1	1	6	D	5	2017-18
Oystrick, Nathan	205	37 22	77 32	114 54	317	D	22	2005-08, 2009-10
Paajarvi, Magnus Painchaud, Chad	69 22	1	32 2	54 3	10 13	C/LW RW	14, 23 27	2014-17 2007-08
Pankewicz, Greg	45	9	16	25	164	RW	14	1995-96
Paguette, Danick	4	Ó	0	0	12	RW	28	2008-09
Paradise, Dave	11	3	2	5	12	С	24	1997-98
Parayko, Colton	17	4	3	7	6	D	2, 36	2014-15
Parent, Ryan	22	1	5	6	31	D	7	2011-12
Pearson, Scott	217	76	44	120	503	LW	22	1997-2000
Pellerin, Brian	81	8	9	17	228	RW	10	1994-96
Penn, Shawn Perrault, Kelly	62 8	3 0	7 3	10 3	208 6	LW D	33 2	1996-97 1996-97
Peters, Colin	1	0	0	0	0	D	27	2004-05
Petit, Michel	23	2	3	5	26	D	5	2000-01
Petrecki, Nick	3	0	0	0	7	D	2	2015-16
Petrovicky, Robert	23	13	10	23	22	С	18	2000-01
Petrunin, Andrei	7	0	1	1	2	RW	24	1998-99
Pettersson, Fredrik	67	11	21	32	46	LW	29	2010-11
Phillips, Dave	1	0	0	0	0	D	14	2010-11
Phillips, Zack Pilar, Karel	9 45	0 2	0 24	0 26	6 48	C D	23 6, 24	2015-16
Pinizzotto. Steve	45 24	2 4	24 8	20 12	48 29	C	6, 24 9	2007-08 2012-13
Pion, Richard	2	0	0	0	0	RW	25	1994-95
Piros, Kamil	166	39	59	98	52	C	18	2001-04
Pirri, Brandon	57	29	23	52	28	С	27	2017-18
Pivetz, Mark	1	0	0	0	0	D	34	1998-99
								* nlavoffs only

	GP	G	Α	PTS	PIM	POS	NO.	SEASONS
Plante, Dan	306	58	49	107	292	RW	25, 27, 32	1998-02
Plante, Derek	4	2	1	3	2	С	14	1999-2000
Pochiro, Zach	1	0	0	0	0	С	14	2015-16
Pohl, Johnny	66	20	33	53	12	С	27	2009-10
Polasek, Adam	70	2	15	17	54	D	3, 27	2011-13
Pomichter, Mike	2	0	0	0	0	LW	15	1996-97
Ponich, Brett	14	0	3	3	26	D	5, 10	2013-14
Popovic, Mark	138	28	50	78	117	D	7	2005-07
Porter, Chris	38	7	11	18	37	LW	10	2013-14
Pospisil, Tomas	42	1	3	4	16	LW	25, 28	2007-09
Postma, Paul	132	27	47	74	44	D	2	2009-11
Pothier, Brian	39	6	13	19	30	D	17	2001-02
Potvin, Marc	81	4	8	12	170	RW/D	9	1997-98
Pozzo, Kevin	51	3	6	9	97	D	6	1995-96
Price, Jeremy	5	0	1	1	4	D	3	2012-13
Proulx, Hugo	1	0	0	0	0 44	C	24	1997-98
Pulkkinen, Teemu	75 61	29 14	36 22	65 36	44 28	LW C	3 24	2017-18 1996-97
Purdie, Brad	215	71	22 70	30 141	20 79	RW	24 7, 8, 20	
Rattie, Ty Robek Jacomy	215	0	0	0	0	D	1, 8, 20 27	2013-17 2002-03
Rebek, Jeremy Redmond, Zach	2	0	0	0	4	D	15	2010-11
Register, Matt	6	0	4	4	2	D	2	2010-11
Regner, Brent	141	9	45	54	72	D	6. 28	2014-15
Reid, Ryan	2	0	43	0	0	D	36	2007-08
Reid, Shawn	3	0	0	0	2	D	24	1997-98
Reinhart, Griffin	60	2	10	12	30	D	6	2017-18
Reinprecht, Steve	57	13	30	43	14	Č	29	2011-12
Reirden. Todd	88	3	12	15	147	D	2, 21, 41	1995-97
Remackel, Chad	3	0	1	1	0	LW	18	1997-98
Rissmiller, Patrick	6	1	0	1	6	LW	36	2010-11
Rivers, Jamie	69	4	24	28	72	D	24	2008-09
Rivers, Shawn	89	11	33	44	91	D	24	1994-96
Roberts, Gordie	68	6	22	28	80	D	21	1994-95
Robinson, Todd	2	0	1	1	0	С	18	2000-01
Roche, Travis	132	20	69	89	132	D	77	2004-06
Rochon, Patrick	1	0	0	0	2	D	2	1998-99
Rodgers, Marc	11	5	5	10	22	RW	8, 24	1997-98
Rodin, Anton	111	14	27	41	40	F	15	2011-13
Rohlicek, Jeff	18	4	4	8	13	С	44	1994-95
Ross, Jared	169	32	75	107	89	С	6, 18, 26	2005-07, 2010-11
Rossiter, Kyle	45	1	6	7 9	68	D	18, 29	2003-05
Roussel, Antoine	61	4	5	-	177	LW	27	2011-12
Rushton, Jason	2 73	0 5	0 21	0 26	10 39	RW D	29 29	1994-95 2001-04
Safronov, Kirill Salmela, Anssi	2	с 0	0	20	39 0	D	29	2001-04 2008-09
Sanford, James	7	0	1	1	6	D	13	2008-09
Sanford, Zach*	2	0	0	0	0	C	23	2016-17
Santala, Tommi	117	23	62	85	117	LW	22, 29	2003-05
Sauve, Yann	90	3	8	11	88	D	4	2011-13
Schmaltz, Jordan	113	9	52	61	46	D	24	2015-17
Schell, Brad	22	3	4	7	2	C	6, 10, 17, 29	2005-07
Schneider, Stefan	78	6	10	16	18	F	28	2011-13
Schroeder, Jordan	118	33	44	77	32	Ċ	18	2011-13
Schultz, Jesse	80	26	40	66	43	RŴ	9	2007-08
Scott, Blair	14	0	2	2	32	D	33	1995-96
Secord, Al	106	21	28	49	303	LW	20	1994-96
								*

# HISTORY AND RECORDS ALL-TIME SKATER ROSTER

	GP	G	A	PTS	PIM	POS	NO.	SEASONS
Seitz, Dave	7	1	2	3	2	С	9	1998-99
Selivanov, Alexander	14	4	1	5	8	LW	23	1994-95
Sellars, Luke	105	8	21	29	276	D	22, 32	2001-04
Selleck, Eric	18	3	2	5	70	LW	25	2013-14
Selman, Justin	24	2	2	4	8	С	14, 36	2015-17
Semak, Alexander	67	26	35	61	90	C/RW	33	1997-98
Serov, Vlad	4 4	0	1	1	2	LW	15	2000-01
Sgroi, Mike	4 9	0 1	0 3	0 4	7 6	LW LW	26 25	2001-02
Shannon, Darrin Sharrow, Jimmy	9 89	6	3 31	4 37	ь 55	D	25 2, 3	1999-2000 2005-07
Shattock, Tyler	61	6	14	20	38	RW	2, 3	2003 07 2013-14
Shaw, David	30	0	10	10	23	D	2	2000-01
Shields, David	97	5	16	21	31	D	7	2013-15
Siddall, Matt	20	Õ	1	1	19	RW	18, 22, 38	2008-09
Sifers, Jaime	68	4	18	22	66	D	4	2010-11
Siklenka, Mike	36	3	10	13	38	D	5	2010-11
Simon, Ben	196	37	50	87	192	С	8	2001-03, 2004-05
Simpson, Reid	14	0	2	2	35	LW	4	2009-10
Sipotz, Brian	369	9	45	54	217	D	5	2004-10
Skalde, Jarrod	64	15	37	52	71	С	10	2001-02
Skinner, Brett	37	3	20	23	4	D	27	2008-09
Slater, Jim	7	0	2	2	2	С	29, 24	2005-06, 2007-08
Smyth, Adam	5	0	0	0	13	LW	22, 27	2004-06
Smyth, Greg	15	1	3	4	53	D	3	1995-96
Snyder, Dan	91	22	36	58	154	C	19	2001-03
Soares, Josh	3	0	0	0	2	F	18	2008-09
Sol, Cody	1	0	0	0	0 0	D	36	2009-10
Somma, Sergio Sopel, Brent	5 29	1 1	1 7	2 8	0 46	F D	21 55	2010-11 2014-15
Sova, Joe	3	0	0	0	2	D	55 14	2014-15
Stapleton, Tim	77	31	32	63	20	RW	23	2009-11
Stefan, Patrik	5	3	0	3	0	C	26	2001-02
Stepp, Joel	1	0	0 0	Õ	Õ	LŴ	29	2005-06
Sterling, Brett	408	193	169	362	470	LW	29	2006-10, 2012-13,
								2016-18
Stevenson, Grant	59	10	11	21	31	С	10	2008-09
Stewart, Anthony	77	12	19	31	67	RW	6, 13	2009-10
Stewart, Glenn	19	8	6	14	4	LW	23, 24	1998-99, 2000-01
Stewart, Greg	9	1	0	1	39	LW	18	2009-10
Stewart, Karl	207	48	58	106	596	LW	6	2003-06
Strong, Dean	5	0	3	3	2	F	29	2011-12
Stuart, Colin	284	51	41	92	235	LW	23	2004-09
Suzuki, Nick*	1	0	0	0	0	С	7	2017-18
Svartvadet, Per Swanson, Brian	3 70	0 13	0 34	0	2 30	LW C	17 21	2002-03
Sweatt, Bill	137	31	34 39	47 70	30 36	LW	21	2003-04 2011-13
Tamer. Chris	137	0	39	3	36 16	D	23	2005-06
Tanev, Chris	63	2	24	26	12	D	12	2003 00
Tansey, Kevin	19	1	2	3	21	D	2	2016-17
Tapper, Brad	98	24	34	58	130	RW	14	2001-04
Taylor, Justin	14	2	2	4	7	С	4	2008-09
Taylor, Mike	43	8	16	24	60	Ċ	14	1996-97
Testwuide, J.P.	23	0	1	1	15	D	8	2011-12
Theodore, Shea	8	5	6	11	2	D	24	2017-18
Thompson, Paul	76	24	14	38	108	RW	17	2017-18
Thompson, Tage	16	1	1	2	2	C/LW	32, 39	2016-17
								* playoffc only

	GP	G	A	PTS	PIM	POS	NO.	SEASONS
Tibbetts, Billy	46	20	22	42	249	RW	14	2005-06
Tilley, Tom	231	17	141	158	133	D	21	1997-01
Tkatch, Stas	1	0	0	0	0	RW	34	1998-99
Tobler, Ryan	58	13	18	31	143	LW	17	2002-03
Toporowski, Kerry	51	1	4	5	231	D	77	1996-97
Torquato, Zack	22	2	1	3	17	С	9	2015-16
Trebil, Dan	6	0	2	2	4	D	5	2000-01
Tremblay, J.F.	1	0	0	0	0	D	5	2000-01
Trotter, Brock	4	0	1	1	0	С	9	2017-18
Trudeau, Roger	2	0	0	0	0	LW	17	2001-02
Trudel, Jean-Guy	6	1	2	3	2	С	23	1996-97
Trupp, Evan	59	7	15	22	17	С	13	2015-16
Tuch, Alex	3	4	1	5	0	RW	12	2017-18
Tynan, T.J.	70	15	45	60	30	С	18	2017-18
Ustrnul, Libor	68	1	3	4	129	D	3, 25, 26	2001-05
Valabik, Boris	174	4	25	29	609	D	3, 4, 6, 27	2006-11
Valleau, Nolan	7	0	0	0	2	D	7	2017-18
Van Buskirk, Ryan	27	1	4	5	33	D	27	2004-05
Vandermeer, Jim	34	5	5	10	66	D	12	2012-13
Vannelli, Tommy	7	0	1	1	8	D	2	2015-16
Vaughan, Scooter	174	11	17	38	120	LW/D	21	2015-18
Veilleux, Yannick	140	17	20	37	162	LŴ	18, 20, 25	2013-16
Vernace, Mike	47	2	10	12	29	D	12	2009-10
Vial, Dennis	79	2	7	9	299	LW/D	2, 10, 18	1997-2000
Vigier, J.P.	201	83	84	167	136	RŴ	16	2001-03, 2004-05
Vishnevskiy, Ivan	28	2	10	12	10	D	38	2009-10
Wagner, Ryan	7	0	1	1	0	LW	12	2017-18
Walman, Jake	47	4	12	16	16	D	37	2016-18
Walsh, Travis	3	0	0	0	4	D	22	2015-16
Walters, Greg	68	5	11	16	364	LW	44, 77	1994-96
Wannstrom, Sebastian	73	8	14	22	32	RW	38	2013-15
Wanvig, Kyle	26	10	11	21	61	RW	13	2006-07
Weaver, Mike	169	7	24	31	188	D	23	2001-04
Wedderburn, Tim	139	0	16	16	117	D	15	2004-07
Weiss, Stephen	18	7	9	16	12	С	12, 14	2004-05
Welch, Noah	87	3	15	18	98	D	3	2009-11
Weller, Craig	14	0	3	3	21	RW	12	2009-10
Welsh, Jeremy	149	35	34	69	86	С	15	2014-16
Werenka, Darcy	12	2	5	7	10	D	41	1995-96
White, Todd	25	11	13	24	8	С	6, 12	1998-99
Willett, Paul	3	0	0	0	0	С	14	1998-99
Wilson, Clay	37	6	18	24	10	D	38	2008-09
Wiseman, Brian	148	50	110	160	169	С	9	1994-96
Wisniewski, James	21	4	7	11	30	D	20	2016-17
Wong, Tyler	54	3	4	7	32	RW	8	2017-18
Yarema, Brendan	63	16	17	33	151	С	28	2003-04
Young, Clayton	21	2	7	9	54	С	33	1994-95
Young, Gus	6	0	1	1	26	D	38	2016-17
Zmolek, Doug	2	0	0	0	2	D	2	2000-01
Zubarev, Andrey	51	3	10	13	28	D	27	2010-11
								* playoffs only

2018-19 MEDIA GUIDE | RECORDS AND HISTORY 1

# **REGULAR SEASON**

	GP	MIN	AVG	W	L	т	OT/SOL	S0	GA	SVS	SV%	NO.	SEASONS
Allen, Jake	52	3,138:21	2.03	33	16	0	3	7	106	1,361	.928	35	2013-14
Beauregard, Stephane	18	917:34	3.20	10	6	0	0	1	49	364	.881	35	1997-98
Berkhoel, Adam	12	585:09	3.69	3	7	0	0	0	36	2,678	.881	31, 35	2004-06
Binnington, Jordan	119	6,839:32	2.62	59	40	0	17	6	299	3,078	.912	30, 35	2013-17
Brathwaite, Fred	53	3,179:02	2.68	32	15	0	5	2	142	1,371	.906	30, 40	2006-08
Cannata, Joe	15	806:55	2.60	7	6	0	0	0	35	382	.916	35	2011-13
Carrozzi, Chris	1	64:50	5.55	0	1	0	0	0	6	21	.778	30	2010-11
Caruso, Dave	1	35:32	6.75	1	0	0	0	0	4	18	.818	35	2006-07
Cassivi, Frederic	67	3,707:15	2.75	31	22	7	0	1	170	1,760	.912	35	2001-04
Climie, Matt	145	8,341:18	2.52	70	60	0	8	9	351	3,753	.914	33	2011-15
Copley, Pheonix	62	3,540:17	2.59	30	22	0	6	4	153	1,610	.913	31	2015-17
Dansk, Oscar	20	1178:37	2.44	13	3	0	4	1	48	536	.918	35	2017-18
DiPietro, Rick	14	778:28 197:25	3.39 3.96	4 1	5 2	0 1	2 0	0 0	44 13	324	.880 .885	37	2000-01
Fankhouser, Scott	4	197.20	3.90	I	2	I	0	0	15	100	.000	30, 35	2001-02, 2004-05
Ford, Chad	1	43:37	1.38	0	0	0	0	0	1	18	.947	30	2004-05
Garnett, Michael	116	43.37 6,356:41	3.05	56	0 40	2	5	4	323	2.848	.947	30, 33	2000-01
Gherson, Robert	36	1,862:55	2.67	17	40 12	0	0	2	323 83	807	.907	30, 33	2002 07
Healy, Glenn	10	597:08	3.32	6	3	0	1	0	33	265	.889	31	1998-99
Hillebrandt, Jon	2	53:00	4.46	0	1	0	0	0	4	24	.857	35	1996-97
Hnilicka, Milan	15	838:10	2.36	11	2	1	0	1	33	390	.922	33	2002-03
Hurme, Jani	6	313:33	3.64	2	4	0	Õ	0	19	111	.854	30	2005-06
Husso, Ville	22	1266:59	2.37	13	6	0	2	1	56	578	.920	30	2016-17
Jablonski, Pat	40	2,235:28	3.30	22	11	0	7	1	123	1,055	.895	31, 39	1994-95,
		,											1998-99
Kaskisuo, Kasimir	28	1612:49	2.38	13	13	0	2	2	64	681	.914	31	2017-18
Krahn, Brent	13	738:04	2.11	6	6	0	0	2	26	314	.917	30	2008-09
Lack, Eddie	59	3,463:17	2.46	28	22	0	4	5	142	1,621	.919	31	2011-13
Lagace, Max	23	1350:24	2.84	14	5	0	2	0	64	609	.905	33	2017-18
LaGrand, Scott	2	77:55	2.31	1	0	0	0	0	3	29	.906	35	1998-99
Larivee, Francis	1	60:00	5.00	0	1	0	0	0	5	27	.844	31	1998-99
LeBlanc, Ray	127	6,628:56	3.29	53	45	0	10	3	363	3,227	.899	30	1994-98
Legace, Manny	6	317:30	3.21	2	2	0	1	1	17	149	.898	35	2009-10
Lehtonen, Kari	102	5,941:48	2.33	61	33	2	4	8	231	2,923	.927	34	2003-05,
													2007-08,
Labelia Malazi	-	247.00	2.40	1		~	2		14	00	0(0	20.40	2009-10
Leighton, Michael	5	247:00	3.40	1	1	0	2	1	14	93	.869	30, 49	2017-18
Lundstrom, Niklas	5	166:40	2.52	1	1	0	0	0	7	70	.909	31, 35	2014-16
MacIntyre, Drew	61	3,380:49	2.66	32	22	0	3	3	150	1,579	.913	30, 35	2009-11
Mannino, Peter	80	4,258:17	2.75	42	22	0	5	2	195	1,872	.906	33	2009-11
Maracle, Norm Motte. C.J.	100 3	5,713:30	2.89 2.30	43 1	43 1	10 0	0 1	5 0	275 7	2,649 83	.906 .922	34 30	2001-03 2017-18
Naumenko, Gregg	3 3	182:34 177:27	2.30	1	2	0	0	0	7	оз 54	.922 .885	30 35	2017-18
Nurminen, Pasi	3 20	1,165:29	2.93	9	2	1	0	2	57	54 535	.000 .904	35 31	2005-06
Pasquale, Edward	20 24	1,165.29	2.93	9 11	9 11	0	1	1	57 67	604	.904 .900	31	2001-02
Passmore, Steve	24 6	339:47	3.88	2	2	0	2	0	22	187	.900	30	2000-01
Pavelec, Ondrej	93	5,507:55	2.69	51	37	0	5	5	247	2,548	.912	30, 31	2007-09,
ravelee, ondrej	/5	5,501.55	2.07	51	51	v	5	5	211	2,010	.712	50, 51	2010-11
													2010 11

\* beginning with 2014-15 season, losses after 60 minutes (overtime and shootout) were moved from loss column to OT/SOL column

# **REGULAR SEASON (CONTINUED)**

	GP	MIN	AVG	W	L	Т	OT/SOL	<b>SO</b>	GA	SVS	SV%	NO.	SEASONS
Richards, Mark	7	349:37	2.75	5	1	0	0	0	16	148	.902	18	1997-98
Shields, Steve	4	240:01	2.25	2	2	0	0	0	9	83	.902	30	2005-06
Shulmistra, Richard	29	1,615:37	1.89	20	8	0	0	4	51	763	.937	30	2000-01
Sjerven, Grant	7	251:48	4.29	0	3	0	1	0	18	115	.865	31	1994-95
Tabaracci, Rick	2	119:51	4.51	1	1	0	0	0	9	62	.873	1	1994-95
Tallas, Robbie	3	87:16	4.13	0	1	0	0	0	6	34	.850	35	2000-01
Tarkki, Tuomas	31	1,685:20	3.24	13	10	0	4	1	91	719	.888.	35	2005-06
Trefilov, Andrei	37	2,060:29	2.36	21	9	0	3	3	81	924	.919	30	1999-2000
Turple, Dan	14	699:01	2.92	5	8	0	0	0	34	330	.897	35	2008-09
Wilkinson, Derek	1	60:00	5.00	0	0	0	1	0	5	38	.884	31	1999-2000
Young, Wendell	322	17,912:73	3.19	169	104	0	31	16	951	8,467	.899	1	1994-2001

\* beginning with 2014-15 season, losses after 60 minutes (overtime and shootout) were moved from loss column to OT/SOL column

# POSTSEASON

Aller Isle	GP	MIN	AVG	W	L	S0	GA	SVS	SV%	NO.	SEASONS
Allen, Jake	9	513:15	3.27	3	6	1	28	204	.879	35	2013-14
Beauregard, Stephane	14	820:16	2.63	10	4	1	36	314	.897	35	1997-98
Binnington, Jordan	6	397:51	2.11	2	3	0	14	220	.940	30, 35	2014-15,
											2016-17
Brathwaite, Fred	5	259:51	1.62	1	3	1	7	117	.944	40	2006-07
Cassivi, Frederic	7	354:19	2.37	2	4	0	14	169	.923	35	2001-03
Climie, Matt	2	60:08	5.99	0	1	0	6	33	.847	33	2011-14
Dansk, Oscar	2	116:55	3.08	0	2	0	6	51	.895	35	2017-18
Garnett, Michael	13	794:26	2.34	10	3	1	31	350	.919	33	2002-07
Gherson, Robert	2	16:37	3.61	0	0	0	1	3	.750	33	2007-08
Husso, Ville	10	535:22	3.36	4	6	0	30	265	.898	30	2016-17
Jablonski, Pat	3	185:05	3.57	2	1	0	11	73	.869	39	1998-99
Lack, Eddie	5	304:12	2.17	2	2	0	11	121	.917	31	2011-12
Lagace, Max	1	117:22	2.04	0	1	0	4	76	.947	33	2017-18
LeBlanc, Ray	3	177:41	4.73	0	3	0	14	78	.848	30	1994-95
Lehtonen, Kari	28	1,645:45	1.86	16	10	3	51	803	.940	34	2003-05
MacIntyre, Drew	5	227:55	2.90	1	2	1	11	100	.901	30	2009-10
Mannino, Peter	12	652:53	3.12	6	5	2	34	272	.889	33	2009-10
Maracle, Norm	10	517:23	2.44	3	5	1	21	202	.906	34	2001-03
Nurminen, Pasi	21	1,267:28	1.94	15	5	2	41	593	.935	31	2001-02
Pavelec, Ondrej	24	1,438:04	2.34	16	8	2	56	649	.921	31	2007-08
Shulmistra, Richard	10	590:49	2.03	7	3	2	20	243	.924	30	2000-01
Trefilov, Andrei	9	489:06	1.35	7	1	2	11	207	.950	30	1999-2000
Young, Wendell	45	2.594:16	3.10	21	21	2	134	1.229	.902	1	1995-2001

#### 1 (RETIRED)

Rick Tabaracci (1994-95) Wendell Young (1994-2001)

#### 2

lan Kidd (1994-95) Steve Bancfort (1995-96) Kelly Perrault (1996-97) Todd Reirden (1996-97) David Craievich (1997-98) Patrick Rochon (1998-99) Gord Dineen (1999-2000) Darren Clark (2000-01) Frederick Jobin (2000-01) David Shaw (2000-01) Doug Zmolek (2000-01) Garnet Exelby (2001-03) Paul Flache (2003-05) Chris Tamer (2005-06) Jimmy Sharrow (2005-06) Brian Fahev (2006-08) Scott Marchesi (2008-09) Jon Insana (2008-09) Paul Postma (2009-11) Sebastian Frixon (2011-12) Brad Hunt (2011-13) Cade Fairchild (2013-14) Henrik Odegaard (2013-14) Eric Kattelus (2013-14) Colton Parayko (2014-15) Matthew Register (2014-15) Tommy Vannelli (2015-16) Nick Petrecki (2015-16) Bryce Gervais (2015-16) Kevin Tansey (2016-17) Greger Hanson (2016-17) Josh Atkinson (2016-17) Keith Aulie (2017-18) Christian Hilbrich (2017-18) Nicolas Hague (2017-18)

#### 3

Frank Evans (1994-95) Grea Smyth (1995-96) Paul Koch (1996-99) Guy Dupuis (1999-2000) Ted Drury (2000-01) Mark Hartigan (2002-03) Libor Ustrnul (2003-05) Tomas Kloucek (2005-06) Jimmy Sharrow (2006-07) Chad Denny (2007-09) Joe Motzko (2007-08) Anssi Salmela (2008-09) Josh Gratton (2009-10) Boris Valabik (2009-10) Noah Welch (2009-11) Adam Polasek (2011-12) Zach Miskovic (2012-13) Jeremy Price (2012-13) Devin DiDiomete (2012-13) Frank Corrado (2012-13) Joel Edmundson (2013-16) Jared Nightingale (2015-17) Teemu Pulkkinen (2017-18)

#### 4

Jack Duffy (1994-96) Steve Bancroft (1996-97) Kevin Dahl (1997-01) Petr Buzek (2001-02) Barry Dreger (2001-02) Kurtis Foster (2001-04) Jeff Dwyer (2004-05) Troy Milam (2005-06) Bob Nardella (2005-06) Jon Insana (2006-07) Trevor Byrne (2006-07) Boris Valabik (2007-09) Justin Taylor (2008-09) Brendan Buckley (2009-10) Josh Gratton (2009-10) Reid Simpson (2009-10) Jaime Sifers (2010-11) Yann Sauve (2011-13) Taylor Chorney (2013-14) Petteri Lindbohm (2014-16, 2017-18) Morgan Ellis (2016-17)

#### 5

Steve Konroyd (1994-95) Brett Hauer (1996-97) Bruce Bell (1997-98) Rick Emmett (1997-98) Jason Hehr (1997-98) Jeremy Mylymok (1997-2000) Matt Oates (1997-98) Aris Brimanis (2000-01) Michel Petit (2000-01) Dan Trehil (2000-01) J.F. Tremblay (2000-01) Brett Clark (2001-02) Joe DiPenta (2001-04) Brian Sipotz (2004-10) Mike Siklenka (2010-11) Kip Brennan (2010-11) Nolan Baumgartner (2011-12) Peter Andersson (2012-13) Brett Ponich (2013-14) Doug Janik (2013-14) Mathieu Brodeur (2014-15) Jérémie Blain (2015-16) Reid McNeill (2016-17) Dmitry Osipov (2017-18)

#### 6

Kevin Pozzo (1995-96) Craig Binns (1997-98) Steve Larouche (1997-98) Cory Banika (1998-99) David Craievich (1998-99) Sami Helenius (1998-99) Todd White (1998-99) Dallas Eakins (2000-03) Karl Stewart (2003-06) Jared Ross (2006-07) Brad Schell (2006-07) Curtis Fraser (2006-07) Angelo Esposito (2007-08) Chad Denny (2007-08) Karel Pilar (2007-08) Tyson Marsh (2008-09) Anthony Stewart (2009-10) Boris Valabik (2010-11) Will Colbert (2010-11) Kevin Connauton (2011-13) Brent Regner (2012-13) Jani Hakanpaa (2013-15) Andre Benoit (2015-16) Vince Dunn (2016-17) Griffin Reinhart (2017-18)

#### 7

Bob Nardella (1994-95 1997-04, 2005-06) Anthony Aquino (2002-03) Joe Corvo (2004-05) Mark Popovic (2005-07) Scott Lehman (2007-09) Chris Chelios (2009-10) Andre Deveaux (2010-11) Ryan Parent (2011-12) Derek Joslin (2013-13) Danny Groulx (2012-13) David Shields (2013-15) Peter Harrold (2015-16) Danny Kristo (2016-17) Steven McParland (2016-17) Ty Rattie (2016-17) Kenney Morrison (2017-18) Vince Dunn (2017-18) Nolan Valleau (2017-18) Nick Suzuki (2017-18)

#### 8

Marc Rodgers (1997-98) Niklas Andersson (1998-2001) Dallas Fakins (1999-2000) Ben Simon (2001-2003, 2004-05) Pat Dwver (2005-06) Matt Anderson (2006-07) Trov Milam (2006-07) Joel Kwiatkowski (2007-08) Spencer Machacek (2008-10) J.P. Testwuide (2011-12) Jordan Henry (2011-12) Patrick Mullen (2012-13) Eric Kattelus (2012-13) Tv Rattie (2013-16) Alex Friesen (2016-17) Tyler Wong (2017-18)

#### 9

Brian Wiseman (1994-96) Kip Miller (1996-97, 2005-06) Marc Potvin (1997-98) Neal Martin (1998-99) Mike Melas (1998-99) Craig Mills (1998-99) Dave Seitz (1998-99) James Black (1998-99) Kris King (1999-2000) Trevor Baker (2000-01) Neil Brady (2000-01) Bryan Adams (2001-02) Simon Gamache (2002-04) Daniel Corso (2003-04) Cory Larose (2004-05, 2006-07) Jesse Schultz (2007-08) Riley Holzapfel (2008-11) Nathan Longpre (2011-12) Andrew Gordon (2011-12) Steve Pinizzotto (2012-13) Ludwig Blomstrand (2012-13) Shane Harner (2013-15) Justin Hodgman (2015-16) Zack Torquato (2015-16) Andrew Agozzino (2016-17) Brock Trotter (2017-18) Conner Bleackley (2017-18)

#### 10

Jeff Crowley (1994-95) Brian Pellerin (1994-96) Denny Felsner (1996-97) Joe Frederick (1996-97) Jef Bes (1997-98) Stenhan Brochu (1997-98) Dennis Vial (1997-1999) Steve Larouche (1998-2001) Yuri Butsayev (2001-03) Jarrod Skalde (2001-02) Jeff Farkas (2002-03) Eric Healey (2003-04) Kip Brennan (2004-05) Ramzi Abid (2005-06) Brian Lee (2006-07) Brad Schell (2006-07) Jason Krog (2006-08, 2009-11) Grant Stevenson (2008-09) Dustin Friesen (2011-12) Andrew Gordon (2012-13) Chris Porter (2013-14) Brett Ponich (2013-14) Philip McRae (2014-15) Zach O'Briens (2015-16) Conner Bleackley (2016-17) Jason Garrison (2017-18)

#### 11 (RETIRED)

Steve Maltais (1994-2005)

#### 12

Doug Barrault (1995-98) Todd White (1998-99) Chris Ferraro (1999-2000) Lonnie Loach (1999-2000) Jesse Belanger (2000-01) Bill Lindsay (2003-04) Evan Nielsen (2003-05) Nathan Lutz (2004-05) Stephen Weiss (2004-05) Justin Morrison (2005-06) Guillaume Desbiens (2006-08) Alex Brooks (2008-09) Mike Vernace (2009-10) Craig Weller (2009-10) Akim Aliu (2010-11) Ben Maxwell (2010-11) Chris Tanev (2011-13) Frank Corrado (2011-12) Jim Vandermeer (2012-13) Pat Cannone (2013-16) Wade Megan (2016-17) Alex Tuch (2017-18) Brandon McNally (2017-18) Ryan Wagner (2017-18)

#### 13

Jamie Baker (1997-98) Francis Lessard (2005-06) Kyle Wanvig (2006-07) Andre Deveaux (2006-08) James Sanford (2008-09) Mike Hamilton (2008-09) Anthony Stewart (2009-10) Patrick Galivan (2009-10) Michael Davies (2010-14) Robby Fabbri (2014-15) Evan Trupp (2015-16) Landon Ferraro (2016-17) Kevin Lough (2017-18)

#### 14

Lee Davidson (1994-96) Greg Pankewicz (1995-96) Ryan Hughes (1996-97) Mike Taylor (1996-97) Kevin Miller (1998-99) Paul Willett (1998-99) Derek Plante (1999-2000) Mike Maneluk (2000-01) Steve Martins (2000-01) Brad Tapper (2001-04) Stephen Weiss (2004-05) Billy Tibbetts (2005-06) Jordan LaVallee (2006-08) Matt Anderson (2008-10) Dave Phillips (2010-11) Tim Miller (2010-14) Mark Cundari (2013-14) Joe Sova (2014-15) Magnus Paajarvi (2014-15) Brendan Bell (2014-15) Zach Pochiro (2015-16) Joel Chouinard (2015-16) Justin Crandall (2015-16) Justin Selman (2015-16) Petteri Lindbohm (2016-17) Beau Bennett (2017-18)

#### 15

Darryl Lafrance (1995-96) Aaron Keller (1996-97) Mike Pomichter (1996-97) Chris Marinucci (1997-2000) Adam Borzecki (2000-01) Glenn Crawford (2000-01) Eric Houde (2000-01) Vlad Serov (2000-01) Evgeny Korolev (2000-01) Zdenek Blatny (2001-04) Tim Wedderburn (2004-07) Niko Dimitrakos (2006-07) Joev Crabb (2007-10) Nigel Dawes (2010-11) Zach Redmond (2010-11) Anton Rodin (2011-13) Derek Nesbitt (2013-14) Jeremy Welsh (2014-16) Mackenzie MacEachern (2016-18)

### 16

Tim Breslin (1994-99) Brian Noonan (1999-2001) J.P. Vigier (2001-03; 2004-05)

### 17

Ed Courtenay (1994-95) Guy Larose (1998-2000) Jay Langager (2001-02) Brian Pothier (2001-02) Roger Trudeau (2001-02) Ryan Tobler (2002-03) Per Svartvadet (2002-03) Jim Campbell (2003-04) Brad Larsen (2004-05) Brad Schell (2005-07) Braydon Coburn (2006-07) Matt Anderson (2007-08) Jordan LaVallee (2008-09) Tim Filangieri (2009-10) Michael Forney (2009-11) lan McKenzie (2010-11) Josh Godfrey (2010-11) Mike Duco (2011-12) Nathan Longpre (2012-13) Alexandre Grenier (2012-13) Sergey Andronov (2013-14) John McCarthy (2014-15) Adam Burish (2014-15) Friah Haves (2015-16) Richard Nedomlel (2015-16) Samuel Blais (2016-17) Paul Thompson (2017-18)

#### 18

Mick Kempffer (1994-95) Eric Dubois (1995-96) Brian Farrell (1996-97) Brad Barton (1996-1998) David Craievich (1997-98) Chad Remackel (1997-98) Jamie Baker (1997-98) Dennis Vial (1998-99) Sean Berens (1999-2000) Mike McBain (2000-01) Robert Petrovicky (2000-01) Todd Robinson (2000-01) Kamil Piros (2001-04) Kyle Rossiter (2003-04) Lonny Bohonos (2004-05) Nick Naumenko (2005-06) Joey Crabb (2006-07) Alexandre Giroux (2007-08) Joe Motzko (2007-08) Jeff Hamilton (2008-09) Jordan Fox (2008-09) Matt Siddall (2008-09) Josh Soares (2008-09) Angelo Esposito (2009-10) Greg Stewart (2009-10) Jared Ross (2010-11) Jordan Schroeder (2011-13) Christopher Caissy (2013-14) Eric Castonguay (2013-14) Gergo Nagy (2013-14) Eric Kattelus (2013-14) Yannick Veilleux (2014-16) Kenny Agostino (2016-17) T.J. Tynan (2017-18)

## 19

Kevin MacDonald (1994-96) Troy Murray (1996-97) Glen Featherstone (1998-2001) Dan Snyder (2001-03) Brian Maloney (2002-03)

## 20

Al Secord (1994-96) Brian Maloney (2003-05) Darren Haydar (2006-08, 2010-13) Rylan Kaip (2008-10) Yannick Veilleux (2013-14) Cody Beach (2013-16) Ty Rattie (2016-17) James Wisniewski (2016-17) Keegan Kolesar (2017-18)

## 21

Gordie Roberts (1994-95) Todd Reirden (1996-97) Tom Tilley (1997-2001) Brian Swanson (2003-04) Kevin Doell (2003-08, 2009-10, 2011-12) Joe Motzko (2008-09) Patrick Galivan (2010-11) Sergio Somma (2010-11) Guillaume Desbiens (2012-13) Tyler Shattock (2013-14) Benn Ferriero (2014-15) Scooter Vaughan (2015-18)

### 22

Robert Dirk (1996-97) Scott Pearson (1997-2000) Luke Sellars (2001-02) Libor Ustrnul (2001-02) Francis Lessard (2001-03) Tommi Santala (2004-05) Adam Smyth (2005-06) Nathan Oystrick (2006-08, 2009-10) Zach Bogosian (2008-09) Matt Siddall (2008-09) Andrew Kozek (2008-09) Angelo Esposito (2010-11) Darren Archibald (2011-13) Taylor Matson (2011-12) Dmitrii Jaskin (2013-15) Adam Cracknell (2014-15) Konrad Abeltshauser (2015-16) Drew Daniels (2015-16) Mike Embach (2015-16) Dmitrij Jaskin (2015-16) Travis Walsh (2015-16) Ivan Barbashev (2016-17) Wade Megan (2017-18)

## 23

Justin Duberman (1994-95) Alexander Selivanov (1994-95) Steve Gosselin (1994-97, 1998-99) Jean-Guy Trudel (1996-97) Jamie Baker (1997-98) Glenn Stewart (1998-99) Brett Lievers (1999-2000) Greg Andrusak (1999-2000) Blair Atcheynum (2000-01) Dean Melanson (2000-01) Mike Weaver (2001-04) Colin Stuart (2004-09) Tim Stapleton (2009-11) lan McKenzie (2010-11) Bill Sweatt (2011-13) Adam Cracknell (2013-14) Zack Phillips (2015-16) Magnus Paajarvi (2014-17) Jordan Kyrou (2016-17) Zach Sanford (2016-17) Stefan Matteau (2017-18)

#### 24

Shawn Rivers (1994-96) Doug Crossman (1995-96) Lee Norwood (1995-96) Brad Purdie (1996-97) Bob Marshall (1997-98) Dave Paradise (1997-98) Hugo Prouly (1997-98) Shawn Reid (1997-98) Marc Rodgers (1997-98) Dallas Eakins (1998-99) Sami Helenius (1998-99) Neal Martin (1998-99) Craig Mills (1998-99) Ed Olczyk (1998-99) Glenn Stewart (1998-99) Andrei Petrunin (1998-99) Dean Malkoc (1999-2000) Mark Lawrence (2000-01) Derek MacKenzie (2001-07) Jim Slater (2007-08) Karel Pilar (2007-08) Jamie Rivers (2008-09) Jamie Hunt (2009-11) Al Dorich (2010-11) Matt Krug (2010-11) Carl Klingberg (2010-11) Mark Mancari (2011-12, 2013-14) Andrew Ebbett (2012-13) Jake Chelios (2013-14) Colin Fraser (2014-15) Jordan Schmaltz (2015-17) Shea Theodore (2017-18) Philip Holm (2017-18)

#### 25

174

Richard Pion (1994-95) Bob McGill (1995-96) Darryl Lafrance (1996-97) Alexander Godynyuk (1997-98) Dan Plante (1998-99) Martin Hlinka (1999-2000) Mark Lawrence (1999-2000) Darrin Shannon (1999-2000) Simon Gamache (2001-02) Libor Ustrnul (2002-03) Stephen Baby (2003-07) Andy Delmore (2006-07) Tomas Pospisil (2007-08) Grant Lewis (2008-10) Brett Blatchford (2009-10) Eric O'Dell (2009-10) Mark Matheson (2010-13) Eric Selleck (2013-14) Yannick Veilleux (2013-14) Gergo Nagy (2013-14) Adam Burish (2014-15) Adam Cracknell (2014-15) Chris Butler (2013-14, 2015-17) Tobias Lindberg (2017-18)

#### 26

Evgeny Davydov (1994-95) Todd Harkins (1994-95) Jean-Yves Leroux (1998-99) Steve Martins (1997-98, 2006-09) Dave Mackey (1999-2000) Mike Sgroi (2001-02) Patrik Stefan (2001-02) Libor Ustrnul (2001-02) Judd Medak (2002-03) Chris Nielsen (2002-03) Jared Ross (2005-06) Andrew Kozek (2009-11) Brett Festerling (2010-11) Matt Clackson (2011-12) Alex Friesen (2012-13) Nathan Longpre (2013-15) Spencer Asuchak (2015-16) Hubert Labrie (2015-16) Bryce Gervais (2016-18)

#### 27

Tim Bergland (1994-97, 1998-99) Matt Martin (1997-98) Dan Plante (1999-2000) Jeff Dessner (2001-02) Andy Fermoyle (2002-03) Chris Herperger (2002-03) Dylan Mills (2002-03) Evan Nielsen (2002-03) Jeremy Rebek (2002-03) Shawn Heins (2003-04) Adam Smyth (2004-05) Colin Peters (2004-05) Ryan Van Buskirk (2004-05) Scott Barney (2005-06) Boris Valabik (2006-07) Chad Painchaud (2007-08) Junior Lessard (2008-09) Brett Skinner (2008-09) Johnny Pohl (2009-10) Andrey Zubarev (2010-11) Antoine Roussel (2011-12) Alex Mallet (2012-13) Adam Polasek (2012-13) Evan Oberg (2013-14) Rob Bordson (2014-15) Jordan Caron (2015-17) Brandon Pirri (2017-18)

### 28

J.P. Dumont (1998-99) Paul Kruse (2000-01) David Harlock (2001-02) David Kaczowka (2001-02) Andreas Karlsson (2001-03) Brendan Yarema (2003-04) Jav Bouwmeester (2004-05) Braydon Coburn (2005-06) Jon Awe (2006-07) Bryan Little (2006-08) Tomas Posnisil (2008-09) Danick Paquette (2008-09) Scott Lehman (2009-10) Ryan Garbutt (2010-11) Stefan Schneider (2011-13) Jon Matsumoto (2012-13) Brent Regner (2013-15) Josh Brittain (2016-17) Jacob Doty (2015-17) Brad Malone (2016-17) Adam Musil (2016-17) Jake Bischoff (2017-18)

#### 29

Jason Rushton (1994-95) Svlvain Blouin (1994-95) Marian Kacir (1994-95) Dan Currie (1995-97) Brian Farrell (1996-97) Tim Bergland (1997-98) Chris LiPuma (1998-2001) Darcy Hordichuk (2001-02) Kirill Safronov (2001-04) Tommi Santala (2003-04) Kyle Rossiter (2004-05) Braydon Coburn (2004-05) lim Slater (2005-06) Guillaume Desbiens (2005-06) Brad Schell (2005-06) Joel Stepp (2005-06) Preston Mizzi (2005-06) Fredrik Pettersson (2010-11) Dean Strong (2011-12) Steve Reinprecht (2011-12) Keith Aucoin (2013-14) Ben Eager (2014-15) Danny Kristo (2015-16) Brett Sterling (2006-10, 2012-13, 2016-18)

## 30

Ray LeBlanc (1994-98) Andrei Trefilov (1999-2000) Steve Passmore (2000-01) Chad Ford (2000-01) Richard Shulmistra (2000-01) Scott Fankhouser (2001-02) Michael Garnett (2002-03) Jani Hurme (2005-06) Steve Shields (2005-06) Fred Brathwaite (2006-07) Brent Krahn (2008-09) Drew MacIntyre (2009-10) Ondrej Pavelec (2010-11) Chris Carrozzi (2010-11) Jordan Binnington (2013-16) Ville Husso (2016-17) Michael Leighton (2017-18) C.J. Motte (2017-18)

### 31

Pat Jabionski (1994-95) Grant Sjerven (1994-95) Glenn Healy (1998-99) Francis Larivee (1998-99) Derek Wilkinson (1999-2000) Pasi Nurminen (2001-02) Adam Berkhoel (2005-06) Ondrej Pavelec (2007-09) Edward Pasquale (2010-11) Eddie Lack (2011-13) Niklas Lundstrom (2014-15) Pheonix Copley (2015-17) Kasimir Kaskisuo (2017-18)

#### 32

Daniel Lacroix (1999-2000) Dan Plante (2000-02) Luke Sellars (2002-04) Alex Bourret (2006-07) Colton Fretter (2007-08) Arturs Kulda (2007-11) Byron Bitz (2011-12) Zack Kassian (2012-13) Devin DiDiomete (2012-13) Christian Hanson (2013-14) Jacob Doty (2014-15) Ivan Barbashev (2015-16) Emerson Clark (2016-17) Tage Thompson (2016-17) Ivan Barbashev (2017-18) Dawson Cook (2017-18)

## 33

Ted Crowley (1994-95) Clayton Young (1994-95) Corey Beaulieu (1995-96) Blair Scott (1995-96) Shawn Penn (1996-97) Alexander Semak (1997-98) Lonnie Loach (1999-2000) Pauli Levokari (2002-03) Milan Inilicka (2002-03) Michael Garnett (2003-07) Robert Gherson (2007-09) Peter Mannino (2009-11) Matt Climie (2011-15) Max Lagace (2017-18)

#### 34

Gord Donnelly (1996-97) Ravii Gusmanov (1997-98) Brent Gretzky (1998-99) Mark Pivetz (1998-99) Stas Tkatch (1998-99) Norm Maracle (2001-03) Kari Lehtonen (2003-05, 2007-08, 2009-10)

## ALL-TIME JERSEY NUMBER REGISTER

#### 35

Jon Hillebrandt (1996-97) Stephane Beauregard (1997-98) Scott LaGrand (1998-99) Robbie Tallas (2000-01) Frederic Cassivi (2001-04) Adam Berkhoel (2004-05) Scott Fankhouser (2004-05) Gregg Naumenko (2005-06) Tuomas Tarkki (2005-06) Dan Turple (2008-09) Manny Legace (2009-10) Drew MacIntyre (2010-11) Joe Cannata (2011-13) Jake Allen (2013-14) Niklas Lundstrom (2015-16) Jordan Binnington (2016-17) Oscar Dansk (2017-18)

#### 36

Riley Holzapfel (2007-08) Ryan Reid (2007-08) Mike Hoffman (2008-09) Steve McCarthy (2009-10) Cody Sol (2009-10) Ben Chiarot (2009-10) Patrice Cormier (2009-11) Patrick Rissmiller (2010-11) Michael Forney (2010-11) Jack Combs (2010-11) Taylor Ellington (2011-12) Nicklas Jensen (2011-13) Taylor Matson (2012-13) Joe Corvo (2013-14) Colton Parayko (2014-15) Rilev Brace (2015-16) Emerson Clark (2015-16) Justin Selman (2016-17) Chris Casto (2017-18)

#### 37

Rick DiPetro (2000-01) Terry Broadhurst (2014-15) Jake Walman (2016-18) Zac Leslie (2017-18)

#### 38

Greg Hawgood (2003-05) Scott Lehman (2006-07) Grant Lewis (2007-08) Matt Siddall (2008-09) Clay Wilson (2008-09) Ivan Vishnevskiy (2009-10) Adam Huxley (2010-11) Victor Oreskovich (2011-12) Jeremie Blain (2012-13) Sebastian Wannstrom (2013-15) Mike Embach (2015-16) Richard Nedomlel (2015-16) Gus Young (2016-17) Ty Loney (2016-17) Tomas Hyka (2017-18)

#### 39

Pat Jablonski (1998-99) Kellan Lain (2012-13) Ben Eager (2014-15) Mark Cooper (2015-16) Brad Hunt (2016-17) Tage Thompson (2016-17) Reid Duke (2017-18)

### 40

Fred Brathwaite (2006-08) Brad Malone (2016-17)

### 41

Todd Reirden (1995-96) Darcy Werenka (1995-96) Darren Maloney (1996-97) Matt Martin (1997-98)

### 42

Jake Chelios (2014-15)

#### 44

Greg Walters (1994-95) Jeff Rohlicek (1994-95) Rob Brown (1995-1997, 2000-03)

#### 45

Todd Gillingham (1994-95)

#### 49

Brent Gretzky (1998-2000) Alexandre Bolduc (2013-14) Gergo Nagy (2014-15) Michael Leighton (2017-18)

55 Brent Sopel (2014-15)

## 77


Greg Walters (1995-96) Kerry Toporowski (1996-97) Travis Roche (2004-06)

#### 84

Corey Locke (2013-14)

## 92

Phil Bourque (1996-97)



# AMERICAN HOCKEY LEAGUE



Location: Springfield, Massachusetts Founded: 1936 Number of Teams: 31 Championship: Calder Cup

Latest League Champion: Toronto Marlies

DAVID ANDREWS President / CEO

CHRIS NIKOLIS Executive Vice President, Marketing and Business Development

MICHAEL MURRAY Executive Vice President, Hockey Operations

JASON CHAIMOVITCH Vice President, Communications

SEAN LAVOINE Vice President, Licensing and Corporate Sales MELISSA CARUSO Vice President, Hockey Administration

CHRIS SPANO Vice President, Team Business Services

**DREW GRIFFIN** Director, Finance and Administration

NOLAN RICHTER Director, Creative Services SEAN SMITH Manager, Marketing Services

FRONT OFFICE

EMILY VANCE Coordinator, Business Analytics

HANNAH BEVIS Manager, Digital and Social Media

CASEY LITWACK Manager, Hockey Administration

RACHEL BARTOSZ Coordinator, Marketing Services

# CALDER CUP CHAMPIONS

2018: Toronto Marlies 2017: Grand Rapids Griffins 2016: Lake Erie Monsters 2015: Manchester Monarchs 2014: Texas Stars 2013: Grand Rapids Griffins 2012: Norfolk Admirals 2011: Binghamton Senators 2010: Hershev Bears 2009: Hersey Bears 2008: Chicago Wolves 2007: Hamilton Bulldogs 2006: Hershey Bears 2005: Philadelphia Phantoms 2004: Milwaukee Admirals 2003: Houston Aeros 2002: Chicago Wolves 2001: Saint John Flames 2000: Hartford Wolf Pack 1999: Providence Bruins 1998: Philadelphia Phantoms 1997: Hershey Bears

1996: Rochester Americans 1995: Albany River Rats 1994: Portland Pirates 1993: Cape Breton Oilers 1992: Adirondack Red Wings 1991: Springfield Indians 1990: Springfield Indians 1989: Adirondack Red Wings 1988: Hershev Bears 1987: Rochester Americans 1986: Adirondack Red Wings 1985: Sherbrooke Canadiens 1984: Maine Mariners 1983: Rochester Americans 1982: New Brunswick Hawks 1981: Adirondack Red Wings 1980: Hershey Bears 1979: Maine Mariners 1978: Maine Mariners 1977: Nova Scotia Voyageurs 1976: Nova Scotia Voyageurs 1975: Springfield Indians

1974: Hershey Bears 1973: Cincinnati Swords 1972: Nova Scotia Vovageurs 1971: Springfield Kings 1970: Buffalo Bisons 1969: Hershev Bears 1968: Rochester Americans 1967: Pittsburgh Hornets 1966: Rochester Americans 1965: Rochester Americans 1964: Cleveland Barons 1963: Buffalo Bisons 1962: Springfield Indians 1961: Springfield Indians 1960: Springfield Indians 1959: Hershey Bears 1958: Hershey Bears 1957: Cleveland Barons 1956: Providence Reds 1955: Pittsburgh Hornets 1954: Cleveland Barons 1953: Cleveland Barons

1952: Pittsburgh Hornets 1951: Cleveland Barons 1950: Indianapolis Capitals 1949: Providence Reds 1948: Cleveland Barons 1947: Hershev Bears 1946: Buffalo Bisons 1945: Cleveland Barons 1944<sup>.</sup> Buffalo Bisons 1943: Buffalo Bisons 1942: Indianapolis Capitals 1941: Cleveland Barons 1940: Providence Reds 1939: Cleveland Barons 1938: Providence Reds 1937: Syracuse Stars

BAKERSFIELD CONDORS

BAKERSFIELDCONDORS.COM | @CONDORS

**@BELLEVILLESENS** 



Location: Bakersfield, California Arena: Rabobank Arena (capacity: 8,751) Head Coach: Jay Woodcroft NHL Affiliate: Edmonton Oilers All-Time Regular Season Record: 2-0-0-0 Last Meeting: Jan. 20, 2018 (BAK 1, CHI 6)

# **BELLEVILLE SENATORS**



Location: Belleville, Ontario Arena: Yardmen Arena (capacity: 3,257) Head Coach: Troy Mann NHL Affiliate: Ottawa Senators All-Time Regular Season Record: 0-0-0-0 Last Meeting: N/A

# BINGHAMTON DEVILS

BINGHAMTONDEVILS.COM | @BINGDEVILS



Location: Binghamton, New York Arena: Floyd L. Maines Veterans Memorial Arena (capacity: 6,925) Head Coach: Mark Dennehy NHL Affiliate: New Jersey Devils All-Time Regular Season Record: 0-0-0-0 Last Meeting: N/A

BELLEVILLESENS.COM

# BRIDGEPORT SOUND TIGERS

SOUNDTIGERS.COM | @THESOUNDTIGERS



Location: Bridgeport, Connecticut Arena: Webster Bank Arena (capacity: 8,412) Head Coach: Brent Thompson NHL Affiliate: New York Islanders All-Time Regular Season Record: 0-0-00 Last Meeting: N/A

# CHARLOTTE CHECKERS

GOCHECKERS.COM | @CHECKERSHOCKEY



Location: Charlotte, North Carolina Arena: Bojangles' Coliseum (capacity: 8,300) Head Coach: Mike Vellucci NHL Affiliate: Carolina Hurricanes All-Time Regular Season Record: 23-9-2-2 Last Meeting: April 26, 2017 (CHI 3, CHA 2)\*

\* Calder Cup Playoffs

# **CLEVELAND MONSTERS**

CLEVELANDMONSTERS.COM | @MONSTERSHOCKEY



Location: Cleveland, Ohio Arena: Quicken Loans Arena (capacity: 19,665) Head Coach: John Madden NHL Affiliate: Columbus Blue Jackets All-Time Regular Season Record: 34-19-5-2 Last Meeting: March 22, 2018 (CLE 1, CHI 5)

# COLORADO EAGLES

COLORADOEAGLES.COM | @COLORADOEAGLES



Location: Loveland, Colorado Arena: Budweiser Events Center (capacity: 7,200) Head Coach: Greg Cronin NHL Affiliate: Colorado Avalanche All-Time Regular Season Record: 0-0-0-0 Last Meeting: N/A

# **GRAND RAPIDS GRIFFINS**

GRIFFINSHOCKEY.COM | @GRIFFINSHOCKEY



Location: Grand Rapids, Michigan Arena: Van Andel Arena (capacity: 10,834) Head Coach: Ben Simon NHL Affiliate: Detroit Red Wings All-Time Regular Season Record: 65-63-2-14-4 Last Meeting: March 25, 2018 (GR 2, CHI 3 SO)

# HARTFORD WOLF PACK

HARTFORDWOLFPACK.COM | @WOLFPACKAHL



Location: Hartford, Connecticut Arena: XL Center (capacity: 15,635) Head Coach: Keith McCambridge NHL Affiliate: New York Rangers All-Time Regular Season Record: 2-2-0-0 Last Meeting: March 27, 2002 (CHI 4, HFD 1)

# HERSHEY BEARS HERSHEYBEARS COM | @THEHERSHEYBEARS



Location: Hershey, Pennsylvania Arena: Giant Center (capacity: 10,500) Head Coach: Spencer Carbery NHL Affiliate: Washington Capitals All-Time Regular Season Record: 0-2-1-1-0 Last Meeting: Feb. 19, 2006 (HER 3, CHI 1)

# IOWA WILD

IOWAWILD.COM | @IAWILD



Location: Des Moines, Iowa Arena: Wells Fargo Arena (capacity: 8,162) Head Coach: Tim Army NHL Affiliate: Minnesota Wild All-Time Regular Season Record: 30-5-3-2 Last Meeting: April 14, 2017 (IA 3, CHI 1 0T)

# LAVAL ROCKET

ROCKETLAVAL.COM | @ROCKETLAVAL



Location: Laval, Quebec Arena: Place Bell (capacity: 10,000) Head Coach: Joël Bouchard NHL Affiliate: Montreal Canadiens All-Time Regular Season Record: 0-0-0-0 Last Meeting: N/A

## LEHIGH VALLEY PHANTOMS

LEHIGHVALLEYPHANTOMS.COM | @LVPHANTOMS



Location: Allentown, Pennsylvania Arena: PPL Center (capacity: 8,420) Head Coach: Scott Gordon NHL Affiliate: Philadelphia Flyers All-Time Regular Season Record: 6-1-1-0-0 Last Meeting: Feb. 17, 2006 (CHI 2, PHI 1 SO) last faced Chicago as Philadelphia Phantoms

# MANITOBA MOOSE

n Manitoba



Location: Winnipeg, Manitoba Arena: Bell MTS Place (capacity: 8,821) Head Coach: Pascal Vincent NHL Affiliate: Winnipeg Jets All-Time Regular Season Record: 62-42-3-5-6 Last Meeting: April 15, 2018 (MB 3, CHI 1)

# MILWAUKEE ADMIRALS

MILWAUKEEADMIRALS.COM | @MKEADMIRALS



Location: Milwaukee, Wisconsin Arena: UMW Pather Arena (capacity: 9,551) Head Coach: Karl Taylor NHL Affiliate: Nashville Predators All-Time Regular Season Record: 124-98-1-11-21 Last Meeting: April 10, 2018 (CHI 4, MIL 3 SO)

# ONTARIO REIGN

ONTARIOREIGN.COM | @ONTARIOREIGN



Location: Ontario, California Arena: Citizens Business Bank Arena (capacity: 9,491) Head Coach: Mike Stothers NHL Affiliate: Los Angeles Kings All-Time Regular Season Record: 1-1-0-0 Last Meeting: Jan. 13, 2018 (CHI 2, ONT 4)

# PROVIDENCE BRUINS

PROVIDENCEBRUINS.COM | @AHLBRUINS



Location: Providence, Massachusetts Arena: Dunkin' Donuts Center (capacity: 11,075) Head Coach: Jay Leach NHL Affiliate: Boston Bruins All-Time Regular Season Record: 4-1-0-1-0 Last Meeting: Nov. 7, 2008 (CHI 4, PRO 1)

## **ROCHESTER AMERICANS**



Location: Rochester, New York Arena: Blue Cross Arena at the War Memorial (capacity: 10,662) Head Coach: Chris Taylor NHL Affiliate: Buffalo Sabres All-Time Regular Season Record: 7-8-1-0-0 Last Meeting: Jan. 31, 2015 (RCH 3, CHI 2)

AMERKS.COM

# ROCKFORD ICEHOGS

ICEHOGS.COM | @GOICEHOGS

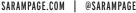
@AMERKSHOCKEY



Location: Rockford, Illinois Arena: BMO Harris Bank Center (capacity: 5,895) Head Coach: Jeremy Colliton NHL Affiliate: Chicago Blackhawks All-Time Regular Season Record: 62-48-7-7 Last Meeting: April 26, 2018 (RFD 4, CHI 3 30T)\*

\* Calder Cup Playoffs

# SAN ANTONIO RAMPAGE





Location: San Antonio, Texas Arena: AT&T Center (capacity: 6,374) Head Coach: Drew Bannister NHL Affiliate: St. Louis Blues All-Time Regular Season Record: 60-32-4-1-3 Last Meeting: March 6, 2018 (CHI 5, SA 2)

# SAN DIEGO GULLS

SANDIEGOGULLS.COM | @SDGULLSAHL

@SJBARRACUDA



Location: San Diego, California Arena: Valley View Casino Center (capacity: 12,920) Head Coach: Dallas Eakins NHL Affiliate: Anaheim Ducks All-Time Regular Season Record: 1-1-0-0 Last Meeting: Jan. 10, 2018 (CHI 1, SD 2)

# SAN JOSE BARRACUDA



Location: San Jose, California Arena: SAP Center (capacity: 8,000) Head Coach: Roy Sommer NHL Affiliate: San Jose Sharks All-Time Regular Season Record: 0-0-0-0 Last Meeting: N/A

## SPRINGFIELD THUNDERBIRDS

SPRINGFIELDTHUNDERBIRDS.COM | @THUNDERBIRDSAHL

SJBARRCUDA.COM



Location: Springfield, Massachusetts Arena: Massmutual Center (capacity: 6,784) Head Coach: Geordie Kinnear NHL Affiliate: Florida Panthers All-Time Regular Season Record: 0-0-00 Last Meeting: N/A

# STOCKTON HEAT

STAR KTON STAR KTON MEAL Location: Stockton, California Arena: Stockton Arena (capacity: 9,737) Head Coach: Cail MacLean NHL Affiliate: Calgary Flames All-Time Regular Season Record: 0-0-0-0 Last Meeting: N/A @AHLHEAT

# SYRACUSE CRUNCH

SYRACUSECRUNCH.COM | @SYRACUSECRUNCH



Location: Syracuse, New York Arena: War Memorial Arena (capacity: 6,010) Head Coach: Benoit Groulx NHL Affiliate: Tampa Bay Lightning All-Time Regular Season Record: 9-5-0-0 Last Meeting: Nov. 15, 2008 (SYR 4, CHI 2)

# TEXAS STARS

TEXASSTARS.COM | @TEXASSTARS



Location: Cedar Park, Texas Arena: H-E-B Center at Cedar Park (capacity: 6,863) Head Coach: Derek Laxdal NHL Affiliate: Dallas Stars All-Time Regular Season Record: 15-22-5-2 Last Meeting: March 31, 2018 (TEX 2, CHI 1 SO)

# TORONTO MARLIES

MARLIES.CA | @TORONTOMARLIES



Location: Toronto, Ontario Arena: Rioch Coliseum (capacity: 7,851) Head Coach: Sheldon Keefe NHL Affiliate: Toronto Maple Leafs All-Time Regular Season Record: 14-7-1-4 Last Meeting: April 19, 2015 (TOR 5, CHI 2)

# TUCSON ROADRUNNERS



Location: Tucson, Arizona Arena: Tucson Arena (capacity: 6,800) Head Coach: Jay Varady NHL Affiliate: Arizona Coyotes All-Time Regular Season Record: 2-1-1-0 Last Meeting: Jan. 27, 2018 (CHI 4, TUC 3)

# UTICA COMETS

UTICACOMETS.COM | @UTICACOMETS



Location: Utica, New York Arena: Utica Memorial Auditorium (capacity: 3,815) Head Coach: Trent Cull NHL Affiliate: Vancouver Canucks All-Time Regular Season Record: 3-3-0-0 Last Meeting: May 2, 2015 (UTI 4, CHI 2)\*

\* Calder Cup Playoffs

### WILKES-BARRE/SCRANTON PENGUINS

WBSPENGUINS.COM | @WBSPENGUINS



Location: Wilkes-Barre/Scranton, Pennsylvania Arena: Mohegan Sun Arena at Casey Plaza (capacity: 8,050) Head Coach: Clark Donatelli NHL Affiliate: Pittsburgh Penguins All-Time Regular Season Record: 0-3-1-0 Last Meeting: June 10, 2008 (CHI 5, WBS 2)\*\*

\*\* Calder Cup Final



### VEGAS GOLDEN KNIGHTS

/WWW.NHL.COM/GOLDENKNIGHTS

DIVISION: PACIFIC | CONFERENCE: WESTERN

T-MOBILE ARENA (capacity: 17,356) 3780 S. Las Vegas Blvd., Las Vegas, NV 89158

**CITY NATIONAL ARENA** (offices and practice facility) 1550 S. Pavilion Center Dr., Las Vegas, NV 89135

#### OWNERSHIP

Chairman, CEO and Governor: Bill Foley

### HOCKEY OPERATIONS

President, General Manager, Alt. Governor: George McPhee Executive Vice President, Assistant GM: Kelly McCrimmon Senior Vice President: Murray Craven Director of Hockey Legal Affairs: Andrew Lugerner Director of Hockey Legal Affairs: Andrew Lugerner Director of Hockey Administration: Katy Boettinger Special Advisor to Hockey Operations: David Conte Director of Team Services: Rick Braunstein Hockey Operations Analyst: Tom Poraszka Hockey Operations Analyst: Dustin Walsh Hockey Operations Assistant: Keith Veronesi Hockey Operations Assistant: Robert Foley

### **BUSINESS OPERATIONS**

President, COO, Alt. Governor: Kerry Bubolz General Counsel: Peter Sadowski Senior Vice President and CMO: Brian Killingsworth Senior Vice President and Chief Sales Officer: Jim Frevola Senior Vice President and Chief Financial Officer: Bryan Coy Executive Assistants: Kristina Crunk Coordinator, Special Projects: Gabe Mirabelli

### MEDICAL/EQUIPMENT STAFF

Dir. of Sports Performance/Head Athletic Trainer: Jay Mellette Associate Head Athletic Trainer: Kyle Moore Assistant Athletic Trainer: Mike Muir Strength and Conditioning Coach: Doug Davidson Performance Specialist: Jordan Troester Massage Therapist: Raul Durantes Medical Director: Dr. James Dettling Team Physicians: Dr. Mike Gunter, Dr. William Rosenberg, Dr. Chad Hanson Team Dentist: Dr. Byron Blasco Team Chiropractor: Jeff Prince Head Equipment Manager: Chris Davidson-Adams Assistant Equipment Manager: J.W. Aiken Equipment Assistant: Pat Maino

### COACHING STAFF

Head Coach: Gerard Gallant Assistant Coaches: Mike Kelly, Ryan Craig, Ryan McGill Goaltending Coach/Director of Goaltending: David Prior Video Coach: Tommy Cruz

### SCOUTING STAFF

Director of Player Personnel: Vaughn Karpan Assistant Director of Player Personnel: Bob Lowes Director, Amateur Scouting: Scott Luce Director, European Scouting: Vojtech Kucera Director, Player Development: Wil Nichol Director, Amateur Free Agents: Mike Levine Professional Scout: Kelly Kisio Professional Scout: Vince Williams Amateur Scouts: Bruno Campese, Erin Ginnell, Kent Hawley, Keith Hendrickson, Raphael Pouliot, Peter Ward Amateur Free Agent Scout: Yan Stastny European Scouts: Peter Ahola, Alex Godynyuk, Anders Johansson Goaltending Development Coach/Scout: Mike Rosati

### COMMUNICATIONS

Vice President, Communications & Content: Eric Tosi Director, Communications: Sage Sammons Senior Manager, Communications & Content: Alyssa Girardi Web Video Producer: Tyler Pico Golden Knights Insider: Gary Lawless Digital Developer: Holden Oullette Coordinator, Digital Content: Gordon Weigers

### BROADCASTING

Television Rights Holder: AT&T SportsNet Television Play-by-Play: Dave Goucher Television Analyst: Shane Hnidy Rinkside Reporter: Alyson Lozoff Radio Rights Holder: Fox Sports 98.9 FM | 1340 AM ESPN Deportes 1460 Radio Play-by-Play: Dan D'Uva Spanish Radio Play-by-Play: Jesus Lopez Spanish Radio Analyst: Herbert Castro

PLAYER	GP	G	A	PTS	+/-	PIM	PP	SH	I (	GW	ОТ	SHOT	S PCTG
William Karlsson	82	43	35	78	49	12	8	4		6	1	184	23.4
Jonathan Marchesssault	77	27	48	75	36	40	6	0		6	2	268	10.1
David Perron	70	16	50	66	1	50	1	0		4	3	125	12.8
Reilly Smith	67	22	38	60	31	24	7	1		4	1	162	13.6
Erik Haula	76	29	26	55	-16	37	12	0		4	0	175	16.6
James Neal	71	25	19	44	-11	24	5	0		6	1	202	12.4
Colin Miller	82	10	31	41	-4	53	5	0		2	0	177	5.6
Alex Tuch	78	15	22	37	3	27	4	0		4	0	171	8.8
Nate Schmidt	76	5	31	36	19	16	1	0		1	0	103	4.9
Shea Theodore	61	6	23	29	5	14	1	0		1	0	144	4.2
Cody Eakin	80	11	16	27	-6	22	0	1		2	0	107	10.3
Deryk Engelland	79	5	18	23	6	24	0	0		0	0	108	4.6
Brad Hunt	45	3	15	18	-5	6	2	0		0	0	80	3.8
Pierre-Edouard Bellemare	72	6	10	16	5	14	0	0		1	0	92	6.5
Tomas Nosek	67	7	8	15	6	14	0	1		0	0	92	7.6
Brayden McNabb	76	5	10	15	26	52	0	0		1	0	88	5.7
Ryan Carpenter	36	9	5	14	0	9	0	1		2	0	65	13.8
SUS	16	0	1	1	1	2	0	0		0	0	20	0.0
TOTAL	52	9	6	15	1	11	0	1		2	1	85	10.6
Luca Sbisa	30	2	12	14	8	15	0	0		0	0	26	7.7
Brendan Leipsic	44	2	11	13	-1	4	0	0		0	0	68	2.9
VAN	14	3	6	9	-3	10	0	0		1	1	27	11.1
TOTAL	58	5	17	22	-4	14	0	0		1	1	95	5.3
Oscar Lindberg	63	9	2	11	-11	14	0	0		0	0	81	11.1
Tomas Tatar	20	4	2	6	-11	10	1	0		1	0	34	11.8
DET	62	16	12	28	-8	24	8	0		3	1	140	11.4
TOTAL	82	20	14	34	-19	34	9	0		4	1	174	11.5
Brandon Pirri	2	3	0	3	3	0	0	0		0	0	11	27.3
Tomas Hyka	10	1	2	3	2	0	0	0		0	0	15	6.7
Jon Merrill	34	1	2	3	7	22	0	0		1	0	30	3.3
William Carrier	37	1	2	3	-3	19	0	0		0	0	52	1.9
Ryan Reaves	21	0	2	2	2	10	0	0		0	0	8	0.0
PIT	58	4	4	8	-9	84	0	0		1	0	34	11.8
TOTAL	79	4	6	10	-7	94	0	0		1	0	42	9.5
Vadim Shipachyov	3	1	0	1	3	2	0	0		1	0	3	33.3
Jason Garrison	8	0	1	1	0	0	0	0		0	0	7	0.0
Stefan Matteau	8	0	1	1	0	0	0	0		0	0	8	0.0
Zach Whitecloud	1	0	0	0	3	0	0	0		0	0	0	0.0
		-	-	-	-	-	-	-		-	-	-	
GOALTENDER	GPI	MINS	GAA	w	L	ОТ	S0	SA	GA	SV	%	G	A PIM
Marc-Andre Fleury	46	2,673	2.24			4	4	1376	100		27	0	1 6
Malcolm Subban	22	1,230	2.68			2	0	614	55	.9	10	0	0 2
Max Lagace	16	874	3.91	6	7	1	0	430	57	.8	67	0	0 0
Oscar Dansk	4	169	1.78	3	0	0	1	93	5	.9	46	0	0 0
Dylan Ferguson	1	9	6.67	0	0	0	0	2	1	.5	00	0	0 0


GOLDEN KNIGHTS

#### FORWARDS

FUKWAKUS						
PLAYER Pierre-Edouard Bellemare	<b>HT</b> 6-0	<b>WT</b> 198		<b>DOB</b> March 6, 1985	<b>BIRTH PLACE</b> Le Blanc-Mesnil, Que.	2016-17 TEAM (LEAGUE)
William Carrier David Clarkson		212 212			Philadelphia Flyers (NHL) Montreal, Que. Toronto, Ont. * Columbus Blue Jackets (I	Buffalo Sabres (NHL)
Reid Duke Cody Eakin Cody Glass Mikhail Grabovski Erik Haula	6-0	192 190 179 186 193	R L R L	Jan. 28, 1996 May 24, 1991 April 1, 1999 Jan. 31, 1984 March 23, 1991	Calgary, Alta. Winnipeg, Man. Winnipeg, Man. Potsdam, Germany Pori, Finland	Brandon Wheat Kings (AHL) Dallas Stars (NHL) Portland Winterhawks (WHL) * New York Islanders (NHL)
Tomas Hyka	5-11	168	R	March 23, 1993	Minnesota Wild (NHL) Mlada Boleslav, Czech Rep. BK Mlada Boleslavb (CZE)	
Ben Jones William Karlsson Keegan Kolesar Brendan Leipsic Jake Leschyshyn	6-1 6-2 5-10	223 180	L	Jan. 8, 1993 April 8, 1997 May 19, 1994	Waterloo, Ont. Marsta, Sweden Winnipeg, Man. Winnipeg, Man. Grasswood, Sask. Regina Pats (WHL)	Niagara IceDogs (OHL) Columbus Blue Jackets (NHL) Seattle Thunderbirds (WHL) Toronto Marlies (AHL)
Oscar Lindberg Jonathan Marchessault Stefan Matteau Tomas Nosek	5-9 6-2	202 174 220 210	L R L L		Skelleftea, Sweden Cap-Rouge, Que. Chicago, III. Pardubice, Czech Rep.	New York Rangers (NHL) Florida Panthers (NHL) St. John's IceCaps (AHL) Detroit Red Wings (NHL) Crand Panids Criffing (NHL)
Reilly Smith Nick Suzuki Alex Tuch	5-11	185 183 220	L R R	Aug. 10, 1999	Toronto, Ont. London, Ont. Syracuse, N.Y.	Grand Rapids Griffins (AHL) Florida Panthers (NHL) Owen Sound Attack (OHL) Minnesota Wild (NHL) Iowa Wild (AHL)
T.J. Tynan	5-8	165	R	Feb. 25, 1992	Orland Park, III.	Columbus Blue Jackets (NHL) Cleveland Monsters (AHL)

\* denotes player's last season played is 2015-16

<b>DEFENSEMEN</b> PLAYER Jake Bischoff	<b>HT</b> 6-1	<b>WT</b> 194		<b>DOB</b> July 25, 1994	<b>BIRTH PLACE</b> Grand Rapids, Minn.	2016-17 TEAM (LEAGUE) Bridgeport (AHL)
Chris Casto Deryk Engelland Nicolas Hague Brad Hunt	6-2 6-6	200 214 214 187	R L		Stillwater, Minn. Edmonton, Alta. Kitchener, Ont. Maple Ridge, B.C.	University of Minnesota (NCAA) Providence Bruins (AHL) Calgary Flames (NHL) Mississauga Steelheads (OHL) Nashville Predators (NHL) St. Louis Blues (NHL) Chicago Wolves (AHL)
Brayden McNabb Jon Merrill Colin Miller Griffin Reinhart	6-3 6-1	212 205 196 212	L R	Feb. 3, 1992 Oct. 29, 1992	Davidson, Sask. Oklahoma City, Okla. Sault Ste. Marie, Ont. North Vancouver, B.C.	Los Angeles Kings (NHL) New Jersey Devils (NHL) Boston Bruins (NHL) Edmonton Oilers (NHL) Bakersfield Condors (AHL)
Luca Sbisa Nate Schmidt Clayton Stoner Shea Theodore	6-1 6-4	209 194 216 195	L	July 16, 1991 Feb. 19, 1985	Ozieri, Italy St. Cloud, Minn. Port McNeill, B.C. Langley, B.C.	Vancouver Canucks (NHL) Washington Capitals (NHL) Anaheim Ducks (NHL) Anaheim Ducks (NHL) San Diego Gulls (AHL)
<b>GOALTENDERS</b> PLAYER Oscar Dansk Dylan Ferguson	<b>HT</b> 6-3 6-1	<b>WT</b> 195 189	Ľ	Feb. 28, 1994	BIRTH PLACE Stockholm, Sweden Lantzville, B.C.	2015-16 TEAM (LEAGUE) Rogle BK (SWE)
Marc-Andre Fleury Maxime Lagace Jiri Patera	6-2	180 190 209	L	Jan. 12, 1993	Kamloops Blazers (WHL) Sorel, Que. Longueuil, Que. Czech Republic	) Pittsburgh Penguins (NHL) Texas Stars (AHL) HC Ceska Budejovice (CZE)



#### **CREDENTIALS**

MEDIA

Credentials will be issued on a game-bygame basis. Please contact the Media Relations Department at least four hours prior to game time to request a credential. Media members with American Hockey League Media passes, National Hockey League Media passes or Chicago Wolves Season Media passes need only call at least four hours in advance of game time to reserve a seat. Freelance reporters and photographers may be granted credentials with a letter of assignment from the organization for which they are working.

### PARKING

Wolves Season Media passes or AHL Media passes do not entitle guests to parking in the Allstate Arena Media Lot, located north of the Allstate Arena. A parking pass must be obtained from the Wolves Media Relations Department. Those covering the team on a per-game basis will be put on the game-day parking list, which is left at the entrance to the Media Lot. Please contact Wolves Media Relations at 847-832-1964 or -1965 to be put on this list.

#### PRESS ENTRANCE

The press entrance is located at the VIP Gate on the North side of the Allstate Arena. The VIP Gate opens one hour and 45 minutes before the game and a Wolves representative will distribute credentials at the entrance.

#### PRESS BOX

The press box is located on the south side of the Allstate Arena, directly above Sections 202 and 203. Press box seats are limited and given on a first-come, first-served basis. Seats are reserved for working accredited members of the media, visiting team representatives and scouts only.

### PRESS ROOM

The working press room is located on the west side of the building, just inside the West entrance. The press room is open for working media two hours before game time, throughout the game and after the game.

### PRESS MEAL

The pregame meal is served in the Crown Club, which is located behind Section 104 on the south side of the Allstate Arena. Media may enter the building from the VIP Gate and access the Crown Club through the concourse.

### LOCKER ROOMS

Both locker rooms are located at ice-level on the west side of the building.

### AUTOGRAPHS

Any member of the media requesting autographs from any player will have his or her press credentials revoked.

#### PREGAME ACCESS

Working media shall have access to players and coaches up to 90 minutes prior to game time, pending Wolves Media Relations Department approval. If you would like to schedule an interview during this time, please call the Media Relations Department in advance to make arrangements.

### PRACTICE

The Wolves split their practice time between the Triphahn Community Center and Ice Arena and the Allstate Arena. Media members should call the Wolves Media Relations Department to confirm site and time.

#### DIRECTIONS TO HOFFMAN ESTATES PARK DISTRICT COMMUNITY CENTER AND ICE ARENA

From Westbound Northwest Tollway (I-90): Exit at Barrington Road and head south. Turn left (east) on Higgins Road. Turn right (south) on Huntington Boulevard and into the community center parking lot.

From Eastbound Northwest Tollway (I-90): Exit at Roselle Road and head south. Turn right (west) on Golf Road. Stay in the right lane and turn right on Higgins Road. Turn left (south) on Huntington Boulevard and into the community center parking lot.

### DIRECTIONS TO ALLSTATE ARENA

From O'Hare International Airport: East on Interstate I-90 to Mannheim Road North exit. Proceed north on Mannheim Road about 11/2 miles.

From Downtown Chicago: West on the Kennedy Expressway (I-90) to Northwest Tollway (I-90). Exit Northwest Tollway at Lee Street (first exit after first toll booth) and continue toward Touhy Avenue. Turn right onto Touhy. Proceed on Touhy and then turn right onto Chestnut Avenue. The Media parking lot is on the left at the end of the street.

From Southbound or Northbound Tri-State Tollway (I-294): Exit at Northwest Tollway (I-90). Proceed on Northwest Tollway to Lee Street exit (first exit after first toll booth) and continue toward Touhy Avenue. Turn right onto Touhy. Proceed on Touhy and then turn right onto Chestnut Avenue. The Media parking lot is on the left at the end of the street.

From Eastbound Northwest Tollway (I-90): Exit at O'Hare International Airport exit (I-190 west). Proceed on I-190 to Mannheim Road north exit. Take Mannheim Road north about 1 1/2 miles to Allstate Arena parking lot.

Address: 2301 Ravine Way, Glenview, Illinois 60025 Phone: 847-724-4625 Fax: 847-724-1652 Website: ChicagoWolves.com Twitter: @Chicago\_Wolves In-Game Twitter: @ChiWolvesLive Facebook: /ChicagoWolves Instagram: @ChicagoWolves Snapchat: ChicagoWolvesHockey

Home Arena: Allstate Arena Capacity: 16,692 Rink Dimensions: 200 ft. x 85 ft. Television Stations: Chicago's CW50 and WCIU-DT 26.2 Team Colors: Burgundy, Gold, Black and White Established: 1994

### COMMUNICATIONS STAFF

#### LINDSEY WILLHITE

847-832-1964

Director of Public Relations Iwillhite@chicagowolves.com @WillhiteWolves

#### SPENCER NATZKE

Media Relations Coordinator 847-832-1965 snatzke@chicagowolves.com @SpencerNatzke

#### **JEN JORDAN**

Social Media Coordinator 847-832-1941 jjordan@chicagowolves.com @Jenjor7

### INDIVIDUAL GAME TICKETS

Wolves tickets are available at the Allstate Arena ticket office Monday through Friday, 11 a.m. to 7 p.m., and Saturday, noon to 7 p.m. On Sundays, the ticket office is open three hours before game time. Discover, Visa, MasterCard and American Express are accepted. Tickets can also be purchased over the phone through Ticketmaster at 1-800-745-3000, at any Ticketmaster ticket outlet or online at ticketmaster.com or chicagowolves.com.

#### SEASON TICKET PLANS

Choose between the Alpha Wolf full-season ticket package, Select 21 half-season package, Saturday Plan and the 10-game plan. Call 1-800-THE-WOLVES for more information.

#### FLEX PACKS

Flex Packs are books of 10 open-dated ticket vouchers that can be redeemed in any increment throughout the regular season. Receive a free hat with each Flex Pack purchase. Call 1-800-THE-WOLVES for more information.

#### GROUP OUTINGS

Enjoy a savings of \$5-7 per ticket for groups of 15 people or more. These packages also receive in-game recognition as well as special Wolves gifts. Call 1-800-THE-WOLVES for more information.

#### SUITES, PARTY DECKS AND HOSPITALITY AREAS

Suites, party decks and hospitality areas are available on a per-game basis. These packages include parking passes, savings on additional tickets, snacks, soda and additional catering upon request.