# **Consort** fs fully sculptured windows & doors





#### Specification Guide



# **Consort** *fs*

#### fully sculptured windows & doors

Incorporating all the best features of PVC-U, the new **Consort fs** integrated system is a new generation **70mm lead free profile**, combining the best of style and performance. Proving that beauty can be more than just skin deep, this innovative new profile, which has the highest attainable BSI Class 'A' specification, combines strength and value for money with a truly elegant new sculptured appearance, following the lines of many timber designs.

Available in a full range of sizes, all with totally integrated system features, the new **Consort fs** range will revolutionise the way you think about windows and doors.

The beauty of **Consort fs** goes far beyond its striking good looks; it also represents a completely new approach to what the specifier, fabricator, installer, housebuilder and end-user should expect from such an advanced system.

- Environmentally friendly **lead free** 70mm profiles
- Internally glazed for extra security and ease of unit replacement
- BS 'Class A' specification profiles (highest attainable)
- Casement windows Secured by Design.
  Police preferred initiative\*
- New superb slimline french doors *fs*
- New fire escape easy clean windows *fs*
- Made to BSI specification

- Low sightline gaskets add to the frame's sleek appearance
- Available in Green, Black, Grey, Ivory, Irish Oak, Rosewood and Cherrywood as well as all white
- Painted colours available
- Casement horns available where a traditional or classical appearance is required
- Achieves a U value of 1.6W/m<sup>2</sup>k when glazed with 28mm Low E sealed units with aluminium spacer bar argon filled cavity\*
- Energy rated window standard with glass from Consort

\*subject to specification

Contents

Coloured Frames - Painted 04 - 05 Coloured Frames - Foiled 06 - 07 Internally Beaded Casement 08 - 09 Fire Escape Windows 10 - 11 Tilt & Turn Window 12 - 13 Reversible Window 14 Vertical Slider 15 Single Residential Door 16 - 17 Composite Door 18 - 19 Slimline Double Doors 20 - 21 Stable Door 22 Tilt & Slide Patio Door 23 Multilock 24 - 25 Conservatories 26 Orangeries **27** Invictus Composite Door 28 Fully Sculptured Profile 29 Ancillaries and British Standards 30 - 31



#### - and that's just the window frame

When we set about adding a new beauty to the most respected profile system in the history of PVC-U, we didn't take our job lightly.





We knew it had to be much more than just slim and shapely it had to help the fabricator stay lean and mean too, with a whole host of features and innovations to make manufacture an altogether smoother and more efficient business.

Need we add that its sleek good looks will make it a winner with housebuilders and homeowners too.







#### **Coloured Frames**

Fully Sculptured Profile - Painted







Guaranteed Resistance to:

- Weather
- Water
- Alcohol (50%)
- Scratches
- Spirits
- Salt

A whole new dimension has now been added to the already sleek and truly elegant appearance of the *Consort fs* integrated system... COLOUR!

Not just a single colour, but a vast range, from subtle greys and greens to deep blues, bright reds and even black and metallics.

At the cutting edge of paint technology, a brand new, environmentally friendly paint shop has been installed in our Nottinghamshire factory, staffed with fully trained personnel, to bring you this latest innovation in PVCu.

The complete frame or door is sprayed using a unique coating system, specially formulated to chemically bond with the substrate to form a permanent coating of superior durability and retention of hue and gloss.

With a 10-year adhesion guarantee, this highly durable finish will not crack, flake or peel as it retains sufficient flexibility to move with the material to which it is applied. Thoroughly tested throughout Europe for over 10 years, this advanced colour system has proven resistance to all weather conditions, including salt water.

Virtually fade free, even on browns and reds, this incredible coating is also UV stable, so your customers can bring colour back to their homes, with all the quality, low maintenance, style and benefits of **Consort fs**...





#### **Coloured Frames**

Fully Sculptured Profile - Foiled











- Externally a slightly textured, coloured foil giving the effect of painted wood
- Internally clean white profile
- Available in Green, Black, Grey, Ivory and Irish Oak
- Also available in all White, Cherrywood and Rosewood effect, which can be specified both internally and externally







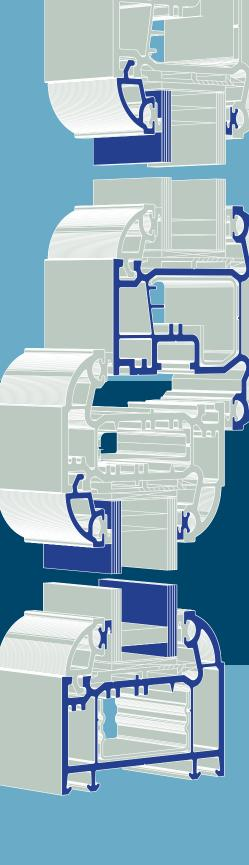
### **Internally Beaded Casements**







- Alternative outer frame sizes and transom/mullion available
- An ideal window for all applications available in a full range of styles and sizes
- **7**0mm front to back multi-chambered profiles
- Available in all white, green, black, grey, ivory, rosewood, cherrywood, Irish oak and foiled white
- Painted colours available





#### **Fire Escape Windows**

Fully Sculptured Profile



Position One Fire Escape

Position Two Easy Clean











- Two windows with two handles
- Slimline profile
- **7**0mm front to back multi-chambered profiles
- Locking mechanism –
  Master: two shoot bolts and four mushrooms Slave: handle operated shoot bolts

- Sliding hinge mechanism for easy cleaning to both windows
- Available in all white, green, black, grey, ivory, rosewood, cherrywood, Irish oak and foiled white
- Painted colours available
- Full range of sizes available



## Tilt & Turn Window





- Alternative sizes of outer frame and transom/mullion available
- An ideal window for many different types of installation from high rise blocks to domestic houses
- Features include the ability to clean the outside glass from indoors and the ventilation benefits while in the tilt position
- **7**0mm front to back multi-chambered profiles
- Available in all white, green, black, grey, ivory, rosewood, cherrywood, Irish oak and foiled white
- Painted colours available

K



- Sash rotates 360°
- Easy cleaning of all surfaces from the inside
- Two restricted opening positions for ventilation
- Smooth, easy operation
- Multipoint locking system
- Low maintenance
- Available in rosewood, cherrywood and all white
- Painted colours available

### **Reversible Window**











- High Security Three Chambered system (most have two)
- Ovolo Design
- Rolled in gasket
- Triple seals
- 24mm Clearline glazing
- All the hardware picks up reinforcing
- Equal sightlines
- Coupling system

- Choice of hardware colour
- Decorative horns
- Low maintenance
- Easy cleaning
- Specially designed steel enabling window sizes up to 1500 x 2800mm to be manufactured
- Available in rosewood, cherrywood and all white
- Painted colours available

## **Vertical Slider**

Profile

Sculptured

Fully





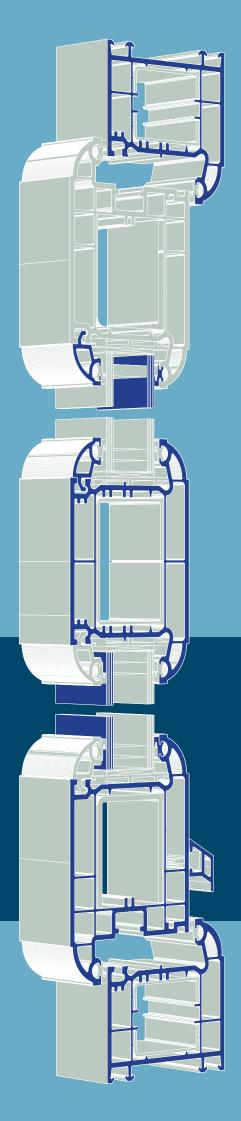
## Single Residential Door







- Alternative sizes of outer frame and transom/mullion available
- Ideal in both domestic and commercial applications, including sheltered housing
- Available in single or double, sidelights and fanlight combinations
- 70mm front to back multi-chambered profiles
- Available in all white, green, black, grey, ivory, rosewood, cherrywood, Irish oak and foiled white
- Painted colours available
- Available inward or outward opening
- Available internally beaded







### **Composite Door**





- Secured by Design police preferred specification
- Multipoint Locking System 5 point locking system with hooks and roller cams
- Unique fully adjustable hinges rebated into door for discreet and perfect fit
- Triple sealed giving double the weather protection of a standard flush door
- Low threshold severe weather rated and for easy access
- Maintenance free just wipe clean and never needs painting

- Traditional wood appearance will enhance any new or traditional home
- Solid CFC free foam core exceptional strength giving 6 times the insulation and sound proofing of a standard timber or PVCu door
- Solid door or glazed plain, obscure, decorative bevelled or coloured glass options available
- Colours and woodgrains available white, red, blue, green, black, Cherrywood and Rosewood
- Accessories door handles, knockers and letterboxes available in gold and silver to compliment your home





### **Slimline Double Doors**













- Alternative sizes of outer frame and transom/mullion available
- Slimline profile
- **70**mm front to back multi-chambered profiles
- Locking mechanism –
  Master: two hooks, two rollers, two shoot bolts, latch and deadbolt
   Slave: handle operated, two shoot bolts

- Available in all white, rosewood, cherrywood, Irish oak and foiled white
- Painted colours available
- Available inward or outward opening
- Available internally beaded

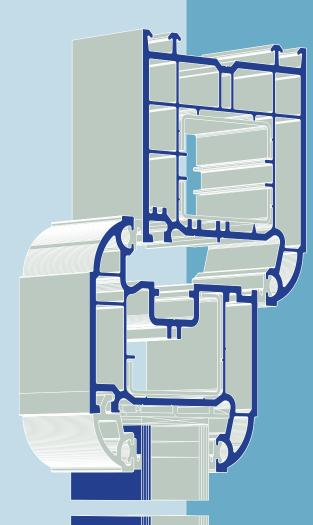
- 'Traditional' Stable Door in PVCu
- Top and bottom sections both lock
- Available inward or outward opening
- Low threshold
- Multipoint locking system
- Low maintenance
- Available in all white, green, black, grey, ivory, rosewood, cherrywood, Irish oak and foiled white
- Painted colours available



### Stable Door







JIL

Alternative sizes of outer frame available

- An ideal door for many different types of installation from high rise blocks to domestic houses
- Available in a full range of styles and sizes including combinations of fixed and opening lights
- Features include the ventilation benefits while in the tilt position
- **7**0mm front to back multi-chambered profiles
- Available in all white, green, black, grey, ivory, rosewood, cherrywood, Irish oak and foiled white
- Painted colours available

### Tilt & Slide Patio Door



#### Multilock







2

- Secured by Design Police preferred specification
- Multipoint locking system to satisfy BS7950 security standard
- Easy, smooth, simple and secure
- Robust, durable and corrosion resistant for long life
- Marine specification for enhanced corrosion protection with 10 year Guarantee
- Fully tested, heavy gauge materials and fixing points protect against attack
- Eccentric 7.8mm or 9mm mushroom cams allow weatherseal pressure adjustment
- Unique design with patent pending

X

3

n 0 f









### Conservatories











# Transform your living space and aspire to the grandeur of something completely unique.

Historically, Orangeries were luxury out buildings or extensions used for growing oranges, exotic fruits and trees in winter. Today an Orangery provides a stunningly attractive and seamless extension to your home, that can be used as a kitchen extension, dining room, home office or extra living space for relaxation or entertainment.

The most traditional style of Orangery, and the most expensive, uses traditional materials such as brick or stone pillars between large windows to support the atrium style roof. As an alternative, using modern design and cutting edge technology, it is now possible to create this unique styling using PVC-U and aluminium. The exclusively designed and innovative Consort Load Bearing Corner Posts, make it possible to create a beautiful Orangery with a traditional brick base. With the atrium style roof and concealed lighting adding dramatic impact and a quality feel, an Orangery is the perfect option to bring light, warmth and an immense feeling of space to this and adjoining rooms.

All the benefits of a conservatory plus much, much more.



Orangeries

Profile





- 'A' Rated as standard for outstanding thermal performance
- Manufactured in UK to highest quality under ISO9001
- Superior energy efficient performance with U values as low as 0.8m<sup>2</sup>K
- Energy efficient low threshold severe weather rated and for easy access
- Steel reinforced doorframe, 70mm PVC-U profile extruded to BS EN12608 specifications
- Multipoint locking system 5 point locking system with hooks and roller cams
- Double seal to give increased weather performance and protection against water penetration
- Solid door or glazed plain, obscure, decorative bevelled or coloured glass options available
- Available in all white, green, black, red, dark blue, Rosewood and Golden Oak
- Improved Sound Insulation
- Laminated and toughened glass, triple glazed sealed units





#### **Invictus Fire Door**

- FD30s rated, 30 minutes protection in accordance with BS476 Part 22
- Intumescent Strips throughout
- 7mm Georgian Wire Cast Pyroshield 2 Glass to outer pane of 26mm sealed unit
- **5** Classic Styles available in 4 colours

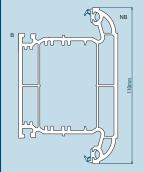
#### Invictus

68mm Double Rebated Composite Door



### **Fully Sculptured Profile**

#### **Transoms & Mullions**



110mm Midrail 102.264 Box Steel Reinforcement 113.376 Ported Aluminium Reinforcement 115.286



86mm Z Mullion 102.262 Box Steel Reinforcement 113.041 U Channel Steel Reinforcement 113.321 C Steel Reinforcement 113.378 Cranked Steel Reinforcement 113.371 Ported Aluminium Reinforcement 115.285

#### **Outer Frame**

٢

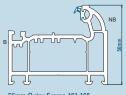
6

в

70mm Outer Frame 101.161 U Channel Steel Reinforcement 113.321 C Steel Reinforcement 113.378

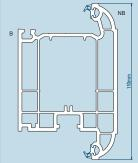
Cranked Steel Reinforcement 113.371

0.00

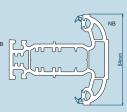


56mm Outer Frame 101.160 Steel U Channel Reinforcement 113.317

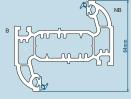
#### **Door Sashes**



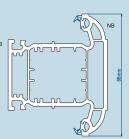
110mm T Residential Door Sash 105.169 Box Steel Reinforcement 113.231 U Channel Steel Reinforcement 113.320 Prepared U Channel Steel Reinforcement 113.318



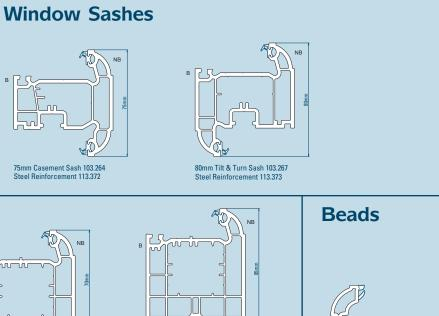
64mm T Mullion 102.261 Box Steel Reinforcement 113.041 U Channel Steel Reinforcement 113.321 Ported Aluminium Reinforcement 115.284



64mm Z Mullion 102.260 Box Steel Reinforcement 113.041 U Channel Steel Reinforcement 113.321 Ported Aluminium Reinforcement 115.284



86mm T Mullion 102.263 Box Steel Reinforcement 113.041 U Channel Steel Reinforcement 113.321 C Steel Reinforcement 113.378 Cranked Steel Reinforcement 113.371 Ported Aluminium Reinforcement 115.285



85mm Outer Frame 101.162 U Channel Steel Reinforcement 113.041 C Steel Reinforcement 113.378 Cranked Steel Reinforcement 113.371

L



28mm Glazing Bead Co Ex 107.155

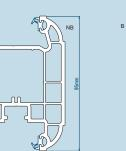
7 5

R

110mm Z Residential Door Sash 105.168 Box Steel Reinforcement 113.231 U Channel Steel Reinforcement 113.320 Prepared U Channel Steel Reinforcement 113.318

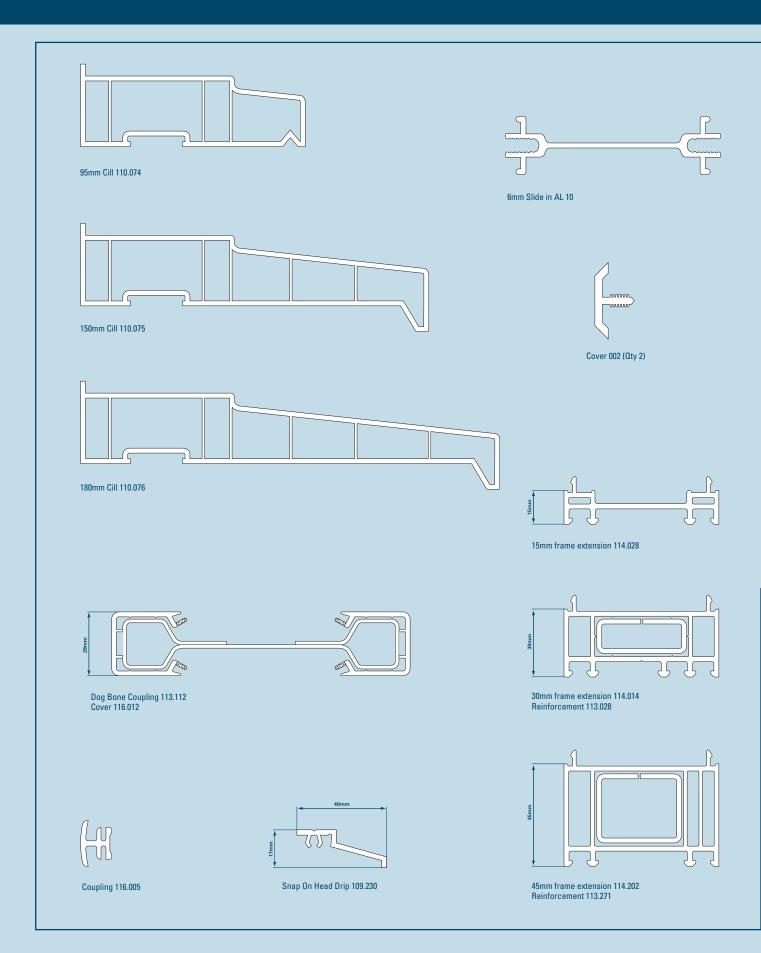
M

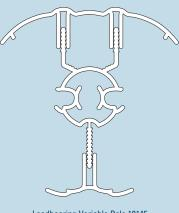
95mm Z Double Door Sash 103.265 U Channel Steel Reinforcement 113.375 Prepared U Channel Steel Reinforcement 113.374



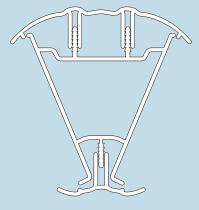
95mm T Double Door Sash 103.266 U Channel Steel Reinforcement 113.375 Prepared U Channel Steel Reinforcement 113.374

### **Fully Sculptured Profile - Ancillaries**

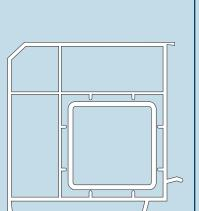




Loadbearing Variable Pole 10145



135 Degree Fixed Corner Post 10147 External Cover 10141 Internal Cover 10138



Variable Pole Adapter 10146 (Qty 2)

25mm Loadbearing 10148

90 Degree Corner Post 116.200 Aluminium Reinforcement AL 16

#### **BRITISH STANDARDS INFORMATION**

#### BS 7412 - PVCu Windows

Kitemark Licence No: KM 33686. Applies to factory glazed frames only.

BS 7950 - PVCu Windows Kitemark Licence No: KM 61727. Enhanced Security.

BS EN 1S0 9001 - Quality Management System Certificate No: FM 29754.

**PAS 23**, general performance for doors and **PAS 24**, enhanced security for doors has been achieved by our single residential door, composite door and double doors\*. Certificate No: KM 85377.




BS 7412 BS 7950/7412 KM 33686 KM 61727





KM 85377

Consort PVCu Windows are classified and specified for weather tightness in accordance with BS 6375 Part 1.


\* subject to specification

















Consort Limited, Units 1-4 Export Drive, Huthwaite, Sutton in Ashfield, Nottinghamshire NG17 6AF Tel: 01623 440 880 Fax: 01623 440 396 Email: info@consortwindows.com www.consortwindows.com



© Copyright Consort Ltd. Consort and VEKA plc have made every effort to ensure that the information contained in this brochure is correct at the time of publication, but cannot be held responsible for any errors or omissions and reserves the right to change designs, specifications and products at any time without prior notice.

Designed and Produced by Pierrepont Design 0115 922 6236

